

### Race 3: Martin Jonkers Motors QTIS Three-Years-Old Maiden Handicap - 1400m



20 October 2024 - 13:50

Track Rating: Good 4, Weather: Fine, Rail Position: +9m Entire

Section Field		5				Overall 1:25.16 (0:13.22)	1200m 1:11.94 (0:10.70)	1000m 1:01.24 (0:11.38)	800m 0:49.86 (0:12.45)	600m 0:37.41 (0:12.51)	400m 0:24.90 (0:12.28)	Last 600m 0:37.41	
Rank	TAB	Horse/Jockey	Barrier	Top Speed [km/h]	Fastest Section								Distance Travelled [m]
1	13	SHERAQUAY	10	67.1	0:11.16	1:25.16 [1]	1:11.65 [6]	1:00.49 [7]	0:48.67 [9]	0:36.43 [9]	0:24.22 [7]	0:36.43	
		Kyle Wilson-Taylor		Overall	1200m	(0:13.51)	(0:11.16)	(0:11.82)	(0:12.24)	(0:12.21)	(0:11.72)		
2	8	FASHION FLASH	12	67.8	0:11.21	1:25.34 [2]	1:11.75 [7]	1:00.54 [9]	0:48.86 [8]	0:36.92 [6]	0:24.70 [2]	0:36.92	+5
		Trudy Thornton		Overall	1200m	(0:13.59)	(0:11.21)	(0:11.68)	(0:11.94)	(0:12.22)	(0:11.90)		
3	9	LA COMETA	2	68.8	0:10.96	1:25.38 [3]	1:11.66 [9]	1:00.70 [8]	0:49.11 [7]	0:36.86 [7]	0:24.39 [8]	0:36.86	-5
		Cody Collis		1200m	1200m	(0:13.72)	(0:10.96)	(0:11.59)	(0:12.25)	(0:12.47)	(0:11.94)		
4	11	COOLY ROCKS	3	67.6	0:11.00	1:25.60 [4]	1:11.60 [11]	1:00.60 [10]	0:49.01 [10]	0:36.72 [11]	0:24.49 [10]	0:36.72	-2
		Jag Guthmann-Chester		1200m	1200m	(0:14.00)	(0:11.00)	(0:11.59)	(0:12.29)	(0:12.23)	(0:12.26)		
5	1	METCALFE	8	66.5	0:11.26	1:25.68 [5]	1:11.93 [10]	1:00.67 [11]	0:49.00 [11]	0:36.84 [10]	0:24.65 [9]	0:36.84	+4
		James Orman		Overall	1200m	(0:13.75)	(0:11.26)	(0:11.67)	(0:12.16)	(0:12.19)	(0:11.90)		
6	4	ZOU BIG BOY	6	69.1	0:10.73	1:26.54 [6]	1:13.17 [4]	1:02.44 [4]	0:50.66 [4]	0:38.33 [4]	0:25.68 [5]	0:38.33	+3
		Angela Jones		Overall	1200m	(0:13.37)	(0:10.73)	(0:11.78)	(0:12.33)	(0:12.65)	(0:12.40)		
7	12	HERE'S TO POWER	13	68.0	0:10.70	1:27.12 [7]	1:13.90 [1]	1:03.20 [1]	0:51.82 [1]	0:39.37 [1]	0:26.86 [1]	0:39.37	-5
		Micheal Hellyer		1200m	1200m	(0:13.22)	(0:10.70)	(0:11.38)	(0:12.45)	(0:12.51)	(0:12.76)		
8	10	SAY STORMY	5	69.2	0:10.84	1:27.79 [8]	1:14.30 [5]	1:03.46 [5]	0:51.87 [5]	0:39.51 [5]	0:26.96 [4]	0:39.51	-5
		Jake Bayliss		1200m	1200m	(0:13.49)	(0:10.84)	(0:11.59)	(0:12.36)	(0:12.55)	(0:12.82)		
9	5	ZOUCIA	11	69.3	0:10.70	1:28.67 [9]	1:15.33 [3]	1:04.63 [2]	0:53.11 [2]	0:40.63 [2]	0:27.76 [6]	0:40.63	-1
		Shania Willis		1200m	1200m	(0:13.34)	(0:10.70)	(0:11.52)	(0:12.48)	(0:12.87)	(0:13.31)		
10	2	RUSHDOWN	7	68.4	0:10.85	1:28.78 [10]	1:15.08 [8]	1:04.23 [6]	0:52.53 [6]	0:40.13 [8]	0:27.54 [11]	0:40.13	+1
		Justin Huxtable		1200m	1200m	(0:13.70)	(0:10.85)	(0:11.70)	(0:12.40)	(0:12.59)	(0:12.88)		

Did Not Finish: Use Your Illusion (#3)

Scratched: Our Benefactor (#6), Black Assassin (#14)

Report Created: Sun 20 October 2024 14:08 GMT+ (Note: Timing is based on position data)

[] Ranking at each section and finish .:-..- No data available at this section

NA No data available

SCN Saddle cloth number
DNF Did not finish

DNF Did not finishDNT Did not track



Page 1/16



### Race 3: Martin Jonkers Motors QTIS Three-Years-Old Maiden Handicap - 1400m



20 October 2024 - 13:50

Track Rating: Good 4, Weather: Fine, Rail Position: +9m Entire

Section Field		S				Overall 1:25.16 (0:13.22)	1200m 1:11.94 (0:10.70)	1000m 1:01.24 (0:11.38)	800m 0:49.86 (0:12.45)	600m 0:37.41 (0:12.51)	400m 0:24.90 (0:12.28)	Last 600m 0:37.41	
Rank	TAE	B Horse/Jockey	Barrier	Top Speed [km/h]	Fastest Section								Distance Travelled [m]
11	7	ROYAL GLADIATOR	1	69.0	0:10.74	1:28.90 [11]	1:15.57 [2]	1:04.83 [3]	0:53.24 [3]	0:40.82 [3]	0:28.25 [3]	0:40.82	-5
		Jai Williams		1200m	1200m	(0:13.33)	(0:10.74)	(0:11.59)	(0:12.42)	(0:12.57)	(0:12.99)		

Did Not Finish: Use Your Illusion (#3)

Scratched: Our Benefactor (#6), Black Assassin (#14)

Report Created: Sun 20 October 2024 14:08 GMT+ (Note: Timing is based on position data)

[] Ranking at each section and finish:---- No data available at this sectionNo data available

SCN Saddle cloth number
DNF Did not finish
DNT Did not track





### Race 3: Martin Jonkers Motors QTIS Three-Years-Old Maiden Handicap - 1400m



20 October 2024 - 13:50

Track Rating: Good 4, Weather: Fine, Rail Position: +9m Entire

Section	200m	Last 600m
Field Times	0:12.62 (0:12.62)	0:37.41
	(0.12.02)	

						(0:12.62)			
Rank	TAE	B Horse/Jockey	Barrier	Top Speed [km/h]	Fastest Section		Margin		Distance Travelled [m]
1	13	SHERAQUAY	10	67.1	0:11.16	0:12.50 [2]	1:25.16	0:36.43	
		Kyle Wilson-Taylor		Overall	1200m	(0:12.50)			
2	8	FASHION FLASH	12	67.8	0:11.21	0:12.80 [1]	1L	0:36.92	+5
		Trudy Thornton		Overall	1200m	(0:12.80)			
3	9	LA COMETA	2	68.8	0:10.96	0:12.45 [3]	1.2L	0:36.86	-5
		Cody Collis		1200m	1200m	(0:12.45)			
4	11	COOLY ROCKS	3	67.6	0:11.00	0:12.23 [7]	2.5L	0:36.72	-2
		Jag Guthmann-Chester		1200m	1200m	(0:12.23)			
5	1	METCALFE	8	66.5	0:11.26	0:12.75 [4]	2.9L	0:36.84	+4
		James Orman		Overall	1200m	(0:12.75)			
6	4	ZOU BIG BOY	6	69.1	0:10.73	0:13.28 [6]	7.9L	0:38.33	+3
		Angela Jones		Overall	1200m	(0:13.28)			
7	12	HERE'S TO POWER	13	68.0	0:10.70	0:14.10 [5]	11.2L	0:39.37	-5
		Micheal Hellyer		1200m	1200m	(0:14.10)			
8	10	SAY STORMY	5	69.2	0:10.84	0:14.14 [9]	15L	0:39.51	-5
		Jake Bayliss		1200m	1200m	(0:14.14)			
9	5	ZOUCIA	11	69.3	0:10.70	0:14.45 [11]	20L	0:40.63	-1
		Shania Willis		1200m	1200m	(0:14.45)			
10	2	RUSHDOWN	7	68.4	0:10.85	0:14.66 [10]	20.5L	0:40.13	+1
		Justin Huxtable		1200m	1200m	(0:14.66)			

Did Not Finish: Use Your Illusion (#3)

NA

Scratched: Our Benefactor (#6), Black Assassin (#14)

Report Created: Sun 20 October 2024 14:08 GMT+ (Note: Timing is based on position data)

Ranking at each section and finish
No data available at this section

No data available

SCN Saddle cloth number
DNF Did not finish
DNT Did not track



Page 3/16



### Race 3: Martin Jonkers Motors QTIS Three-Years-Old Maiden Handicap - 1400m



20 October 2024 - 13:50

Track Rating: Good 4, Weather: Fine, Rail Position: +9m Entire

 
 Section
 200m
 Last 600m

 Field Times
 0:12.62 (0:12.62)
 0:37.41

Rank	TAB	Horse/Jockey	Barrier	Top Speed [km/h]	Fastest Section	(* * * * * * * * * * * * * * * * * * *	Margin		Distance Travelled [m]
11	7	ROYAL GLADIATOR	1	69.0	0:10.74	0:15.26 [8]	21L	0:40.82	-5
		Jai Williams		1200m	1200m	(0:15.26)			

Did Not Finish: Use Your Illusion (#3)

Scratched: Our Benefactor (#6), Black Assassin (#14)

Report Created: Sun 20 October 2024 14:08 GMT+ (Note: Timing is based on position data)

[] Ranking at each section and finish:---- No data available at this sectionNo data available

SCN Saddle cloth number
DNF Did not finish
DNT Did not track





Horse/Jockey Name	Sheraquay
Final Rank	1
Fastest Section Time (Section)	0:11.16 (1200m)
Top Speed [km/h] (Section)	67.1 (Overall)
Race State	Finished

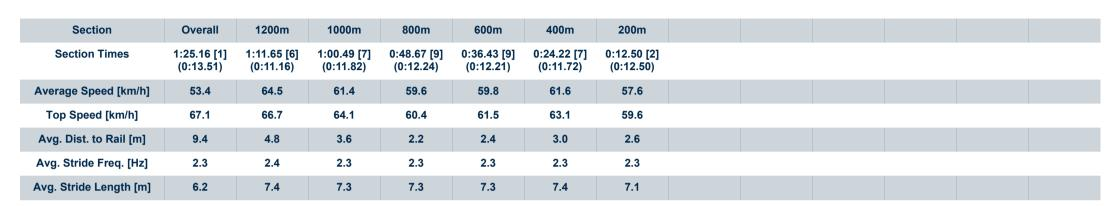


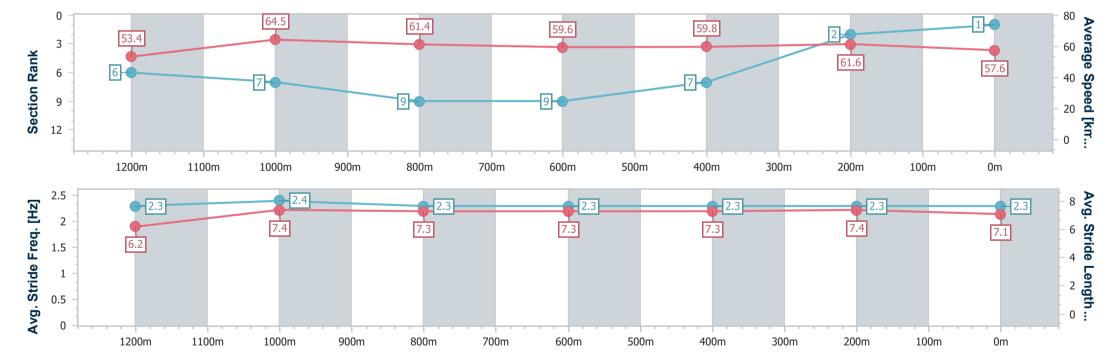
Race 3: Martin Jonkers Motors QTIS Three-Years-Old Maiden Handicap - 1400m



20 October 2024 - 13:50

Track Rating: Good 4, Weather: Fine, Rail Position: +9m Entire





Report Created: Sun 20 October 2024 14:08 GMT+10

[] Ranking at each section and finish

-:--- No data available at this section

NA No data available



Page 5/16



Horse/Jockey Name	Fashion Flash
Final Rank	2
Fastest Section Time (Section)	0:11.21 (1200m)
Top Speed [km/h] (Section)	67.8 (Overall)
Race State	Finished

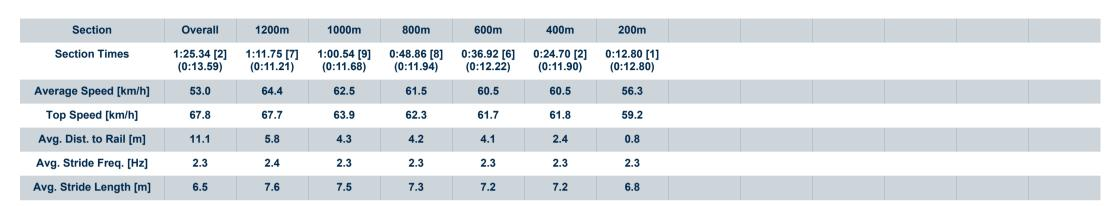


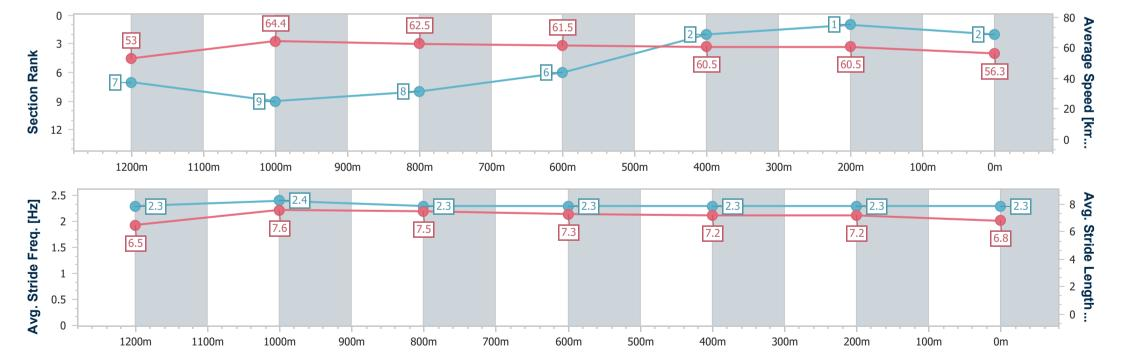
Race 3: Martin Jonkers Motors QTIS Three-Years-Old Maiden Handicap - 1400m



20 October 2024 - 13:50

Track Rating: Good 4, Weather: Fine, Rail Position: +9m Entire





Report Created: Sun 20 October 2024 14:08 GMT+10

[] Ranking at each section and finish

-:--- No data available at this section

NA No data available



Page 6/16



# Horse/Jockey Name La Cometa Final Rank 3 Fastest Section Time (Section) Top Speed [km/h] (Section) Race State La Cometa 6:10.96 (1200m) Finished



#### Sunshine Coast QLD Professional

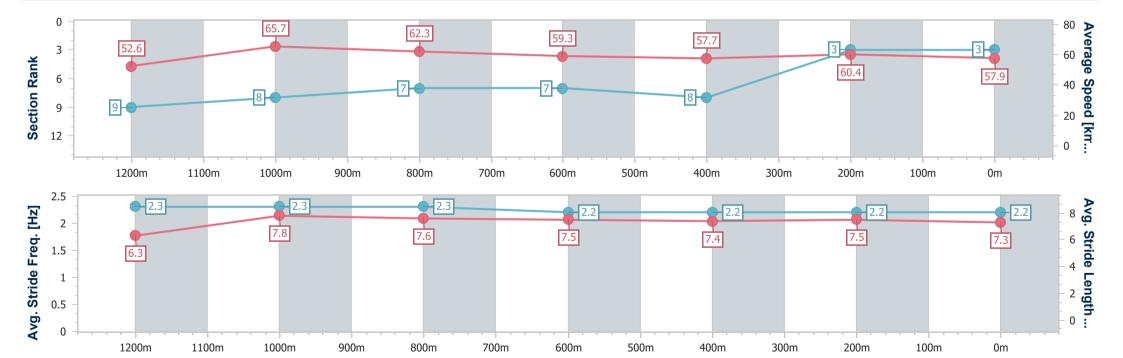
Race 3: Martin Jonkers Motors QTIS Three-Years-Old Maiden Handicap - 1400m



20 October 2024 - 13:50

Track Rating: Good 4, Weather: Fine, Rail Position: +9m Entire

Section	Overall	1200m	1000m	800m	600m	400m	200m	
Section Times	1:25.38 [3] (0:13.72)	1:11.66 [9] (0:10.96)	1:00.70 [8] (0:11.59)	0:49.11 [7] (0:12.25)	0:36.86 [7] (0:12.47)	0:24.39 [8] (0:11.94)	0:12.45 [3] (0:12.45)	
Average Speed [km/h]	52.6	65.7	62.3	59.3	57.7	60.4	57.9	
Top Speed [km/h]	68.8	68.8	64.4	60.7	58.9	61.1	59.8	
Avg. Dist. to Rail [m]	3.7	2.5	2.1	1.3	0.3	1.7	2.4	
Avg. Stride Freq. [Hz]	2.3	2.3	2.3	2.2	2.2	2.2	2.2	
Avg. Stride Length [m]	6.3	7.8	7.6	7.5	7.4	7.5	7.3	



Report Created: Sun 20 October 2024 14:08 GMT+10

[] Ranking at each section and finish

-:--- No data available at this section

NA No data available



Page 7/16



# Horse/Jockey Name Cooly Rocks Final Rank 4 Fastest Section Time (Section) 0:11.00 (1200m) Top Speed [km/h] (Section) 67.6 (1200m) Race State Finished



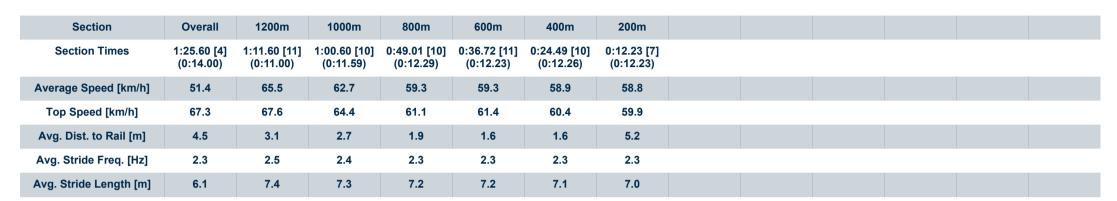
### **Sunshine Coast QLD Professional**

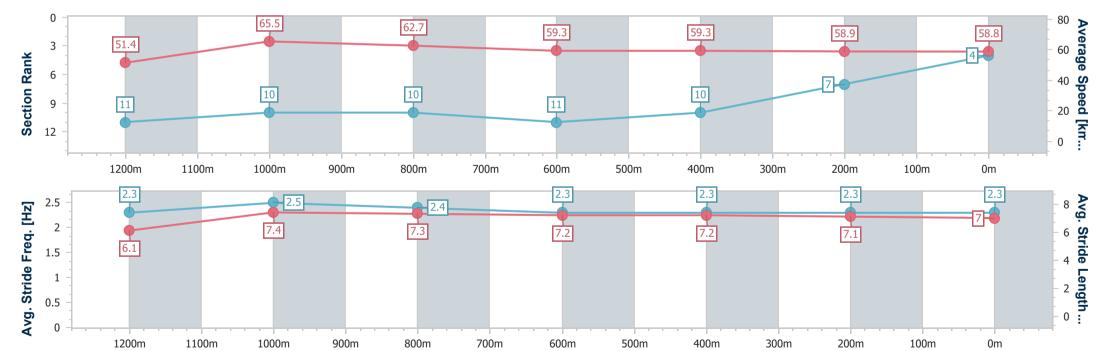
Race 3: Martin Jonkers Motors QTIS Three-Years-Old Maiden Handicap - 1400m



20 October 2024 - 13:50

Track Rating: Good 4, Weather: Fine, Rail Position: +9m Entire





Report Created: Sun 20 October 2024 14:08 GMT+10

[] Ranking at each section and finish

-:--.- No data available at this section

NA No data available



Page 8/16



Horse/Jockey Name	Metcalfe
Final Rank	5
Fastest Section Time (Section)	0:11.26 (1200m)
Top Speed [km/h] (Section)	66.5 (Overall)
Race State	Finished

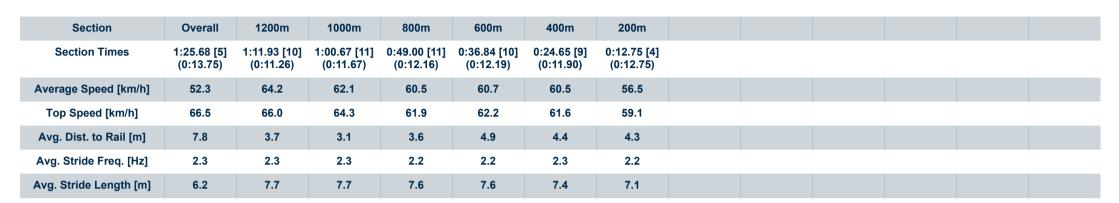


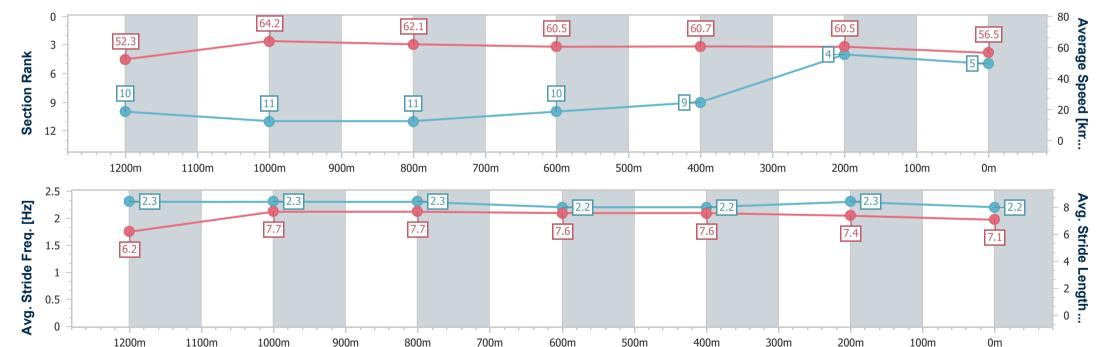
Race 3: Martin Jonkers Motors QTIS Three-Years-Old Maiden Handicap - 1400m



20 October 2024 - 13:50

Track Rating: Good 4, Weather: Fine, Rail Position: +9m Entire





Report Created: Sun 20 October 2024 14:08 GMT+10

[] Ranking at each section and finish

-:--- No data available at this section

NA No data available



Page 9/16



# Horse/Jockey Name Zou Big Boy Final Rank 6 Fastest Section Time (Section) 0:10.73 (1200m) Top Speed [km/h] (Section) 69.1 (Overall) Race State Finished



### **Sunshine Coast QLD Professional**

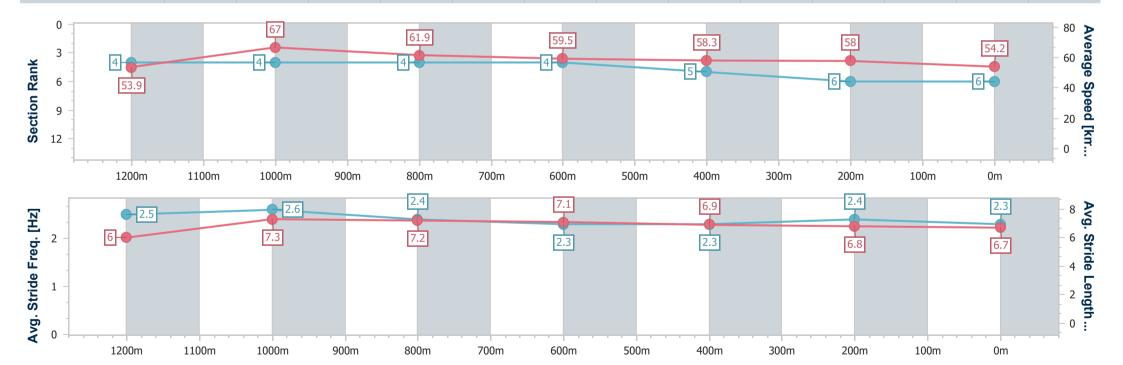
Race 3: Martin Jonkers Motors QTIS Three-Years-Old Maiden Handicap - 1400m



20 October 2024 - 13:50

Track Rating: Good 4, Weather: Fine, Rail Position: +9m Entire

Section	Overall	1200m	1000m	800m	600m	400m	200m
Section Times	1:26.54 [6] (0:13.37)	1:13.17 [4] (0:10.73)	1:02.44 [4] (0:11.78)	0:50.66 [4] (0:12.33)	0:38.33 [4] (0:12.65)	0:25.68 [5] (0:12.40)	0:13.28 [6] (0:13.28)
Average Speed [km/h]	53.9	67.0	61.9	59.5	58.3	58.0	54.2
Top Speed [km/h]	69.1	68.9	64.0	61.5	59.3	60.3	55.8
Avg. Dist. to Rail [m]	6.5	3.3	3.1	3.7	4.2	2.9	3.1
Avg. Stride Freq. [Hz]	2.5	2.6	2.4	2.3	2.3	2.4	2.3
Avg. Stride Length [m]	6.0	7.3	7.2	7.1	6.9	6.8	6.7



Report Created: Sun 20 October 2024 14:08 GMT+10

[] Ranking at each section and finish

-:--- No data available at this section

NA No data available



Page 10/16



# Horse/Jockey Name Final Rank 7 Fastest Section Time (Section) Top Speed [km/h] (Section) Race State Here's To Power 0:10.70 (1200m) 68.0 (1200m) Finished



### **Sunshine Coast QLD Professional**

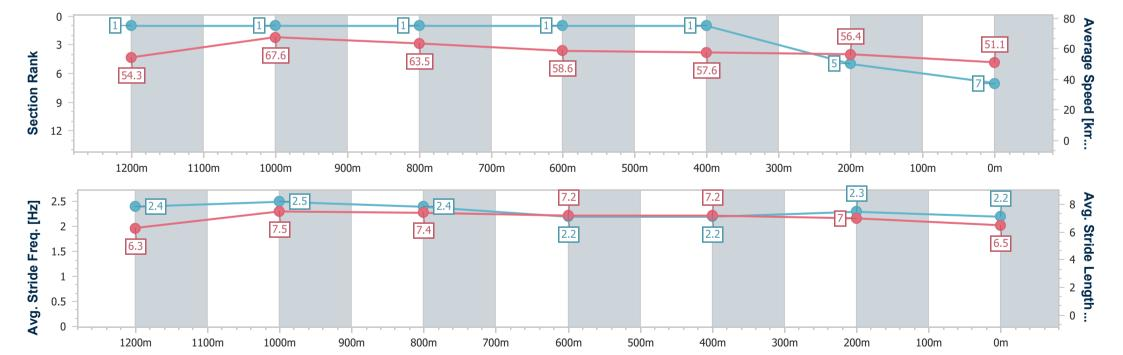
Race 3: Martin Jonkers Motors QTIS Three-Years-Old Maiden Handicap - 1400m



20 October 2024 - 13:50

Track Rating: Good 4, Weather: Fine, Rail Position: +9m Entire

Section	Overall	1200m	1000m	800m	600m	400m	200m
Section Times	1:27.12 [7] (0:13.22)	1:13.90 [1] (0:10.70)	1:03.20 [1] (0:11.38)	0:51.82 [1] (0:12.45)	0:39.37 [1] (0:12.51)	0:26.86 [1] (0:12.76)	0:14.10 [5] (0:14.10)
Average Speed [km/h]	54.3	67.6	63.5	58.6	57.6	56.4	51.1
Top Speed [km/h]	64.8	68.0	65.4	60.1	58.2	57.9	54.8
Avg. Dist. to Rail [m]	13.0	6.2	3.2	1.8	0.5	0.3	0.4
Avg. Stride Freq. [Hz]	2.4	2.5	2.4	2.2	2.2	2.3	2.2
Avg. Stride Length [m]	6.3	7.5	7.4	7.2	7.2	7.0	6.5



Report Created: Sun 20 October 2024 14:08 GMT+10

[] Ranking at each section and finish

-:--- No data available at this section

NA No data available



Page 11/16



# Horse/Jockey Name Say Stormy Final Rank 8 Fastest Section Time (Section) 0:10.84 (1200m) Top Speed [km/h] (Section) 69.2 (1200m) Race State Finished



#### Sunshine Coast QLD Professional

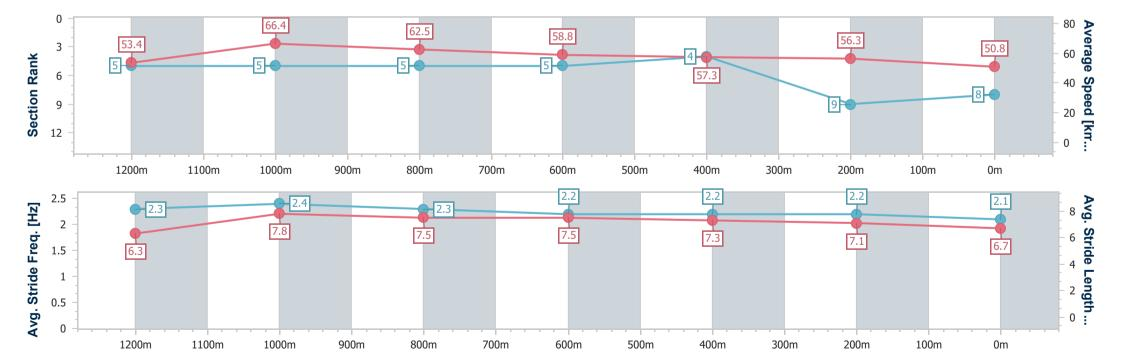
Race 3: Martin Jonkers Motors QTIS Three-Years-Old Maiden Handicap - 1400m



20 October 2024 - 13:50

Track Rating: Good 4, Weather: Fine, Rail Position: +9m Entire

Section	Overall	1200m	1000m	800m	600m	400m	200m
Section Times	1:27.79 [8] (0:13.49)	1:14.30 [5] (0:10.84)	1:03.46 [5] (0:11.59)	0:51.87 [5] (0:12.36)	0:39.51 [5] (0:12.55)	0:26.96 [4] (0:12.82)	0:14.14 [9] (0:14.14)
Average Speed [km/h]	53.4	66.4	62.5	58.8	57.3	56.3	50.8
Top Speed [km/h]	68.6	69.2	65.8	60.4	58.8	58.2	54.3
Avg. Dist. to Rail [m]	5.3	2.8	2.1	1.5	0.5	0.2	1.2
Avg. Stride Freq. [Hz]	2.3	2.4	2.3	2.2	2.2	2.2	2.1
Avg. Stride Length [m]	6.3	7.8	7.5	7.5	7.3	7.1	6.7



Report Created: Sun 20 October 2024 14:08 GMT+10

[] Ranking at each section and finish

-:--- No data available at this section

NA No data available



Page 12/16



# Horse/Jockey Name Zoucia Final Rank 9 Fastest Section Time (Section) 0:10.70 (1200m) Top Speed [km/h] (Section) 69.3 (1200m) Race State Finished



### **Sunshine Coast QLD Professional**

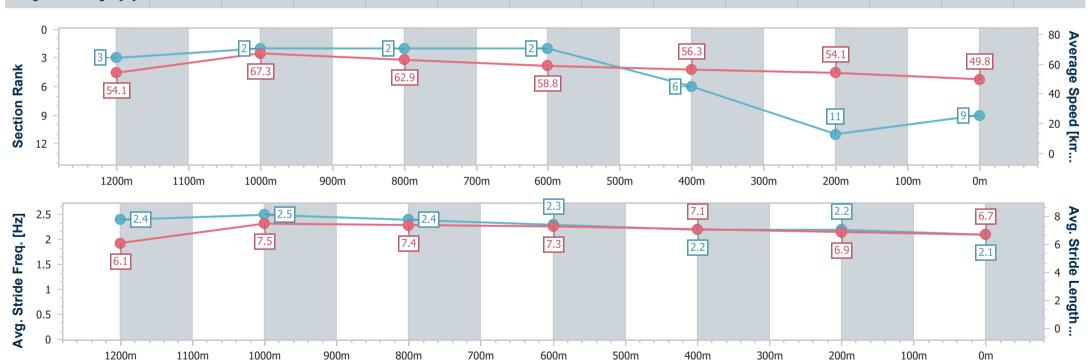
Race 3: Martin Jonkers Motors QTIS Three-Years-Old Maiden Handicap - 1400m



20 October 2024 - 13:50

Track Rating: Good 4, Weather: Fine, Rail Position: +9m Entire

Section	Overall	1200m	1000m	800m	600m	400m	200m	
Section Times	1:28.67 [9] (0:13.34)	1:15.33 [3] (0:10.70)	1:04.63 [2] (0:11.52)	0:53.11 [2] (0:12.48)	0:40.63 [2] (0:12.87)	0:27.76 [6] (0:13.31)	0:14.45 [11] (0:14.45)	
Average Speed [km/h]	54.1	67.3	62.9	58.8	56.3	54.1	49.8	
Top Speed [km/h]	69.0	69.3	65.1	60.4	58.0	55.8	52.2	
Avg. Dist. to Rail [m]	9.8	3.2	2.4	2.8	1.3	0.9	0.6	
Avg. Stride Freq. [Hz]	2.4	2.5	2.4	2.3	2.2	2.2	2.1	
Avg. Stride Length [m]	6.1	7.5	7.4	7.3	7.1	6.9	6.7	



Report Created: Sun 20 October 2024 14:08 GMT+10

[] Ranking at each section and finish

-:--- No data available at this section

NA No data available



Page 13/16



# Horse/Jockey Name Rushdown Final Rank 10 Fastest Section Time (Section) Top Speed [km/h] (Section) Race State Rushdown 68.4 (1200m) Finished



### **Sunshine Coast QLD Professional**

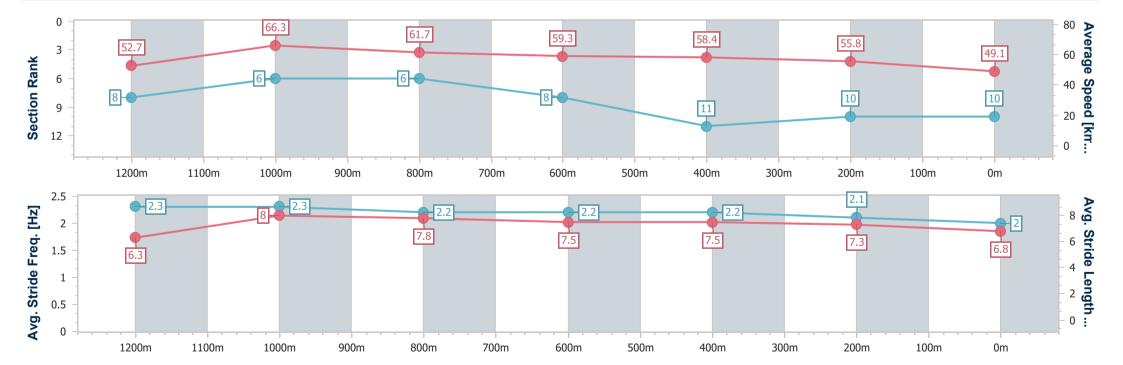
Race 3: Martin Jonkers Motors QTIS Three-Years-Old Maiden Handicap - 1400m



20 October 2024 - 13:50

Track Rating: Good 4, Weather: Fine, Rail Position: +9m Entire

Section	Overall	1200m	1000m	800m	600m	400m	200m
Section Times	1:28.78 [10] (0:13.70)	1:15.08 [8] (0:10.85)	1:04.23 [6] (0:11.70)	0:52.53 [6] (0:12.40)	0:40.13 [8] (0:12.59)	0:27.54 [11] (0:12.88)	0:14.66 [10] (0:14.66)
Average Speed [km/h]	52.7	66.3	61.7	59.3	58.4	55.8	49.1
Top Speed [km/h]	68.1	68.4	65.2	60.4	60.2	58.2	52.3
Avg. Dist. to Rail [m]	7.2	3.0	1.9	3.0	4.1	3.6	4.2
Avg. Stride Freq. [Hz]	2.3	2.3	2.2	2.2	2.2	2.1	2.0
Avg. Stride Length [m]	6.3	8.0	7.8	7.5	7.5	7.3	6.8



Report Created: Sun 20 October 2024 14:08 GMT+10

[] Ranking at each section and finish

-:--- No data available at this section

NA No data available



Page 14/16



# Horse/Jockey Name Royal Gladiator Final Rank 11 Fastest Section Time (Section) 0:10.74 (1200m) Top Speed [km/h] (Section) 69.0 (1200m) Race State Finished



### **Sunshine Coast QLD Professional**

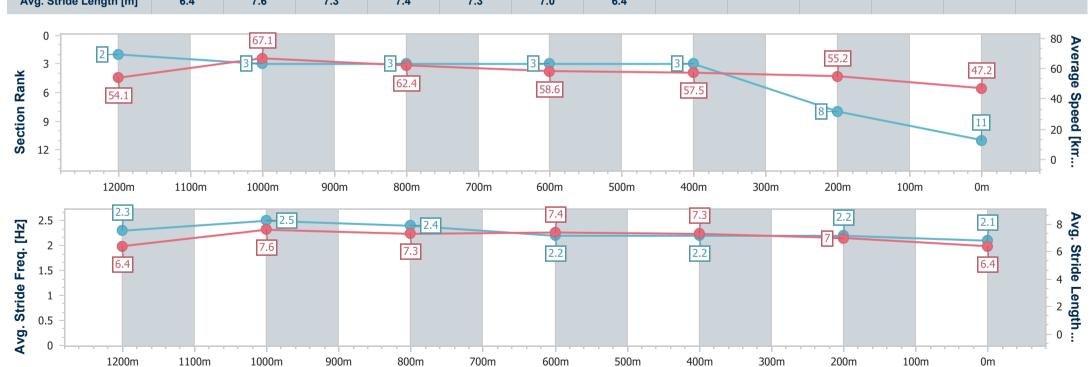
Race 3: Martin Jonkers Motors QTIS Three-Years-Old Maiden Handicap - 1400m



20 October 2024 - 13:50

Track Rating: Good 4, Weather: Fine, Rail Position: +9m Entire

Section	Overall	1200m	1000m	800m	600m	400m	200m
Section Times	1:28.90 [11] (0:13.33)	1:15.57 [2] (0:10.74)	1:04.83 [3] (0:11.59)	0:53.24 [3] (0:12.42)	0:40.82 [3] (0:12.57)	0:28.25 [3] (0:12.99)	0:15.26 [8] (0:15.26)
Average Speed [km/h]	54.1	67.1	62.4	58.6	57.5	55.2	47.2
Top Speed [km/h]	68.3	69.0	65.8	59.2	58.8	57.5	52.5
Avg. Dist. to Rail [m]	3.2	2.8	2.6	1.9	0.4	0.5	3.1
Avg. Stride Freq. [Hz]	2.3	2.5	2.4	2.2	2.2	2.2	2.1
Avg. Stride Length [m]	6.4	7.6	7.3	7.4	7.3	7.0	6.4



Report Created: Sun 20 October 2024 14:08 GMT+10

[] Ranking at each section and finish

-:--- No data available at this section

NA No data available



Page 15/16



# Horse/Jockey Name Use Your Illusion Final Rank 12 Fastest Section Time (Section) Top Speed [km/h] (Section) Race State Use Your Illusion 62.1 (Overall) DidNotFinish



### **Sunshine Coast QLD Professional**

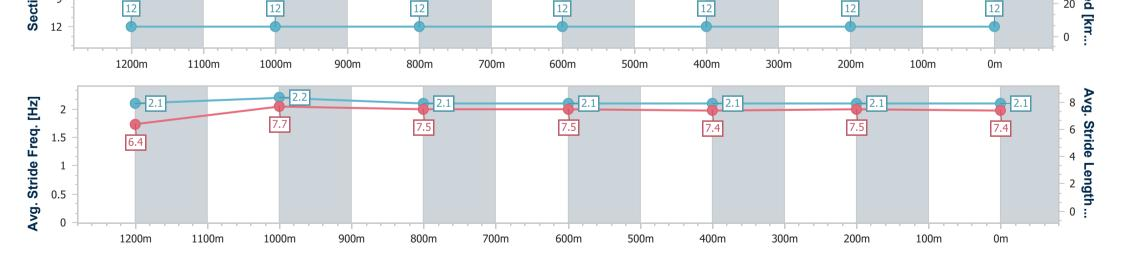
Race 3: Martin Jonkers Motors QTIS Three-Years-Old Maiden Handicap - 1400m



20 October 2024 - 13:50

Track Rating: Good 4, Weather: Fine, Rail Position: +9m Entire





Report Created: Sun 20 October 2024 14:08 GMT+10

[] Ranking at each section and finish

-:--.- No data available at this section

NA No data available



Page 16/16