

Race 4: KiT eHouse Class 2 Handicap - 1000m

20 October 2024 - 14:25



Track Rating: Good 4, Weather: Fine, Rail Position: +9m Entire

Sectio Field						Overall 0:57.78 (0:13.15)	800m 0:44.63 (0:10.94)	600m 0:33.69 (0:11.12)	400m 0:22.57 (0:10.87)	200m 0:11.70 (0:11.70)		Last 600m 0:33.69	
Rank	TAB	Horse/Jockey	Barrier	Top Speed [km/h]	Fastest Section						Margin		Distance Travelled [m]
1	5	ARISPHERE	9	67.6	0:10.87	0:57.78 [1]	0:44.49 [2]	0:33.47 [2]	0:22.57 [1]	0:11.70 [1]	0:57.78	0:33.47	
		Angela Jones		Overall	400m	(0:13.29)	(0:11.02)	(0:10.90)	(0:10.87)	(0:11.70)			
2	1	SHAKO	10	68.8	0:10.66	0:57.87 [2]	0:44.49 [3]	0:33.45 [3]	0:22.26 [4]	0:11.60 [2]	0.4L	0:33.45	+3
		James Orman		400m	400m	(0:13.38)	(0:11.04)	(0:11.19)	(0:10.66)	(0:11.60)			
3	4	LIBERTY STEPS	1	68.1	0:10.75	0:57.90 [3]	0:44.23 [5]	0:33.17 [5]	0:22.18 [5]	0:11.43 [3]	0.6L	0:33.17	+1
		Cody Collis		400m	400m	(0:13.67)	(0:11.06)	(0:10.99)	(0:10.75)	(0:11.43)			
4	2	GREAT BARRIER REEF	5	69.8	0:10.78	0:58.11 [4]	0:43.96 [7]	0:33.18 [6]	0:22.34 [6]	0:11.47 [5]	1.6L	0:33.18	-1
		Fiona Sandkuhl		400m	800m	(0:14.15)	(0:10.78)	(0:10.84)	(0:10.87)	(0:11.47)			
5	7	BONJOUR RUPERT	8	68.1	0:10.79	0:58.14 [5]	0:44.18 [6]	0:33.19 [7]	0:22.28 [7]	0:11.49 [6]	1.8L	0:33.19	+1
		Andrew Mallyon		400m	400m	(0:13.96)	(0:10.99)	(0:10.91)	(0:10.79)	(0:11.49)			
6	8	OSTERBERG	2	67.3	0:10.94	0:58.33 [6]	0:44.75 [4]	0:33.81 [4]	0:22.85 [3]	0:11.85 [4]	2.8L	0:33.81	-2
		Jake Bayliss		600m	800m	(0:13.58)	(0:10.94)	(0:10.96)	(0:11.00)	(0:11.85)			
7	12	SHAJAEA	13	69.2	0:10.94	1:00.09 [7]	0:46.94 [1]	0:36.00 [1]	0:24.79 [2]	0:13.21 [7]	13.1L	0:36.00	-1
		Micheal Hellyer		Overall	800m	(0:13.15)	(0:10.94)	(0:11.21)	(0:11.58)	(0:13.21)			

Scratched: Oberoi Princess (#6), Torque About Magic (#11), The Power Of One (#9), Viking Valour (#10), Little Miss Belle (#13), I Am Caviar (#3)

Report Created: Sun 20 October 2024 14:49 GMT+ (Note: Timing is based on position data)

[] Ranking at each section and finish

No data available at this section -0-----

NA No data available SCN Saddle cloth number DNF

Did not finish

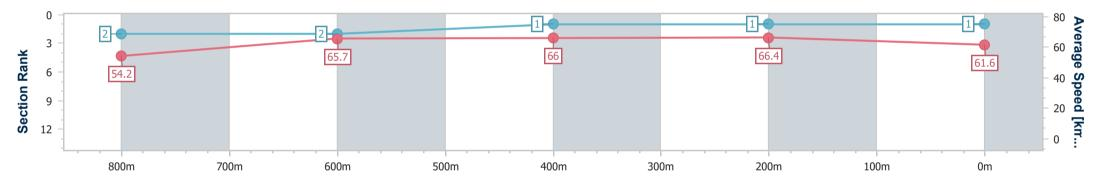
DNT Did not track

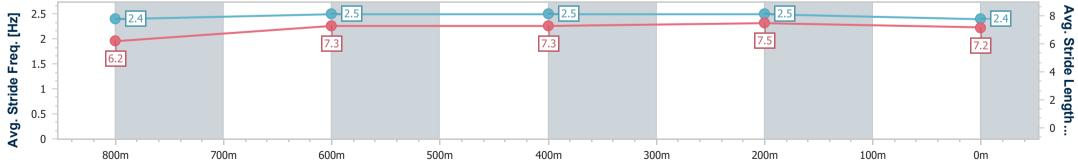


Page 1/8

	Horse/Jockey Name	Arisphere	2					
	Final Rank	1		Sunshine Coast QLD Professional				
	Fastest Section Time (Section)	0:10.87 (400m)		Race 4: KiT eHouse Class 2 Handicap - 1000m	SCTC SUNSHINE COAST			
1	Top Speed [km/h] (Section)	67.6 (Overall)		20 October 2024 - 14:25				
	Race State	Finished		Track Rating: Good 4, Weather: Fine, Rail Position: +9m Entire				

Section	Overall	800m	600m	400m	200m				
Section Times	0:57.78 [1] (0:13.29)	0:44.49 [2] (0:11.02)	0:33.47 [2] (0:10.90)	0:22.57 [1] (0:10.87)	0:11.70 [1] (0:11.70)				
Average Speed [km/h]	54.2	65.7	66.0	66.4	61.6				
Top Speed [km/h]	67.6	67.5	67.2	66.9	65.4				
Avg. Dist. to Rail [m]	3.7	1.1	0.7	0.4	0.2				
Avg. Stride Freq. [Hz]	2.4	2.5	2.5	2.5	2.4				
Avg. Stride Length [m]	6.2	7.3	7.3	7.5	7.2				





Report Created: Sun 20 October 2024 14:49 GMT+10

[] Ranking at each section and finish

-:--- No data available at this section

NA No data available



Page 2/8

Shako
2
0:10.66 (400m)
68.8 (400m)
Finished

Race 4: KiT eHouse Class 2 Handicap - 1000m



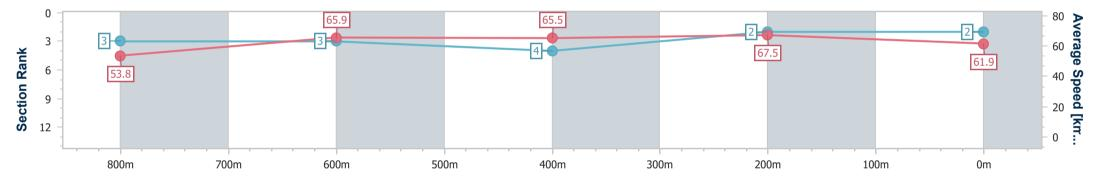
Page 3/8

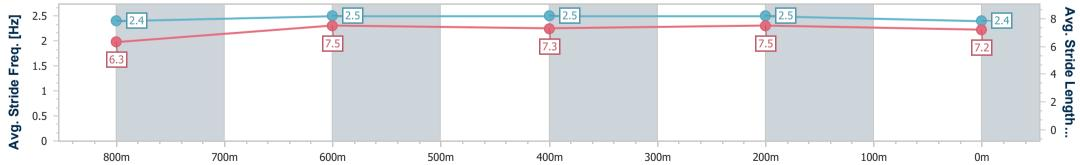
TRIPLESDATA

data processed by

20 October 2024 - 14:25 Track Rating: Good 4, Weather: Fine, Rail Position: +9m Entire

	Section	Overall	800m	600m	400m	200m
	Section Times	0:57.87 [2] (0:13.38)	0:44.49 [3] (0:11.04)	0:33.45 [3] (0:11.19)	0:22.26 [4] (0:10.66)	0:11.60 [2] (0:11.60)
A	verage Speed [km/h]	53.8	65.9	65.5	67.5	61.9
	Top Speed [km/h]	68.2	67.9	67.8	68.8	64.6
A	vg. Dist. to Rail [m]	5.1	2.2	2.6	2.4	2.0
A	vg. Stride Freq. [Hz]	2.4	2.5	2.5	2.5	2.4
A١	vg. Stride Length [m]	6.3	7.5	7.3	7.5	7.2





Report Created: Sun 20 October 2024 14:49 GMT+10

[] Ranking at each section and finish

-:--- No data available at this section

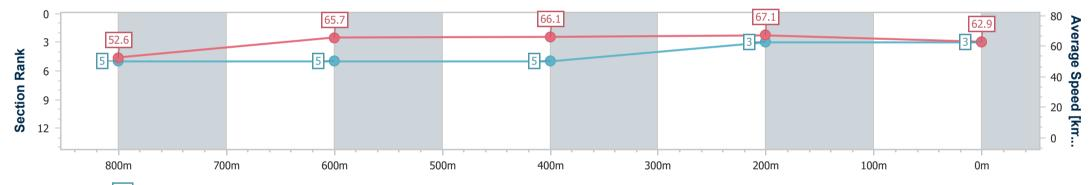
Horse/Jockey Name	Liberty Steps
Final Rank	3
Fastest Section Time (Section)	0:10.75 (400m)
Top Speed [km/h] (Section)	68.1 (400m)
Race State	Finished

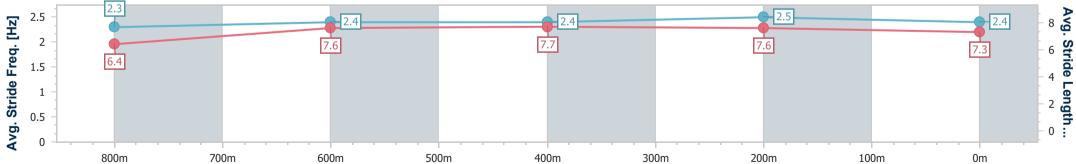
Race 4: KiT eHouse Class 2 Handicap - 1000m



20 October 2024 - 14:25 Track Rating: Good 4, Weather: Fine, Rail Position: +9m Entire

	Section	Overall	800m	600m	400m	200m
	Section Times	0:57.90 [3] (0:13.67)	0:44.23 [5] (0:11.06)	0:33.17 [5] (0:10.99)	0:22.18 [5] (0:10.75)	0:11.43 [3] (0:11.43)
	Average Speed [km/h]	52.6	65.7	66.1	67.1	62.9
1	Top Speed [km/h]	67.2	67.2	67.9	68.1	66.3
	Avg. Dist. to Rail [m]	2.3	2.4	1.6	3.3	3.7
1	Avg. Stride Freq. [Hz]	2.3	2.4	2.4	2.5	2.4
	Avg. Stride Length [m]	6.4	7.6	7.7	7.6	7.3





Report Created: Sun 20 October 2024 14:49 GMT+10

[] Ranking at each section and finish

-:--- No data available at this section

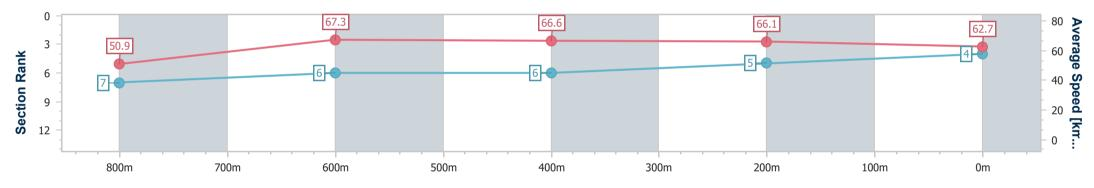
NA No data available

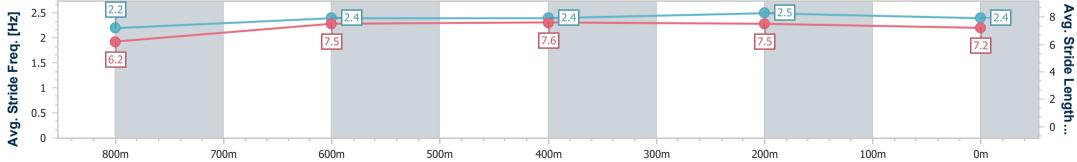


Page 4/8

	Horse/Jockey Name Final Rank Fastest Section Tim Top Speed [km/h] (S Race State	e (Section)	Great Barr 4 0:10.78 (80 69.8 (400m Finished	0m)		RACING	ace 4: KiT eHou 20 O	ctober 2024 - 1	andicap - 1000r	SUNSHINE COAST TURF CLUB	
Section	Overall	800m	600m	400m	200m						

oconom	oronam	ocom							
Section Times	0:58.11 [4] (0:14.15)	0:43.96 [7] (0:10.78)	0:33.18 [6] (0:10.84)	0:22.34 [6] (0:10.87)	0:11.47 [5] (0:11.47)				
Average Speed [km/h]	50.9	67.3	66.6	66.1	62.7				
Top Speed [km/h]	66.5	68.1	67.9	69.8	64.5				
Avg. Dist. to Rail [m]	2.4	1.5	0.4	1.5	3.7				
Avg. Stride Freq. [Hz]	2.2	2.4	2.4	2.5	2.4				
Avg. Stride Length [m]	6.2	7.5	7.6	7.5	7.2				





Report Created: Sun 20 October 2024 14:49 GMT+10

[] Ranking at each section and finish

-:--.- No data available at this section

NA No data available



Page 5/8

Horse/Jockey Name	Bonjour Rupert
Final Rank	5
Fastest Section Time (Section)	0:10.79 (400m)
Top Speed [km/h] (Section)	68.1 (400m)
Race State	Finished

Race 4: KiT eHouse Class 2 Handicap - 1000m



Page 6/8

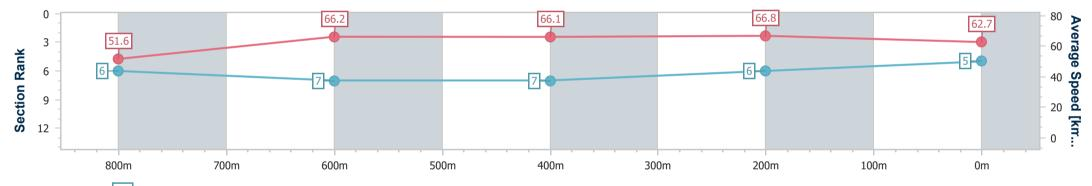
TRIPLESDATA

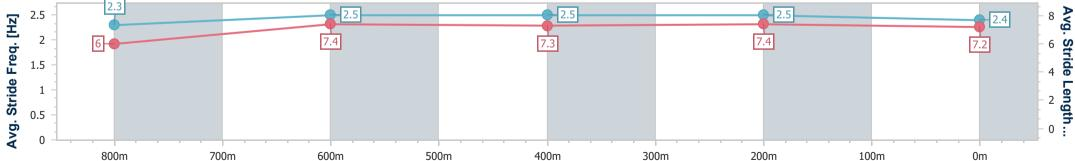
data processed by

20 October 2024 - 14:25 Track Rating: Good 4, Weather: Fine, Rail Position: +9m Entire

Section	Overall	800m	600m	400m	200m				
Section Times	0:58.14 [5] (0:13.96)	0:44.18 [6] (0:10.99)	0:33.19 [7] (0:10.91)	0:22.28 [7] (0:10.79)	0:11.49 [6] (0:11.49)				
Average Speed [km/h]	51.6	66.2	66.1	66.8	62.7				
Top Speed [km/h]	67.8	67.6	66.6	68.1	65.5				
Avg. Dist. to Rail [m]	3.7	2.4	0.7	2.7	3.9				
Avg. Stride Freq. [Hz]	2.3	2.5	2.5	2.5	2.4				
Avg. Stride Length [m]	6.0	7.4	7.3	7.4	7.2				

RACING GUEENSLAND





Report Created: Sun 20 October 2024 14:49 GMT+10

[] Ranking at each section and finish

-:--- No data available at this section

Horse/Jockey Name Osterberg	
Final Rank 6	
Fastest Section Time (Section) 0:10.94 (800m)	
Top Speed [km/h] (Section) 67.3 (600m)	
Race State Finished	

Race 4: KiT eHouse Class 2 Handicap - 1000m

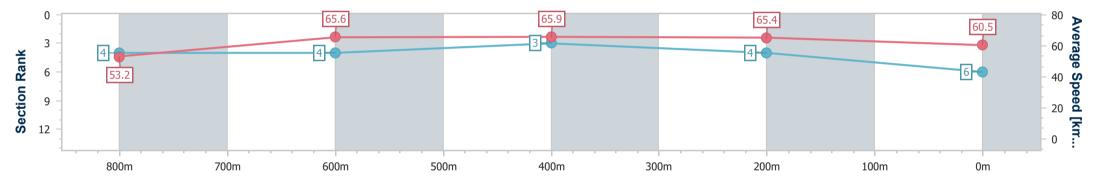


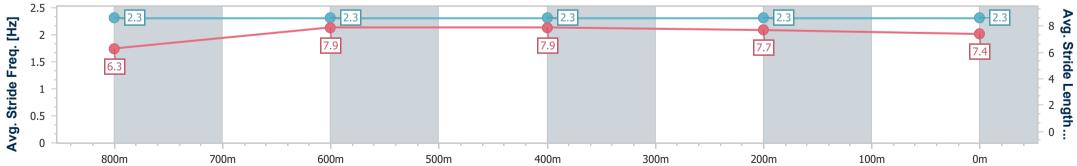
Page 7/8

data processed by

20 October 2024 - 14:25 Track Rating: Good 4, Weather: Fine, Rail Position: +9m Entire

Section	Overall	800m	600m	400m	200m				
Section Times	0:58.33 [6] (0:13.58)	0:44.75 [4] (0:10.94)	0:33.81 [4] (0:10.96)	0:22.85 [3] (0:11.00)	0:11.85 [4] (0:11.85)				
Average Speed [km/h]	53.2	65.6	65.9	65.4	60.5				
Top Speed [km/h]	66.8	67.1	67.3	66.9	63.5				
Avg. Dist. to Rail [m]	1.9	0.7	0.3	0.3	0.4				
Avg. Stride Freq. [Hz]	2.3	2.3	2.3	2.3	2.3				
Avg. Stride Length [m]	6.3	7.9	7.9	7.7	7.4				





Report Created: Sun 20 October 2024 14:49 GMT+10

[] Ranking at each section and finish

-:--- No data available at this section

Shajaea
7
0:10.94 (800m)
69.2 (Overall)
Finished

Race 4: KiT eHouse Class 2 Handicap - 1000m



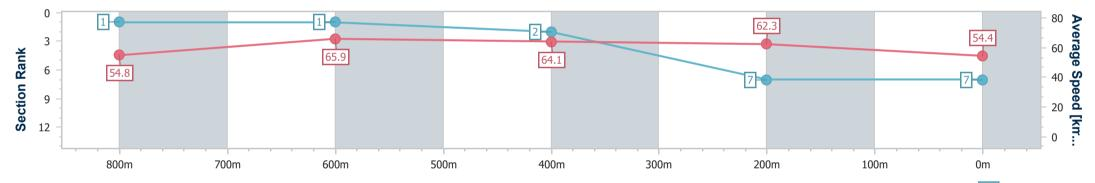
Page 8/8

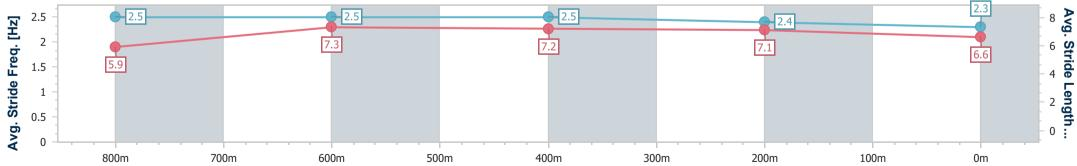
data processed by

20 October 2024 - 14:25 Track Rating: Good 4, Weather: Fine, Rail Position: +9m Entire

Section	Overall	800m	600m	400m	200m				
Section Times	1:00.09 [7] (0:13.15)	0:46.94 [1] (0:10.94)	0:36.00 [1] (0:11.21)	0:24.79 [2] (0:11.58)	0:13.21 [7] (0:13.21)				
Average Speed [km/h]	54.8	65.9	64.1	62.3	54.4				
Top Speed [km/h]	69.2	67.6	65.5	64.6	60.0				
Avg. Dist. to Rail [m]	6.5	1.4	0.4	0.3	0.7				
Avg. Stride Freq. [Hz]	2.5	2.5	2.5	2.4	2.3				
Avg. Stride Length [m]	5.9	7.3	7.2	7.1	6.6				

RACING





Report Created: Sun 20 October 2024 14:49 GMT+10

[] Ranking at each section and finish

-:--- No data available at this section