

Eagle Farm QLD Professional Race 3: Empire of Japan QTIS Three-Years-Old Colts and Geldings Maiden Plate - 1200m 23 October 2024 - 14:44



## Track Rating: Good 4, Weather: Fine, Rail Position: +10m Entire

Secti Field		s				Overall 1:10.03 (0:13.65)	1000m 0:56.38 (0:11.07)	800m 0:45.31 (0:11.14)	600m 0:34.17 (0:11.20)	400m 0:22.97 (0:11.29)	200m 0:11.68 (0:11.68)		Last 600m 0:34.17	
Rank	TA	B Horse/Jockey	Barrier	Top Speed [km/h]	Fastest Section							Margin		Distance Travelled [m]
1	3	GIVE ME SPACE	6	67.8	0:10.79	1:10.03 [1]	0:56.00 [4]	0:44.70 [5]	0:33.45 [4]	0:22.31 [3]	0:11.52 [2]	1:10.03	0:33.45	
		James Orman		400m	400m	(0:14.03)	(0:11.30)	(0:11.25)	(0:11.14)	(0:10.79)	(0:11.52)			
2	1	BRAZEN ACT	7	66.3	0:11.07	1:10.84 [2]	0:57.19 [1]	0:46.12 [1]	0:34.98 [1]	0:23.78 [1]	0:12.49 [1]	4.75L	0:34.98	-7
		Kyle Wilson-Taylor		1000m	1000m	(0:13.65)	(0:11.07)	(0:11.14)	(0:11.20)	(0:11.29)	(0:12.49)			
3	13	TRAPEZE ALERT	2	67.2	0:11.10	1:10.89 [3]	0:57.06 [2]	0:45.84 [3]	0:34.53 [3]	0:23.35 [2]	0:12.25 [3]	5.04L	0:34.53	+5
		Martin Harley		1000m	400m	(0:13.83)	(0:11.22)	(0:11.31)	(0:11.18)	(0:11.10)	(0:12.25)			
4	10	PROVANCE	5	67.5	0:11.04	1:11.10 [4]	0:56.92 [6]	0:45.62 [6]	0:34.30 [6]	0:23.13 [6]	0:12.09 [4]	6.25L	0:34.30	+0
		Noel Callow		400m	400m	(0:14.18)	(0:11.30)	(0:11.32)	(0:11.17)	(0:11.04)	(0:12.09)			
5	16	READY GREY	8	67.0	0:11.07	1:11.19 [5]	0:57.28 [3]	0:46.21 [2]	0:34.86 [2]	0:23.45 [4]	0:12.12 [5]	6.81L	0:34.86	+0
		Cody Collis		1000m	1000m	(0:13.91)	(0:11.07)	(0:11.35)	(0:11.41)	(0:11.33)	(0:12.12)			
6	9	PRINCE LEVI	3	66.4	0:11.09	1:11.33 [6]	0:56.84 [9]	0:45.63 [8]	0:34.44 [7]	0:23.23 [7]	0:12.14 [6]	7.62L	0:34.44	-6
		Les Tilley		400m	400m	(0:14.49)	(0:11.21)	(0:11.19)	(0:11.21)	(0:11.09)	(0:12.14)			
7	6	KING BOOM	4	66.4	0:11.09	1:11.50 [7]	0:56.92 [11]	0:45.83 [7]	0:34.49 [9]	0:23.25 [9]	0:12.10 [9]	8.62L	0:34.49	-5
		Emily Lang		Overall	1000m	(0:14.58)	(0:11.09)	(0:11.34)	(0:11.24)	(0:11.15)	(0:12.10)			
8	14	ZELEZNY	1	65.8	0:11.14	1:11.62 [8]	0:57.46 [5]	0:46.32 [4]	0:35.00 [5]	0:23.78 [5]	0:12.33 [7]	9.33L	0:35.00	-3
		Cejay Graham		1000m	1000m	(0:14.16)	(0:11.14)	(0:11.32)	(0:11.22)	(0:11.45)	(0:12.33)			
9	4	JOPPA LANE	9	65.6	0:11.17	1:11.79 [9]	0:57.50 [8]	0:46.09 [8]	0:34.84 [8]	0:23.62 [8]	0:12.45 [8]	10.34L	0:34.84	+1
		Andrew Mallyon		400m	400m	(0:14.29)	(0:11.41)	(0:11.25)	(0:11.22)	(0:11.17)	(0:12.45)			
10	7	PRAISE YOU	12	66.4	0:11.09	1:11.87 [10]	0:57.16 [12]	0:46.04 [11]	0:34.67 [10]	0:23.58 [10]	0:12.32 [10]	10.8L	0:34.67	-3
		Jag Guthmann-Chester		1000m	600m	(0:14.71)	(0:11.12)	(0:11.37)	(0:11.09)	(0:11.26)	(0:12.32)			

Scratched: Superalloy (#12), Just Walter (#5), Shipping Lane (#11), Celestial Blaze (#2)

Report Created: Wed 23 October 2024 15:05 GMT+ (Note: Timing is based on position data)

- [] Ranking at each section and finish
- -:--- No data available at this section
- NA No data available

- SCN Saddle cloth number
- DNF Did not finish
- **DNT** Did not track



Page 1/14



Eagle Farm QLD Professional Race 3: Empire of Japan QTIS Three-Years-Old Colts and Geldings Maiden Plate - 1200m 23 October 2024 - 14:44



## Track Rating: Good 4, Weather: Fine, Rail Position: +10m Entire

Sectio Field						Overall 1:10.03 (0:13.65)	1000m 0:56.38 (0:11.07)	800m 0:45.31 (0:11.14)	600m 0:34.17 (0:11.20)	400m 0:22.97 (0:11.29)	200m 0:11.68 (0:11.68)		Last 600m 0:34.17	
Rank	TAB	Horse/Jockey	Barrier	Top Speed [km/h]	Fastest Section							Margin		Distance Travelled [m]
11	15	MAKING HISTORY	11	65.7	0:11.31	1:12.36 [11]	0:57.81 [10]	0:46.43 [12]	0:35.10 [11]	0:23.79 [12]	0:12.27 [12]	13.68L	0:35.10	+0
		Justin Stanley		1000m	600m	(0:14.55)	(0:11.38)	(0:11.33)	(0:11.31)	(0:11.52)	(0:12.27)			
12	8	PRIDE OF ICE	10	66.1	0:11.25	1:12.40 [12]	0:58.14 [7]	0:46.58 [10]	0:35.14 [12]	0:23.89 [11]	0:12.57 [11]	13.95L	0:35.14	+9
		Samantha Collett		600m	600m	(0:14.26)	(0:11.56)	(0:11.44)	(0:11.25)	(0:11.32)	(0:12.57)			

Scratched: Superalloy (#12), Just Walter (#5), Shipping Lane (#11), Celestial Blaze (#2)

Report Created: Wed 23 October 2024 15:05 GMT+ (Note: Timing is based on position data)

- [] Ranking at each section and finish
- -:--- No data available at this section

NA No data available

SCN Saddle cloth number DNF Did not finish

DNT Did not track



Page 2/14

Т

Horse/Jockey Name	Give Me Space
Final Rank	1
Fastest Section Time (Section)	0:10.79 (400m)
Fop Speed [km/h] (Section)	67.8 (400m)
Race State	Finished



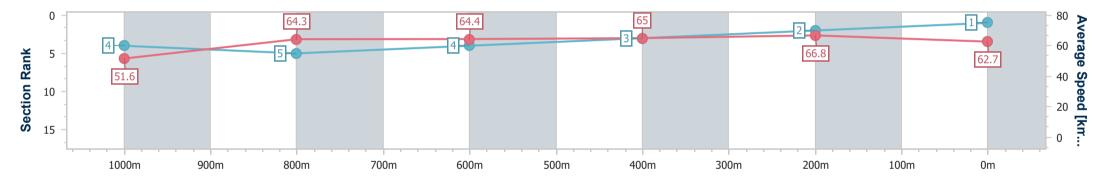
Race 3: Empire of Japan QTIS Three-Years-Old Colts and Geldings Maiden Plate - 1200m 23 October 2024 - 14:44

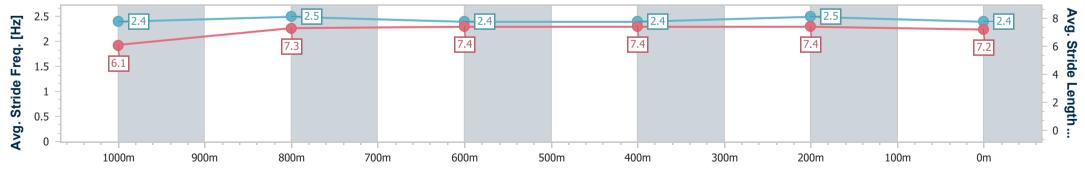


Track Rating: Good 4, Weather: Fine, Rail Position: +10m Entire

Section	Overall	1000m	800m	600m	400m	200m				
Section Times	1:10.03 [1] (0:14.03)	0:56.00 [4] (0:11.30)	0:44.70 [5] (0:11.25)	0:33.45 [4] (0:11.14)	0:22.31 [3] (0:10.79)	0:11.52 [2] (0:11.52)				
Average Speed [km/h]	51.6	64.3	64.4	65.0	66.8	62.7				
Top Speed [km/h]	66.1	65.0	65.6	67.4	67.8	64.7				
Avg. Dist. to Rail [m]	4.3	1.8	1.2	2.1	4.8	4.0				
Avg. Stride Freq. [Hz]	2.4	2.5	2.4	2.4	2.5	2.4				
Avg. Stride Length [m]	6.1	7.3	7.4	7.4	7.4	7.2				

TAB





Report Created: Wed 23 October 2024 15:05 GMT+10

[] Ranking at each section and finish

-:--- No data available at this section

NA No data available



Page 3/14

Brazen Act
2
0:11.07 (1000m)
66.3 (1000m)
Finished



Eagle Farm QLD Professional

Race 3: Empire of Japan QTIS Three-Years-Old Colts and Geldings Maiden Plate - 1200m 23 October 2024 - 14:44



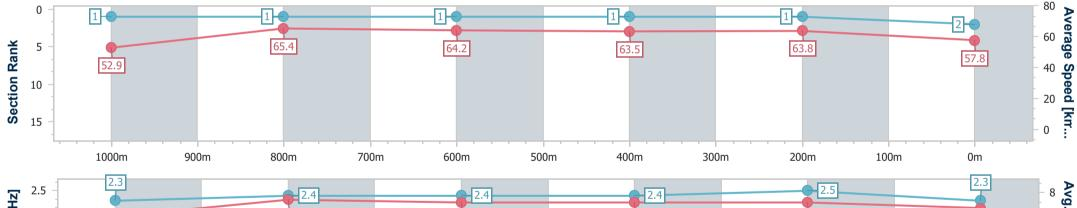
Page 4/14

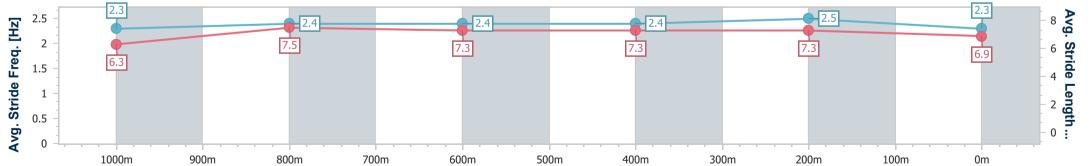
TRIPLESDATA

Track Rating: Good 4, Weather: Fine, Rail Position: +10m Entire

data processed by

Section	Overall	1000m	800m	600m	400m	200m		
Section Times	1:10.84 [2] (0:13.65)	0:57.19 [1] (0:11.07)	0:46.12 [1] (0:11.14)	0:34.98 [1] (0:11.20)	0:23.78 [1] (0:11.29)	0:12.49 [1] (0:12.49)		
Average Speed [km/h]	52.9	65.4	64.2	63.5	63.8	57.8		
Top Speed [km/h]	65.8	66.3	65.0	64.4	64.7	61.7		
Avg. Dist. to Rail [m]	5.0	0.9	0.7	2.6	1.6	0.7		
Avg. Stride Freq. [Hz]	2.3	2.4	2.4	2.4	2.5	2.3		
Avg. Stride Length [m]	6.3	7.5	7.3	7.3	7.3	6.9		





## Report Created: Wed 23 October 2024 15:05 GMT+10

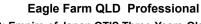
[] Ranking at each section and finish

-:--- No data available at this section

NA No data available

1	

Horse/Jockey Name	Trapeze Alert
Final Rank	3
Fastest Section Time (Section)	0:11.10 (400m)
Top Speed [km/h] (Section)	67.2 (1000m)
Race State	Finished

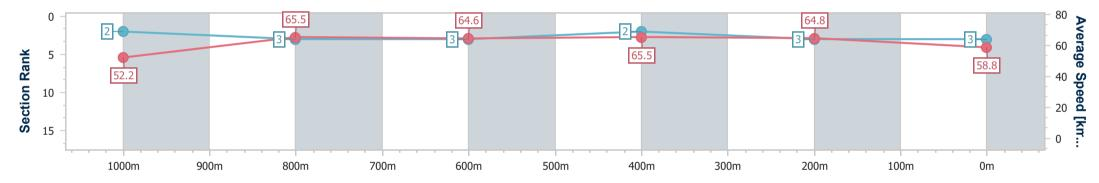


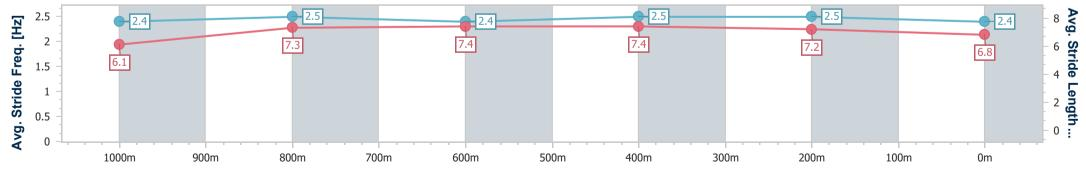


Track Rating: Good 4, Weather: Fine, Rail Position: +10m Entire

Section	Overall	1000m	800m	600m	400m	200m				
Section Times	1:10.89 [3] (0:13.83)	0:57.06 [2] (0:11.22)	0:45.84 [3] (0:11.31)	0:34.53 [3] (0:11.18)	0:23.35 [2] (0:11.10)	0:12.25 [3] (0:12.25)				
Average Speed [km/h]	52.2	65.5	64.6	65.5	64.8	58.8				
Top Speed [km/h]	66.4	67.2	66.4	66.6	66.3	62.7				
Avg. Dist. to Rail [m]	2.3	3.8	4.2	2.9	3.8	3.4				
Avg. Stride Freq. [Hz]	2.4	2.5	2.4	2.5	2.5	2.4				
Avg. Stride Length [m]	6.1	7.3	7.4	7.4	7.2	6.8				

TAB





Report Created: Wed 23 October 2024 15:05 GMT+10

[] Ranking at each section and finish

-:--- No data available at this section

NA No data available



Page 5/14

Т

Horse/Jockey Name	Provance
Final Rank	4
Fastest Section Time (Section)	0:11.04 (400m)
Top Speed [km/h] (Section)	67.5 (400m)
Race State	Finished



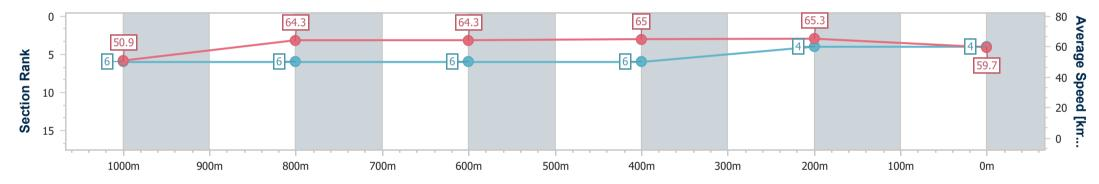
Race 3: Empire of Japan QTIS Three-Years-Old Colts and Geldings Maiden Plate - 1200m 23 October 2024 - 14:44

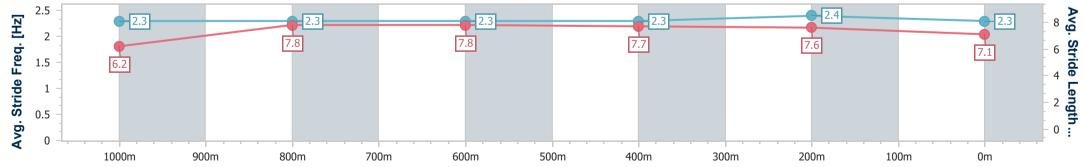


Track Rating: Good 4, Weather: Fine, Rail Position: +10m Entire

Section	Overall	1000m	800m	600m	400m	200m				
Section Times	1:11.10 [4] (0:14.18)	0:56.92 [6] (0:11.30)	0:45.62 [6] (0:11.32)	0:34.30 [6] (0:11.17)	0:23.13 [6] (0:11.04)	0:12.09 [4] (0:12.09)				
Average Speed [km/h]	50.9	64.3	64.3	65.0	65.3	59.7				
Top Speed [km/h]	64.9	65.7	64.7	66.4	67.5	62.9				
Avg. Dist. to Rail [m]	2.8	2.0	2.0	2.3	5.8	4.1				
Avg. Stride Freq. [Hz]	2.3	2.3	2.3	2.3	2.4	2.3				
Avg. Stride Length [m]	6.2	7.8	7.8	7.7	7.6	7.1				

TAB





Report Created: Wed 23 October 2024 15:05 GMT+10

[] Ranking at each section and finish

-:--- No data available at this section

NA No data available



Page 6/14

Horse/Jockey Name	Ready Grey
Final Rank	5
Fastest Section Time (Section)	0:11.07 (1000m)
Top Speed [km/h] (Section)	67.0 (1000m)
Race State	Finished

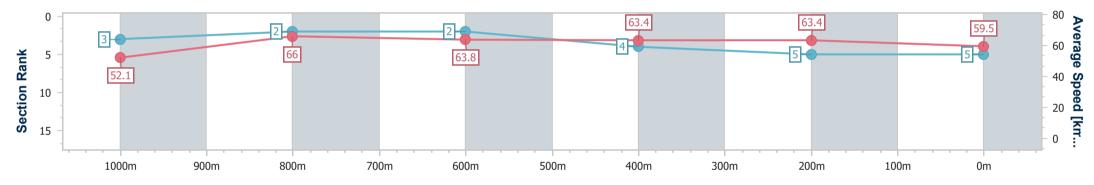


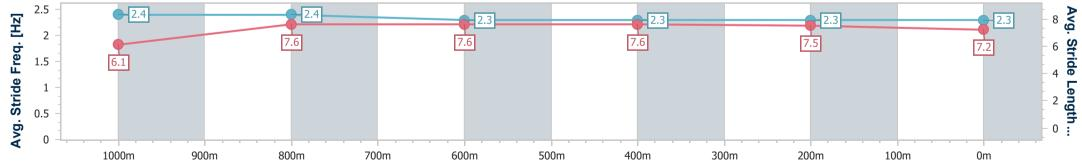


Track Rating: Good 4, Weather: Fine, Rail Position: +10m Entire

Section	Overall	1000m	800m	600m	400m	200m
Section Times	1:11.19 [5] (0:13.91)	0:57.28 [3] (0:11.07)	0:46.21 [2] (0:11.35)	0:34.86 [2] (0:11.41)	0:23.45 [4] (0:11.33)	0:12.12 [5] (0:12.12)
Average Speed [km/h]	52.1	66.0	63.8	63.4	63.4	59.5
Top Speed [km/h]	66.2	67.0	64.6	65.0	65.3	61.9
Avg. Dist. to Rail [m]	6.3	3.0	2.0	0.9	1.6	0.8
Avg. Stride Freq. [Hz]	2.4	2.4	2.3	2.3	2.3	2.3
Avg. Stride Length [m]	6.1	7.6	7.6	7.6	7.5	7.2

TAB





Report Created: Wed 23 October 2024 15:05 GMT+10

[] Ranking at each section and finish

-:--- No data available at this section

NA No data available



Page 7/14

Т

Horse/Jockey Name	Prince Levi
Final Rank	6
Fastest Section Time (Section)	0:11.09 (400m)
Гор Speed [km/h] (Section)	66.4 (400m)
Race State	Finished



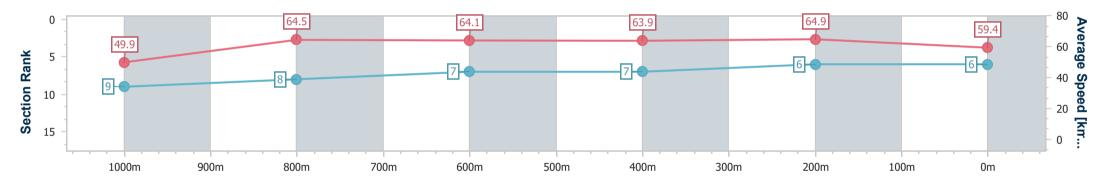
Eagle Farm QLD Professional

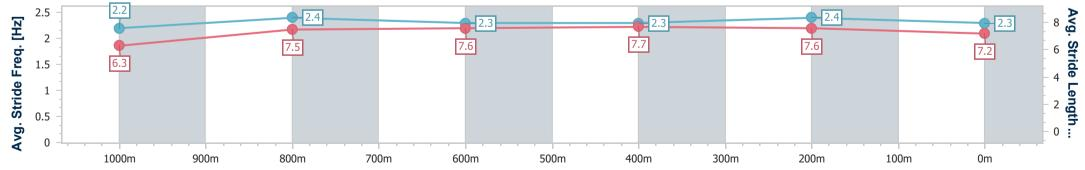
Race 3: Empire of Japan QTIS Three-Years-Old Colts and Geldings Maiden Plate - 1200m 23 October 2024 - 14:44



Track Rating: Good 4, Weather: Fine, Rail Position: +10m Entire

	Section	Overall	1000m	800m	600m	400m	200m			
	Section Times	1:11.33 [6] (0:14.49)	0:56.84 [9] (0:11.21)	0:45.63 [8] (0:11.19)	0:34.44 [7] (0:11.21)	0:23.23 [7] (0:11.09)	0:12.14 [6] (0:12.14)			
Ave	erage Speed [km/h]	49.9	64.5	64.1	63.9	64.9	59.4			
Т	op Speed [km/h]	63.1	65.5	64.7	64.9	66.4	62.7			
Av	g. Dist. to Rail [m]	1.6	0.8	0.5	1.0	2.3	4.1			
Αν	g. Stride Freq. [Hz]	2.2	2.4	2.3	2.3	2.4	2.3			
Avg	. Stride Length [m]	6.3	7.5	7.6	7.7	7.6	7.2			





Report Created: Wed 23 October 2024 15:05 GMT+10

[] Ranking at each section and finish

-:--- No data available at this section

NA No data available



Page 8/14

Horse/Jockey Name	King Boom
Final Rank	7
Fastest Section Time (Section)	0:11.09 (1000m)
Гор Speed [km/h] (Section)	66.4 (Overall)
Race State	Finished

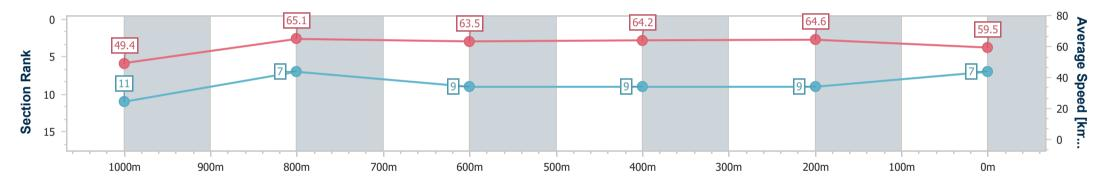


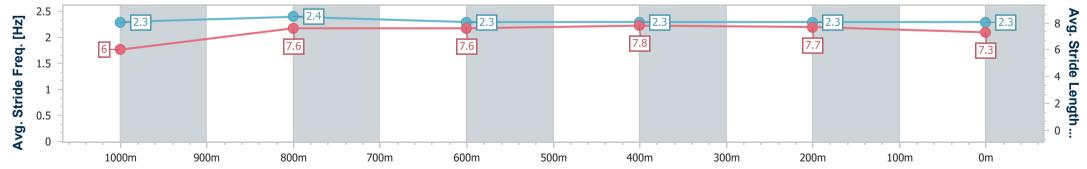


Track Rating: Good 4, Weather: Fine, Rail Position: +10m Entire

Section	Overall	1000m	800m	600m	400m	200m				
Section Times	1:11.50 [7] (0:14.58)	0:56.92 [11] (0:11.09)	0:45.83 [7] (0:11.34)	0:34.49 [9] (0:11.24)	0:23.25 [9] (0:11.15)	0:12.10 [9] (0:12.10)				
Average Speed [km/h]	49.4	65.1	63.5	64.2	64.6	59.5				
Top Speed [km/h]	66.4	65.7	64.0	65.7	66.0	61.9				
Avg. Dist. to Rail [m]	1.9	0.2	0.5	1.1	4.0	4.9				
Avg. Stride Freq. [Hz]	2.3	2.4	2.3	2.3	2.3	2.3				
Avg. Stride Length [m]	6.0	7.6	7.6	7.8	7.7	7.3				

TAB





Report Created: Wed 23 October 2024 15:05 GMT+10

[] Ranking at each section and finish

-:--- No data available at this section

NA No data available



Page 9/14

Horse/Jockey Name	Zelezny
Final Rank	8
Fastest Section Time (Section)	0:11.14 (1000m)
Top Speed [km/h] (Section)	65.8 (1000m)
Race State	Finished



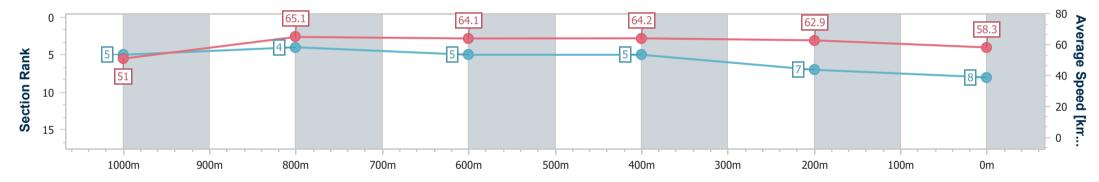
Eagle Farm QLD Professional

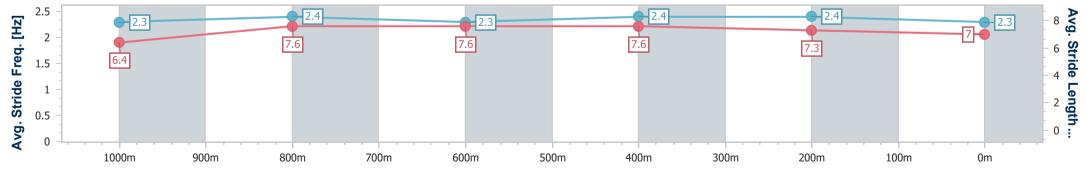
Race 3: Empire of Japan QTIS Three-Years-Old Colts and Geldings Maiden Plate - 1200m 23 October 2024 - 14:44



Track Rating: Good 4, Weather: Fine, Rail Position: +10m Entire

Section	Overall	1000m	800m	600m	400m	200m				
Section Times	1:11.62 [8] (0:14.16)	0:57.46 [5] (0:11.14)	0:46.32 [4] (0:11.32)	0:35.00 [5] (0:11.22)	0:23.78 [5] (0:11.45)	0:12.33 [7] (0:12.33)				
Average Speed [km/h]	51.0	65.1	64.1	64.2	62.9	58.3				
Top Speed [km/h]	64.2	65.8	64.8	65.3	65.3	60.8				
Avg. Dist. to Rail [m]	1.2	2.2	1.5	0.3	0.4	0.8				
Avg. Stride Freq. [Hz]	2.3	2.4	2.3	2.4	2.4	2.3				
Avg. Stride Length [m]	6.4	7.6	7.6	7.6	7.3	7.0				





Report Created: Wed 23 October 2024 15:05 GMT+10

[] Ranking at each section and finish

-:--- No data available at this section

NA No data available



Page 10/14

Joppa Lane
9
0:11.17 (400m)
65.6 (400m)
Finished

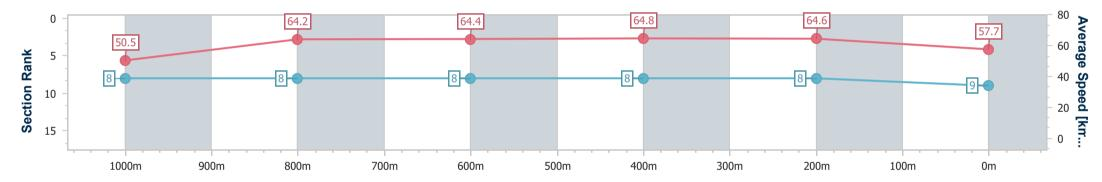


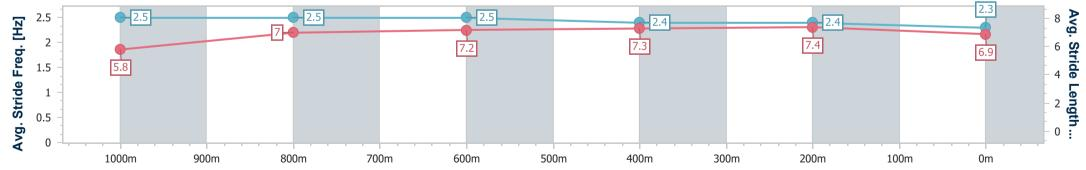


Track Rating: Good 4, Weather: Fine, Rail Position: +10m Entire

Section	Overall	1000m	800m	600m	400m	200m			
Section Times	1:11.79 [9] (0:14.29)	0:57.50 [8] (0:11.41)	0:46.09 [8] (0:11.25)	0:34.84 [8] (0:11.22)	0:23.62 [8] (0:11.17)	0:12.45 [8] (0:12.45)			
Average Speed [km/h]	50.5	64.2	64.4	64.8	64.6	57.7			
Top Speed [km/h]	63.2	64.9	65.0	65.4	65.6	62.0			
Avg. Dist. to Rail [m]	6.5	3.1	1.8	2.1	5.5	6.2			
Avg. Stride Freq. [Hz]	2.5	2.5	2.5	2.4	2.4	2.3			
Avg. Stride Length [m]	5.8	7.0	7.2	7.3	7.4	6.9			

TAB





Report Created: Wed 23 October 2024 15:05 GMT+10

[] Ranking at each section and finish

-:--- No data available at this section

NA No data available



Page 11/14

Horse/Jockey Name	Praise You
Final Rank	10
Fastest Section Time (Section)	0:11.09 (600m)
Top Speed [km/h] (Section)	66.4 (1000m)
Race State	Finished



Eagle Farm QLD Professional

Race 3: Empire of Japan QTIS Three-Years-Old Colts and Geldings Maiden Plate - 1200m 23 October 2024 - 14:44



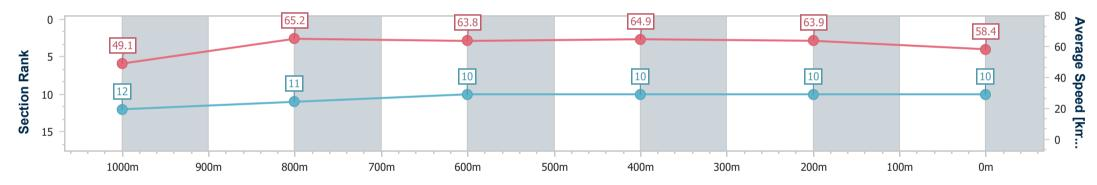
Page 12/14

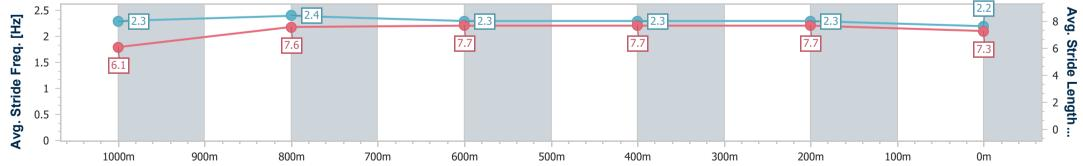
TRIPLESDATA

Track Rating: Good 4, Weather: Fine, Rail Position: +10m Entire

data processed by

	Section	Overall	1000m	800m	600m	400m	200m			
	Section Times	1:11.87 [10] (0:14.71)	0:57.16 [12] (0:11.12)	0:46.04 [11] (0:11.37)	0:34.67 [10] (0:11.09)	0:23.58 [10] (0:11.26)	0:12.32 [10] (0:12.32)			
A	verage Speed [km/h]	49.1	65.2	63.8	64.9	63.9	58.4			
	Top Speed [km/h]	63.0	66.4	64.2	65.7	65.9	61.8			
	Avg. Dist. to Rail [m]	7.0	1.1	1.7	0.5	1.5	2.9			
	Avg. Stride Freq. [Hz]	2.3	2.4	2.3	2.3	2.3	2.2			
A	vg. Stride Length [m]	6.1	7.6	7.7	7.7	7.7	7.3			





## Report Created: Wed 23 October 2024 15:05 GMT+10

[] Ranking at each section and finish

No data available at this section -0----

No data available NA

		Horse/Jockey Name	Making History
	Final Rank	11	
		Fastest Section Time (Section)	0:11.31 (600m)
		Top Speed [km/h] (Section)	65.7 (1000m)
	Race State	Finished	



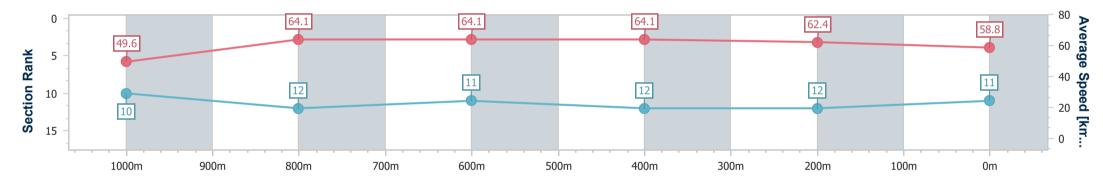
Eagle Farm QLD Professional

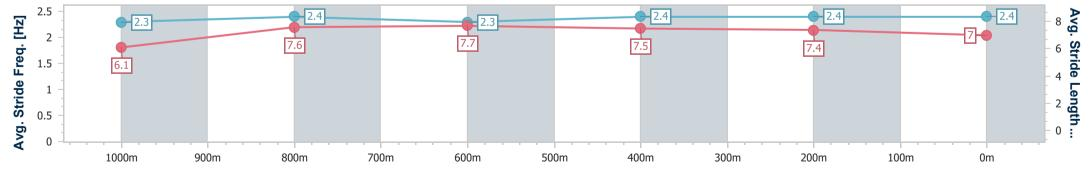
Race 3: Empire of Japan QTIS Three-Years-Old Colts and Geldings Maiden Plate - 1200m



23 October 2024 - 14:44 Track Rating: Good 4, Weather: Fine, Rail Position: +10m Entire

Section	Overall	1000m	800m	600m	400m	200m				
Section Times	1:12.36 [11] (0:14.55)	0:57.81 [10] (0:11.38)	0:46.43 [12] (0:11.33)	0:35.10 [11] (0:11.31)	0:23.79 [12] (0:11.52)	0:12.27 [12] (0:12.27)				
Average Speed [km/h]	49.6	64.1	64.1	64.1	62.4	58.8				
Top Speed [km/h]	62.8	65.7	64.6	64.9	64.7	61.2				
Avg. Dist. to Rail [m]	7.5	2.3	1.6	1.8	3.1	3.6				
Avg. Stride Freq. [Hz]	2.3	2.4	2.3	2.4	2.4	2.4				
Avg. Stride Length [m]	6.1	7.6	7.7	7.5	7.4	7.0				





Report Created: Wed 23 October 2024 15:05 GMT+10

[] Ranking at each section and finish

-:--- No data available at this section

NA No data available



Page 13/14

Т

Horse/Jockey Name	Pride Of Ice
Final Rank	12
Fastest Section Time (Section)	0:11.25 (600m)
Fop Speed [km/h] (Section)	66.1 (600m)
Race State	Finished



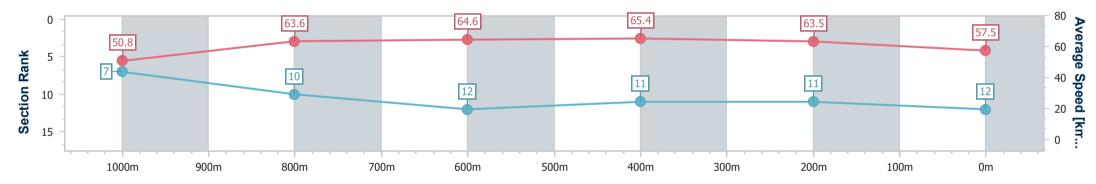
TAB

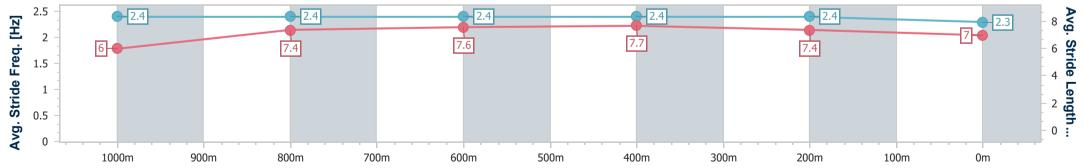
Race 3: Empire of Japan QTIS Three-Years-Old Colts and Geldings Maiden Plate - 1200m 23 October 2024 - 14:44



Track Rating: Good 4, Weather: Fine, Rail Position: +10m Entire

Section	Overall	1000m	800m	600m	400m	200m
Section Times	1:12.40 [12] (0:14.26)	0:58.14 [7] (0:11.56)	0:46.58 [10] (0:11.44)	0:35.14 [12] (0:11.25)	0:23.89 [11] (0:11.32)	0:12.57 [11] (0:12.57)
Average Speed [km/h]	50.8	63.6	64.6	65.4	63.5	57.5
Top Speed [km/h]	62.9	65.3	65.8	66.1	65.8	60.5
Avg. Dist. to Rail [m]	6.4	4.8	5.6	4.8	5.8	3.3
Avg. Stride Freq. [Hz]	2.4	2.4	2.4	2.4	2.4	2.3
Avg. Stride Length [m]	6.0	7.4	7.6	7.7	7.4	7.0





Report Created: Wed 23 October 2024 15:05 GMT+10

[] Ranking at each section and finish

-:--- No data available at this section

NA No data available



Page 14/14