

Eagle Farm QLD Professional

Race 4: Moreton Hire QTIS Three-Years-Old Fillies Maiden Plate - 1200m

23 October 2024 - 15:18



Track Rating: Good 4, Weather: Fine, Rail Position: +10m Entire

Section Field		s				Overall 1:10.51 (0:13.17)	1000m 0:57.34 (0:10.84)	800m 0:46.50 (0:11.60)	600m 0:34.90 (0:11.59)	400m 0:23.31 (0:11.27)	200m 0:12.04 (0:12.04)		Last 600m 0:34.90	
Rank	TAI	B Horse/Jockey	Barrier	Top Speed [km/h]	Fastest Section							Margin		Distance Travelled [m]
1	8	SPICY MARTINI	9	69.8	0:10.84	1:10.51 [1]	0:57.23 [2]	0:46.39 [2]	0:34.85 [2]	0:23.18 [2]	0:12.04 [1]	1:10.51	0:34.85	
		Taylor Marshall		1000m	1000m	(0:13.28)	(0:10.84)	(0:11.54)	(0:11.67)	(0:11.14)	(0:12.04)			
2	5	ESPRIT DU JOUR	2	66.6	0:11.04	1:10.77 [2]	0:57.25 [8]	0:46.21 [8]	0:34.79 [7]	0:23.14 [4]	0:12.00 [3]	1.56L	0:34.79	-8
		James Orman		1000m	1000m	(0:13.52)	(0:11.04)	(0:11.42)	(0:11.65)	(0:11.14)	(0:12.00)			
3	1	ALLY	4	69.8	0:11.01	1:10.84 [3]	0:57.39 [6]	0:46.38 [6]	0:35.01 [3]	0:23.39 [3]	0:12.06 [4]	1.94L	0:35.01	-9
		Justin Huxtable		Overall	1000m	(0:13.45)	(0:11.01)	(0:11.37)	(0:11.62)	(0:11.33)	(0:12.06)			
4	4	DISMANTLE	8	70.4	0:10.84	1:11.08 [4]	0:57.91 [1]	0:47.07 [1]	0:35.47 [1]	0:23.88 [1]	0:12.51 [2]	3.35L	0:35.47	-6
		Angela Jones		Overall	1000m	(0:13.17)	(0:10.84)	(0:11.60)	(0:11.59)	(0:11.37)	(0:12.51)			
5	3	BLONDE ON BLONDE	6	68.1	0:10.98	1:11.13 [5]	0:57.46 [9]	0:46.48 [9]	0:35.04 [8]	0:23.33 [8]	0:12.06 [5]	3.62L	0:35.04	-2
		Ron Stewart		1000m	1000m	(0:13.67)	(0:10.98)	(0:11.44)	(0:11.71)	(0:11.27)	(0:12.06)			
6	2	BACCARAT ROUGE	1	67.7	0:11.03	1:11.74 [6]	0:57.92 [10]	0:46.89 [10]	0:35.49 [10]	0:23.86 [10]	0:12.44 [6]	7.21L	0:35.49	-11
		Les Tilley		1000m	1000m	(0:13.82)	(0:11.03)	(0:11.40)	(0:11.63)	(0:11.42)	(0:12.44)			
7	18	AQUATIER	3	67.2	0:11.03	1:11.82 [7]	0:58.30 [7]	0:47.27 [7]	0:35.69 [9]	0:23.96 [9]	0:12.13 [9]	7.7L	0:35.69	-5
		Andrew Mallyon		1000m	1000m	(0:13.52)	(0:11.03)	(0:11.58)	(0:11.73)	(0:11.83)	(0:12.13)			
8	9	STYLISH ANGEL	5	69.2	0:11.03	1:12.22 [8]	0:58.92 [3]	0:47.89 [4]	0:36.25 [6]	0:24.44 [7]	0:12.72 [7]	10.06L	0:36.25	-4
		Cejay Graham		Overall	1000m	(0:13.30)	(0:11.03)	(0:11.64)	(0:11.81)	(0:11.72)	(0:12.72)			
9	14	TENGUN ANNIE	7	68.1	0:10.96	1:12.58 [9]	0:59.23 [5]	0:48.27 [3]	0:36.68 [5]	0:24.88 [5]	0:13.05 [8]	12.21L	0:36.68	-3
		Cody Collis		1000m	1000m	(0:13.35)	(0:10.96)	(0:11.59)	(0:11.80)	(0:11.83)	(0:13.05)			
10	7	PARISIENNE PIPER	10	66.3	0:11.19	1:13.29 [10]	0:59.39 [11]	0:48.20 [11]	0:36.92 [11]	0:25.15 [11]	0:13.21 [11]	16.33L	0:36.92	-6
		Justin Stanley		800m	1000m	(0:13.90)	(0:11.19)	(0:11.28)	(0:11.77)	(0:11.94)	(0:13.21)			

Scratched: Chilpur (#16), Ucelle (#11), Lady Nikster (#6), Valourous Command (#12), Champagne Tower (#15), Lady Zaydi (#17), Totally Underrated (#10)

Report Created: Wed 23 October 2024 15:33 GMT+ (Note: Timing is based on position data)

- [] Ranking at each section and finish
- -:--.-- No data available at this section
- NA No data available

- SCN Saddle cloth number
- **DNF** Did not finish
- **DNT** Did not track



Page 1/13



Eagle Farm QLD Professional

Race 4: Moreton Hire QTIS Three-Years-Old Fillies Maiden Plate - 1200m

23 October 2024 - 15:18



Track Rating: Good 4, Weather: Fine, Rail Position: +10m Entire

Section Field Times				Overall 1:10.51 (0:13.17)	1000m 0:57.34 (0:10.84)	800m 0:46.50 (0:11.60)	600m 0:34.90 (0:11.59)	400m 0:23.31 (0:11.27)	200m 0:12.04 (0:12.04)					
Rank	TAB	Horse/Jockey	Barrier	Top Speed [km/h]	Fastest Section							Margin		Distance Travelled [m]
11	13	SOUL PURSUIT	11	68.5	0:11.02	1:14.54 [11]	1:01.21 [4]	0:50.19 [5]	0:38.67 [4]	0:26.80 [6]	0:14.64 [10]	23.69L	0:38.67	-2
		Kyle Wilson-Taylor		Overall	1000m	(0:13.33)	(0:11.02)	(0:11.52)	(0:11.87)	(0:12.16)	(0:14.64)			

Scratched: Chilpur (#16), Ucelle (#11), Lady Nikster (#6), Valourous Command (#12), Champagne Tower (#15), Lady Zaydi (#17), Totally Underrated (#10)

Report Created: Wed 23 October 2024 15:33 GMT+ (Note: Timing is based on position data)

- [] Ranking at each section and finish
- -:--- No data available at this section

NA No data available

SCN Saddle cloth number DNF Did not finish

DNT Did not track



Page 2/13

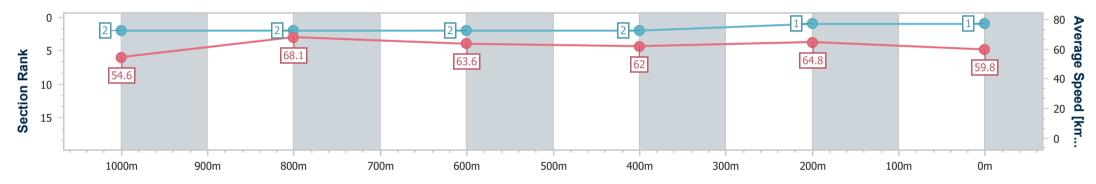
Horse/Jockey Name	Spicy Martini
Final Rank	1
Fastest Section Time (Section)	0:10.84 (1000m)
Top Speed [km/h] (Section)	69.8 (1000m)
Race State	Finished

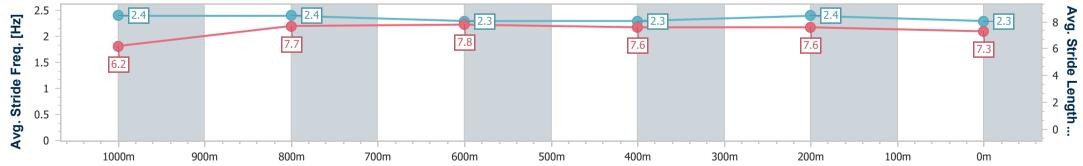




23 October 2024 - 15:18 Track Rating: Good 4, Weather: Fine, Rail Position: +10m Entire

Section	Overall	1000m	800m	600m	400m	200m			
Section Times	1:10.51 [1] (0:13.28)	0:57.23 [2] (0:10.84)	0:46.39 [2] (0:11.54)	0:34.85 [2] (0:11.67)	0:23.18 [2] (0:11.14)	0:12.04 [1] (0:12.04)			
Average Speed [km/h]	54.6	68.1	63.6	62.0	64.8	59.8			
Top Speed [km/h]	69.8	69.8	66.5	63.5	66.0	63.4			
Avg. Dist. to Rail [m]	7.1	5.1	3.6	1.8	0.6	1.5			
Avg. Stride Freq. [Hz]	2.4	2.4	2.3	2.3	2.4	2.3			
Avg. Stride Length [m]	6.2	7.7	7.8	7.6	7.6	7.3			





Report Created: Wed 23 October 2024 15:33 GMT+10

[] Ranking at each section and finish

-:--- No data available at this section

NA No data available



Page 3/13

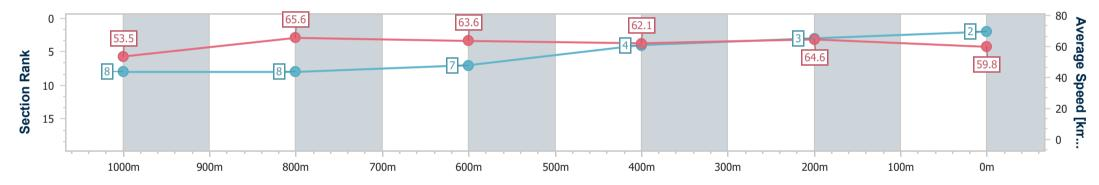
Esprit Du Jour
2
0:11.04 (1000m)
66.6 (1000m)
Finished

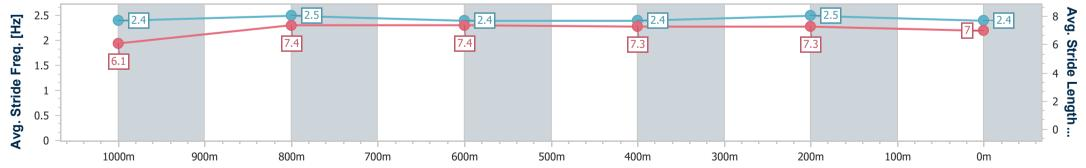




23 October 2024 - 15:18 Track Rating: Good 4, Weather: Fine, Rail Position: +10m Entire

Section	Overall	1000m	800m	600m	400m	200m				
Section Times	1:10.77 [2] (0:13.52)	0:57.25 [8] (0:11.04)	0:46.21 [8] (0:11.42)	0:34.79 [7] (0:11.65)	0:23.14 [4] (0:11.14)	0:12.00 [3] (0:12.00)				
Average Speed [km/h]	53.5	65.6	63.6	62.1	64.6	59.8				
Top Speed [km/h]	66.3	66.6	66.4	63.6	65.4	64.0				
Avg. Dist. to Rail [m]	1.5	1.5	1.9	0.8	1.7	1.7				
Avg. Stride Freq. [Hz]	2.4	2.5	2.4	2.4	2.5	2.4				
Avg. Stride Length [m]	6.1	7.4	7.4	7.3	7.3	7.0				l





Report Created: Wed 23 October 2024 15:33 GMT+10

[] Ranking at each section and finish

-:--- No data available at this section

NA No data available



Page 4/13

Horse/Jockey Name	Ally
Final Rank	3
Fastest Section Time (Section)	0:11.01 (1000m)
Top Speed [km/h] (Section)	69.8 (Overall)
Race State	Finished

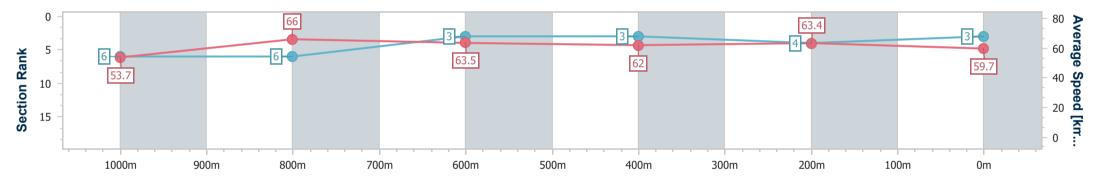


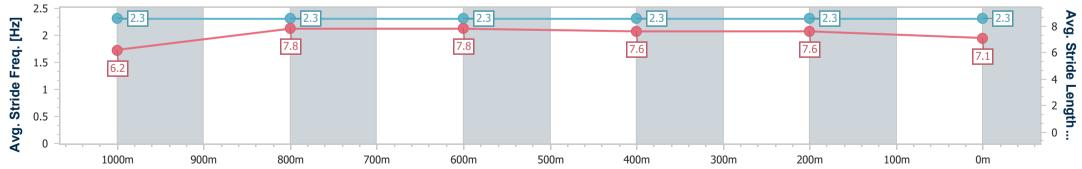
23 October 2024 - 15:18



Track Rating: Good 4, Weather: Fine, Rail Position: +10m Entire

Section	Overall	1000m	800m	600m	400m	200m				
Section Times	1:10.84 [3] (0:13.45)	0:57.39 [6] (0:11.01)	0:46.38 [6] (0:11.37)	0:35.01 [3] (0:11.62)	0:23.39 [3] (0:11.33)	0:12.06 [4] (0:12.06)				
Average Speed [km/h]	53.7	66.0	63.5	62.0	63.4	59.7				
Top Speed [km/h]	69.8	67.6	66.4	63.3	64.5	62.3				
Avg. Dist. to Rail [m]	3.1	2.2	0.8	0.5	1.0	1.5				
Avg. Stride Freq. [Hz]	2.3	2.3	2.3	2.3	2.3	2.3				
Avg. Stride Length [m]	6.2	7.8	7.8	7.6	7.6	7.1				





Report Created: Wed 23 October 2024 15:33 GMT+10

[] Ranking at each section and finish

-:--- No data available at this section

NA No data available



Page 5/13

Dismantle
4
0:10.84 (1000m)
70.4 (Overall)
Finished





Page 6/13

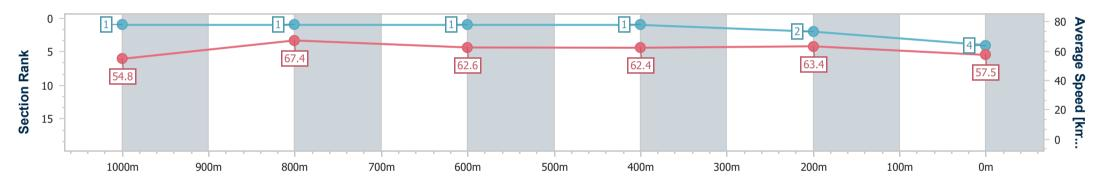
TRIPLESDATA

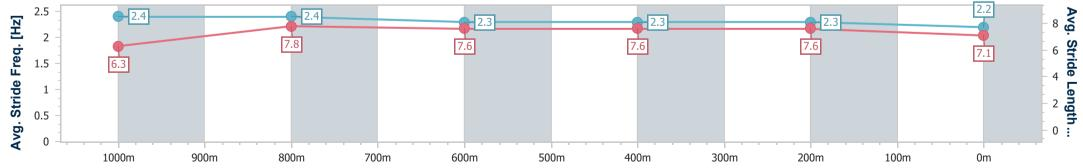
23 October 2024 - 15:18 Track Rating: Good 4, Weather: Fine, Rail Position: +10m Entire

data processed by

Section	Overall	1000m	800m	600m	400m	200m			
Section Times	1:11.08 [4] (0:13.17)	0:57.91 [1] (0:10.84)	0:47.07 [1] (0:11.60)	0:35.47 [1] (0:11.59)	0:23.88 [1] (0:11.37)	0:12.51 [2] (0:12.51)			
Average Speed [km/h]	54.8	67.4	62.6	62.4	63.4	57.5			
Top Speed [km/h]	70.4	69.9	64.9	63.7	64.1	61.3			
Avg. Dist. to Rail [m]	6.1	2.7	2.3	0.5	0.3	1.0			
Avg. Stride Freq. [Hz]	2.4	2.4	2.3	2.3	2.3	2.2			
Avg. Stride Length [m]	6.3	7.8	7.6	7.6	7.6	7.1			

TAB





Report Created: Wed 23 October 2024 15:33 GMT+10

[] Ranking at each section and finish

-:--- No data available at this section

NA No data available

1	

E

Т

Horse/Jockey Name	Blonde On Blonde
Final Rank	5
Fastest Section Time (Section)	0:10.98 (1000m)
Top Speed [km/h] (Section)	68.1 (1000m)
Race State	Finished



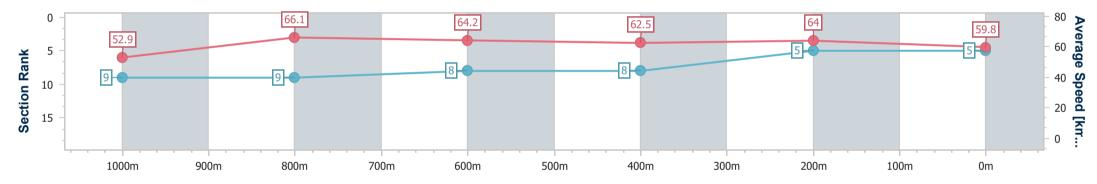
Eagle Farm QLD Professional Race 4: Moreton Hire QTIS Three-Years-Old Fillies Maiden

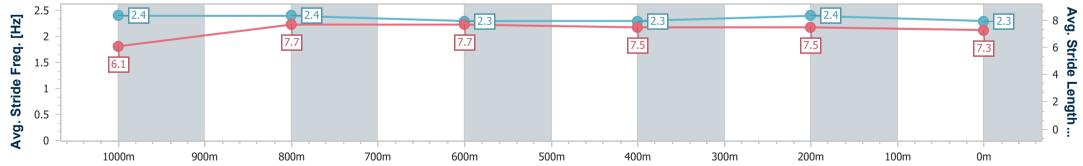
Plate - 1200m 23 October 2024 - 15:18



Track Rating: Good 4, Weather: Fine, Rail Position: +10m Entire

Section	Overall	1000m	800m	600m	400m	200m				
Section Times	1:11.13 [5] (0:13.67)	0:57.46 [9] (0:10.98)	0:46.48 [9] (0:11.44)	0:35.04 [8] (0:11.71)	0:23.33 [8] (0:11.27)	0:12.06 [5] (0:12.06)				
Average Speed [km/h]	52.9	66.1	64.2	62.5	64.0	59.8				
Top Speed [km/h]	65.6	68.1	65.6	64.9	65.3	61.8				
Avg. Dist. to Rail [m]	4.4	2.6	3.9	3.5	6.0	5.8				
Avg. Stride Freq. [Hz]	2.4	2.4	2.3	2.3	2.4	2.3				
Avg. Stride Length [m]	6.1	7.7	7.7	7.5	7.5	7.3				





Report Created: Wed 23 October 2024 15:33 GMT+10

[] Ranking at each section and finish

-:--- No data available at this section

NA No data available



Page 7/13

Horse/Jockey Name	Baccarat Rouge
Final Rank	6
Fastest Section Time (Section)	0:11.03 (1000m)
Top Speed [km/h] (Section)	67.7 (1000m)
Race State	Finished

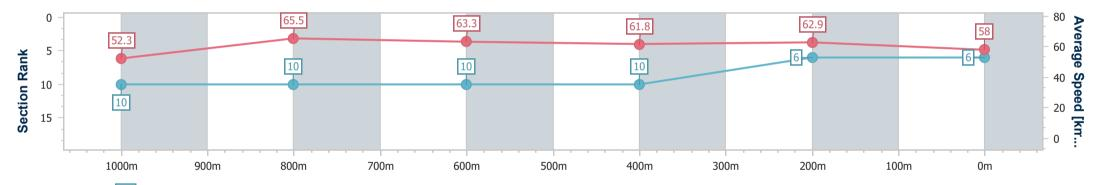


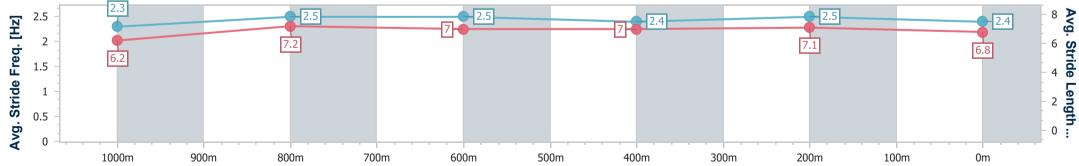
23 October 2024 - 15:18



Track Rating: Good 4, Weather: Fine, Rail Position: +10m Entire

Section	Overall	1000m	800m	600m	400m	200m				
Section Times	1:11.74 [6] (0:13.82)	0:57.92 [10] (0:11.03)	0:46.89 [10] (0:11.40)	0:35.49 [10] (0:11.63)	0:23.86 [10] (0:11.42)	0:12.44 [6] (0:12.44)				
Average Speed [km/h]	52.3	65.5	63.3	61.8	62.9	58.0				
Top Speed [km/h]	67.1	67.7	65.9	62.9	64.0	61.1				
Avg. Dist. to Rail [m]	1.3	1.1	0.4	0.8	1.6	1.6				
Avg. Stride Freq. [Hz]	2.3	2.5	2.5	2.4	2.5	2.4				
Avg. Stride Length [m]	6.2	7.2	7.0	7.0	7.1	6.8				





Report Created: Wed 23 October 2024 15:33 GMT+10

[] Ranking at each section and finish

-:--- No data available at this section

NA No data available



Page 8/13

Horse/Jockey Name	Aquatier
Final Rank	7
Fastest Section Time (Section)	0:11.03 (1000m)
Top Speed [km/h] (Section)	67.2 (1000m)
Race State	Finished

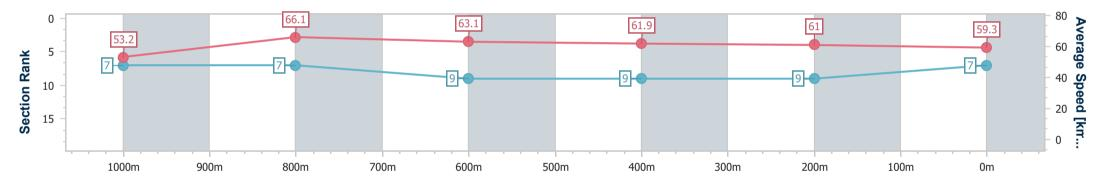


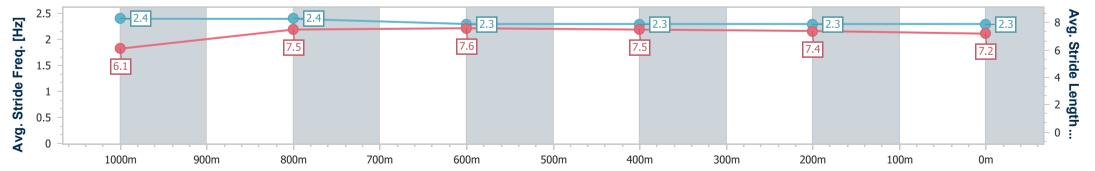
23 October 2024 - 15:18



Track Rating: Good 4, Weather: Fine, Rail Position: +10m Entire

Section	Overall	1000m	800m	600m	400m	200m				
Section Times	1:11.82 [7] (0:13.52)	0:58.30 [7] (0:11.03)	0:47.27 [7] (0:11.58)	0:35.69 [9] (0:11.73)	0:23.96 [9] (0:11.83)	0:12.13 [9] (0:12.13)				
Average Speed [km/h]	53.2	66.1	63.1	61.9	61.0	59.3				
Top Speed [km/h]	66.4	67.2	66.0	64.0	63.4	61.7				
Avg. Dist. to Rail [m]	1.5	2.2	3.1	2.5	4.3	5.4				
Avg. Stride Freq. [Hz]	2.4	2.4	2.3	2.3	2.3	2.3				
Avg. Stride Length [m]	6.1	7.5	7.6	7.5	7.4	7.2				





Report Created: Wed 23 October 2024 15:33 GMT+10

[] Ranking at each section and finish

-:--.- No data available at this section

NA No data available



Page 9/13

1	

Stylish Angel
8
0:11.03 (1000m)
69.2 (Overall)
Finished





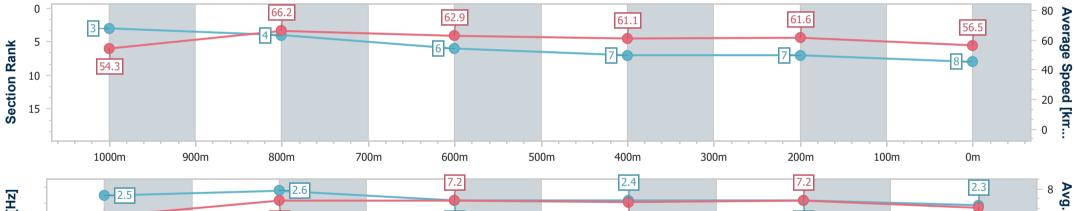
RACING CLUB

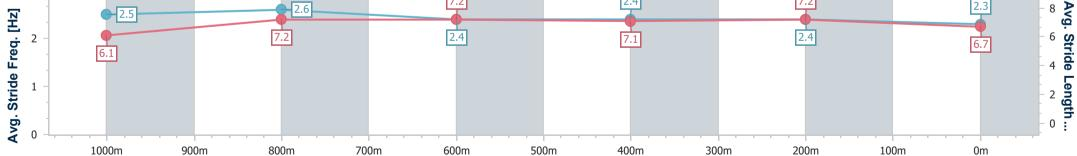
Page 10/13

23 October 2024 - 15:18 Track Rating: Good 4, Weather: Fine, Rail Position: +10m Entire

data processed by

Section	Overall	1000m	800m	600m	400m	200m			
Section Times	1:12.22 [8] (0:13.30)	0:58.92 [3] (0:11.03)	0:47.89 [4] (0:11.64)	0:36.25 [6] (0:11.81)	0:24.44 [7] (0:11.72)	0:12.72 [7] (0:12.72)			
Average Speed [km/h]	54.3	66.2	62.9	61.1	61.6	56.5			
Top Speed [km/h]	69.2	67.3	66.8	62.0	62.7	59.4			
Avg. Dist. to Rail [m]	3.6	3.2	3.8	1.0	0.9	1.6			
Avg. Stride Freq. [Hz]	2.5	2.6	2.4	2.4	2.4	2.3			
Avg. Stride Length [m]	6.1	7.2	7.2	7.1	7.2	6.7			





Report Created: Wed 23 October 2024 15:33 GMT+10

[] Ranking at each section and finish

-:--- No data available at this section

NA No data available

Horse/Jockey Name	Tengun Annie
Final Rank	9
Fastest Section Time (Section)	0:10.96 (1000m)
Top Speed [km/h] (Section)	68.1 (1000m)
Race State	Finished

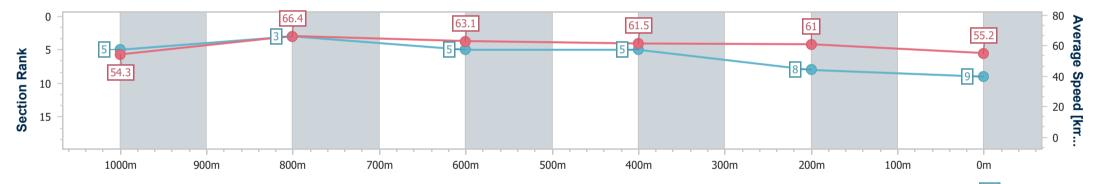


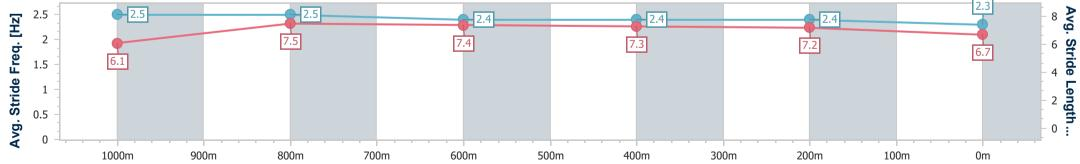


Track Rating: Good 4, Weather: Fine, Rail Position: +10m Entire

Section	Overall	1000m	800m	600m	400m	200m				
Section Times	1:12.58 [9] (0:13.35)	0:59.23 [5] (0:10.96)	0:48.27 [3] (0:11.59)	0:36.68 [5] (0:11.80)	0:24.88 [5] (0:11.83)	0:13.05 [8] (0:13.05)				
Average Speed [km/h]	54.3	66.4	63.1	61.5	61.0	55.2				
Top Speed [km/h]	67.7	68.1	64.4	64.0	64.0	58.4				
Avg. Dist. to Rail [m]	6.0	2.5	3.3	2.2	5.0	5.4				
Avg. Stride Freq. [Hz]	2.5	2.5	2.4	2.4	2.4	2.3				
Avg. Stride Length [m]	6.1	7.5	7.4	7.3	7.2	6.7				

TAB





Report Created: Wed 23 October 2024 15:33 GMT+10

[] Ranking at each section and finish

-:--- No data available at this section

NA No data available



Page 11/13

7

Т

Parisienne Piper
10
0:11.19 (1000m)
66.3 (800m)
Finished

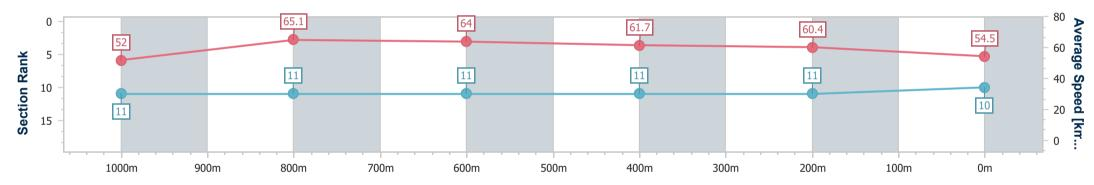


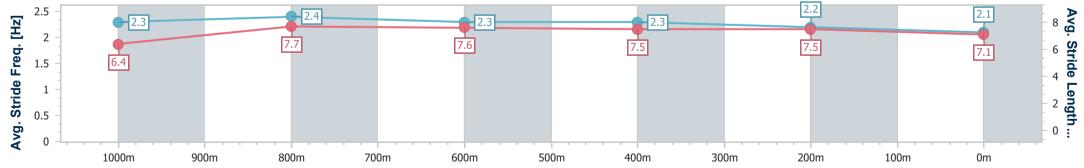
Eagle Farm QLD Professional Race 4: Moreton Hire QTIS Three-Years-Old Fillies Maiden Plate - 1200m



23 October 2024 - 15:18 Track Rating: Good 4, Weather: Fine, Rail Position: +10m Entire

Section	Overall	1000m	800m	600m	400m	200m
Section Times	1:13.29 [10] (0:13.90)	0:59.39 [11] (0:11.19)	0:48.20 [11] (0:11.28)	0:36.92 [11] (0:11.77)	0:25.15 [11] (0:11.94)	0:13.21 [11] (0:13.21)
Average Speed [km/h]	52.0	65.1	64.0	61.7	60.4	54.5
Top Speed [km/h]	66.3	66.0	66.3	62.9	63.0	57.1
Avg. Dist. to Rail [m]	5.6	2.2	1.0	1.9	4.8	4.6
Avg. Stride Freq. [Hz]	2.3	2.4	2.3	2.3	2.2	2.1
Avg. Stride Length [m]	6.4	7.7	7.6	7.5	7.5	7.1





Report Created: Wed 23 October 2024 15:33 GMT+10

[] Ranking at each section and finish

-:--.- No data available at this section

NA No data available



Page 12/13

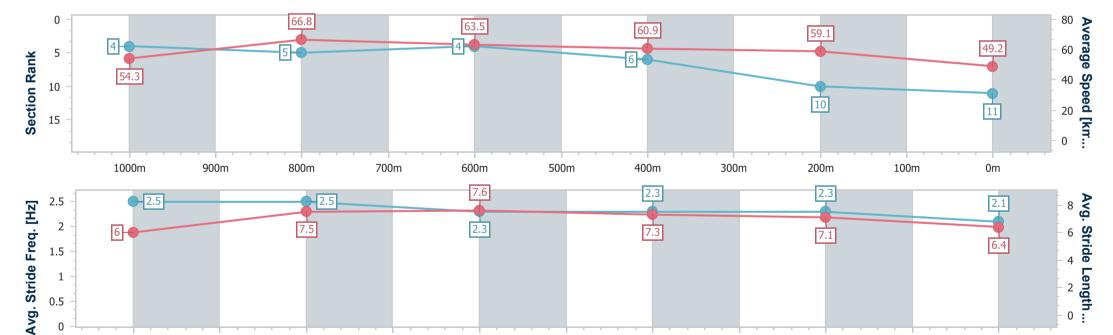
Horse/Jockey Name	Soul Pursuit
Final Rank	11
Fastest Section Time (Section)	0:11.02 (1000m)
Гор Speed [km/h] (Section)	68.5 (Overall)
Race State	Finished





23 October 2024 - 15:18 Track Rating: Good 4, Weather: Fine, Rail Position: +10m Entire

Section	Overall	1000m	800m	600m	400m	200m				
Section Times	1:14.54 [11] (0:13.33)	1:01.21 [4] (0:11.02)	0:50.19 [5] (0:11.52)	0:38.67 [4] (0:11.87)	0:26.80 [6] (0:12.16)	0:14.64 [10] (0:14.64)				
Average Speed [km/h]	54.3	66.8	63.5	60.9	59.1	49.2				
Top Speed [km/h]	68.5	68.1	65.8	62.2	61.3	55.5				
Avg. Dist. to Rail [m]	7.7	4.8	3.9	0.8	2.1	1.7				
Avg. Stride Freq. [Hz]	2.5	2.5	2.3	2.3	2.3	2.1				
Avg. Stride Length [m]	6.0	7.5	7.6	7.3	7.1	6.4				



500m

400m

300m

200m

data processed by

100m

0m

TRIPLESDATA

Page 13/13

Report Created: Wed 23 October 2024 15:33 GMT+10

800m

700m

600m

900m

[] Ranking at each section and finish

1000m

No data available at this section (-1) =

No data available NA

0.5 0