

Eagle Farm QLD Professional

Race 5: U&U Recruitment Class 5 Handicap - 1200m

23 October 2024 - 15:54



Track Rating: Good 4, Weather: Fine, Rail Position: +10m Entire

Sectio Field						Overall 1:09.75 (0:13.58)	1000m 0:56.17 (0:10.96)	800m 0:45.21 (0:11.32)	600m 0:33.89 (0:11.18)	400m 0:22.71 (0:10.95)	200m 0:11.76 (0:11.76)		Last 600m 0:33.89	
Rank	TAB	Horse/Jockey	Barrier	Top Speed [km/h]	Fastest Section							Margin		Distance Travelled [m]
1	9	TROIKA	3	68.5	0:10.88	1:09.75 [1]	0:56.02 [3]	0:45.14 [2]	0:33.81 [2]	0:22.71 [1]	0:11.76 [1]	1:09.75	0:33.81	
		Emily Lang		1000m	1000m	(0:13.73)	(0:10.88)	(0:11.33)	(0:11.10)	(0:10.95)	(0:11.76)			
2	3	RELEASE THE BEANS	5	67.6	0:10.86	1:09.87 [2]	0:56.01 [4]	0:45.07 [5]	0:33.63 [6]	0:22.33 [6]	0:11.47 [4]	0.73L	0:33.63	-4
		James Orman		400m	400m	(0:13.86)	(0:10.94)	(0:11.44)	(0:11.30)	(0:10.86)	(0:11.47)			
3	10	LARRIKIN ROGUE	4	69.0	0:10.80	1:09.92 [3]	0:55.71 [6]	0:44.91 [6]	0:33.51 [7]	0:22.31 [7]	0:11.47 [5]	1.02L	0:33.51	-1
		Robbie Dolan		400m	1000m	(0:14.21)	(0:10.80)	(0:11.40)	(0:11.20)	(0:10.84)	(0:11.47)			
4	5	FASTCONI	6	69.4	0:10.59	1:10.12 [4]	0:55.93 [5]	0:45.34 [4]	0:34.10 [3]	0:22.98 [2]	0:11.99 [2]	2.19L	0:34.10	-4
		Nikita Beriman		1000m	1000m	(0:14.19)	(0:10.59)	(0:11.24)	(0:11.12)	(0:10.99)	(0:11.99)			
5	8	DEPTH CHARGE	1	66.8	0:11.06	1:10.40 [5]	0:56.76 [2]	0:45.70 [3]	0:34.26 [4]	0:22.90 [5]	0:11.83 [6]	3.84L	0:34.26	-5
		Angela Jones		1000m	1000m	(0:13.64)	(0:11.06)	(0:11.44)	(0:11.36)	(0:11.07)	(0:11.83)			
6	1	PREACH	2	67.6	0:10.96	1:11.11 [6]	0:57.53 [1]	0:46.57 [1]	0:35.25 [1]	0:23.95 [3]	0:12.76 [3]	8.04L	0:35.25	-6
		Jasper Franklin		1000m	1000m	(0:13.58)	(0:10.96)	(0:11.32)	(0:11.30)	(0:11.19)	(0:12.76)			
7	11	GLORIOUS RUBY	7	69.9	0:10.56	1:11.43 [7]	0:56.70 [7]	0:46.14 [7]	0:35.20 [5]	0:24.13 [4]	0:12.78 [7]	9.91L	0:35.20	-5
		Michael Murphy		1000m	1000m	(0:14.73)	(0:10.56)	(0:10.94)	(0:11.07)	(0:11.35)	(0:12.78)			

Scratched: Godfather (#4), Beautantes (#6), He's Heaven (#7), Tojaki (#2)

Report Created: Wed 23 October 2024 16:04 GMT+ (Note: Timing is based on position data)

- [] Ranking at each section and finish
- -:--- No data available at this section

NA No data available

SCN Saddle cloth number DNF Did not finish

DNT Did not track



Page 1/8

'	

Horse/Jockey Name	Troika
Final Rank	1
Fastest Section Time (Section)	0:10.88 (1000m)
Top Speed [km/h] (Section)	68.5 (1000m)
Race State	Finished

Eagle Farm QLD Professional

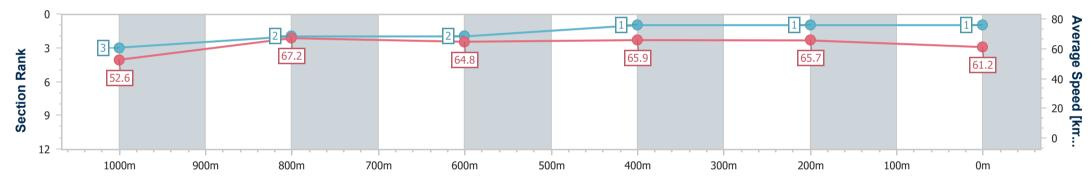
Race 5: U&U Recruitment Class 5 Handicap - 1200m 23 October 2024 - 15:54

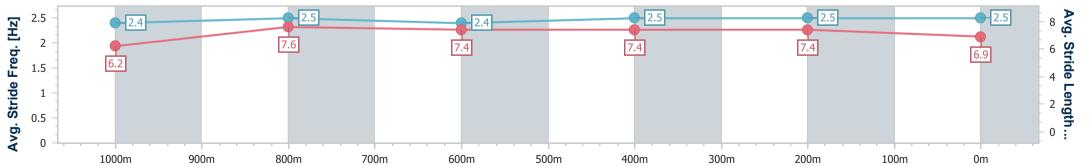


Track Rating: Good 4, Weather: Fine, Rail Position: +10m Entire

Section	Overall	1000m	800m	600m	400m	200m				
Section Times	1:09.75 [1] (0:13.73)	0:56.02 [3] (0:10.88)	0:45.14 [2] (0:11.33)	0:33.81 [2] (0:11.10)	0:22.71 [1] (0:10.95)	0:11.76 [1] (0:11.76)				
Average Speed [km/h]	52.6	67.2	64.8	65.9	65.7	61.2				
Top Speed [km/h]	66.1	68.5	68.1	66.6	67.2	65.3				
Avg. Dist. to Rail [m]	2.9	2.9	3.8	3.4	4.4	3.5				
Avg. Stride Freq. [Hz]	2.4	2.5	2.4	2.5	2.5	2.5				
Avg. Stride Length [m]	6.2	7.6	7.4	7.4	7.4	6.9				

TAB





Report Created: Wed 23 October 2024 16:04 GMT+10

[] Ranking at each section and finish

-:--.- No data available at this section

NA No data available



Page 2/8

Horse/
Final R
Fastes
Top Sp
Race S

lorse/Jockey Name	Release The Beans
inal Rank	2
astest Section Time (Section)	0:10.86 (400m)
op Speed [km/h] (Section)	67.6 (400m)
Race State	Finished

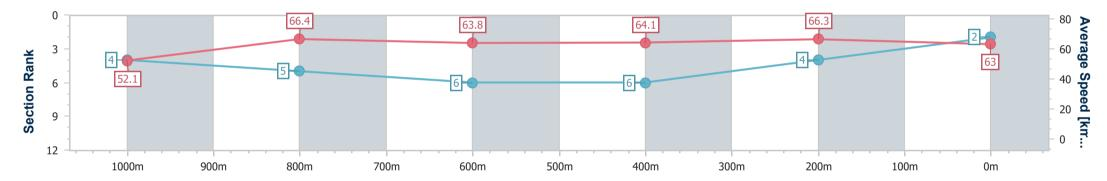


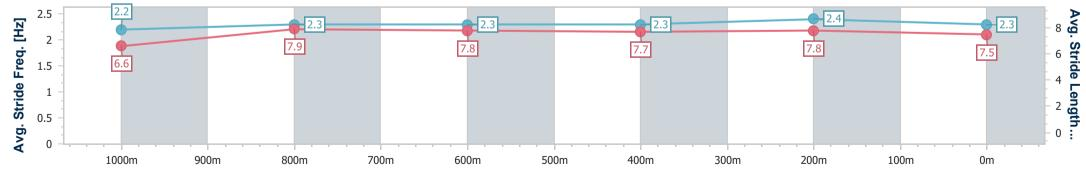


Track Rating: Good 4, Weather: Fine, Rail Position: +10m Entire

Section	Overall	1000m	800m	600m	400m	200m				
Section Times	1:09.87 [2] (0:13.86)	0:56.01 [4] (0:10.94)	0:45.07 [5] (0:11.44)	0:33.63 [6] (0:11.30)	0:22.33 [6] (0:10.86)	0:11.47 [4] (0:11.47)				
Average Speed [km/h]	52.1	66.4	63.8	64.1	66.3	63.0				
Top Speed [km/h]	66.9	67.2	66.4	65.8	67.6	65.0				
Avg. Dist. to Rail [m]	3.3	2.6	2.3	1.9	3.7	3.1				
Avg. Stride Freq. [Hz]	2.2	2.3	2.3	2.3	2.4	2.3				
Avg. Stride Length [m]	6.6	7.9	7.8	7.7	7.8	7.5				

TAB





Report Created: Wed 23 October 2024 16:04 GMT+10

[] Ranking at each section and finish

-:--- No data available at this section

NA No data available



Page 3/8

Horse/Jockey Name	Larrikin Rogue
Final Rank	3
Fastest Section Time (Section)	0:10.80 (1000m)
Top Speed [km/h] (Section)	69.0 (400m)
Race State	Finished

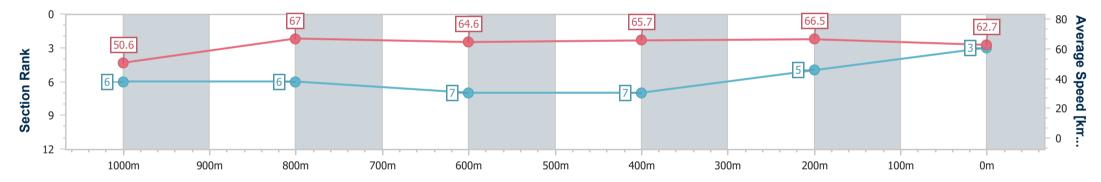


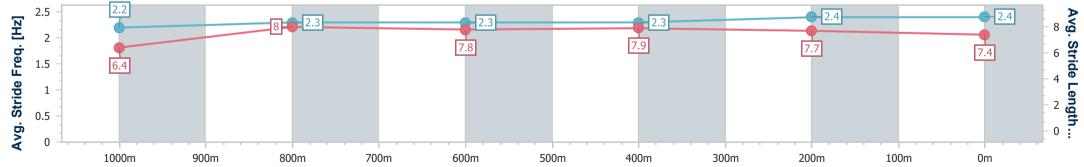


Track Rating: Good 4, Weather: Fine, Rail Position: +10m Entire

Section	Overall	1000m	800m	600m	400m	200m				
Section Times	1:09.92 [3] (0:14.21)	0:55.71 [6] (0:10.80)	0:44.91 [6] (0:11.40)	0:33.51 [7] (0:11.20)	0:22.31 [7] (0:10.84)	0:11.47 [5] (0:11.47)				
Average Speed [km/h]	50.6	67.0	64.6	65.7	66.5	62.7				
Top Speed [km/h]	67.5	68.2	66.3	68.1	69.0	64.7				
Avg. Dist. to Rail [m]	1.7	1.3	4.5	4.6	5.4	4.4				
Avg. Stride Freq. [Hz]	2.2	2.3	2.3	2.3	2.4	2.4				
Avg. Stride Length [m]	6.4	8.0	7.8	7.9	7.7	7.4				

TAB





Report Created: Wed 23 October 2024 16:04 GMT+10

[] Ranking at each section and finish

-:--- No data available at this section

NA No data available



Page 4/8

Horse/Jockey Name	Fastconi
Final Rank	4
Fastest Section Time (Section)	0:10.59 (1000m)
Top Speed [km/h] (Section)	69.4 (1000m)
Race State	Finished

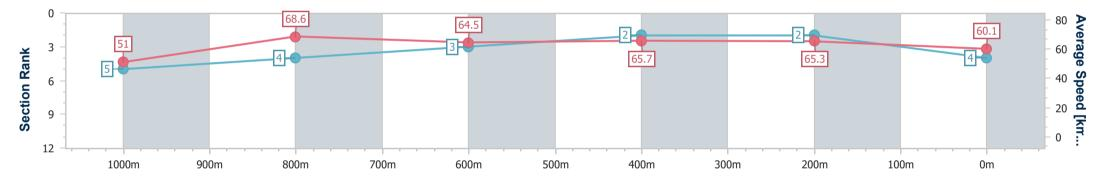


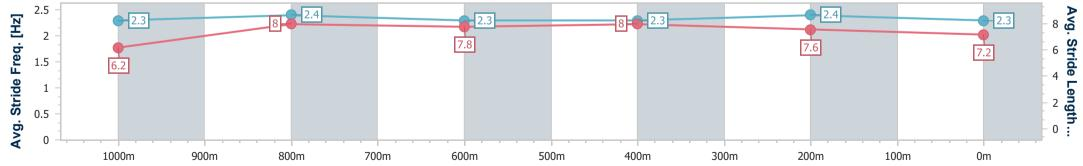


Track Rating: Good 4, Weather: Fine, Rail Position: +10m Entire

Section	Overall	1000m	800m	600m	400m	200m			
Section Times	1:10.12 [4] (0:14.19)	0:55.93 [5] (0:10.59)	0:45.34 [4] (0:11.24)	0:34.10 [3] (0:11.12)	0:22.98 [2] (0:10.99)	0:11.99 [2] (0:11.99)			
Average Speed [km/h]	51.0	68.6	64.5	65.7	65.3	60.1			
Top Speed [km/h]	68.3	69.4	67.5	66.5	68.2	62.7			
Avg. Dist. to Rail [m]	3.0	1.8	3.0	2.6	4.5	2.0			
Avg. Stride Freq. [Hz]	2.3	2.4	2.3	2.3	2.4	2.3			
Avg. Stride Length [m]	6.2	8.0	7.8	8.0	7.6	7.2			

TAB





Report Created: Wed 23 October 2024 16:04 GMT+10

[] Ranking at each section and finish

-:--- No data available at this section

NA No data available



Page 5/8

Horse/Jockey Name	Depth Charge
Final Rank	5
Fastest Section Time (Section)	0:11.06 (1000m)
Top Speed [km/h] (Section)	66.8 (1000m)
Race State	Finished

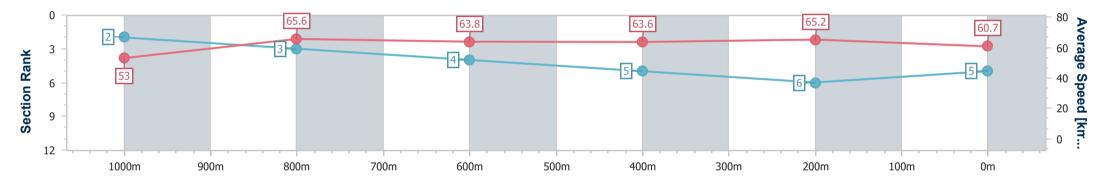


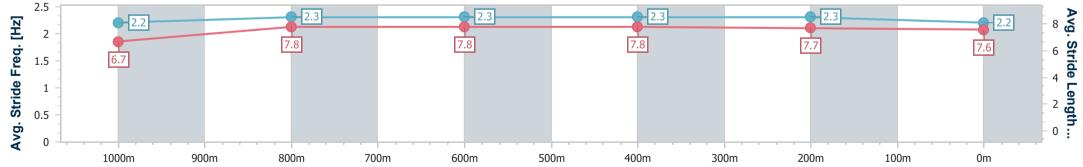


Track Rating: Good 4, Weather: Fine, Rail Position: +10m Entire

Section	Ov	verall	1000m	800m	600m	400m	200m
Section Time		0.40 [5] 13.64)	0:56.76 [2] (0:11.06)	0:45.70 [3] (0:11.44)	0:34.26 [4] (0:11.36)	0:22.90 [5] (0:11.07)	0:11.83 [6] (0:11.83)
Average Speed [۲m/h] ۲	53.0	65.6	63.8	63.6	65.2	60.7
Top Speed [km	/h] 6	66.5	66.8	66.0	65.0	66.4	63.2
Avg. Dist. to Rai	l [m]	1.5	2.0	2.8	1.0	2.1	4.9
Avg. Stride Freq.	[Hz]	2.2	2.3	2.3	2.3	2.3	2.2
Avg. Stride Lengt	h [m]	6.7	7.8	7.8	7.8	7.7	7.6

TAB





Report Created: Wed 23 October 2024 16:04 GMT+10

[] Ranking at each section and finish

-:--- No data available at this section

NA No data available



Page 6/8

Horse/Jockey Name	Preach
Final Rank	6
Fastest Section Time (Section)	0:10.96 (1000m)
Top Speed [km/h] (Section)	67.6 (1000m)
Race State	Finished

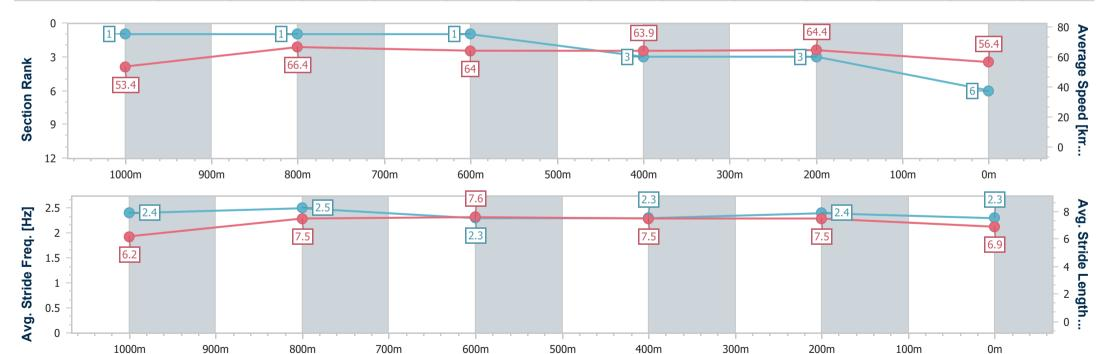




Track Rating: Good 4, Weather: Fine, Rail Position: +10m Entire

Section	Overall	1000m	800m	600m	400m	200m			
Section Times	1:11.11 [6] (0:13.58)	0:57.53 [1] (0:10.96)	0:46.57 [1] (0:11.32)	0:35.25 [1] (0:11.30)	0:23.95 [3] (0:11.19)	0:12.76 [3] (0:12.76)			
Average Speed [km/h]	53.4	66.4	64.0	63.9	64.4	56.4			
Top Speed [km/h]	66.9	67.6	66.4	65.7	67.2	61.1			
Avg. Dist. to Rail [m]	2.6	2.7	1.0	1.0	2.1	1.5			
Avg. Stride Freq. [Hz]	2.4	2.5	2.3	2.3	2.4	2.3			
Avg. Stride Length [m]	6.2	7.5	7.6	7.5	7.5	6.9			

TAB



Report Created: Wed 23 October 2024 16:04 GMT+10

[] Ranking at each section and finish

-:--- No data available at this section

NA No data available



Page 7/8

Horse/Jockey Name	Glorious Ruby
Final Rank	7
Fastest Section Time (Section)	0:10.56 (1000m)
Top Speed [km/h] (Section)	69.9 (1000m)
Race State	Finished

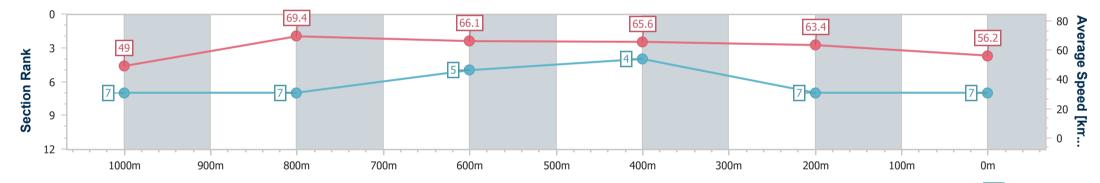


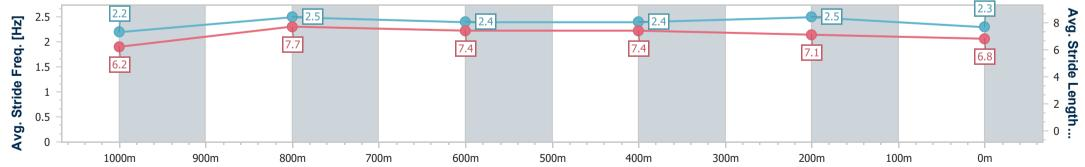


Track Rating: Good 4, Weather: Fine, Rail Position: +10m Entire

Section	Overall	1000m	800m	600m	400m	200m				
Section Times	1:11.43 [7] (0:14.73)	0:56.70 [7] (0:10.56)	0:46.14 [7] (0:10.94)	0:35.20 [5] (0:11.07)	0:24.13 [4] (0:11.35)	0:12.78 [7] (0:12.78)				
Average Speed [km/h]	49.0	69.4	66.1	65.6	63.4	56.2				
Top Speed [km/h]	66.0	69.9	69.1	66.3	66.3	60.9				
Avg. Dist. to Rail [m]	4.6	2.8	2.2	1.1	5.4	6.8				
Avg. Stride Freq. [Hz]	2.2	2.5	2.4	2.4	2.5	2.3				
Avg. Stride Length [m]	6.2	7.7	7.4	7.4	7.1	6.8				

TAB





Report Created: Wed 23 October 2024 16:04 GMT+10

[] Ranking at each section and finish

-:--- No data available at this section

NA No data available



Page 8/8