

Race 5: Thankyou Marlene Cook BM58 Handicap - 1900m



26 October 2024 - 15:30

Track Rating: Synthetic, Weather: Fine, Rail Position: True

Section Field		S				Overall 1:57.38 (0:07.95)	1800m 1:49.43 (0:11.22)	1600m 1:38.21 (0:11.57)	1400m 1:26.64 (0:12.12)	1200m 1:14.52 (0:12.24)	1000m 1:02.28 (0:12.47)	800m 0:49.81 (0:12.36)	Last 600m 0:37.45	
Rank	TAB	B Horse/Jockey	Barrier	Top Speed [km/h]	Fastest Section									Distance Travelled [m]
1	1	CHERBOURG	2	66.0	0:07.95	1:57.38 [1]	1:49.43 [1]	1:38.21 [1]	1:26.45 [3]	1:14.04 [3]	1:01.77 [3]	0:49.42 [3]	0:37.40	
		Fiona Sandkuhl		1800m	Overall	(0:07.95)	(0:11.22)	(0:11.76)	(0:12.41)	(0:12.27)	(0:12.35)	(0:12.02)		
2	7	CHAMPAGNES ON ME	3	65.6	0:08.00	1:57.45 [2]	1:49.45 [3]	1:38.16 [3]	1:26.44 [4]	1:13.88 [4]	1:01.66 [4]	0:49.29 [4]	0:37.19	+10
		Micheal Hellyer		1800m	Overall	(0:08.00)	(0:11.29)	(0:11.72)	(0:12.56)	(0:12.22)	(0:12.37)	(0:12.10)		
3	4	PAPAL MISS	8	63.1	0:08.57	1:57.53 [3]	1:48.96 [8]	1:37.33 [8]	1:25.44 [8]	1:13.43 [8]	1:01.34 [7]	0:48.92 [7]	0:36.75	-5
		Jackson Morris		1800m	Overall	(0:08.57)	(0:11.63)	(0:11.89)	(0:12.01)	(0:12.09)	(0:12.42)	(0:12.17)		
4	6	SEEYA LATER GATER	1	66.1	0:08.22	1:57.96 [4]	1:49.74 [6]	1:38.48 [5]	1:26.70 [5]	1:14.18 [5]	1:02.00 [5]	0:49.65 [5]	0:37.44	+2
		Rikki Jamieson		1800m	Overall	(0:08.22)	(0:11.26)	(0:11.78)	(0:12.52)	(0:12.18)	(0:12.35)	(0:12.21)		
5	5	NO DOUBLE DIPPING	4	63.4	0:08.21	1:58.35 [5]	1:50.14 [5]	1:38.52 [6]	1:26.65 [6]	1:14.27 [7]	1:02.07 [8]	0:49.71 [8]	0:37.55	-2
		Yvette Lewis		1800m	Overall	(0:08.21)	(0:11.62)	(0:11.87)	(0:12.38)	(0:12.20)	(0:12.36)	(0:12.16)		
6	3	YA LOVE HER	5	65.6	0:08.13	1:58.57 [6]	1:50.44 [4]	1:39.13 [4]	1:27.66 [2]	1:15.34 [2]	1:03.05 [2]	0:50.62 [2]	0:38.43	+4
		Kirk Matheson		1800m	Overall	(0:08.13)	(0:11.31)	(0:11.47)	(0:12.32)	(0:12.29)	(0:12.43)	(0:12.19)		
7	9	COME ON EILEEN	7	67.5	0:07.99	1:59.07 [7]	1:51.08 [2]	1:39.89 [2]	1:28.33 [1]	1:16.21 [1]	1:03.97 [1]	0:51.50 [1]	0:39.14	+0
		Sariah Champkin		1800m	Overall	(0:07.99)	(0:11.19)	(0:11.56)	(0:12.12)	(0:12.24)	(0:12.47)	(0:12.36)		
8	8	WITH DIAMONDS	6	64.3	0:08.38	1:59.84 [8]	1:51.46 [7]	1:39.92 [7]	1:28.12 [7]	1:15.87 [6]	1:03.73 [6]	0:51.41 [6]	0:39.20	+11
		Jason Taylor		1800m	Overall	(0:08.38)	(0:11.54)	(0:11.80)	(0:12.25)	(0:12.14)	(0:12.32)	(0:12.21)		

Scratched: Torovista (#2)

NA

Report Created: Sat 26 October 2024 16:06 GMT+1 (Note: Timing is based on position data)

[] Ranking at each section and finish .:-..- No data available at this section

No data available at this section.

No data available

SCN Saddle cloth number
DNF Did not finish
DNT Did not track





Race 5: Thankyou Marlene Cook BM58 Handicap - 1900m



26 October 2024 - 15:30

Track Rating: Synthetic, Weather: Fine, Rail Position: True

Section Field		5				600m 0:37.45 (0:12.25)	400m 0:25.20 (0:12.28)	200m 0:12.92 (0:12.92)		Last 600n 0:37.45	1
Rank	TAB	B Horse/Jockey	Barrier	Top Speed [km/h]	Fastest Section				Margin		Distance Travelled [m]
1	1	CHERBOURG	2	66.0	0:07.95	0:37.40 [2]	0:25.17 [2]	0:12.69 [2]	1:57.38	0:37.40	
		Fiona Sandkuhl		1800m	Overall	(0:12.23)	(0:12.48)	(0:12.69)			
2	7	CHAMPAGNES ON ME	3	65.6	0:08.00	0:37.19 [4]	0:25.27 [1]	0:12.99 [1]	0.3L	0:37.19	+10
		Micheal Hellyer		1800m	Overall	(0:11.92)	(0:12.28)	(0:12.99)			
3	4	PAPAL MISS	8	63.1	0:08.57	0:36.75 [7]	0:24.87 [6]	0:12.55 [3]	0.7L	0:36.75	-5
		Jackson Morris		1800m	Overall	(0:11.88)	(0:12.32)	(0:12.55)			
4	6	SEEYA LATER GATER	1	66.1	0:08.22	0:37.44 [5]	0:25.37 [5]	0:12.85 [4]	3.2L	0:37.44	+2
		Rikki Jamieson		1800m	Overall	(0:12.07)	(0:12.52)	(0:12.85)			
5	5	NO DOUBLE DIPPING	4	63.4	0:08.21	0:37.55 [8]	0:25.60 [7]	0:12.95 [7]	5.5L	0:37.55	-2
		Yvette Lewis		1800m	Overall	(0:11.95)	(0:12.65)	(0:12.95)			
6	3	YA LOVE HER	5	65.6	0:08.13	0:38.43 [3]	0:26.11 [4]	0:13.36 [5]	6.8L	0:38.43	+4
		Kirk Matheson		1800m	Overall	(0:12.32)	(0:12.75)	(0:13.36)			
7	9	COME ON EILEEN	7	67.5	0:07.99	0:39.14 [1]	0:26.78 [3]	0:13.71 [6]	9.6L	0:39.14	+0
		Sariah Champkin		1800m	Overall	(0:12.36)	(0:13.07)	(0:13.71)			
8	8	WITH DIAMONDS	6	64.3	0:08.38	0:39.20 [6]	0:26.72 [8]	0:13.66 [8]	14.1L	0:39.20	+11
		Jason Taylor		1800m	Overall	(0:12.48)	(0:13.06)	(0:13.66)			

Scratched: Torovista (#2)

NA

Report Created: Sat 26 October 2024 16:06 GMT+1 (Note: Timing is based on position data)

[] Ranking at each section and finish
:---- No data available at this section

No data available at this section No data available SCN Saddle cloth number
DNF Did not finish
DNT Did not track





Horse/Jockey Name Cherbourg Final Rank 1 Fastest Section Time (Section) Top Speed [km/h] (Section) Race State Cherbourg 6.0 (1800m) Finished



Aquis Park Gold Coast Poly QLD Professional

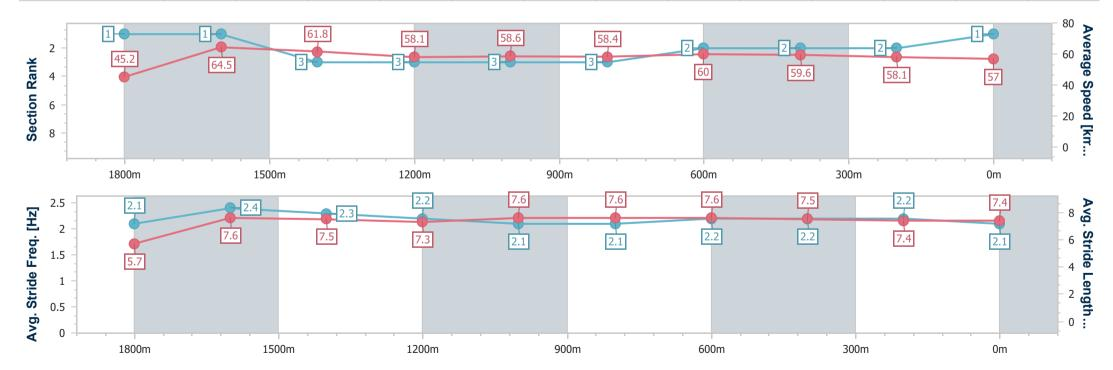
Race 5: Thankyou Marlene Cook BM58 Handicap - 1900m



26 October 2024 - 15:30

Track Rating: Synthetic, Weather: Fine, Rail Position: True

Section	Overall	1800m	1600m	1400m	1200m	1000m	800m	600m	400m	200m		
Section Times	1:57.38 [1] (0:07.95)	1:49.43 [1] (0:11.22)	1:38.21 [1] (0:11.76)	1:26.45 [3] (0:12.41)	1:14.04 [3] (0:12.27)	1:01.77 [3] (0:12.35)	0:49.42 [3] (0:12.02)	0:37.40 [2] (0:12.23)	0:25.17 [2] (0:12.48)	0:12.69 [2] (0:12.69)		
Average Speed [km/h]	45.2	64.5	61.8	58.1	58.6	58.4	60.0	59.6	58.1	57.0		
Top Speed [km/h]	63.8	66.0	63.2	60.8	59.2	59.4	61.0	60.9	58.5	57.2		
Avg. Dist. to Rail [m]	2.1	1.9	1.7	0.5	0.4	0.7	0.9	2.2	2.4	3.0		
Avg. Stride Freq. [Hz]	2.1	2.4	2.3	2.2	2.1	2.1	2.2	2.2	2.2	2.1		
Avg. Stride Length [m]	5.7	7.6	7.5	7.3	7.6	7.6	7.6	7.5	7.4	7.4		



Report Created: Sat 26 October 2024 16:06 GMT+10

[] Ranking at each section and finish

-:--- No data available at this section

NA No data available





Horse/Jockey Name Champagnes On Me Final Rank 2 Fastest Section Time (Section) Top Speed [km/h] (Section) 65.6 (1800m) Race State Finished



Aquis Park Gold Coast Poly QLD Professional

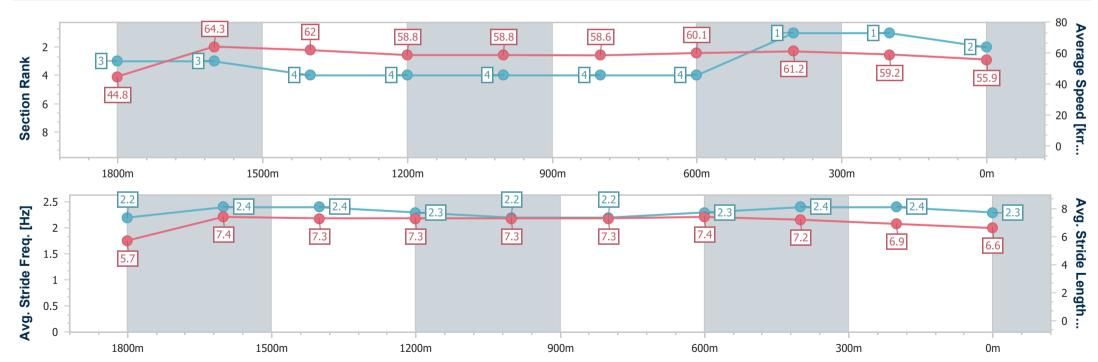
Race 5: Thankyou Marlene Cook BM58 Handicap - 1900m



26 October 2024 - 15:30

Track Rating: Synthetic, Weather: Fine, Rail Position: True

Section	Overall	1800m	1600m	1400m	1200m	1000m	800m	600m	400m	200m		
Section Times	1:57.45 [2] (0:08.00)	1:49.45 [3] (0:11.29)	1:38.16 [3] (0:11.72)	1:26.44 [4] (0:12.56)	1:13.88 [4] (0:12.22)	1:01.66 [4] (0:12.37)	0:49.29 [4] (0:12.10)	0:37.19 [4] (0:11.92)	0:25.27 [1] (0:12.28)	0:12.99 [1] (0:12.99)		
Average Speed [km/h]	44.8	64.3	62.0	58.8	58.8	58.6	60.1	61.2	59.2	55.9		
Top Speed [km/h]	61.2	65.6	63.0	60.6	60.3	59.0	60.7	62.4	61.5	57.0		
Avg. Dist. to Rail [m]	3.1	2.8	3.5	3.0	2.9	2.0	2.1	3.3	3.3	4.9		
Avg. Stride Freq. [Hz]	2.2	2.4	2.4	2.3	2.2	2.2	2.3	2.4	2.4	2.3		
Avg. Stride Length [m]	5.7	7.4	7.3	7.3	7.3	7.3	7.4	7.2	6.9	6.6		



Report Created: Sat 26 October 2024 16:06 GMT+10

[] Ranking at each section and finish

-:--- No data available at this section

NA No data available





Horse/Jockey Name	Papal Miss
Final Rank	3
Fastest Section Time (Section)	0:08.57 (Overall)
Top Speed [km/h] (Section)	63.1 (1800m)
Race State	Finished



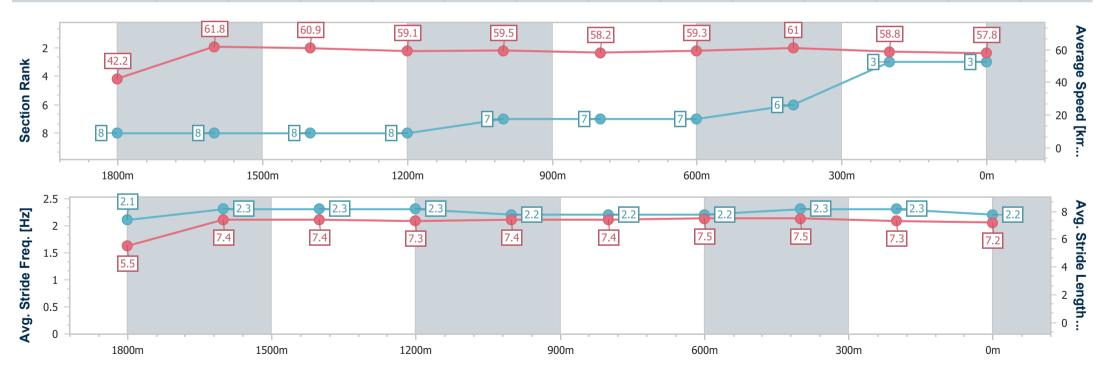
Race 5: Thankyou Marlene Cook BM58 Handicap - 1900m



26 October 2024 - 15:30

Track Rating: Synthetic, Weather: Fine, Rail Position: True

Section	Overall	1800m	1600m	1400m	1200m	1000m	800m	600m	400m	200m		
Section Times	1:57.53 [3] (0:08.57)	1:48.96 [8] (0:11.63)	1:37.33 [8] (0:11.89)	1:25.44 [8] (0:12.01)	1:13.43 [8] (0:12.09)	1:01.34 [7] (0:12.42)	0:48.92 [7] (0:12.17)	0:36.75 [7] (0:11.88)	0:24.87 [6] (0:12.32)	0:12.55 [3] (0:12.55)		
Average Speed [km/h]	42.2	61.8	60.9	59.1	59.5	58.2	59.3	61.0	58.8	57.8		
Top Speed [km/h]	59.0	63.1	61.2	61.4	60.3	58.6	60.9	61.8	59.8	58.7		
Avg. Dist. to Rail [m]	7.6	2.1	0.5	1.4	0.3	1.0	0.9	1.3	4.1	5.9		
Avg. Stride Freq. [Hz]	2.1	2.3	2.3	2.3	2.2	2.2	2.2	2.3	2.3	2.2		
Avg. Stride Length [m]	5.5	7.4	7.4	7.3	7.4	7.4	7.5	7.5	7.3	7.2		



Report Created: Sat 26 October 2024 16:06 GMT+10

[] Ranking at each section and finish

-:--- No data available at this section

NA No data available



Page 5/10



Horse/Jockey Name	Seeya Later Gater
Final Rank	4
Fastest Section Time (Section)	0:08.22 (Overall)
Top Speed [km/h] (Section)	66.1 (1800m)
Race State	Finished



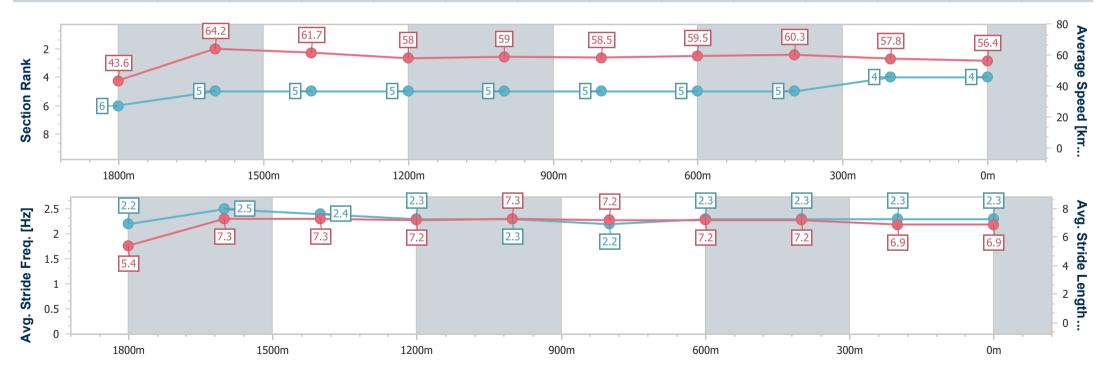
Race 5: Thankyou Marlene Cook BM58 Handicap - 1900m



26 October 2024 - 15:30

Track Rating: Synthetic, Weather: Fine, Rail Position: True

Section	Overall	1800m	1600m	1400m	1200m	1000m	800m	600m	400m	200m		
Section Times	1:57.96 [4] (0:08.22)	1:49.74 [6] (0:11.26)	1:38.48 [5] (0:11.78)	1:26.70 [5] (0:12.52)	1:14.18 [5] (0:12.18)	1:02.00 [5] (0:12.35)	0:49.65 [5] (0:12.21)	0:37.44 [5] (0:12.07)	0:25.37 [5] (0:12.52)	0:12.85 [4] (0:12.85)		
Average Speed [km/h]	43.6	64.2	61.7	58.0	59.0	58.5	59.5	60.3	57.8	56.4		
Top Speed [km/h]	61.7	66.1	62.8	59.2	59.9	58.9	61.4	61.9	58.9	57.2		
Avg. Dist. to Rail [m]	0.8	1.2	1.8	1.0	1.7	1.0	2.0	1.7	3.2	4.1		
Avg. Stride Freq. [Hz]	2.2	2.5	2.4	2.3	2.3	2.2	2.3	2.3	2.3	2.3		
Avg. Stride Length [m]	5.4	7.3	7.3	7.2	7.3	7.2	7.2	7.2	6.9	6.9		



Report Created: Sat 26 October 2024 16:06 GMT+10

[] Ranking at each section and finish

-:--- No data available at this section

NA No data available



Page 6/10



Horse/Jockey Name No Double Dipping Final Rank 5 Fastest Section Time (Section) Top Speed [km/h] (Section) 63.4 (1800m) Race State Finished



Aquis Park Gold Coast Poly QLD Professional

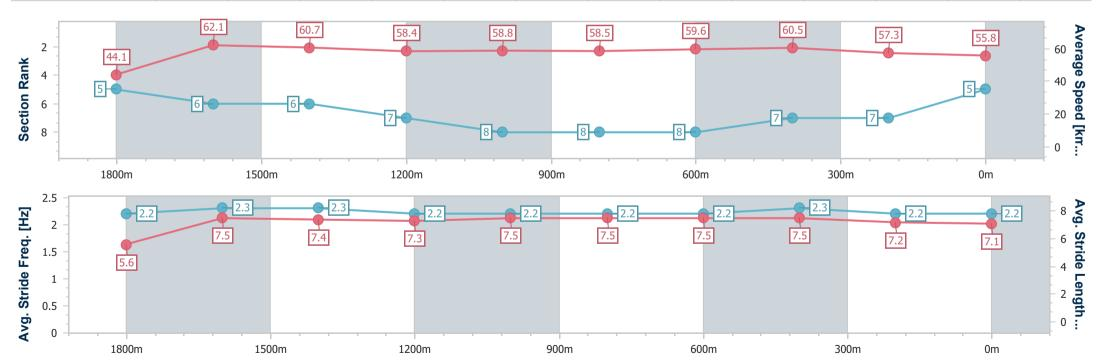
Race 5: Thankyou Marlene Cook BM58 Handicap - 1900m



26 October 2024 - 15:30

Track Rating: Synthetic, Weather: Fine, Rail Position: True

Section	Overall	1800m	1600m	1400m	1200m	1000m	800m	600m	400m	200m		
Section Times	1:58.35 [5] (0:08.21)	1:50.14 [5] (0:11.62)	1:38.52 [6] (0:11.87)	1:26.65 [6] (0:12.38)	1:14.27 [7] (0:12.20)	1:02.07 [8] (0:12.36)	0:49.71 [8] (0:12.16)	0:37.55 [8] (0:11.95)	0:25.60 [7] (0:12.65)	0:12.95 [7] (0:12.95)		
Average Speed [km/h]	44.1	62.1	60.7	58.4	58.8	58.5	59.6	60.5	57.3	55.8		
Top Speed [km/h]	60.5	63.4	62.1	60.1	60.4	59.1	62.1	62.7	58.3	57.4		
Avg. Dist. to Rail [m]	3.6	1.9	1.1	0.4	0.4	0.5	1.1	1.8	2.6	4.5		
Avg. Stride Freq. [Hz]	2.2	2.3	2.3	2.2	2.2	2.2	2.2	2.3	2.2	2.2		
Avg. Stride Length [m]	5.6	7.5	7.4	7.3	7.5	7.5	7.5	7.5	7.2	7.1		



Report Created: Sat 26 October 2024 16:06 GMT+10

[] Ranking at each section and finish

-:--- No data available at this section

NA No data available



Page 7/10



Horse/Jockey Name	Ya Love Her
Final Rank	6
Fastest Section Time (Section)	0:08.13 (Overall)
Top Speed [km/h] (Section)	65.6 (1800m)
Race State	Finished



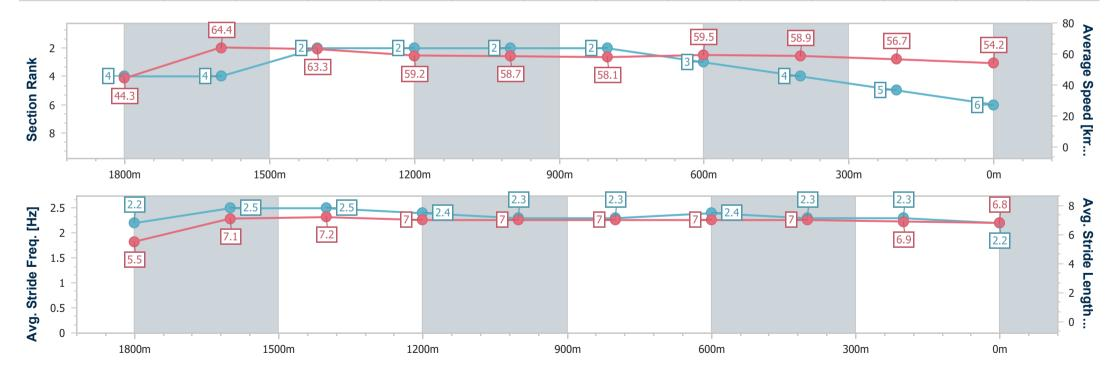
Race 5: Thankyou Marlene Cook BM58 Handicap - 1900m



26 October 2024 - 15:30

Track Rating: Synthetic, Weather: Fine, Rail Position: True

Section	Overall	1800m	1600m	1400m	1200m	1000m	800m	600m	400m	200m		
Section Times	1:58.57 [6] (0:08.13)	1:50.44 [4] (0:11.31)	1:39.13 [4] (0:11.47)	1:27.66 [2] (0:12.32)	1:15.34 [2] (0:12.29)	1:03.05 [2] (0:12.43)	0:50.62 [2] (0:12.19)	0:38.43 [3] (0:12.32)	0:26.11 [4] (0:12.75)	0:13.36 [5] (0:13.36)		
Average Speed [km/h]	44.3	64.4	63.3	59.2	58.7	58.1	59.5	58.9	56.7	54.2		
Top Speed [km/h]	61.2	65.6	64.7	62.7	59.6	58.9	60.5	60.0	57.9	54.6		
Avg. Dist. to Rail [m]	5.4	4.1	2.9	1.5	2.1	2.2	1.6	1.1	3.0	5.1		
Avg. Stride Freq. [Hz]	2.2	2.5	2.5	2.4	2.3	2.3	2.4	2.3	2.3	2.2		
Avg. Stride Length [m]	5.5	7.1	7.2	7.0	7.0	7.0	7.0	7.0	6.9	6.8		



Report Created: Sat 26 October 2024 16:06 GMT+10

[] Ranking at each section and finish

-:--- No data available at this section

NA No data available



Page 8/10



Horse/Jockey Name	Come On Eileen
Final Rank	7
Fastest Section Time (Section)	0:07.99 (Overall)
Top Speed [km/h] (Section)	67.5 (1800m)
Race State	Finished



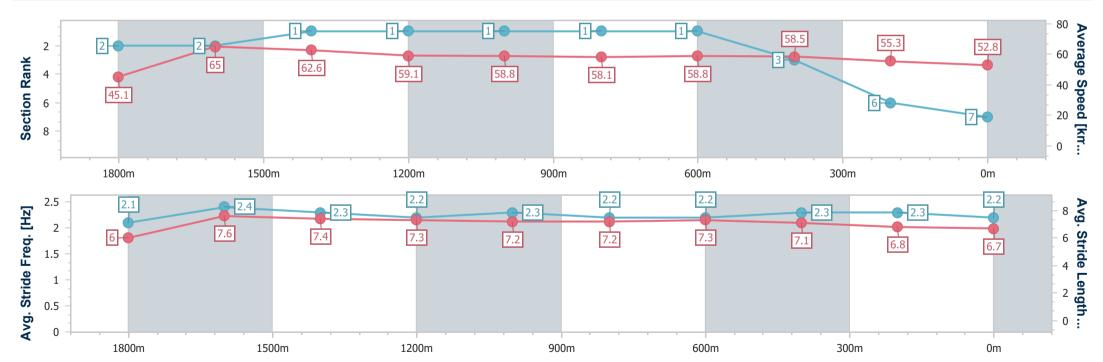
Race 5: Thankyou Marlene Cook BM58 Handicap - 1900m



26 October 2024 - 15:30

Track Rating: Synthetic, Weather: Fine, Rail Position: True

Section	Overall	1800m	1600m	1400m	1200m	1000m	800m	600m	400m	200m		
Section Times	1:59.07 [7] (0:07.99)	1:51.08 [2] (0:11.19)	1:39.89 [2] (0:11.56)	1:28.33 [1] (0:12.12)	1:16.21 [1] (0:12.24)	1:03.97 [1] (0:12.47)	0:51.50 [1] (0:12.36)	0:39.14 [1] (0:12.36)	0:26.78 [3] (0:13.07)	0:13.71 [6] (0:13.71)		
Average Speed [km/h]	45.1	65.0	62.6	59.1	58.8	58.1	58.8	58.5	55.3	52.8		
Top Speed [km/h]	62.1	67.5	65.2	59.7	60.2	59.1	59.7	59.9	56.1	54.3		
Avg. Dist. to Rail [m]	6.7	3.9	1.5	0.7	0.6	1.3	2.0	1.5	1.4	2.3		
Avg. Stride Freq. [Hz]	2.1	2.4	2.3	2.2	2.3	2.2	2.2	2.3	2.3	2.2		
Avg. Stride Length [m]	6.0	7.6	7.4	7.3	7.2	7.2	7.3	7.1	6.8	6.7		



Report Created: Sat 26 October 2024 16:06 GMT+10

[] Ranking at each section and finish

-:--- No data available at this section

NA No data available





Horse/Jockey Name	With Diamonds
Final Rank	8
Fastest Section Time (Section)	0:08.38 (Overall)
Top Speed [km/h] (Section)	64.3 (1800m)
Race State	Finished



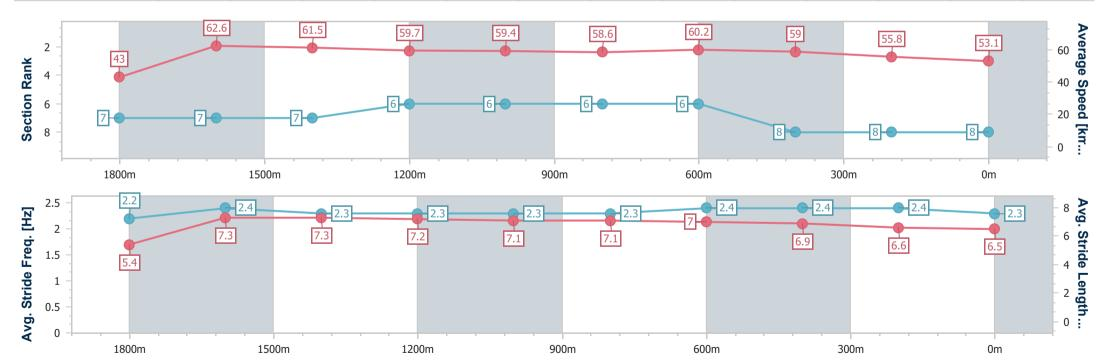
Race 5: Thankyou Marlene Cook BM58 Handicap - 1900m



26 October 2024 - 15:30

Track Rating: Synthetic, Weather: Fine, Rail Position: True

Section	Overall	1800m	1600m	1400m	1200m	1000m	800m	600m	400m	200m		
Section Times	1:59.84 [8] (0:08.38)	1:51.46 [7] (0:11.54)	1:39.92 [7] (0:11.80)	1:28.12 [7] (0:12.25)	1:15.87 [6] (0:12.14)	1:03.73 [6] (0:12.32)	0:51.41 [6] (0:12.21)	0:39.20 [6] (0:12.48)	0:26.72 [8] (0:13.06)	0:13.66 [8] (0:13.66)		
Average Speed [km/h]	43.0	62.6	61.5	59.7	59.4	58.6	60.2	59.0	55.8	53.1		
Top Speed [km/h]	59.7	64.3	63.9	63.0	60.9	59.4	61.2	61.2	57.2	55.4		
Avg. Dist. to Rail [m]	5.8	1.2	2.6	2.1	2.4	1.6	3.4	5.2	6.2	6.7		
Avg. Stride Freq. [Hz]	2.2	2.4	2.3	2.3	2.3	2.3	2.4	2.4	2.4	2.3		
Avg. Stride Length [m]	5.4	7.3	7.3	7.2	7.1	7.1	7.0	6.9	6.6	6.5		



Report Created: Sat 26 October 2024 16:06 GMT+10

[] Ranking at each section and finish

-:--- No data available at this section

NA No data available



Page 10/10