

Ipswich QLD Professional

Race 3: GREAT NORTHERN Maiden Handicap - 1350m





Track Rating: Good 4, Weather: Fine, Rail Position: +8m Entire

Sectio Field 1		5				Overall 1:21.19 (0:11.29)	1200m 1:09.90 (0:11.21)	1000m 0:58.69 (0:11.82)	800m 0:46.87 (0:11.83)	600m 0:35.04 (0:11.42)	400m 0:23.62 (0:11.60)	Last 600m 0:35.04	
Rank	TAB	B Horse/Jockey	Barrier	Top Speed [km/h]	Fastest Section								Distance Travelled [m]
1	1	BOW TIE AFFAIR	4	64.4	0:11.29	1:21.19 [1]	1:09.55 [3]	0:58.08 [3]	0:46.35 [4]	0:34.63 [4]	0:23.34 [3]	0:34.63	
		Ron Stewart		600m	600m	(0:11.64)	(0:11.47)	(0:11.73)	(0:11.72)	(0:11.29)	(0:11.59)		
2	4	TIPPED OFF	6	66.3	0:11.31	1:21.21 [2]	1:09.78 [2]	0:58.47 [2]	0:46.68 [2]	0:34.92 [2]	0:23.60 [2]	0:34.92	+0
		Cejay Graham		Overall	1200m	(0:11.43)	(0:11.31)	(0:11.79)	(0:11.76)	(0:11.32)	(0:11.58)		
3	6	MISS REILLY	2	64.8	0:11.30	1:21.22 [3]	1:09.58 [3]	0:58.02 [5]	0:46.24 [5]	0:34.42 [6]	0:23.12 [5]	0:34.42	+2
		Bailey Wheeler		600m	600m	(0:11.64)	(0:11.56)	(0:11.78)	(0:11.82)	(0:11.30)	(0:11.43)		
4	3	BE FRIENDLY	5	65.3	0:11.21	1:21.29 [4]	1:10.00 [1]	0:58.79 [1]	0:46.97 [1]	0:35.14 [1]	0:23.72 [1]	0:35.14	-1
		Corey Sutherland		1200m	1200m	(0:11.29)	(0:11.21)	(0:11.82)	(0:11.83)	(0:11.42)	(0:11.60)		
5	9	EXFOLIATE	3	65.9	0:11.25	1:21.97 [5]	1:10.04 [6]	0:58.79 [4]	0:47.22 [3]	0:35.49 [3]	0:24.05 [4]	0:35.49	-3
		Jai Williams		1200m	1200m	(0:11.93)	(0:11.25)	(0:11.57)	(0:11.73)	(0:11.44)	(0:11.73)		
6	12	ALLEZBEC	1	64.6	0:11.40	1:22.25 [6]	1:10.13 [7]	0:58.73 [7]	0:47.19 [6]	0:35.49 [5]	0:24.04 [6]	0:35.49	-2
		Adin Thompson		1200m	1200m	(0:12.12)	(0:11.40)	(0:11.54)	(0:11.70)	(0:11.45)	(0:11.63)		
7	2	TAKE ME OUT	7	63.4	0:11.39	1:22.90 [7]	1:11.01 [5]	0:59.45 [6]	0:47.73 [7]	0:35.84 [7]	0:24.45 [7]	0:35.84	+0
		Boris Thornton		1200m	600m	(0:11.89)	(0:11.56)	(0:11.72)	(0:11.89)	(0:11.39)	(0:11.84)		

Scratched: Double Glazed (#5), Crypt De Pin (#11), Bit Of Grunt (#7), Wimoweh (#10), Sand 'N' Power (#8)



NA





Ipswich QLD Professional

Race 3: GREAT NORTHERN Maiden Handicap - 1350m



01 November 2024 - 14:47

Track Rating: Good 4, Weather: Fine, Rail Position: +8m Entire

Sectio Field 1		S				200m 0:12.02 (0:12.02)			Last 600m 0:35.04	
Rank	TAB	B Horse/Jockey	Barrier	Top Speed [km/h]	Fastest Section		Margin			Distance Travelled [m]
1	1	BOW TIE AFFAIR	4	64.4	0:11.29	0:11.75 [3]	1:21.19		0:34.63	
		Ron Stewart		600m	600m	(0:11.75)				
2	4	TIPPED OFF	6	66.3	0:11.31	0:12.02 [2]	0.07L		0:34.92	+0
		Cejay Graham		Overall	1200m	(0:12.02)				
3	6	MISS REILLY	2	64.8	0:11.30	0:11.69 [4]	0.18L		0:34.42	+2
		Bailey Wheeler		600m	600m	(0:11.69)				
4	3	BE FRIENDLY	5	65.3	0:11.21	0:12.12 [1]	0.58L		0:35.14	-1
		Corey Sutherland		1200m	1200m	(0:12.12)				
5	9	EXFOLIATE	3	65.9	0:11.25	0:12.32 [5]	4.59L		0:35.49	-3
		Jai Williams		1200m	1200m	(0:12.32)				
6	12	ALLEZBEC	1	64.6	0:11.40	0:12.41 [6]	6.24L		0:35.49	-2
		Adin Thompson		1200m	1200m	(0:12.41)				
7	2	TAKE ME OUT	7	63.4	0:11.39	0:12.61 [7]	10.05L		0:35.84	+0
		Boris Thornton		1200m	600m	(0:12.61)				

Scratched: Double Glazed (#5), Crypt De Pin (#11), Bit Of Grunt (#7), Wimoweh (#10), Sand 'N' Power (#8)



NA





Horse/Jockey Name Bow Tie Affair Final Rank 1 Fastest Section Time (Section) Top Speed [km/h] (Section) Race State Bow Tie Affair 0:11.29 (600m) Finished



Ipswich QLD Professional

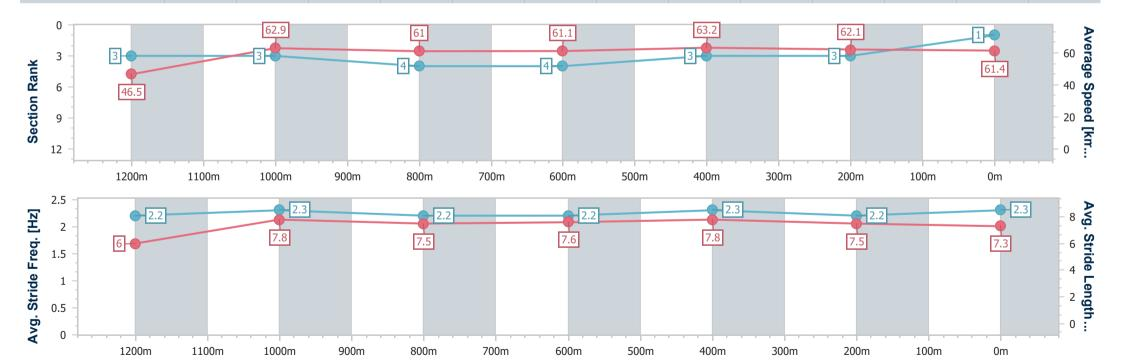
Race 3: GREAT NORTHERN Maiden Handicap - 1350m



01 November 2024 - 14:47

Track Rating: Good 4, Weather: Fine, Rail Position: +8m Entire

Section	Overall	1200m	1000m	800m	600m	400m	200m
Section Times	1:21.19 [1]	1:09.55 [3]	0:58.08 [3]	0:46.35 [4]	0:34.63 [4]	0:23.34 [3]	0:11.75 [3]
Section Times	(0:11.64)	(0:11.47)	(0:11.73)	(0:11.72)	(0:11.29)	(0:11.59)	(0:11.75)
Average Speed [km/h]	46.5	62.9	61.0	61.1	63.2	62.1	61.4
Top Speed [km/h]	63.6	64.3	63.0	62.8	64.4	63.1	62.7
Avg. Dist. to Rail [m]	1.9	0.8	1.1	2.2	1.2	0.8	3.3
Avg. Stride Freq. [Hz]	2.2	2.3	2.2	2.2	2.3	2.2	2.3
Avg. Stride Length [m]	6.0	7.8	7.5	7.6	7.8	7.5	7.3



Report Created: Fri 1 November 2024 15:20 GMT+10

[] Ranking at each section and finish

-:--- No data available at this section





Horse/Jockey Name Tipped Off Final Rank 2 Fastest Section Time (Section) Top Speed [km/h] (Section) Race State Tipped Off 0:11.31 (1200m) Finished



Ipswich QLD Professional

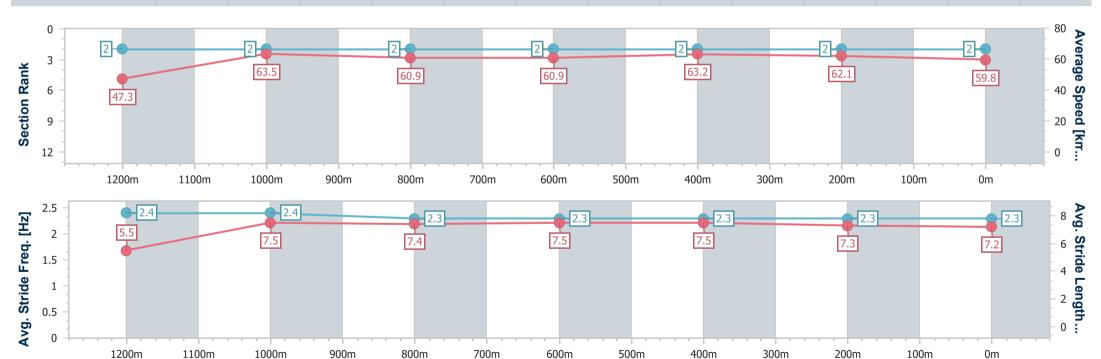
Race 3: GREAT NORTHERN Maiden Handicap - 1350m



01 November 2024 - 14:47

Track Rating: Good 4, Weather: Fine, Rail Position: +8m Entire

Section	Overall	1200m	1000m	800m	600m	400m	200m
Section Times	1:21.21 [2] (0:11.43)	1:09.78 [2] (0:11.31)	0:58.47 [2] (0:11.79)	0:46.68 [2] (0:11.76)	0:34.92 [2] (0:11.32)	0:23.60 [2] (0:11.58)	0:12.02 [2] (0:12.02)
Average Speed [km/h]	47.3	63.5	60.9	60.9	63.2	62.1	59.8
Top Speed [km/h]	66.3	66.3	62.7	62.4	64.0	63.9	61.2
Avg. Dist. to Rail [m]	3.6	0.8	1.1	1.5	1.1	0.5	1.0
Avg. Stride Freq. [Hz]	2.4	2.4	2.3	2.3	2.3	2.3	2.3
Avg. Stride Length [m]	5.5	7.5	7.4	7.5	7.5	7.3	7.2



Report Created: Fri 1 November 2024 15:20 GMT+10

[] Ranking at each section and finish

-:--- No data available at this section





Horse/Jockey Name Miss Reilly Final Rank 3 Fastest Section Time (Section) 0:11.30 (600m) Top Speed [km/h] (Section) 64.8 (600m) Race State Finished



Ipswich QLD Professional

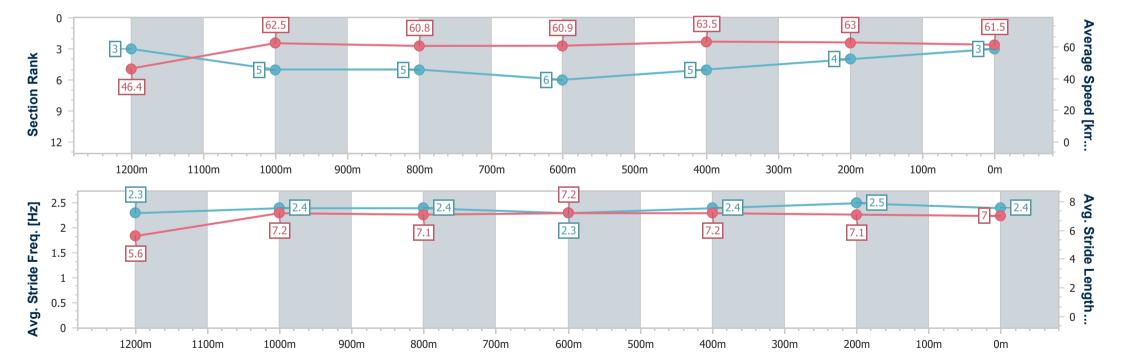
Race 3: GREAT NORTHERN Maiden Handicap - 1350m



01 November 2024 - 14:47

Track Rating: Good 4, Weather: Fine, Rail Position: +8m Entire

Section	Overall	1200m	1000m	800m	600m	400m	200m
Section Times	1:21.22 [3] (0:11.64)	1:09.58 [3] (0:11.56)	0:58.02 [5] (0:11.78)	0:46.24 [5] (0:11.82)	0:34.42 [6] (0:11.30)	0:23.12 [5] (0:11.43)	0:11.69 [4] (0:11.69)
Average Speed [km/h]	46.4	62.5	60.8	60.9	63.5	63.0	61.5
Top Speed [km/h]	62.4	62.9	62.4	62.2	64.8	63.2	62.8
Avg. Dist. to Rail [m]	0.8	0.5	0.5	0.7	0.6	1.2	4.3
Avg. Stride Freq. [Hz]	2.3	2.4	2.4	2.3	2.4	2.5	2.4
Avg. Stride Length [m]	5.6	7.2	7.1	7.2	7.2	7.1	7.0



Report Created: Fri 1 November 2024 15:20 GMT+10

[] Ranking at each section and finish

-:--- No data available at this section





Horse/Jockey Name Be Friendly Final Rank 4 Fastest Section Time (Section) Top Speed [km/h] (Section) Race State Be Friendly 6 61.21 (1200m) Finished



Ipswich QLD Professional

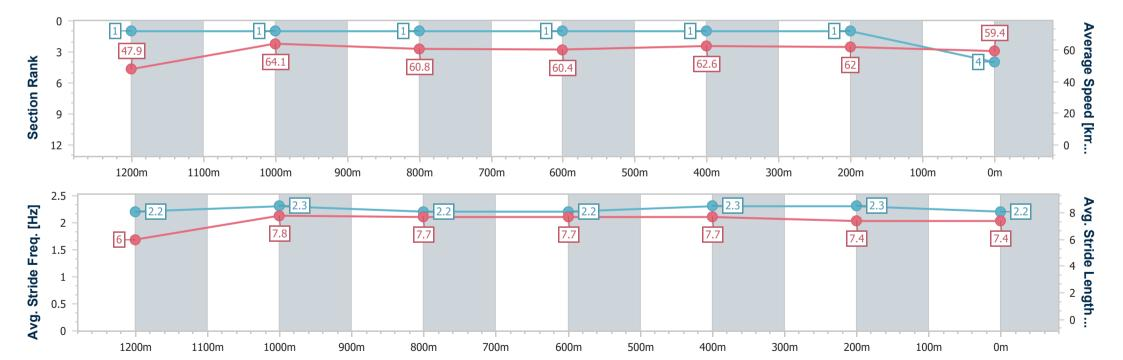
Race 3: GREAT NORTHERN Maiden Handicap - 1350m



01 November 2024 - 14:47

Track Rating: Good 4, Weather: Fine, Rail Position: +8m Entire

Section	Overall	1200m	1000m	800m	600m	400m	200m
Section Times	1:21.29 [4] (0:11.29)	1:10.00 [1] (0:11.21)	0:58.79 [1] (0:11.82)	0:46.97 [1] (0:11.83)	0:35.14 [1] (0:11.42)	0:23.72 [1] (0:11.60)	0:12.12 [1] (0:12.12)
Average Speed [km/h]	47.9	64.1	60.8	60.4	62.6	62.0	59.4
Top Speed [km/h]	64.3	65.3	63.5	62.0	63.3	63.1	61.0
Avg. Dist. to Rail [m]	2.8	0.6	1.4	1.6	1.4	1.2	0.3
Avg. Stride Freq. [Hz]	2.2	2.3	2.2	2.2	2.3	2.3	2.2
Avg. Stride Length [m]	6.0	7.8	7.7	7.7	7.7	7.4	7.4



Report Created: Fri 1 November 2024 15:20 GMT+10

[] Ranking at each section and finish

-:--- No data available at this section





Horse/Jockey Name Exfoliate Final Rank 5 Fastest Section Time (Section) 0:11.25 (1200m) Top Speed [km/h] (Section) 65.9 (1200m) Race State Finished



Ipswich QLD Professional

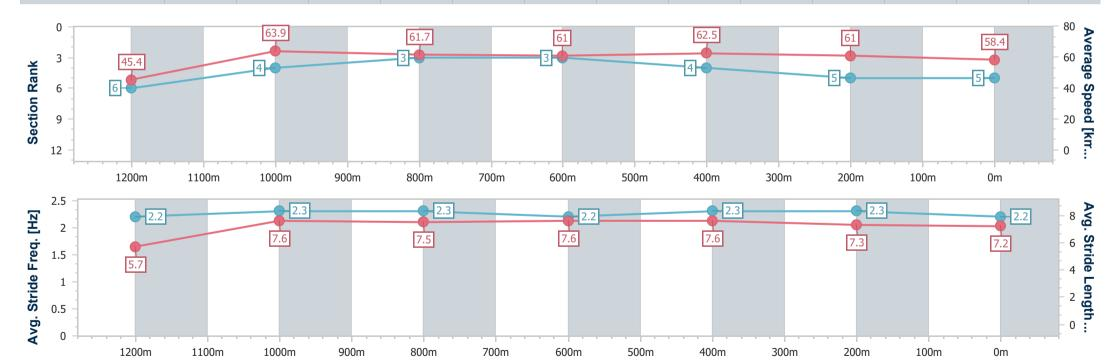
Race 3: GREAT NORTHERN Maiden Handicap - 1350m



01 November 2024 - 14:47

Track Rating: Good 4, Weather: Fine, Rail Position: +8m Entire

Section	Overall	1200m	1000m	800m	600m	400m	200m
Section Times	1:21.97 [5] (0:11.93)	1:10.04 [6] (0:11.25)	0:58.79 [4] (0:11.57)	0:47.22 [3] (0:11.73)	0:35.49 [3] (0:11.44)	0:24.05 [4] (0:11.73)	0:12.32 [5] (0:12.32)
Average Speed [km/h]	45.4	63.9	61.7	61.0	62.5	61.0	58.4
Top Speed [km/h]	62.8	65.9	63.0	61.6	63.7	62.3	60.4
Avg. Dist. to Rail [m]	1.0	1.5	1.8	1.9	1.8	1.8	1.7
Avg. Stride Freq. [Hz]	2.2	2.3	2.3	2.2	2.3	2.3	2.2
Avg. Stride Length [m]	5.7	7.6	7.5	7.6	7.6	7.3	7.2



Report Created: Fri 1 November 2024 15:20 GMT+10

[] Ranking at each section and finish

-:--- No data available at this section





Horse/Jockey Name Allezbec Final Rank 6 Fastest Section Time (Section) Top Speed [km/h] (Section) Race State Allezbec 6 0:11.40 (1200m) Finished



Ipswich QLD Professional

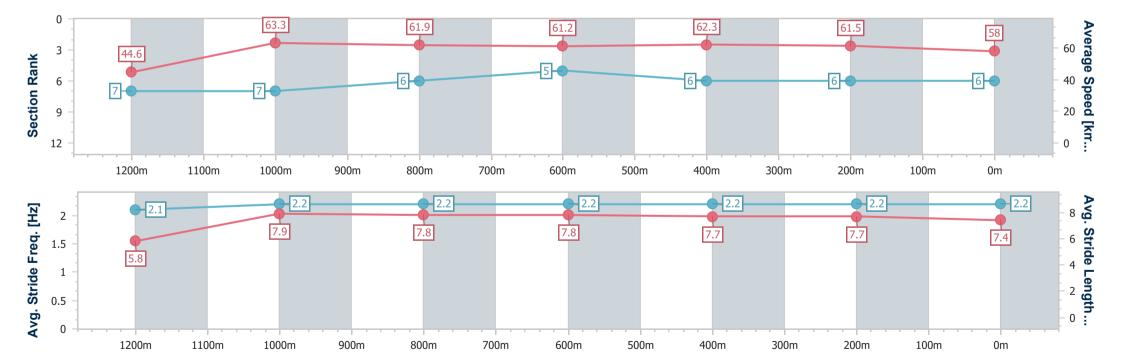
Race 3: GREAT NORTHERN Maiden Handicap - 1350m



01 November 2024 - 14:47

Track Rating: Good 4, Weather: Fine, Rail Position: +8m Entire

Section	Overall	1200m	1000m	800m	600m	400m	200m
Section Times	1:22.25 [6] (0:12.12)	1:10.13 [7] (0:11.40)	0:58.73 [7] (0:11.54)	0:47.19 [6] (0:11.70)	0:35.49 [5] (0:11.45)	0:24.04 [6] (0:11.63)	0:12.41 [6] (0:12.41)
Average Speed [km/h]	44.6	63.3	61.9	61.2	62.3	61.5	58.0
Top Speed [km/h]	61.0	64.6	63.1	61.7	62.7	62.4	60.1
Avg. Dist. to Rail [m]	1.4	1.1	1.4	1.8	2.1	1.8	0.5
Avg. Stride Freq. [Hz]	2.1	2.2	2.2	2.2	2.2	2.2	2.2
Avg. Stride Length [m]	5.8	7.9	7.8	7.8	7.7	7.7	7.4



Report Created: Fri 1 November 2024 15:20 GMT+10

[] Ranking at each section and finish

-:--- No data available at this section





Horse/Jockey Name Take Me Out Final Rank 7 Fastest Section Time (Section) 0:11.39 (600m) Top Speed [km/h] (Section) 63.4 (1200m) Race State Finished



Ipswich QLD Professional

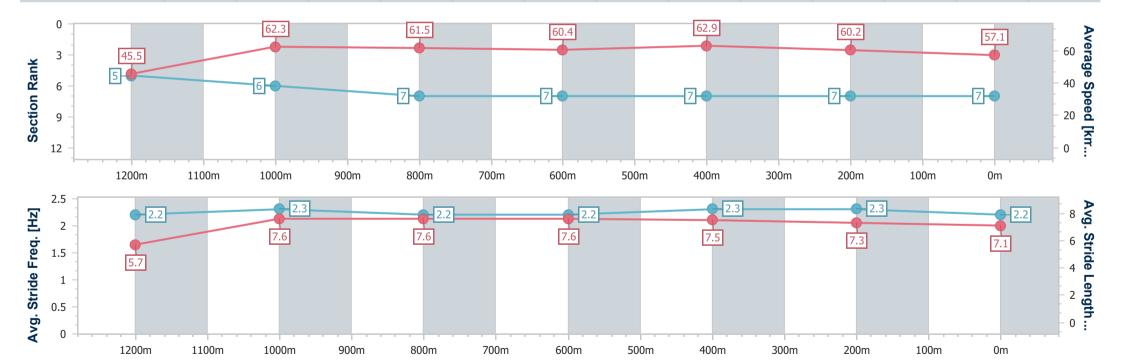
Race 3: GREAT NORTHERN Maiden Handicap - 1350m



01 November 2024 - 14:47

Track Rating: Good 4, Weather: Fine, Rail Position: +8m Entire

Section	Overall	1200m	1000m	800m	600m	400m	200m
Section Times	1:22.90 [7] (0:11.89)	1:11.01 [5] (0:11.56)	0:59.45 [6] (0:11.72)	0:47.73 [7] (0:11.89)	0:35.84 [7] (0:11.39)	0:24.45 [7] (0:11.84)	0:12.61 [7] (0:12.61)
Average Speed [km/h]	45.5	62.3	61.5	60.4	62.9	60.2	57.1
Top Speed [km/h]	62.6	63.4	62.8	61.5	63.3	62.6	58.7
Avg. Dist. to Rail [m]	4.3	0.7	0.2	1.1	1.5	1.0	0.5
Avg. Stride Freq. [Hz]	2.2	2.3	2.2	2.2	2.3	2.3	2.2
Avg. Stride Length [m]	5.7	7.6	7.6	7.6	7.5	7.3	7.1



Report Created: Fri 1 November 2024 15:20 GMT+10

[] Ranking at each section and finish

-:--- No data available at this section

