

# Race 6: TTC Member Ian Sullivan BM70 Handicap - 870m

02 November 2024 - 20:57



Track Rating: Good 4, Weather: Fine, Rail Position: +3m 800m-300m, +5m Remainder

Sectio Field 1						Overall 0:50.40 (0:06.58)	800m 0:43.82 (0:10.18)	600m 0:33.64 (0:10.38)	400m 0:23.26 (0:11.20)	200m 0:12.06 (0:12.06)		Last 600m 0:33.64	
Rank	TAB	Horse/Jockey	Barrier	Top Speed [km/h]	Fastest Section						Margin		Distance Travelled [m]
1	2	BIG SKY COUNTRY	7	73.5	0:06.82	0:50.40 [1]	0:43.58 [4]	0:33.52 [2]	0:23.07 [2]	0:11.95 [2]	0:50.40	0:33.52	
		Les Tilley		600m	Overall	(0:06.82)	(0:10.06)	(0:10.45)	(0:11.12)	(0:11.95)			
2	5	CABRINELLA	4	71.2	0:06.86	0:50.59 [2]	0:43.73 [5]	0:33.12 [5]	0:22.54 [5]	0:11.54 [4]	1L	0:33.12	+1
		Olivia Kendal		800m	Overall	(0:06.86)	(0:10.61)	(0:10.58)	(0:11.00)	(0:11.54)			
3	4	SHOCK AND AWE	3	70.1	0:06.97	0:50.74 [3]	0:43.77 [6]	0:33.24 [6]	0:22.66 [6]	0:11.65 [5]	1.8L	0:33.24	-2
		Dylan Bennett		800m	Overall	(0:06.97)	(0:10.53)	(0:10.58)	(0:11.01)	(0:11.65)			
4	6	PALAWA KANI	2	72.5	0:06.60	0:50.74 [4]	0:44.14 [2]	0:33.98 [1]	0:23.60 [1]	0:12.40 [1]	1.9L	0:33.98	+0
		Nozi Tomizawa		800m	Overall	(0:06.60)	(0:10.16)	(0:10.38)	(0:11.20)	(0:12.40)			
5	7	NICCI DE ROSA	6	69.1	0:06.68	0:51.05 [5]	0:44.37 [3]	0:33.85 [4]	0:23.06 [4]	0:11.85 [6]	3.7L	0:33.85	+3
		Chelsea Baker		800m	Overall	(0:06.68)	(0:10.52)	(0:10.79)	(0:11.21)	(0:11.85)			
6	1	I AM FEARLESS	1	71.0	0:06.58	0:51.37 [6]	0:44.79 [1]	0:34.44 [3]	0:23.69 [3]	0:12.33 [3]	5.5L	0:34.44	-2
		Hannah Richardson		800m	Overall	(0:06.58)	(0:10.35)	(0:10.75)	(0:11.36)	(0:12.33)			
7	3	WATERWORLD	5	71.6	0:07.15	0:52.06 [7]	0:44.91 [7]	0:34.44 [7]	0:23.74 [7]	0:12.40 [7]	9.5L	0:34.44	+1
		Karl Zechner		800m	Overall	(0:07.15)	(0:10.47)	(0:10.70)	(0:11.34)	(0:12.40)			

Report Created: Sat 2 November 2024 21:18 GMT+ (Note: Timing is based on position data)

[] Ranking at each section and finish No data available at this section

No data available

NA

SCN Saddle cloth number DNF Did not finish DNT Did not track





### 



### Toowoomba QLD Professional

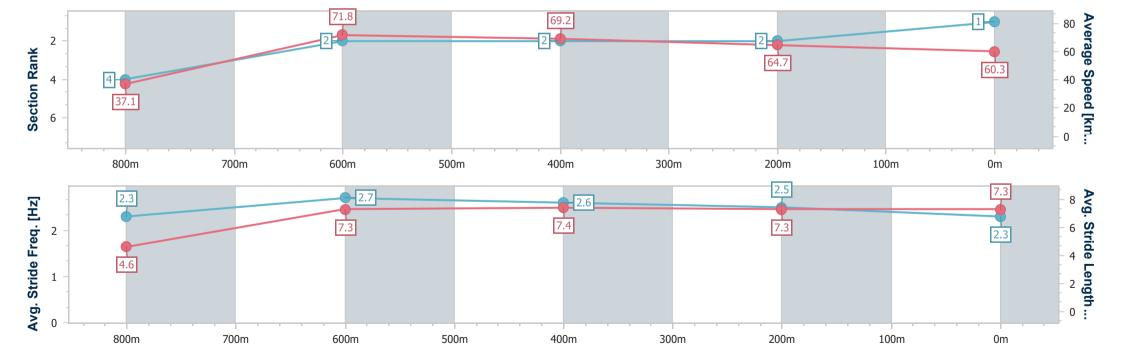
Race 6: TTC Member Ian Sullivan BM70 Handicap - 870m



02 November 2024 - 20:57

Track Rating: Good 4, Weather: Fine, Rail Position: +3m 800m-300m, +5m Remainder

Section	Overall	800m	600m	400m	200m
Section Times	0:50.40 [1] (0:06.82)	0:43.58 [4] (0:10.06)	0:33.52 [2] (0:10.45)	0:23.07 [2] (0:11.12)	0:11.95 [2] (0:11.95)
Average Speed [km/h]	37.1	71.8	69.2	64.7	60.3
Top Speed [km/h]	65.6	72.7	73.5	67.2	63.8
Avg. Dist. to Rail [m]	4.2	2.7	0.8	0.7	0.6
Avg. Stride Freq. [Hz]	2.3	2.7	2.6	2.5	2.3
Avg. Stride Length [m]	4.6	7.3	7.4	7.3	7.3



Report Created: Sat 2 November 2024 21:18 GMT+10

[] Ranking at each section and finish

-:--- No data available at this section

NA No data available





Horse/Jockey Name	Cabrinella
Final Rank	2
Fastest Section Time (Section)	0:06.86 (Overall)
Top Speed [km/h] (Section)	71.2 (800m)
Race State	Finished



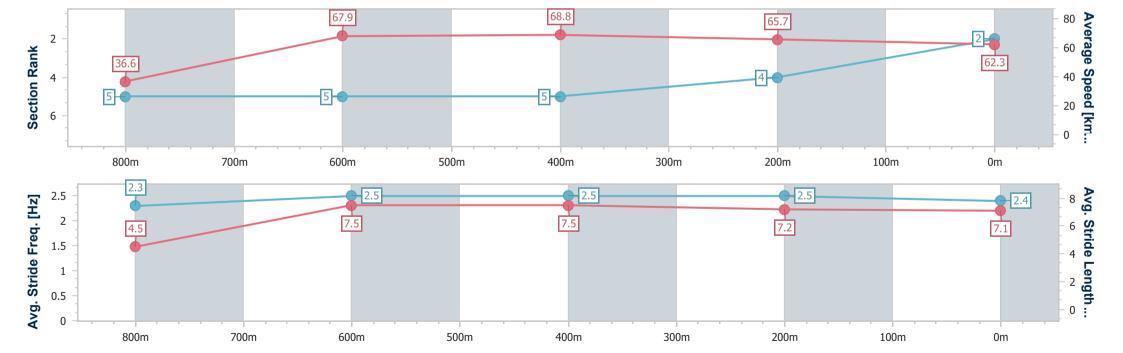
Race 6: TTC Member Ian Sullivan BM70 Handicap - 870m



02 November 2024 - 20:57

Track Rating: Good 4, Weather: Fine, Rail Position: +3m 800m-300m, +5m Remainder

Section	Overall	800m	600m	400m	200m
Section Times	0:50.59 [2] (0:06.86)	0:43.73 [5] (0:10.61)	0:33.12 [5] (0:10.58)	0:22.54 [5] (0:11.00)	0:11.54 [4] (0:11.54)
Average Speed [km/h]	36.6	67.9	68.8	65.7	62.3
Top Speed [km/h]	60.4	71.2	70.6	66.8	64.6
Avg. Dist. to Rail [m]	2.4	1.5	1.5	1.7	2.4
Avg. Stride Freq. [Hz]	2.3	2.5	2.5	2.5	2.4
Avg. Stride Length [m]	4.5	7.5	7.5	7.2	7.1



Report Created: Sat 2 November 2024 21:18 GMT+10

[] Ranking at each section and finish

-:--- No data available at this section

NA No data available





Horse/Jockey Name	Shock And Awe
Final Rank	3
Fastest Section Time (Section)	0:06.97 (Overall)
Top Speed [km/h] (Section)	70.1 (800m)
Race State	Finished

68.4



### Toowoomba QLD Professional

Race 6: TTC Member Ian Sullivan BM70 Handicap - 870m

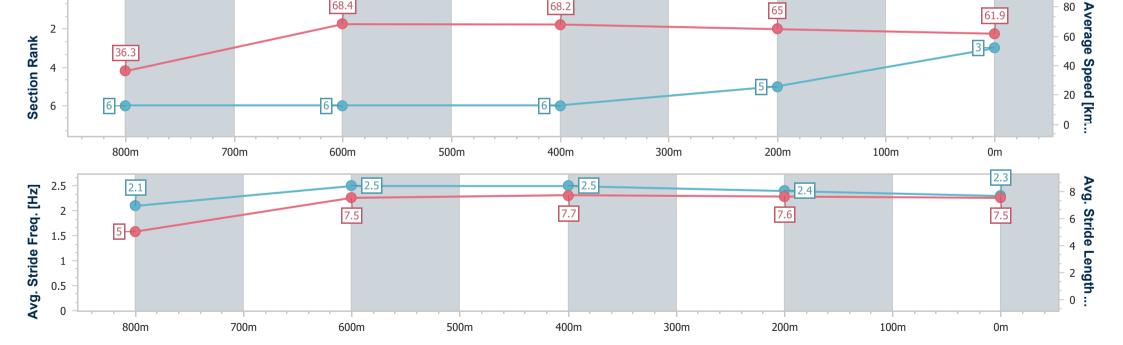


02 November 2024 - 20:57

Track Rating: Good 4, Weather: Fine, Rail Position: +3m 800m-300m, +5m Remainder

Section	Overall	800m	600m	400m	200m
Section Times	0:50.74 [3] (0:06.97)	0:43.77 [6] (0:10.53)	0:33.24 [6] (0:10.58)	0:22.66 [6] (0:11.01)	0:11.65 [5] (0:11.65)
Average Speed [km/h]	36.3	68.4	68.2	65.0	61.9
Top Speed [km/h]	62.1	70.1	69.3	66.8	63.6
Avg. Dist. to Rail [m]	2.1	1.3	0.2	1.2	0.7
Avg. Stride Freq. [Hz]	2.1	2.5	2.5	2.4	2.3
Avg. Stride Length [m]	5.0	7.5	7.7	7.6	7.5

68.2



Report Created: Sat 2 November 2024 21:18 GMT+10

Ranking at each section and finish []

No data available at this section -:----

No data available NA



Page 4/8



Horse/Jockey Name	Palawa Kani
Final Rank	4
Fastest Section Time (Section)	0:06.60 (Overall)
Top Speed [km/h] (Section)	72.5 (800m)
Paca State	Finished



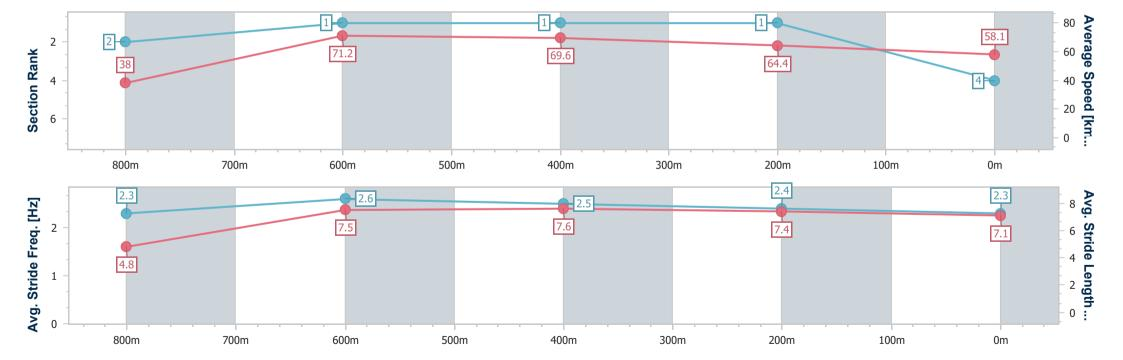
Race 6: TTC Member Ian Sullivan BM70 Handicap - 870m



02 November 2024 - 20:57

Track Rating: Good 4, Weather: Fine, Rail Position: +3m 800m-300m, +5m Remainder

Section	Overall	800m	600m	400m	200m
Section Times	0:50.74 [4] (0:06.60)	0:44.14 [2] (0:10.16)	0:33.98 [1] (0:10.38)	0:23.60 [1] (0:11.20)	0:12.40 [1] (0:12.40)
Average Speed [km/h]	38.0	71.2	69.6	64.4	58.1
Top Speed [km/h]	65.9	72.5	71.7	67.5	62.0
Avg. Dist. to Rail [m]	3.6	1.7	0.7	0.8	0.9
Avg. Stride Freq. [Hz]	2.3	2.6	2.5	2.4	2.3
Avg. Stride Length [m]	4.8	7.5	7.6	7.4	7.1



Report Created: Sat 2 November 2024 21:18 GMT+10

[] Ranking at each section and finish

-:--- No data available at this section

NA No data available



Page 5/8



Horse/Jockey Name	Nicci De Rosa
Final Rank	5
Fastest Section Time (Section)	0:06.68 (Overall)
Top Speed [km/h] (Section)	69.1 (800m)
Race State	Finished



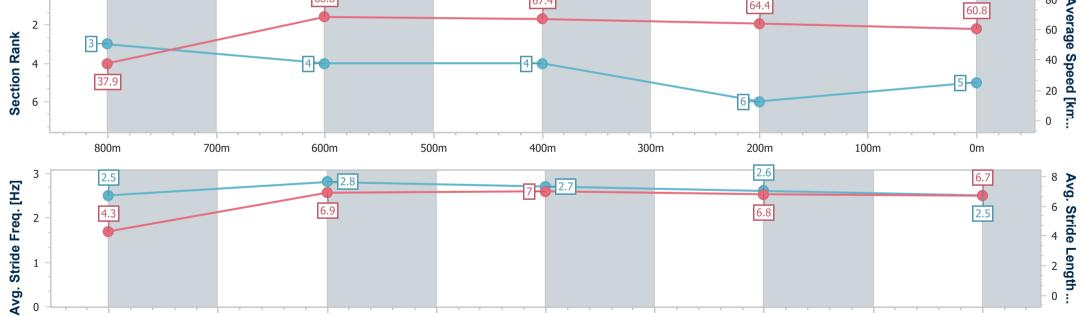
Race 6: TTC Member Ian Sullivan BM70 Handicap - 870m



02 November 2024 - 20:57

Track Rating: Good 4, Weather: Fine, Rail Position: +3m 800m-300m, +5m Remainder

Section	Overall	800m	600m	400m	200m				
Section Times	0:51.05 [5] (0:06.68)	0:44.37 [3] (0:10.52)	0:33.85 [4] (0:10.79)	0:23.06 [4] (0:11.21)	0:11.85 [6] (0:11.85)				
Average Speed [km/h]	37.9	68.8	67.4	64.4	60.8				
Top Speed [km/h]	65.5	69.1	68.8	65.9	63.3				
Avg. Dist. to Rail [m]	4.0	3.5	1.7	2.0	3.1				
Avg. Stride Freq. [Hz]	2.5	2.8	2.7	2.6	2.5				
Avg. Stride Length [m]	4.3	6.9	7.0	6.8	6.7				



400m

300m

200m

500m

600m

Report Created: Sat 2 November 2024 21:18 GMT+10

700m

[] Ranking at each section and finish

-:--- No data available at this section

800m

NA No data available



0m

Page 6/8

100m



# Horse/Jockey Name I Am Fearless Final Rank 6 Fastest Section Time (Section) 0:06.58 (Overall) Top Speed [km/h] (Section) 71.0 (800m) Race State Finished



### Toowoomba QLD Professional

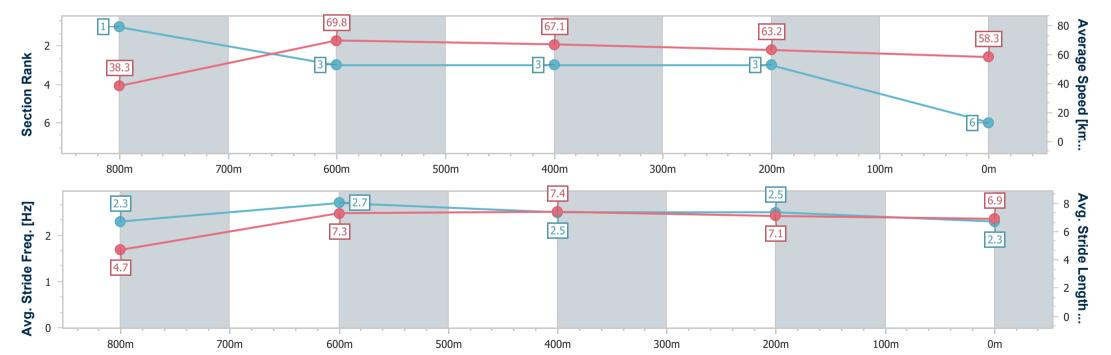
Race 6: TTC Member Ian Sullivan BM70 Handicap - 870m



02 November 2024 - 20:57

Track Rating: Good 4, Weather: Fine, Rail Position: +3m 800m-300m, +5m Remainder

Section	Overall	800m	600m	400m	200m
Section Times	0:51.37 [6] (0:06.58)	0:44.79 [1] (0:10.35)	0:34.44 [3] (0:10.75)	0:23.69 [3] (0:11.36)	0:12.33 [3] (0:12.33)
Average Speed [km/h]	38.3	69.8	67.1	63.2	58.3
Top Speed [km/h]	65.0	71.0	69.8	65.0	61.2
Avg. Dist. to Rail [m]	4.1	0.7	0.6	0.6	0.8
Avg. Stride Freq. [Hz]	2.3	2.7	2.5	2.5	2.3
Avg. Stride Length [m]	4.7	7.3	7.4	7.1	6.9



Report Created: Sat 2 November 2024 21:18 GMT+10

[] Ranking at each section and finish

-:--- No data available at this section

NA No data available



Page 7/8



Horse/Jockey Name	Waterworld
Final Rank	7
Fastest Section Time (Section)	0:07.15 (Overall)
Top Speed [km/h] (Section)	71.6 (800m)
Pace State	Finished



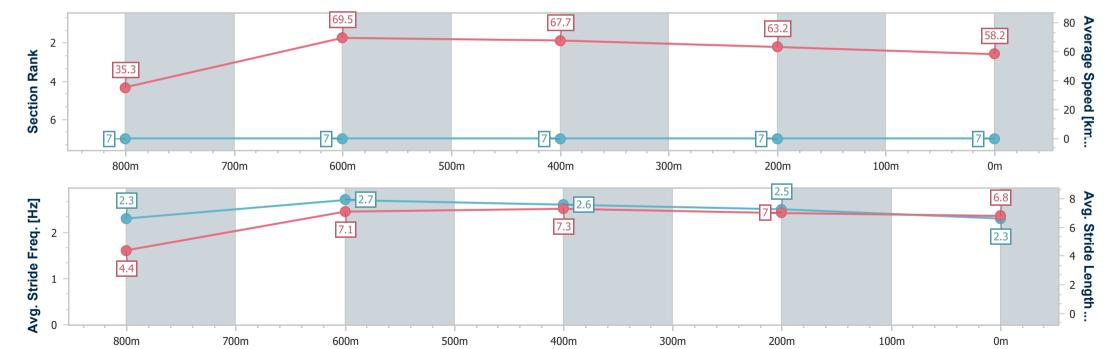
Race 6: TTC Member Ian Sullivan BM70 Handicap - 870m



02 November 2024 - 20:57

Track Rating: Good 4, Weather: Fine, Rail Position: +3m 800m-300m, +5m Remainder

Se	ection	Overall	800m	600m	400m	200m
Section	on Times	0:52.06 [7] (0:07.15)	0:44.91 [7] (0:10.47)	0:34.44 [7] (0:10.70)	0:23.74 [7] (0:11.34)	0:12.40 [7] (0:12.40)
Average \$	Speed [km/h]	35.3	69.5	67.7	63.2	58.2
Top Sp	eed [km/h]	63.4	71.6	70.8	65.6	61.4
Avg. Dis	t. to Rail [m]	4.4	3.7	1.5	0.6	0.7
Avg. Stric	de Freq. [Hz]	2.3	2.7	2.6	2.5	2.3
Avg. Strid	de Length [m]	4.4	7.1	7.3	7.0	6.8



Report Created: Sat 2 November 2024 21:18 GMT+10

[] Ranking at each section and finish

-:--- No data available at this section

NA No data available



Page 8/8