

Aquis Park Gold Coast Poly QLD Professional

Race 6: TOTAL TOOLS BURLEIGH WATERS BM55 Handicap - 1050m

05 November 2024 - 16:32



Track Rating: Synthetic, Weather: Fine, Rail Position: True

Secti Field		s				Overall 1:00.89 (0:04.95)	1000m 0:55.94 (0:10.69)	800m 0:45.25 (0:10.59)	600m 0:34.66 (0:11.11)	400m 0:23.55 (0:11.30)	200m 0:12.25 (0:12.25)		Last 600m 0:34.66	
Rank	TAI	3 Horse/Jockey	Barrier	Top Speed [km/h]	Fastest Section							Margin		Distance Travelled [m]
1	1	I AM VOODOO	12	69.3	0:04.95	1:00.89 [1]	0:55.94 [1]	0:44.99 [4]	0:34.35 [5]	0:23.53 [2]	0:12.25 [1]	1:00.89	0:34.35	
		Sariah Champkin		1000m	Overall	(0:04.95)	(0:10.95)	(0:10.64)	(0:10.82)	(0:11.28)	(0:12.25)			
2	3	HIDDEN MELODY	4	70.3	0:04.99	1:00.92 [2]	0:55.93 [4]	0:45.21 [2]	0:34.59 [2]	0:23.58 [1]	0:12.10 [2]	0.2L	0:34.59	-2
		Jace McMurray		1000m	Overall	(0:04.99)	(0:10.72)	(0:10.62)	(0:11.01)	(0:11.48)	(0:12.10)			
3	9	ROCK MELODY	6	71.0	0:04.98	1:01.30 [3]	0:56.32 [2]	0:45.66 [1]	0:35.07 [1]	0:23.87 [3]	0:12.23 [3]	2.2L	0:35.07	-2
		Rikki Jamieson		800m	Overall	(0:04.98)	(0:10.66)	(0:10.59)	(0:11.20)	(0:11.64)	(0:12.23)			
4	2	GHOST HUNTER	5	69.9	0:05.01	1:01.53 [4]	0:56.52 [5]	0:45.71 [3]	0:35.01 [4]	0:23.97 [4]	0:12.27 [4]	3.5L	0:35.01	-1
		Courtney Bellamy		1000m	Overall	(0:05.01)	(0:10.81)	(0:10.70)	(0:11.04)	(0:11.70)	(0:12.27)			
5	7	ORSETTO	8	69.1	0:04.99	1:01.74 [5]	0:56.75 [3]	0:45.40 [6]	0:34.63 [6]	0:23.68 [6]	0:12.24 [6]	4.8L	0:34.63	+1
		Michael Cahill		800m	Overall	(0:04.99)	(0:11.35)	(0:10.77)	(0:10.95)	(0:11.44)	(0:12.24)			
6	12	THE BELL JAR	2	69.8	0:05.02	1:02.20 [6]	0:57.18 [6]	0:46.29 [5]	0:35.68 [3]	0:24.52 [5]	0:12.72 [5]	7.3L	0:35.68	-8
		Amy Graham		1000m	Overall	(0:05.02)	(0:10.89)	(0:10.61)	(0:11.16)	(0:11.80)	(0:12.72)			

Scratched: Grandeur Rose (#11), King's Gold (#4), Dominance (#6), Archers Reign (#5), Albion Square (#10), Tapis Magique (#8)

Report Created: Tue 5 November 2024 16:51 GMT (Note: Timing is based on position data)

- [] Ranking at each section and finish
- -:--- No data available at this section

NA No data available

SCN Saddle cloth number DNF Did not finish

DNT Did not track



Page 1/7

I Am Voodoo
1
0:04.95 (Overall)
69.3 (1000m)
Finished

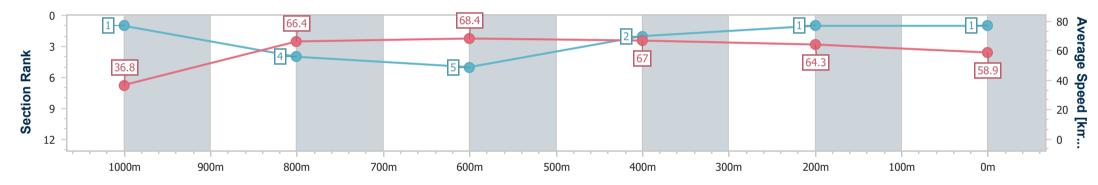
Aquis Park Gold Coast Poly QLD Professional

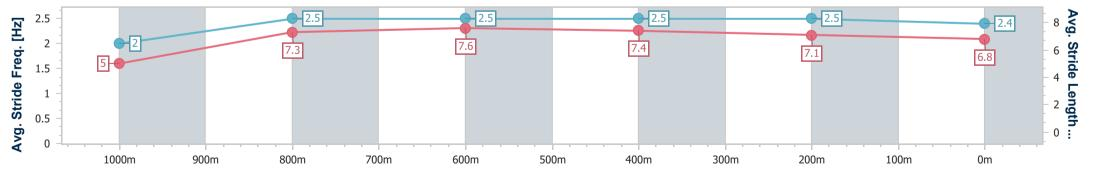
Race 6: TOTAL TOOLS BURLEIGH WATERS BM55 Handicap - AQUIS PARK 1050m



05 November 2024 - 16:32 Track Rating: Synthetic, Weather: Fine, Rail Position: True

Section	Overall	1000m	800m	600m	400m	200m			
Section Times	1:00.89 [1] (0:04.95)	0:55.94 [1] (0:10.95)	0:44.99 [4] (0:10.64)	0:34.35 [5] (0:10.82)	0:23.53 [2] (0:11.28)	0:12.25 [1] (0:12.25)			
Average Speed [km/h]	36.8	66.4	68.4	67.0	64.3	58.9			
Top Speed [km/h]	57.3	69.3	68.9	68.7	65.4	63.9			,
Avg. Dist. to Rail [m]	6.2	4.2	2.0	2.0	3.9	4.6			
Avg. Stride Freq. [Hz]	2.0	2.5	2.5	2.5	2.5	2.4			
Avg. Stride Length [m]	5.0	7.3	7.6	7.4	7.1	6.8			





Report Created: Tue 5 November 2024 16:51 GMT+10

[] Ranking at each section and finish

No data available at this section -0----

No data available NA



Page 2/7

E

Т

Hidden Melody
2
0:04.99 (Overall)
70.3 (1000m)
Finished

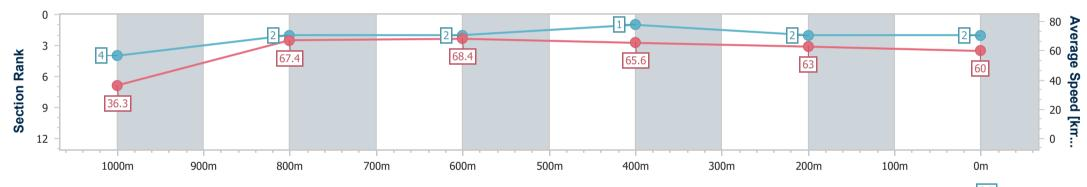
Aquis Park Gold Coast Poly QLD Professional

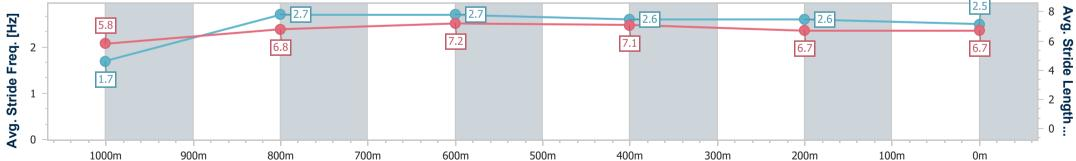
Race 6: TOTAL TOOLS BURLEIGH WATERS BM55 Handicap - AQUIS PARK 1050m

05 November 2024 - 16:32

Track Rating: Synthetic, Weather: Fine, Rail Position: True

Section	Overall	1000m	800m	600m	400m	200m					
Section Times	1:00.92 [2] (0:04.99)	0:55.93 [4] (0:10.72)	0:45.21 [2] (0:10.62)	0:34.59 [2] (0:11.01)	0:23.58 [1] (0:11.48)	0:12.10 [2] (0:12.10)					
Average Speed [km/h]	36.3	67.4	68.4	65.6	63.0	60.0					
Top Speed [km/h]	58.1	70.3	69.3	67.1	63.7	61.5					
Avg. Dist. to Rail [m]	2.3	1.8	1.3	0.9	2.8	4.5					
Avg. Stride Freq. [Hz]	1.7	2.7	2.7	2.6	2.6	2.5					
Avg. Stride Length [m]	5.8	6.8	7.2	7.1	6.7	6.7					





Report Created: Tue 5 November 2024 16:51 GMT+10

[] Ranking at each section and finish

No data available at this section -0----

No data available NA



Page 3/7

Horse/Jockey Name	Rock Melody
Final Rank	3
Fastest Section Time (Section)	0:04.98 (Overall)
Top Speed [km/h] (Section)	71.0 (800m)
Race State	Finished

Aquis Park Gold Coast Poly QLD Professional

Race 6: TOTAL TOOLS BURLEIGH WATERS BM55 Handicap - AQUIS PARK 1050m

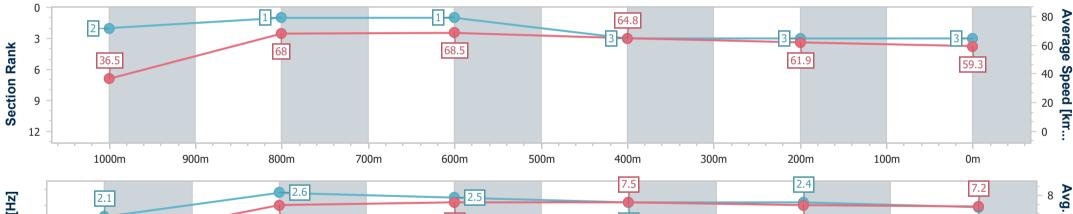
data processed by

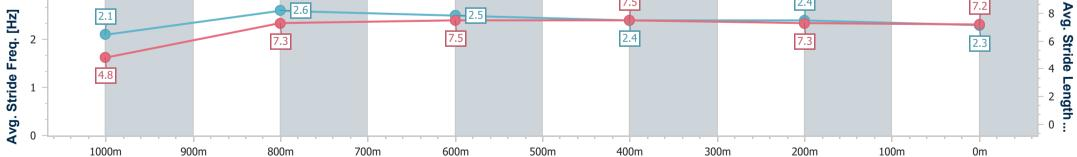
Page 4/7

TRIPLESDATA

05 November 2024 - 16:32 Track Rating: Synthetic, Weather: Fine, Rail Position: True

Section	Overall	1000m	800m	600m	400m	200m
Section Times	1:01.30 [3] (0:04.98)	0:56.32 [2] (0:10.66)	0:45.66 [1] (0:10.59)	0:35.07 [1] (0:11.20)	0:23.87 [3] (0:11.64)	0:12.23 [3] (0:12.23)
Average Speed [km/h]	36.5	68.0	68.5	64.8	61.9	59.3
Top Speed [km/h]	58.4	70.4	71.0	66.5	64.1	62.4
Avg. Dist. to Rail [m]	4.0	2.6	1.6	1.4	2.6	3.5
Avg. Stride Freq. [Hz]	2.1	2.6	2.5	2.4	2.4	2.3
Avg. Stride Length [m]	4.8	7.3	7.5	7.5	7.3	7.2





Report Created: Tue 5 November 2024 16:51 GMT+10

[] Ranking at each section and finish

No data available at this section -0----

No data available NA

Horse/Jockey Name	Ghost Hunter
Final Rank	4
Fastest Section Time (Section)	0:05.01 (Overall)
Top Speed [km/h] (Section)	69.9 (1000m)
Race State	Finished

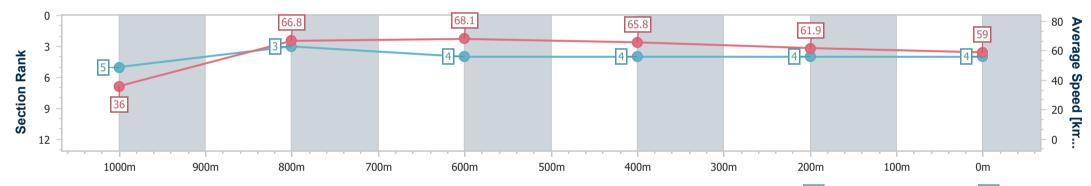


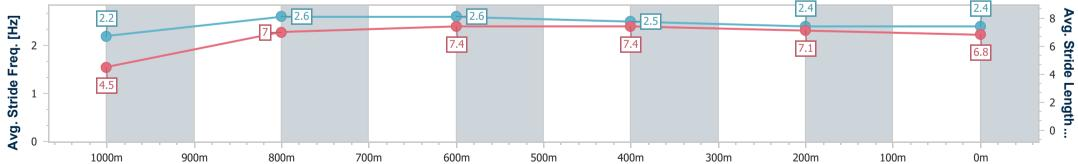
Race 6: TOTAL TOOLS BURLEIGH WATERS BM55 Handicap - AQUIS PARK 1050m

05 November 2024 - 16:32

Track Rating: Synthetic, Weather: Fine, Rail Position: True

Section	Overall	1000m	800m	600m	400m	200m				
Section Times	1:01.53 [4] (0:05.01)	0:56.52 [5] (0:10.81)	0:45.71 [3] (0:10.70)	0:35.01 [4] (0:11.04)	0:23.97 [4] (0:11.70)	0:12.27 [4] (0:12.27)				
Average Speed [km/h]	36.0	66.8	68.1	65.8	61.9	59.0				
Top Speed [km/h]	56.9	69.9	69.4	68.1	63.1	62.0				
Avg. Dist. to Rail [m]	3.3	1.9	2.1	1.7	3.1	4.6				
Avg. Stride Freq. [Hz]	2.2	2.6	2.6	2.5	2.4	2.4				
Avg. Stride Length [m]	4.5	7.0	7.4	7.4	7.1	6.8				





Report Created: Tue 5 November 2024 16:51 GMT+10

[] Ranking at each section and finish

No data available at this section -0----

No data available NA



Page 5/7

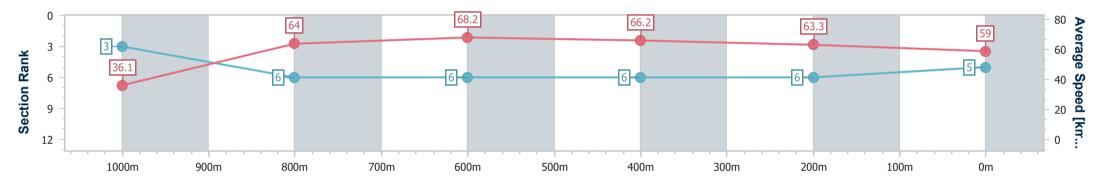
Horse/Jockey Name	Orsetto
Final Rank	5
Fastest Section Time (Section)	0:04.99 (Overall)
Top Speed [km/h] (Section)	69.1 (800m)
Race State	Finished

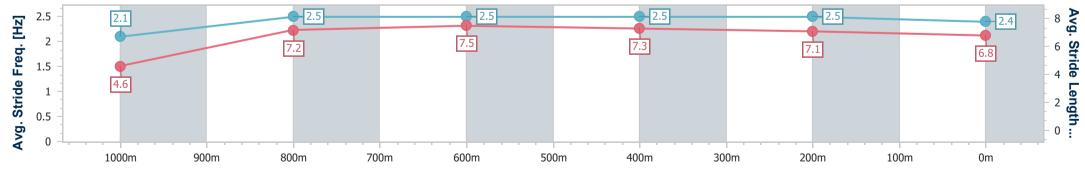


Race 6: TOTAL TOOLS BURLEIGH WATERS BM55 Handicap - AQUIS PARK 1050m

05 November 2024 - 16:32 Track Rating: Synthetic, Weather: Fine, Rail Position: True

Section	Overall	1000m	800m	600m	400m	200m				
Section Times	1:01.74 [5] (0:04.99)	0:56.75 [3] (0:11.35)	0:45.40 [6] (0:10.77)	0:34.63 [6] (0:10.95)	0:23.68 [6] (0:11.44)	0:12.24 [6] (0:12.24)				
Average Speed [km/h]	36.1	64.0	68.2	66.2	63.3	59.0				
Top Speed [km/h]	54.5	68.5	69.1	68.0	65.2	62.2				
Avg. Dist. to Rail [m]	5.2	4.6	3.3	1.2	4.5	7.4				
Avg. Stride Freq. [Hz]	2.1	2.5	2.5	2.5	2.5	2.4				
Avg. Stride Length [m]	4.6	7.2	7.5	7.3	7.1	6.8				





Report Created: Tue 5 November 2024 16:51 GMT+10

[] Ranking at each section and finish

No data available at this section -0----

No data available NA



Page 6/7

Horse/Jockey Name	The Bell Jar
Final Rank	6
Fastest Section Time (Section)	0:05.02 (Overall)
Top Speed [km/h] (Section)	69.8 (1000m)
Race State	Finished

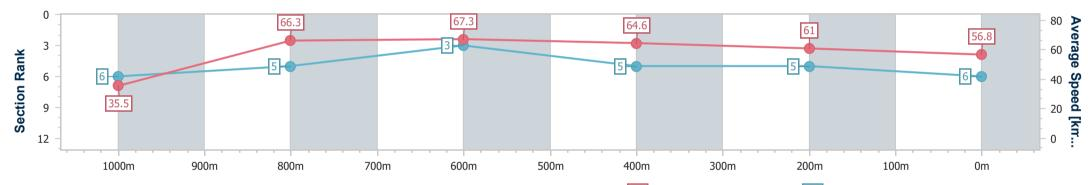
Aquis Park Gold Coast Poly QLD Professional

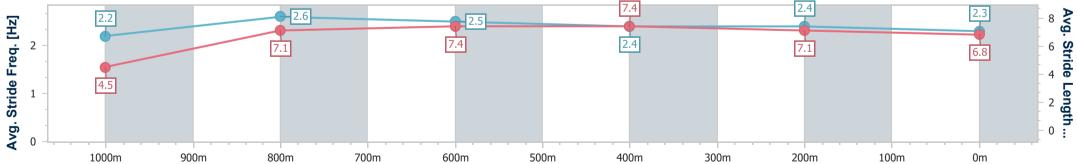
Race 6: TOTAL TOOLS BURLEIGH WATERS BM55 Handicap - AQUIS PARK 1050m

05 November 2024 - 16:32

Track Rating: Synthetic, Weather: Fine, Rail Position: True

Section	Overall	1000m	800m	600m	400m	200m			
Section Times	1:02.20 [6] (0:05.02)	0:57.18 [6] (0:10.89)	0:46.29 [5] (0:10.61)	0:35.68 [3] (0:11.16)	0:24.52 [5] (0:11.80)	0:12.72 [5] (0:12.72)			
Average Speed [km/h]	35.5	66.3	67.3	64.6	61.0	56.8			
Top Speed [km/h]	55.9	69.8	69.3	66.6	62.9	59.9			
Avg. Dist. to Rail [m]	0.4	0.3	0.6	0.4	1.2	2.5			
Avg. Stride Freq. [Hz]	2.2	2.6	2.5	2.4	2.4	2.3			
Avg. Stride Length [m]	4.5	7.1	7.4	7.4	7.1	6.8			





Report Created: Tue 5 November 2024 16:51 GMT+10

[] Ranking at each section and finish

No data available at this section -0----

No data available NA



Page 7/7