

Race 1: DrinkWise Maiden Plate - 1000m

05 November 2024 - 11:34



Track Rating: Good 4, Weather: Fine, Rail Position: +8m Entire

Section Field		3				Overall 0:56.79 (0:13.33)	800m 0:43.46 (0:10.71)	600m 0:32.75 (0:10.77)	400m 0:21.98 (0:10.72)	200m 0:11.26 (0:11.26)		Last 600m 0:32.75	
Rank	TAB	B Horse/Jockey	Barrier	Top Speed [km/h]	Fastest Section						Margin		Distance Travelled [m]
1	7	DISMANTLE	2	68.2	0:10.71	0:56.79 [1]	0:43.46 [1]	0:32.71 [2]	0:21.97 [2]	0:11.26 [1]	0:56.79	0:32.71	
		Angela Jones		800m	400m	(0:13.33)	(0:10.75)	(0:10.74)	(0:10.71)	(0:11.26)			
2	3	SER JOH	7	69.6	0:10.57	0:56.80 [2]	0:43.16 [5]	0:32.55 [5]	0:21.69 [5]	0:11.12 [3]	0.05L	0:32.55	+4
		Noel Callow		Overall	400m	(0:13.64)	(0:10.61)	(0:10.86)	(0:10.57)	(0:11.12)			
3	11	NOVEMBER SUN	1	68.0	0:10.67	0:57.12 [3]	0:43.66 [4]	0:32.89 [4]	0:22.22 [4]	0:11.47 [2]	1.95L	0:32.89	-6
		Andrew Mallyon		600m	600m	(0:13.46)	(0:10.77)	(0:10.67)	(0:10.75)	(0:11.47)			
4	9	ESPRIT DU JOUR	4	68.2	0:10.68	0:57.29 [4]	0:43.64 [6]	0:32.73 [6]	0:22.04 [6]	0:11.36 [5]	2.92L	0:32.73	+3
		Bailey Wheeler		400m	400m	(0:13.65)	(0:10.91)	(0:10.69)	(0:10.68)	(0:11.36)			
5	4	SOBUTE	8	69.1	0:10.64	0:57.30 [5]	0:43.36 [7]	0:32.67 [7]	0:22.03 [7]	0:11.36 [6]	3.01L	0:32.67	+0
		Cejay Graham		600m	600m	(0:13.94)	(0:10.69)	(0:10.64)	(0:10.67)	(0:11.36)			
6	2	RUSTIC TZAR	6	69.2	0:10.71	0:57.47 [6]	0:44.09 [3]	0:33.38 [3]	0:22.58 [3]	0:11.67 [4]	3.97L	0:33.38	+8
		Justin Stanley		Overall	800m	(0:13.38)	(0:10.71)	(0:10.80)	(0:10.91)	(0:11.67)			
7	10	HONKYTONK HUSTLE	3	68.6	0:10.67	0:58.49 [7]	0:45.12 [2]	0:34.45 [1]	0:23.68 [1]	0:12.38 [7]	9.98L	0:34.45	+3
		Samantha Collett		600m	800m	(0:13.37)	(0:10.67)	(0:10.77)	(0:11.30)	(0:12.38)			

Scratched: Brazen Act (#5), Mercian (#1), Iced Chocolate (#6), Rebellious Spirit (#12), Dominant Darcy (#8)

Report Created: Tue 5 November 2024 11:57 GMT (Note: Timing is based on position data)

[] Ranking at each section and finish No data available at this section No data available

NA

SCN Saddle cloth number DNF Did not finish DNT Did not track

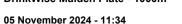




Horse/Jockey Name	Dismantle
Final Rank	1
Fastest Section Time (Section)	0:10.71 (400m)
Top Speed [km/h] (Section)	68.2 (800m)
Race State	Finished



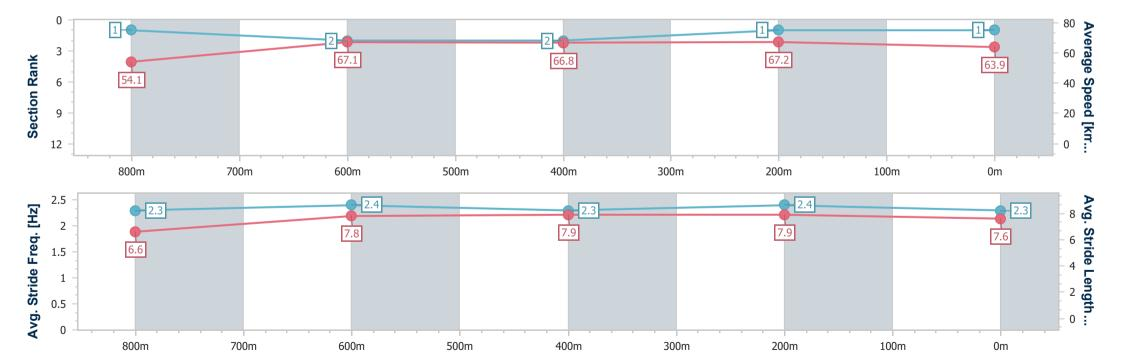
Race 1: DrinkWise Maiden Plate - 1000m





Track Rating: Good 4, Weather: Fine, Rail Position: +8m Entire

Section	Overall	800m	600m	400m	200m
Section Times	0:56.79 [1] (0:13.33)	0:43.46 [1] (0:10.75)	0:32.71 [2] (0:10.74)	0:21.97 [2] (0:10.71)	0:11.26 [1] (0:11.26)
Average Speed [km/h]	54.1	67.1	66.8	67.2	63.9
Top Speed [km/h]	67.9	68.2	68.0	68.0	66.1
Avg. Dist. to Rail [m]	1.4	0.4	0.7	0.7	0.7
Avg. Stride Freq. [Hz]	2.3	2.4	2.3	2.4	2.3
Avg. Stride Length [m]	6.6	7.8	7.9	7.9	7.6



Report Created: Tue 5 November 2024 11:57 GMT+10

[] Ranking at each section and finish

-:--- No data available at this section

NA No data available



Page 2/8



# Horse/Jockey Name Final Rank Fastest Section Time (Section) Top Speed [km/h] (Section) Race State Ser Joh 0:10.57 (400m) 69.6 (Overall) Finished



### Eagle Farm QLD Professional

Race 1: DrinkWise Maiden Plate - 1000m



Track Rating: Good 4, Weather: Fine, Rail Position: +8m Entire



								,	,		
Section	Overall	800m	600m	400m	200m						
Section Times	0:56.80 [2] (0:13.64)	0:43.16 [5] (0:10.61)	0:32.55 [5] (0:10.86)	0:21.69 [5] (0:10.57)	0:11.12 [3] (0:11.12)						
verage Speed [km/h]	53.1	68.1	67.1	68.3	64.7						
Top Speed [km/h]	69.6	69.4	67.9	69.1	68.0						
vg. Dist. to Rail [m]	1.9	1.2	2.5	4.7	3.8						
vg. Stride Freq. [Hz]	2.3	2.3	2.3	2.4	2.4						
/g. Stride Length [m]	6.5	8.2	8.2	7.9	7.6						
3 - 53.1 6 - 9 - 12 -			5			5		68.3		64.7	- 80 A S S S S S S S S S S S S S S S S S S
800m	70	00m	600m	50	00m	400m	300m	200m	100m	0m	
2.5 - 2.3 1.5 - 6.5 1 - 0.5 - 0			8.2			8.2		7.9		7.6	8 Stride Length
0		'00m	600m		00m	400m	300m	200m	100m	0m	

Report Created: Tue 5 November 2024 11:57 GMT+10

[] Ranking at each section and finish

-:--- No data available at this section

NA No data available





Horse/Jockey Name	November Sun
Final Rank	3
Fastest Section Time (Section)	0:10.67 (600m)
Top Speed [km/h] (Section)	68.0 (600m)
Race State	Finished



Race 1: DrinkWise Maiden Plate - 1000m



BRISBANE RACING CLUB Track Rating: Good 4, Weather: Fine, Rail Position: +8m Entire

05 November 2024 - 11:34

Section	Overall	800m	600m	400m	200m							
Section Times	0:57.12 [3] (0:13.46)	0:43.66 [4] (0:10.77)	0:32.89 [4] (0:10.67)	0:22.22 [4] (0:10.75)	0:11.47 [2] (0:11.47)							
Average Speed [km/h]	53.4	66.3	66.2	67.0	62.8							
Top Speed [km/h]	67.3	67.2	68.0	67.9	66.2							
Avg. Dist. to Rail [m]	1.7	2.4	2.7	0.4	0.3							
Avg. Stride Freq. [Hz]	2.3	2.2	2.2	2.3	2.4							
Avg. Stride Length [m]	6.5	8.1	8.2	8.1	7.4							
3 - 4 - 53.4 - 5	70	00m	600m	5(	00m	400m	30	0m	2 67 200m	100m	3 Om	80 Average Speed [km:
2.5 - 2.3 2 - 1.5 - 6.5 0.5 - 6.5			8.1			8.2	30		2.3	10011	7.4	Avg. Stride Length
800m	7	'00m	600m	5	00m	400m	3	00m	200m	100m	0m	

Report Created: Tue 5 November 2024 11:57 GMT+10

Ranking at each section and finish []

No data available at this section -:----

No data available NA





Horse/Jockey Name	Esprit Du Jour
Final Rank	4
Fastest Section Time (Section)	0:10.68 (400m)
Top Speed [km/h] (Section)	68.2 (400m)
Race State	Finished



Race 1: DrinkWise Maiden Plate - 1000m



05 November 2024 - 11:34

Track Rating: Good 4, Weather: Fine, Rail Position: +8m Entire



								,	,		
Section	Overall	800m	600m	400m	200m						
Section Times	0:57.29 [4] (0:13.65)	0:43.64 [6] (0:10.91)	0:32.73 [6] (0:10.69)	0:22.04 [6] (0:10.68)	0:11.36 [5] (0:11.36)						
Average Speed [km/h]	52.8	66.5	67.1	67.5	63.5						
Top Speed [km/h]	64.2	66.9	68.1	68.2	68.0						
Avg. Dist. to Rail [m]	1.0	0.8	0.6	1.4	0.8						
Avg. Stride Freq. [Hz]	2.4	2.4	2.4	2.5	2.4						
Avg. Stride Length [m]	6.2	7.6	7.7	7.5	7.3						
0 3 - 52.8 6 - 6 - 6 - 6 - 6 - 6 - 6 - 6 - 6 - 6			66.5			67.1		5		4	80 Average Speed [km
800m  2.5  2.5  1.5  0.5  0.5		00m	600m		00m	400m	300m	200m	100m	0m 2.4 7.3	Avg. Stride Length

400m

300m

Report Created: Tue 5 November 2024 11:57 GMT+10

700m

600m

500m

Ranking at each section and finish []

No data available at this section -:----

800m

No data available NA



0m

100m

200m



Horse/Jockey Name	Sobute
Final Rank	5
Fastest Section Time (Section)	0:10.64 (600m)
Top Speed [km/h] (Section)	69.1 (600m)
Race State	Finished



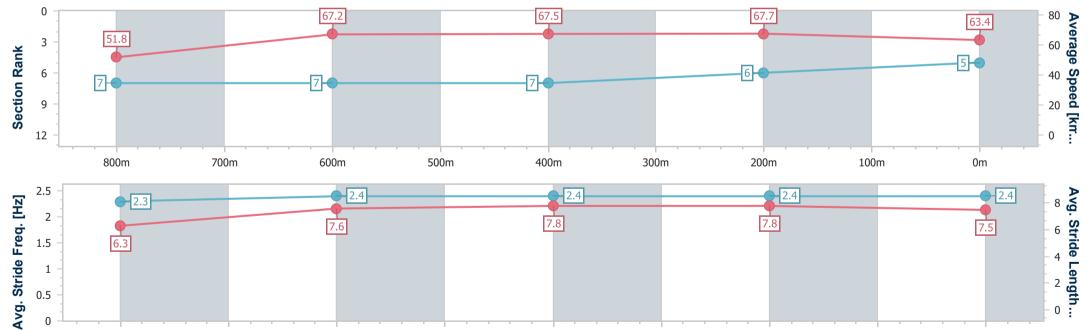
Race 1: DrinkWise Maiden Plate - 1000m



BRISBANE RACING CLUB

Track Rating: Good 4, Weather: Fine, Rail Position: +8m Entire

Section	Overall	800m	600m	400m	200m
Section Times	0:57.30 [5] (0:13.94)	0:43.36 [7] (0:10.69)	0:32.67 [7] (0:10.64)	0:22.03 [7] (0:10.67)	0:11.36 [6] (0:11.36)
Average Speed [km/h]	51.8	67.2	67.5	67.7	63.4
Top Speed [km/h]	69.0	68.8	69.1	68.8	65.4
Avg. Dist. to Rail [m]	2.3	0.3	0.7	3.2	3.2
Avg. Stride Freq. [Hz]	2.3	2.4	2.4	2.4	2.4
Avg. Stride Length [m]	6.3	7.6	7.8	7.8	7.5



400m

300m

200m

500m

Report Created: Tue 5 November 2024 11:57 GMT+10

700m

600m

[] Ranking at each section and finish

-:--- No data available at this section

800m

NA No data available



0m

100m

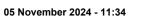


# Horse/Jockey Name Rustic Tzar Final Rank 6 Fastest Section Time (Section) Top Speed [km/h] (Section) Race State Finished



### Eagle Farm QLD Professional

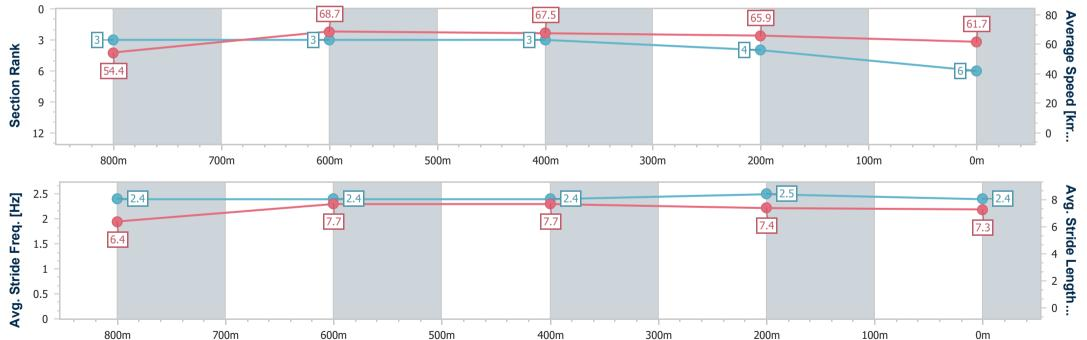
Race 1: DrinkWise Maiden Plate - 1000m



Track Rating: Good 4, Weather: Fine, Rail Position: +8m Entire



Section	Overall	800m	600m	400m	200m
Section Times	0:57.47 [6] (0:13.38)	0:44.09 [3] (0:10.71)	0:33.38 [3] (0:10.80)	0:22.58 [3] (0:10.91)	0:11.67 [4] (0:11.67)
Average Speed [km/h]	54.4	68.7	67.5	65.9	61.7
Top Speed [km/h]	69.2	69.1	67.7	67.0	64.1
Avg. Dist. to Rail [m]	3.6	4.7	2.4	4.2	4.4
Avg. Stride Freq. [Hz]	2.4	2.4	2.4	2.5	2.4
Avg. Stride Length [m]	6.4	7.7	7.7	7.4	7.3



Report Created: Tue 5 November 2024 11:57 GMT+10

[] Ranking at each section and finish

-:--- No data available at this section

NA No data available



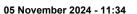
Page 7/8



Horse/Jockey Name	Honkytonk Hustle
Final Rank	7
Fastest Section Time (Section)	0:10.67 (800m)
Top Speed [km/h] (Section)	68.6 (600m)
Race State	Finished



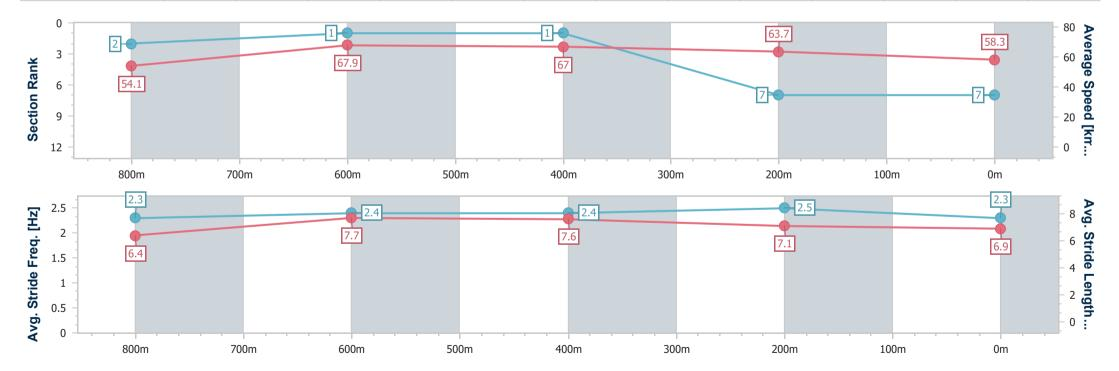
Race 1: DrinkWise Maiden Plate - 1000m



Track Rating: Good 4, Weather: Fine, Rail Position: +8m Entire



Section	Overall	800m	600m	400m	200m
Section Times	0:58.49 [7] (0:13.37)	0:45.12 [2] (0:10.67)	0:34.45 [1] (0:10.77)	0:23.68 [1] (0:11.30)	0:12.38 [7] (0:12.38)
Average Speed [km/h]	54.1	67.9	67.0	63.7	58.3
Top Speed [km/h]	67.5	68.2	68.6	65.7	61.9
Avg. Dist. to Rail [m]	1.6	1.7	0.9	3.4	2.9
Avg. Stride Freq. [Hz]	2.3	2.4	2.4	2.5	2.3
Avg. Stride Length [m]	6.4	7.7	7.6	7.1	6.9



Report Created: Tue 5 November 2024 11:57 GMT+10

[] Ranking at each section and finish

-:--- No data available at this section

NA No data available



Page 8/8