

## Eagle Farm QLD Professional

Race 3: ASCOT GREEN QTIS Three-Years-Old Maiden Plate - 1200m

05 November 2024 - 12:49



## Track Rating: Good 3, Weather: Fine, Rail Position: +8m Entire

Sectio Field		3				Overall 1:10.15 (0:13.57)	1000m 0:56.58 (0:10.94)	800m 0:45.64 (0:11.29)	600m 0:34.35 (0:11.52)	400m 0:22.83 (0:11.16)	200m 0:11.67 (0:11.67)		Last 600m 0:34.35	
Rank	TAB	B Horse/Jockey	Barrier	Top Speed [km/h]	Fastest Section							Margin		Distance Travelled [m]
1	10	ALLY	8	67.6	0:10.88	1:10.15 [1]	0:56.49 [3]	0:45.32 [3]	0:33.98 [3]	0:22.55 [3]	0:11.67 [1]	1:10.15	0:33.98	
		Cejay Graham		Overall	400m	(0:13.66)	(0:11.17)	(0:11.34)	(0:11.43)	(0:10.88)	(0:11.67)			
2	4	CELESTIAL BLAZE	2	66.5	0:10.97	1:10.27 [2]	0:56.63 [2]	0:45.66 [2]	0:34.29 [2]	0:22.85 [2]	0:11.77 [2]	0.69L	0:34.29	-2
		Bailey Wheeler		1000m	1000m	(0:13.64)	(0:10.97)	(0:11.37)	(0:11.44)	(0:11.08)	(0:11.77)			
3	1	BOOMROUX	5	67.5	0:10.89	1:10.32 [3]	0:56.55 [4]	0:45.37 [5]	0:33.95 [6]	0:22.53 [6]	0:11.64 [3]	0.97L	0:33.95	+1
		Martin Harley		400m	400m	(0:13.77)	(0:11.18)	(0:11.42)	(0:11.42)	(0:10.89)	(0:11.64)			
4	14	VALENCIA ROC	6	67.9	0:10.86	1:10.36 [4]	0:55.98 [8]	0:45.12 [7]	0:34.03 [5]	0:22.68 [5]	0:11.63 [5]	1.23L	0:34.03	-8
		Samantha Collett		1000m	1000m	(0:14.38)	(0:10.86)	(0:11.09)	(0:11.35)	(0:11.05)	(0:11.63)			
5	17	KING BOOM	16	67.3	0:10.89	1:10.47 [5]	0:56.24 [7]	0:45.07 [8]	0:33.81 [8]	0:22.55 [7]	0:11.66 [6]	1.89L	0:33.81	-2
		Ryan Maloney		1000m	400m	(0:14.23)	(0:11.17)	(0:11.26)	(0:11.26)	(0:10.89)	(0:11.66)			
6	8	RUM RUMBLE	1	67.0	0:11.05	1:10.76 [6]	0:56.94 [5]	0:45.89 [4]	0:34.57 [4]	0:23.11 [4]	0:11.90 [7]	3.59L	0:34.57	-2
		Noel Callow		1000m	1000m	(0:13.82)	(0:11.05)	(0:11.32)	(0:11.46)	(0:11.21)	(0:11.90)			
7	12	OCEAN ANNA	7	68.5	0:11.00	1:10.80 [7]	0:56.92 [6]	0:45.72 [6]	0:34.24 [7]	0:22.79 [8]	0:11.79 [8]	3.83L	0:34.24	+4
		Jag Guthmann-Chester		400m	400m	(0:13.88)	(0:11.20)	(0:11.48)	(0:11.45)	(0:11.00)	(0:11.79)			
8	5	IMPERIAL RED	9	68.6	0:10.94	1:10.90 [8]	0:57.33 [1]	0:46.39 [1]	0:35.10 [1]	0:23.58 [1]	0:12.18 [4]	4.39L	0:35.10	+4
		Andrew Mallyon		1000m	1000m	(0:13.57)	(0:10.94)	(0:11.29)	(0:11.52)	(0:11.40)	(0:12.18)			

Scratched: Blitzum (#15), Parisienne Piper (#19), Let'sgo Hugo (#7), Esprit Du Jour (#11), November Sun (#16), Rum Runner (#9), Rebellious Spirit (#18), Cantankerous (#3), Shamouti (#13), Brazen Act (#2),

Report Created: Tue 5 November 2024 13:21 GMT (Note: Timing is based on position data)

[] Ranking at each section and finish

-:--- No data available at this section

NA No data available

SCN Saddle cloth number

**DNF** Did not finish

**DNT** Did not track



Page 1/9

Horse/Jockey Name	Ally
Final Rank	1
Fastest Section Time (Section)	0:10.88 (400m)
Top Speed [km/h] (Section)	67.6 (Overall)
Race State	Finished

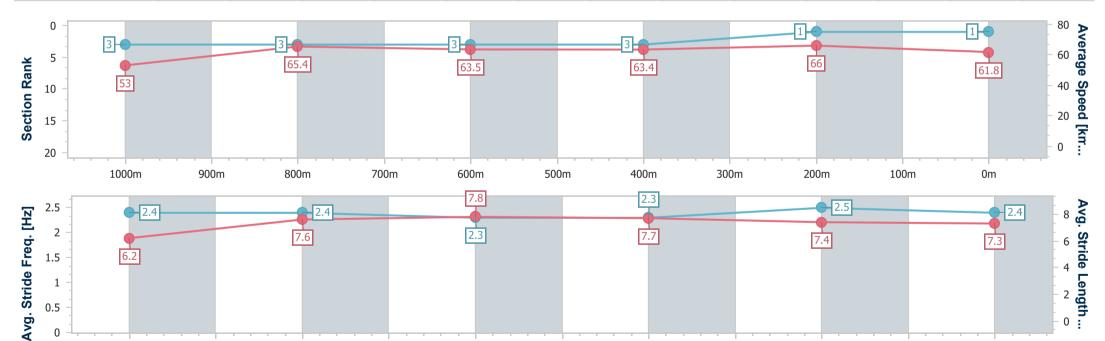




Track Rating: Good 3, Weather: Fine, Rail Position: +8m Entire

05 November 2024 - 12:49

Section	Overall	1000m	800m	600m	400m	200m				
Section Times	1:10.15 [1] (0:13.66)	0:56.49 [3] (0:11.17)	0:45.32 [3] (0:11.34)	0:33.98 [3] (0:11.43)	0:22.55 [3] (0:10.88)	0:11.67 [1] (0:11.67)				
Average Speed [km/h]	53.0	65.4	63.5	63.4	66.0	61.8				
Top Speed [km/h]	67.6	67.0	64.7	65.4	67.5	65.3				
Avg. Dist. to Rail [m]	5.0	2.4	0.8	1.1	2.8	2.0				
Avg. Stride Freq. [Hz]	2.4	2.4	2.3	2.3	2.5	2.4				
Avg. Stride Length [m]	6.2	7.6	7.8	7.7	7.4	7.3				



500m

400m

300m

200m

Report Created: Tue 5 November 2024 13:21 GMT+10

900m

800m

700m

600m

[] Ranking at each section and finish

-:--- No data available at this section

1000m

NA No data available



0m

Page 2/9

100m

Horse/Jockey Name	Celestial Blaze
Final Rank	2
Fastest Section Time (Section)	0:10.97 (1000m)
Fop Speed [km/h] (Section)	66.5 (1000m)
Race State	Finished





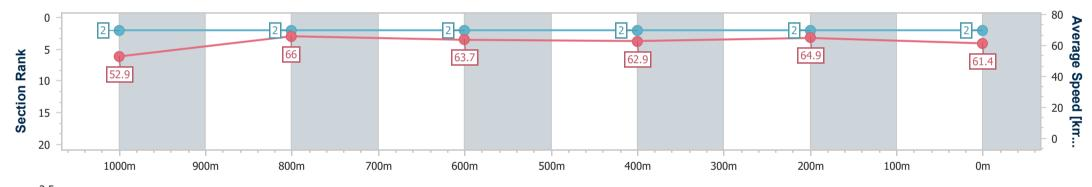
Page 3/9

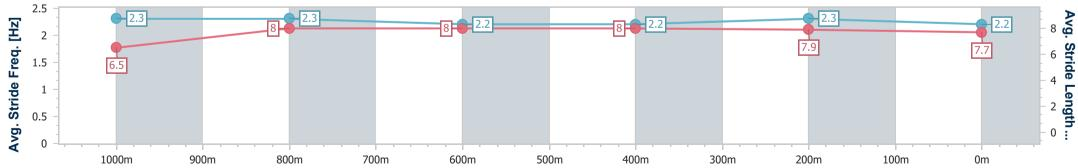
TRIPLESDATA

05 November 2024 - 12:49 Track Rating: Good 3, Weather: Fine, Rail Position: +8m Entire

data processed by

Section	Overall	1000m	800m	600m	400m	200m			
Section Times	1:10.27 [2] (0:13.64)	0:56.63 [2] (0:10.97)	0:45.66 [2] (0:11.37)	0:34.29 [2] (0:11.44)	0:22.85 [2] (0:11.08)	0:11.77 [2] (0:11.77)			
Average Speed [km/h]	52.9	66.0	63.7	62.9	64.9	61.4			
Top Speed [km/h]	65.2	66.5	65.5	64.8	66.3	64.2			
Avg. Dist. to Rail [m]	2.0	1.0	0.9	0.7	1.2	0.7			
Avg. Stride Freq. [Hz]	2.3	2.3	2.2	2.2	2.3	2.2			
Avg. Stride Length [m]	6.5	8.0	8.0	8.0	7.9	7.7			





Report Created: Tue 5 November 2024 13:21 GMT+10

[] Ranking at each section and finish

-:--- No data available at this section

NA No data available

Horse/Jockey Name	Boomroux
Final Rank	3
Fastest Section Time (Section)	0:10.89 (400m)
Top Speed [km/h] (Section)	67.5 (400m)
Race State	Finished

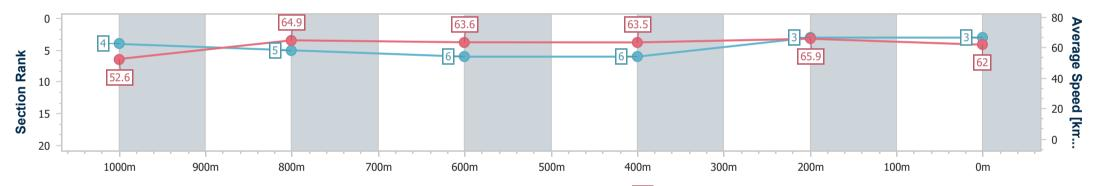


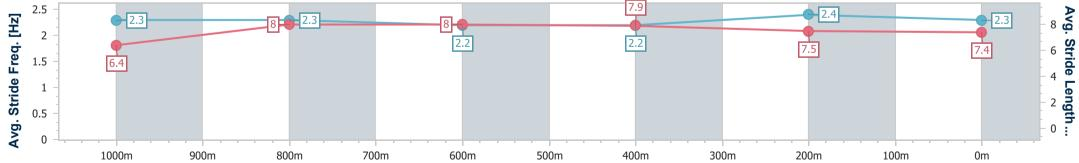


Track Rating: Good 3, Weather: Fine, Rail Position: +8m Entire

05 November 2024 - 12:49

Section	Overall	1000m	800m	600m	400m	200m				
Section Times	1:10.32 [3] (0:13.77)	0:56.55 [4] (0:11.18)	0:45.37 [5] (0:11.42)	0:33.95 [6] (0:11.42)	0:22.53 [6] (0:10.89)	0:11.64 [3] (0:11.64)				
Average Speed [km/h]	52.6	64.9	63.6	63.5	65.9	62.0				
Top Speed [km/h]	65.4	66.6	64.6	66.6	67.5	65.4				
Avg. Dist. to Rail [m]	2.7	2.3	1.5	1.6	5.6	4.4				
Avg. Stride Freq. [Hz]	2.3	2.3	2.2	2.2	2.4	2.3				
Avg. Stride Length [m]	6.4	8.0	8.0	7.9	7.5	7.4				





Report Created: Tue 5 November 2024 13:21 GMT+10

[] Ranking at each section and finish

-:--- No data available at this section

NA No data available



Page 4/9

Horse/Jockey Name	Valencia Roc
Final Rank	4
Fastest Section Time (Section)	0:10.86 (1000m)
Top Speed [km/h] (Section)	67.9 (1000m)
Race State	Finished

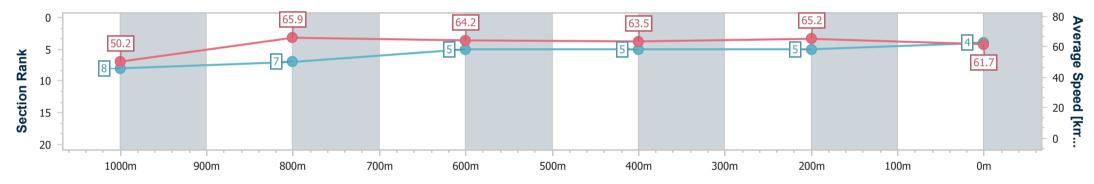


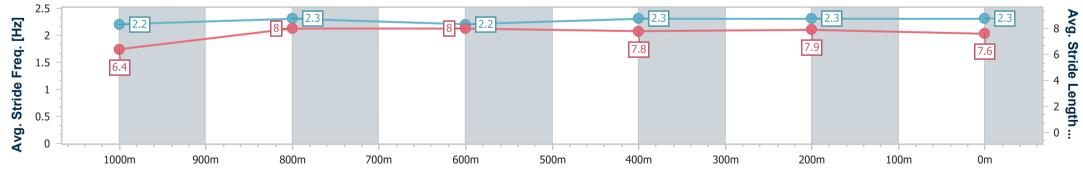


Track Rating: Good 3, Weather: Fine, Rail Position: +8m Entire

05 November 2024 - 12:49

Section	Overall	1000m	800m	600m	400m	200m				
Section Times	1:10.36 [4] (0:14.38)	0:55.98 [8] (0:10.86)	0:45.12 [7] (0:11.09)	0:34.03 [5] (0:11.35)	0:22.68 [5] (0:11.05)	0:11.63 [5] (0:11.63)				
Average Speed [km/h]	50.2	65.9	64.2	63.5	65.2	61.7				
Top Speed [km/h]	66.1	67.9	65.6	65.0	66.5	63.7				
Avg. Dist. to Rail [m]	3.4	1.6	1.9	1.0	2.3	0.7				
Avg. Stride Freq. [Hz]	2.2	2.3	2.2	2.3	2.3	2.3				
Avg. Stride Length [m]	6.4	8.0	8.0	7.8	7.9	7.6				





Report Created: Tue 5 November 2024 13:21 GMT+10

[] Ranking at each section and finish

-:--- No data available at this section

NA No data available



Page 5/9

Horse/Jockey Name	King Boom
Final Rank	5
Fastest Section Time (Section)	0:10.89 (400m)
Top Speed [km/h] (Section)	67.3 (1000m)
Race State	Finished

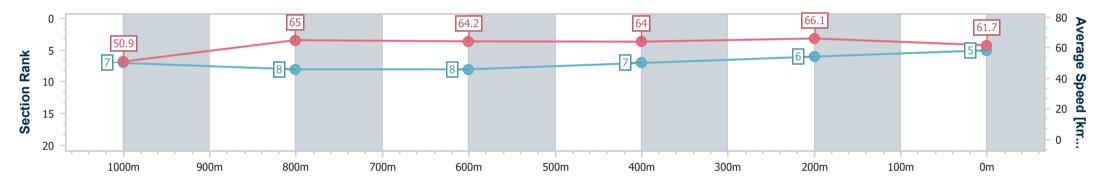


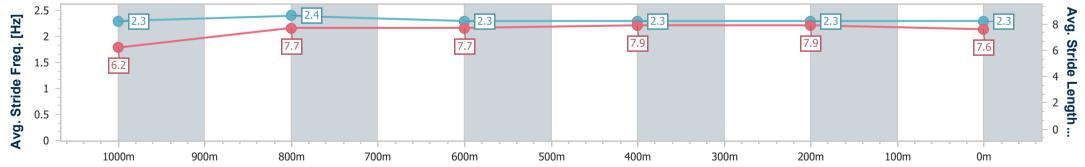


Track Rating: Good 3, Weather: Fine, Rail Position: +8m Entire

05 November 2024 - 12:49

Section	Overall	1000m	800m	600m	400m	200m				
Section Times	1:10.47 [5] (0:14.23)	0:56.24 [7] (0:11.17)	0:45.07 [8] (0:11.26)	0:33.81 [8] (0:11.26)	0:22.55 [7] (0:10.89)	0:11.66 [6] (0:11.66)				
Average Speed [km/h]	50.9	65.0	64.2	64.0	66.1	61.7				
Top Speed [km/h]	64.3	67.3	67.2	66.6	67.1	64.7				
Avg. Dist. to Rail [m]	5.4	2.2	0.6	0.7	4.3	4.4				
Avg. Stride Freq. [Hz]	2.3	2.4	2.3	2.3	2.3	2.3				
Avg. Stride Length [m]	6.2	7.7	7.7	7.9	7.9	7.6				





Report Created: Tue 5 November 2024 13:21 GMT+10

[] Ranking at each section and finish

-:--- No data available at this section

NA No data available



Page 6/9

E

Horse/Jockey Name	Rum Rumble
Final Rank	6
Fastest Section Time (Section)	0:11.05 (1000m)
Fop Speed [km/h] (Section)	67.0 (1000m)
Race State	Finished



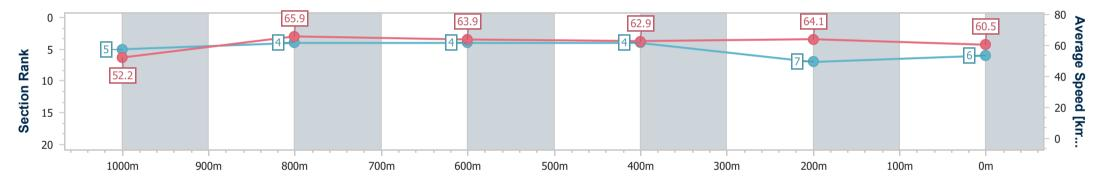
Eagle Farm QLD Professional Race 3: ASCOT GREEN QTIS Three-Years-Old Maiden Plate -1200m

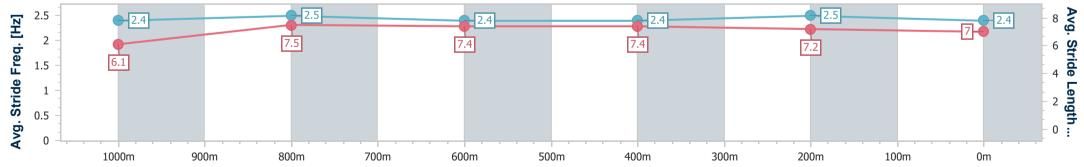


Track Rating: Good 3, Weather: Fine, Rail Position: +8m Entire

05 November 2024 - 12:49

Section	Overall	1000m	800m	600m	400m	200m			
Section Times	1:10.76 [6] (0:13.82)	0:56.94 [5] (0:11.05)	0:45.89 [4] (0:11.32)	0:34.57 [4] (0:11.46)	0:23.11 [4] (0:11.21)	0:11.90 [7] (0:11.90)			
Average Speed [km/h]	52.2	65.9	63.9	62.9	64.1	60.5			
Top Speed [km/h]	66.6	67.0	65.6	64.2	64.7	63.9			
Avg. Dist. to Rail [m]	1.1	2.0	1.1	0.4	0.7	0.3			
Avg. Stride Freq. [Hz]	2.4	2.5	2.4	2.4	2.5	2.4			
Avg. Stride Length [m]	6.1	7.5	7.4	7.4	7.2	7.0			l





Report Created: Tue 5 November 2024 13:21 GMT+10

[] Ranking at each section and finish

-:--- No data available at this section

NA No data available



Page 7/9

E

Т

Horse/Jockey Name	Ocean Anna
Final Rank	7
Fastest Section Time (Section)	0:11.00 (400m)
Top Speed [km/h] (Section)	68.5 (400m)
Race State	Finished



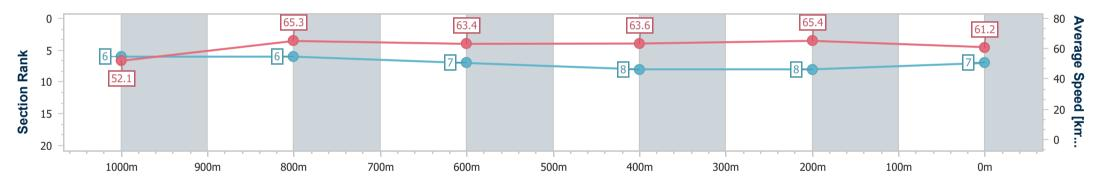
Eagle Farm QLD Professional Race 3: ASCOT GREEN QTIS Three-Years-Old Maiden Plate -1200m

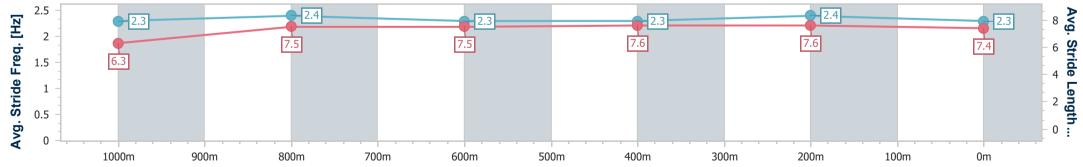


Track Rating: Good 3, Weather: Fine, Rail Position: +8m Entire

05 November 2024 - 12:49

Section	Overall	1000m	800m	600m	400m	200m				
Section Times	1:10.80 [7] (0:13.88)	0:56.92 [6] (0:11.20)	0:45.72 [6] (0:11.48)	0:34.24 [7] (0:11.45)	0:22.79 [8] (0:11.00)	0:11.79 [8] (0:11.79)				
Average Speed [km/h]	52.1	65.3	63.4	63.6	65.4	61.2				
Top Speed [km/h]	65.2	66.5	64.1	64.9	68.5	64.1				
Avg. Dist. to Rail [m]	3.9	3.2	2.9	2.3	5.0	6.1				
Avg. Stride Freq. [Hz]	2.3	2.4	2.3	2.3	2.4	2.3				
Avg. Stride Length [m]	6.3	7.5	7.5	7.6	7.6	7.4				





Report Created: Tue 5 November 2024 13:21 GMT+10

[] Ranking at each section and finish

-:--- No data available at this section

NA No data available



Page 8/9

Horse/Jockey Name	Imperial Red
Final Rank	8
Fastest Section Time (Section)	0:10.94 (1000m)
Top Speed [km/h] (Section)	68.6 (1000m)
Race State	Finished

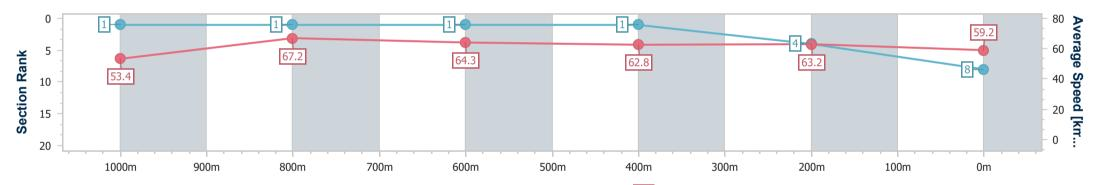


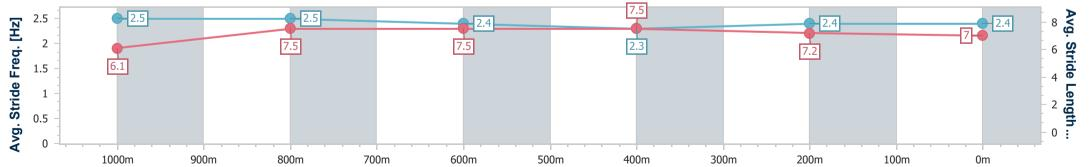


Track Rating: Good 3, Weather: Fine, Rail Position: +8m Entire

05 November 2024 - 12:49

Section	Overall	1000m	800m	600m	400m	200m			
Section Times	1:10.90 [8] (0:13.57)	0:57.33 [1] (0:10.94)	0:46.39 [1] (0:11.29)	0:35.10 [1] (0:11.52)	0:23.58 [1] (0:11.40)	0:12.18 [4] (0:12.18)			
Average Speed [km/h]	53.4	67.2	64.3	62.8	63.2	59.2			
Top Speed [km/h]	68.5	68.6	65.7	63.9	64.5	62.1			
Avg. Dist. to Rail [m]	6.2	4.1	2.0	1.9	1.5	0.8			
Avg. Stride Freq. [Hz]	2.5	2.5	2.4	2.3	2.4	2.4			
Avg. Stride Length [m]	6.1	7.5	7.5	7.5	7.2	7.0			





Report Created: Tue 5 November 2024 13:21 GMT+10

[] Ranking at each section and finish

-:--- No data available at this section

NA No data available



Page 9/9