

Race 5: Ben Liddell Constructions Class 3 Handicap - 1000m

05 November 2024 - 15:44



Track Rating: Good 4, Weather: Fine, Rail Position: +6m Entire

Section Field Times						Overall 0:57.02 (0:12.77)	800m 0:44.25 (0:10.39)	600m 0:33.86 (0:10.87)	400m 0:22.99 (0:11.10)	200m 0:11.89 (0:11.89)		Last 600m 0:33.86	
Rank	TAB	B Horse/Jockey	Barrier	Top Speed [km/h]	Fastest Section						Margin		Distance Travelled [m]
1	7	BONDED AFFAIR	7	70.4	0:10.52	0:57.02 [1]	0:43.90 [6]	0:33.38 [6]	0:22.58 [6]	0:11.75 [2]	0:57.02	0:33.38	
		Anthony Allen		800m	800m	(0:13.12)	(0:10.52)	(0:10.80)	(0:10.83)	(0:11.75)			
2	2	SHAKO	8	69.9	0:10.77	0:57.18 [2]	0:44.03 [7]	0:33.20 [7]	0:22.43 [7]	0:11.65 [5]	0.8L	0:33.20	+0
		Corey Bayliss		Overall	600m	(0:13.15)	(0:10.83)	(0:10.77)	(0:10.78)	(0:11.65)			
3	11	PLATINUM LIES	4	72.2	0:10.39	0:57.33 [3]	0:44.56 [1]	0:34.17 [1]	0:23.30 [1]	0:12.20 [1]	1.6L	0:34.17	-4
		Luke Tarrant		Overall	800m	(0:12.77)	(0:10.39)	(0:10.87)	(0:11.10)	(0:12.20)			
4	5	BILLY'S BRO	1	71.0	0:10.46	0:57.72 [4]	0:44.62 [5]	0:34.16 [4]	0:23.29 [5]	0:12.10 [7]	3.9L	0:34.16	-4
		Brandon Lerena		800m	800m	(0:13.10)	(0:10.46)	(0:10.87)	(0:11.19)	(0:12.10)			
5	10	OBEROI PRINCESS	10	71.4	0:10.41	0:57.80 [5]	0:44.84 [2]	0:34.43 [2]	0:23.57 [2]	0:12.38 [3]	4.3L	0:34.43	-1
		Micheal Hellyer		Overall	800m	(0:12.96)	(0:10.41)	(0:10.86)	(0:11.19)	(0:12.38)			
6	6	I STOLE IT	6	71.2	0:10.56	0:57.83 [6]	0:44.78 [4]	0:34.22 [5]	0:23.47 [4]	0:12.34 [4]	4.5L	0:34.22	-2
		Rob Thorburn		Overall	800m	(0:13.05)	(0:10.56)	(0:10.75)	(0:11.13)	(0:12.34)			
7	8	FAST FUSION	5	70.3	0:10.48	0:58.07 [7]	0:45.04 [3]	0:34.56 [3]	0:23.75 [3]	0:12.48 [6]	5.8L	0:34.56	-3
		Corey Sutherland		800m	800m	(0:13.03)	(0:10.48)	(0:10.81)	(0:11.27)	(0:12.48)			

Scratched: Clover's Prince (#1), Gallery Master (#14), Silly Salmon (#9), The Power Of One (#13), Pink Cashmere (#12), Arisphere (#4), Waterworld (#3)

Report Created: Tue 5 November 2024 16:03 GMT (Note: Timing is based on position data)

[] Ranking at each section and finish

-:--.- No data available at this section

NA No data available

SCN Saddle cloth number DNF Did not finish

NF Did not linis

DNT Did not track



Page 1/8

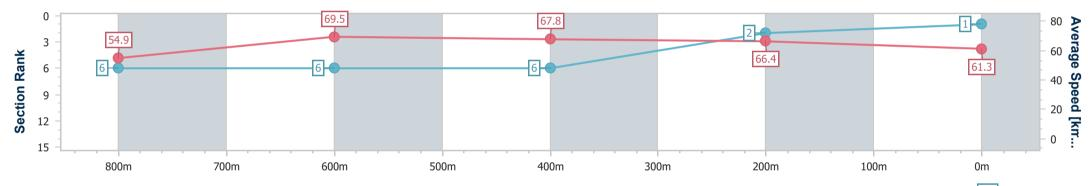
Horse/Jockey Name	Bonded Affair
Final Rank	1
Fastest Section Time (Section)	0:10.52 (800m)
Top Speed [km/h] (Section)	70.4 (800m)
Race State	Finished

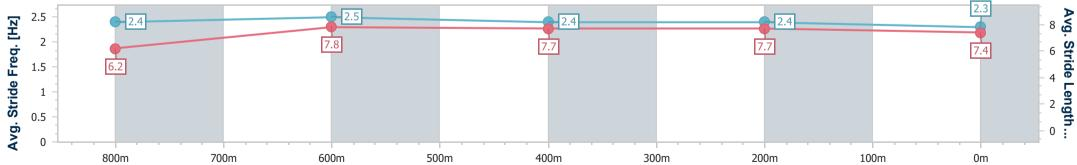
Race 5: Ben Liddell Constructions Class 3 Handicap - 1000m 05 November 2024 - 15:44



Track Rating: Good 4, Weather: Fine, Rail Position: +6m Entire

Section	Overall	800m	600m	400m	200m
Section Times	0:57.02 [1] (0:13.12)	0:43.90 [6] (0:10.52)	0:33.38 [6] (0:10.80)	0:22.58 [6] (0:10.83)	0:11.75 [2] (0:11.75)
Average Speed [km/h]	54.9	69.5	67.8	66.4	61.3
Top Speed [km/h]	70.4	70.4	69.6	67.9	64.7
Avg. Dist. to Rail [m]	5.3	3.3	2.9	4.8	4.0
Avg. Stride Freq. [Hz]	2.4	2.5	2.4	2.4	2.3
Avg. Stride Length [m]	6.2	7.8	7.7	7.7	7.4





Report Created: Tue 5 November 2024 16:03 GMT+10

[] Ranking at each section and finish

-:--- No data available at this section

NA No data available



Page 2/8

Shako
2
0:10.77 (600m)
69.9 (Overall)
Finished

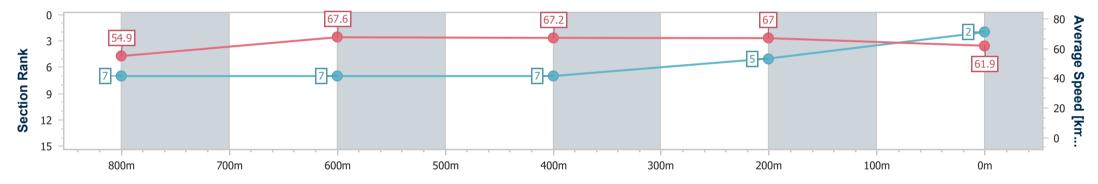
Race 5: Ben Liddell Constructions Class 3 Handicap - 1000m 05 November 2024 - 15:44

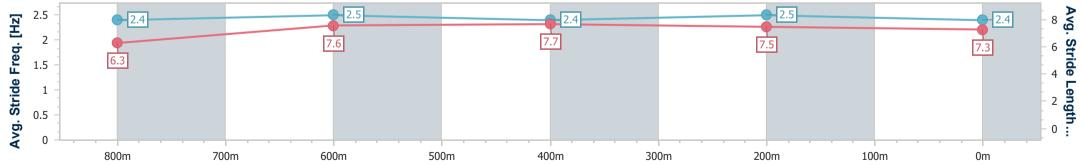


Track Rating: Good 4, Weather: Fine, Rail Position: +6m Entire

Section	Overall	800m	600m	400m	200m				
Section Times	0:57.18 [2] (0:13.15)	0:44.03 [7] (0:10.83)	0:33.20 [7] (0:10.77)	0:22.43 [7] (0:10.78)	0:11.65 [5] (0:11.65)				
Average Speed [km/h]	54.9	67.6	67.2	67.0	61.9				
Top Speed [km/h]	69.9	68.9	68.9	68.5	64.6				
Avg. Dist. to Rail [m]	5.9	4.4	1.2	5.4	5.5				
Avg. Stride Freq. [Hz]	2.4	2.5	2.4	2.5	2.4				
Avg. Stride Length [m]	6.3	7.6	7.7	7.5	7.3				

RACING





Report Created: Tue 5 November 2024 16:03 GMT+10

[] Ranking at each section and finish

-:--- No data available at this section

NA No data available



Page 3/8

Horse/Jockey Name	Platinum Lies
Final Rank	3
Fastest Section Time (Section)	0:10.39 (800m)
Top Speed [km/h] (Section)	72.2 (Overall)
Race State	Finished

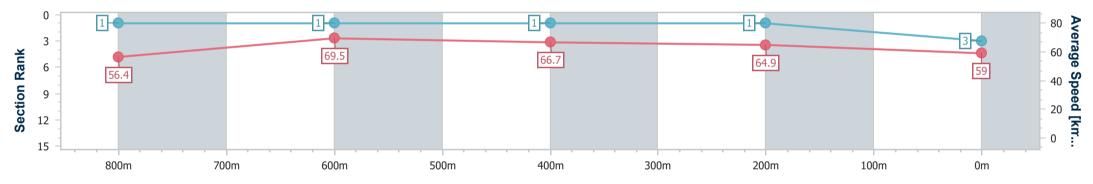
Race 5: Ben Liddell Constructions Class 3 Handicap - 1000m 05 November 2024 - 15:44

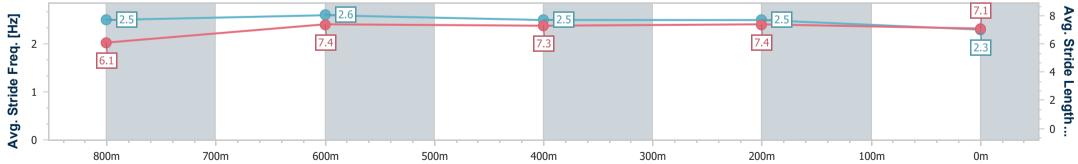


Track Rating: Good 4, Weather: Fine, Rail Position: +6m Entire

	Section	Overall	800m	600m	400m	200m
	Section Times	0:57.33 [3] (0:12.77)	0:44.56 [1] (0:10.39)	0:34.17 [1] (0:10.87)	0:23.30 [1] (0:11.10)	0:12.20 [1] (0:12.20)
A	verage Speed [km/h]	56.4	69.5	66.7	64.9	59.0
	Top Speed [km/h]	72.2	71.3	67.4	66.2	63.8
1	Avg. Dist. to Rail [m]	2.7	1.3	0.9	0.9	1.7
A	vg. Stride Freq. [Hz]	2.5	2.6	2.5	2.5	2.3
Α	vg. Stride Length [m]	6.1	7.4	7.3	7.4	7.1

RACING





Report Created: Tue 5 November 2024 16:03 GMT+10

[] Ranking at each section and finish

-:--- No data available at this section

NA No data available



Page 4/8

E

Т

Horse/Jockey Name	Billy's Bro
Final Rank	4
Fastest Section Time (Section)	0:10.46 (800m)
Top Speed [km/h] (Section)	71.0 (800m)
Race State	Finished

Sunshine Coast QLD Professional

Race 5: Ben Liddell Constructions Class 3 Handicap - 1000m 05 November 2024 - 15:44



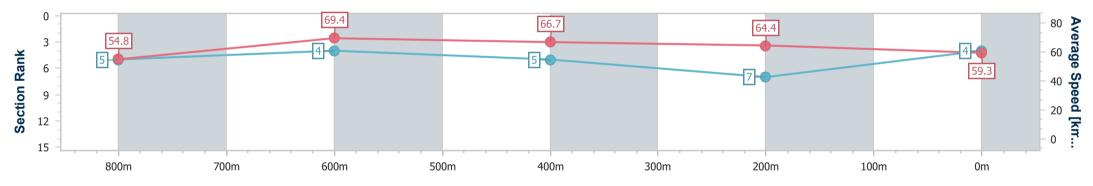
Page 5/8

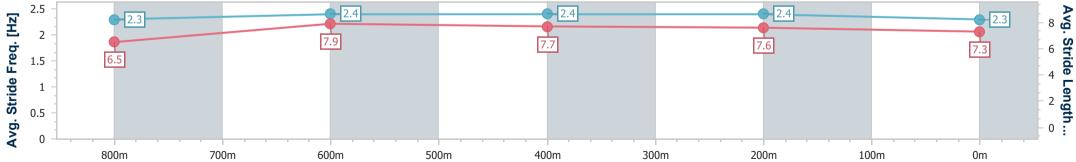
TRIPLESDATA

data processed by

Track Rating: Good 4, Weather: Fine, Rail Position: +6m Entire

Section	Overall	800m	600m	400m	200m
Section Times	0:57.72 [4] (0:13.10)	0:44.62 [5] (0:10.46)	0:34.16 [4] (0:10.87)	0:23.29 [5] (0:11.19)	0:12.10 [7] (0:12.10)
Average Speed [km/h]	54.8	69.4	66.7	64.4	59.3
Top Speed [km/h]	71.0	71.0	68.2	65.6	63.0
Avg. Dist. to Rail [m]	2.8	1.8	1.0	1.7	1.9
Avg. Stride Freq. [Hz]	2.3	2.4	2.4	2.4	2.3
Avg. Stride Length [m]	6.5	7.9	7.7	7.6	7.3





Report Created: Tue 5 November 2024 16:03 GMT+10

[] Ranking at each section and finish

-:--- No data available at this section

NA No data available

Horse/Jockey Name	Oberoi Princess
Final Rank	5
Fastest Section Time (Section)	0:10.41 (800m)
Top Speed [km/h] (Section)	71.4 (Overall)
Race State	Finished

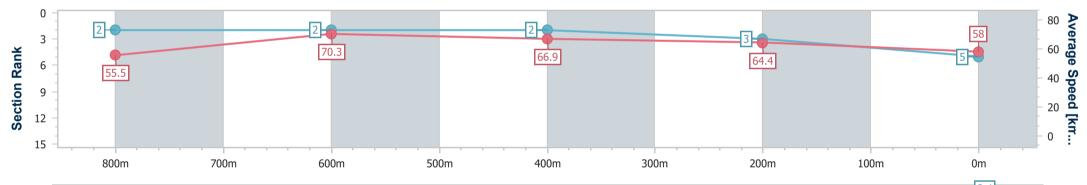
Sunshine Coast QLD Professional

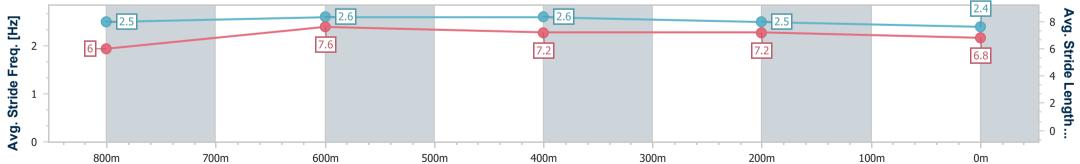
Race 5: Ben Liddell Constructions Class 3 Handicap - 1000m 05 November 2024 - 15:44



Track Rating: Good 4, Weather: Fine, Rail Position: +6m Entire

Section	Overall	800m	600m	400m	200m
Section Times	0:57.80 [5] (0:12.96)	0:44.84 [2] (0:10.41)	0:34.43 [2] (0:10.86)	0:23.57 [2] (0:11.19)	0:12.38 [3] (0:12.38)
Average Speed [km/h]	55.5	70.3	66.9	64.4	58.0
Top Speed [km/h]	71.4	71.3	68.6	66.2	61.8
Avg. Dist. to Rail [m]	7.0	3.5	1.9	3.4	3.3
Avg. Stride Freq. [Hz]	2.5	2.6	2.6	2.5	2.4
Avg. Stride Length [m]	6.0	7.6	7.2	7.2	6.8





Report Created: Tue 5 November 2024 16:03 GMT+10

[] Ranking at each section and finish

No data available at this section -0----

No data available NA



Page 6/8

E

Т

Horse/Jockey Name	I Stole It
Final Rank	6
Fastest Section Time (Section)	0:10.56 (800m)
Top Speed [km/h] (Section)	71.2 (Overall)
Race State	Finished

Sunshine Coast QLD Professional

Race 5: Ben Liddell Constructions Class 3 Handicap - 1000m 05 November 2024 - 15:44



Page 7/8

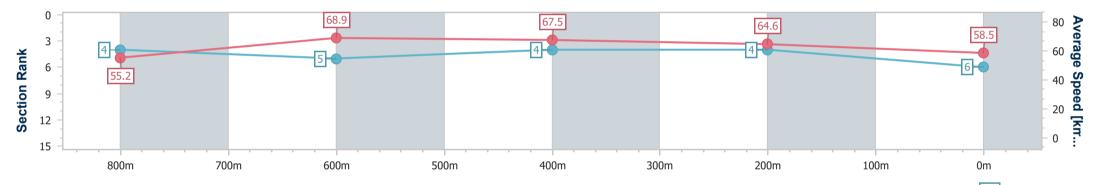
TRIPLESDATA

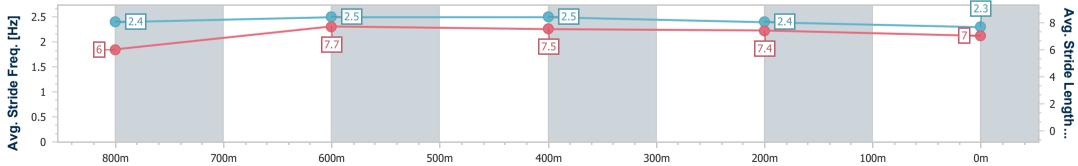
data processed by

Track Rating: Good 4, Weather: Fine, Rail Position: +6m Entire

Section	Overall	800m	600m	400m	200m
Section Times	0:57.83 [6] (0:13.05)	0:44.78 [4] (0:10.56)	0:34.22 [5] (0:10.75)	0:23.47 [4] (0:11.13)	0:12.34 [4] (0:12.34)
Average Speed [km/h]	55.2	68.9	67.5	64.6	58.5
Top Speed [km/h]	71.2	70.1	68.8	66.2	62.8
Avg. Dist. to Rail [m]	4.7	2.1	1.7	3.0	2.5
Avg. Stride Freq. [Hz]	2.4	2.5	2.5	2.4	2.3
Avg. Stride Length [m]	6.0	7.7	7.5	7.4	7.0

RACING





Report Created: Tue 5 November 2024 16:03 GMT+10

[] Ranking at each section and finish

-:--- No data available at this section

NA No data available

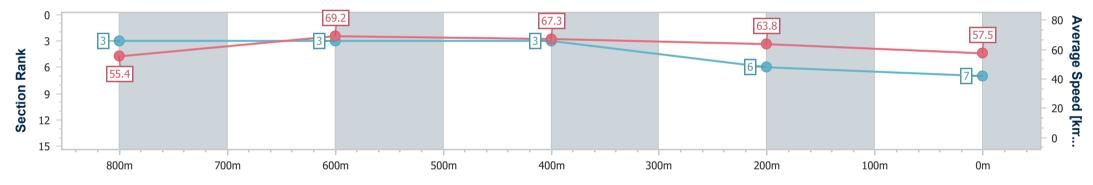
Fast Fusion
7
0:10.48 (800m)
70.3 (800m)
Finished

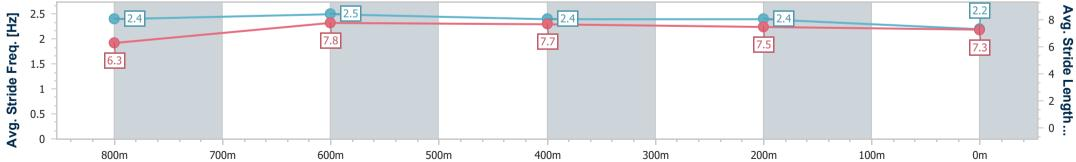
Race 5: Ben Liddell Constructions Class 3 Handicap - 1000m 05 November 2024 - 15:44



Track Rating: Good 4, Weather: Fine, Rail Position: +6m Entire

Section	Overall	800m	600m	400m	200m
Section Times	0:58.07 [7] (0:13.03)	0:45.04 [3] (0:10.48)	0:34.56 [3] (0:10.81)	0:23.75 [3] (0:11.27)	0:12.48 [6] (0:12.48)
Average Speed [km/h]	55.4	69.2	67.3	63.8	57.5
Top Speed [km/h]	70.1	70.3	69.2	65.5	61.9
Avg. Dist. to Rail [m]	3.7	2.0	1.6	3.2	2.9
Avg. Stride Freq. [Hz]	2.4	2.5	2.4	2.4	2.2
Avg. Stride Length [m]	6.3	7.8	7.7	7.5	7.3





Report Created: Tue 5 November 2024 16:03 GMT+10

[] Ranking at each section and finish

-:--- No data available at this section

NA No data available



Page 8/8