

# Aquis Park Gold Coast Poly QLD Professional Race 5: CORPSURE INSURANCE BROKING BENCHMARK 62 Handicap 1050m



09 November 2024 - 16:19

Track Rating: Synthetic, Weather: Fine, Rail Position: True

Section Field		s				Overall 1:00.43 (0:04.84)	1000m 0:55.59 (0:10.82)	800m 0:44.77 (0:10.92)	600m 0:33.85 (0:10.88)	400m 0:22.97 (0:11.31)	200m 0:11.66 (0:11.66)		Last 600m 0:33.85	
Rank	TAE	3 Horse/Jockey	Barrier	Top Speed [km/h]	Fastest Section							Margin		Distance Travelled [m]
1	2	RUSTIC BOOM	1	68.6	0:04.84	1:00.43 [1]	0:55.59 [1]	0:44.67 [2]	0:33.80 [2]	0:22.97 [1]	0:11.66 [1]	1:00.43	0:33.80	
		Sariah Champkin		1000m	Overall	(0:04.84)	(0:10.92)	(0:10.87)	(0:10.83)	(0:11.31)	(0:11.66)			
2	6	HIDDEN MELODY	5	69.7	0:05.12	1:00.48 [2]	0:55.36 [5]	0:44.17 [5]	0:33.57 [4]	0:22.70 [5]	0:11.62 [2]	0.2L	0:33.57	+4
		Jace McMurray		800m	Overall	(0:05.12)	(0:11.19)	(0:10.60)	(0:10.87)	(0:11.08)	(0:11.62)			
3	5	SERIGALA	2	69.4	0:04.87	1:00.64 [3]	0:55.77 [3]	0:44.75 [3]	0:33.72 [5]	0:22.86 [4]	0:11.60 [5]	1L	0:33.72	+3
		Michael Cahill		1000m	Overall	(0:04.87)	(0:11.02)	(0:11.03)	(0:10.86)	(0:11.26)	(0:11.60)			
4	1	I AM VOODOO	4	68.3	0:05.01	1:00.83 [4]	0:55.82 [4]	0:44.62 [4]	0:33.94 [3]	0:23.12 [3]	0:11.83 [3]	2L	0:33.94	-2
		Fiona Sandkuhl		800m	Overall	(0:05.01)	(0:11.20)	(0:10.68)	(0:10.82)	(0:11.29)	(0:11.83)			
5	4	READY TO TORQUE	7	70.5	0:04.86	1:00.88 [5]	0:56.02 [2]	0:45.22 [1]	0:34.30 [1]	0:23.34 [2]	0:11.86 [4]	2.2L	0:34.30	+1
		Corey Sutherland		1000m	Overall	(0:04.86)	(0:10.80)	(0:10.92)	(0:10.96)	(0:11.48)	(0:11.86)			

Scratched: Tokyo Sins (#3), Madame Pearl's (#7)

Report Created: Sat 9 November 2024 16:37 GMT+ (Note: Timing is based on position data)

[] Ranking at each section and finish:---- No data available at this sectionNo data available

SCN Saddle cloth number
DNF Did not finish
DNT Did not track





Horse/Jockey Name	Rustic Boom
Final Rank	1
Fastest Section Time (Section)	0:04.84 (Overall)
Top Speed [km/h] (Section)	68.6 (1000m)
Race State	Finished

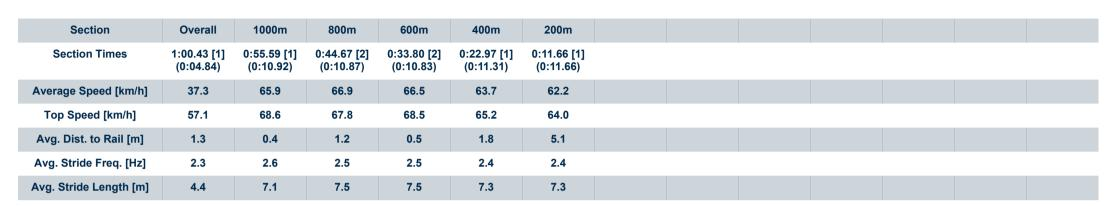


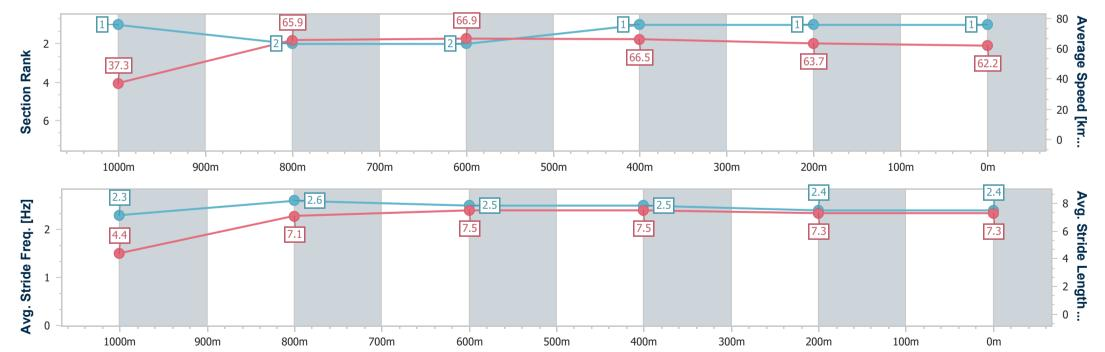
Race 5: CORPSURE INSURANCE BROKING BENCHMARK 62 AQUIS PARK Handicap - 1050m



09 November 2024 - 16:19

Track Rating: Synthetic, Weather: Fine, Rail Position: True





Report Created: Sat 9 November 2024 16:37 GMT+10

[] Ranking at each section and finish

No data available at this section -:----

NA No data available



Page 2/6



Horse/Jockey Name	Hidden Melody
Final Rank	2
Fastest Section Time (Section)	0:05.12 (Overall)
Top Speed [km/h] (Section)	69.7 (800m)
Race State	Finished



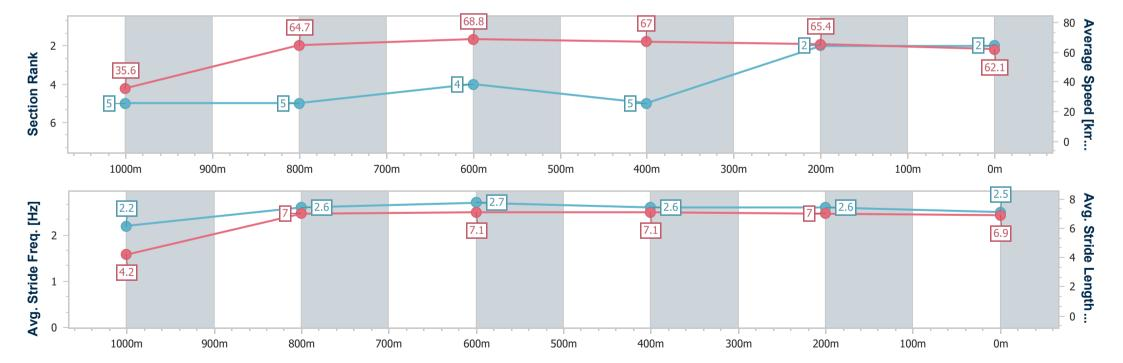
Race 5: CORPSURE INSURANCE BROKING BENCHMARK 62 AQUIS PARK
Handicap - 1050m



09 November 2024 - 16:19

Track Rating: Synthetic, Weather: Fine, Rail Position: True

Section	Overall	1000m	800m	600m	400m	200m
Section Times	1:00.48 [2] (0:05.12)	0:55.36 [5] (0:11.19)	0:44.17 [5] (0:10.60)	0:33.57 [4] (0:10.87)	0:22.70 [5] (0:11.08)	0:11.62 [2] (0:11.62)
Average Speed [km/h]	35.6	64.7	68.8	67.0	65.4	62.1
Top Speed [km/h]	54.7	69.0	69.7	68.5	67.0	64.7
Avg. Dist. to Rail [m]	3.9	3.0	2.2	2.3	4.0	6.7
Avg. Stride Freq. [Hz]	2.2	2.6	2.7	2.6	2.6	2.5
Avg. Stride Length [m]	4.2	7.0	7.1	7.1	7.0	6.9



Report Created: Sat 9 November 2024 16:37 GMT+10

[] Ranking at each section and finish

No data available at this section -0----

No data available NA



Page 3/6



Horse/Jockey Name	Serigala
Final Rank	3
Fastest Section Time (Section)	0:04.87 (Overall)
Top Speed [km/h] (Section)	69.4 (1000m)
Race State	Finished

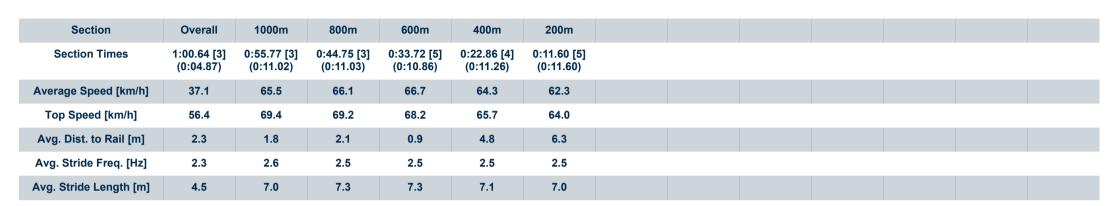


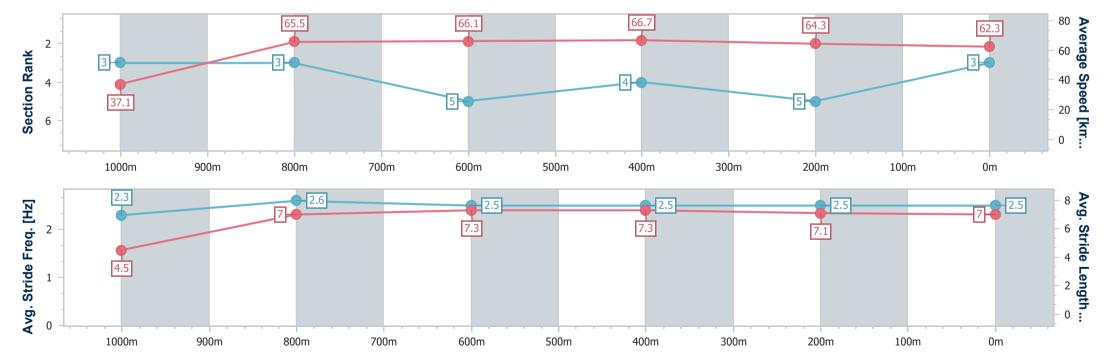
Race 5: CORPSURE INSURANCE BROKING BENCHMARK 62 AQUIS PARK Handicap - 1050m



09 November 2024 - 16:19

Track Rating: Synthetic, Weather: Fine, Rail Position: True





Report Created: Sat 9 November 2024 16:37 GMT+10

[] Ranking at each section and finish

No data available at this section -:----

NA No data available



Page 4/6



Horse/Jockey Name	I Am Voodoo
Final Rank	4
Fastest Section Time (Section)	0:05.01 (Overall)
Top Speed [km/h] (Section)	68.3 (800m)
Race State	Finished

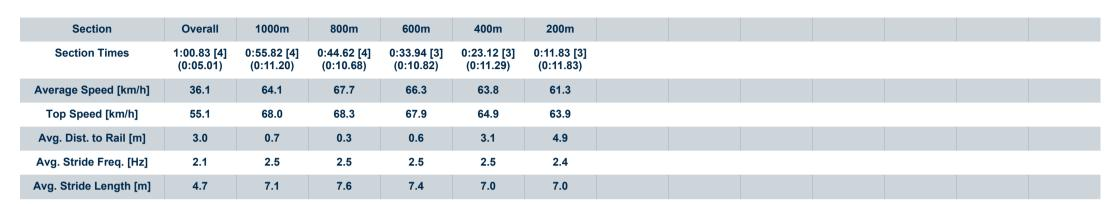


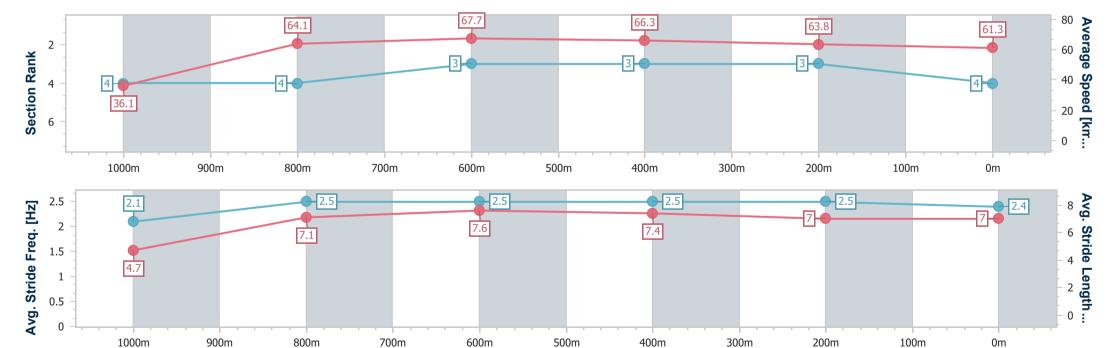
Race 5: CORPSURE INSURANCE BROKING BENCHMARK 62 AQUIS PARK Handicap - 1050m



09 November 2024 - 16:19

Track Rating: Synthetic, Weather: Fine, Rail Position: True





Report Created: Sat 9 November 2024 16:37 GMT+10

[] Ranking at each section and finish

No data available at this section -:----

NA No data available



Page 5/6



Horse/Jockey Name	Ready To Torque
Final Rank	5
Fastest Section Time (Section)	0:04.86 (Overall)
Top Speed [km/h] (Section)	70.5 (1000m)
Race State	Finished



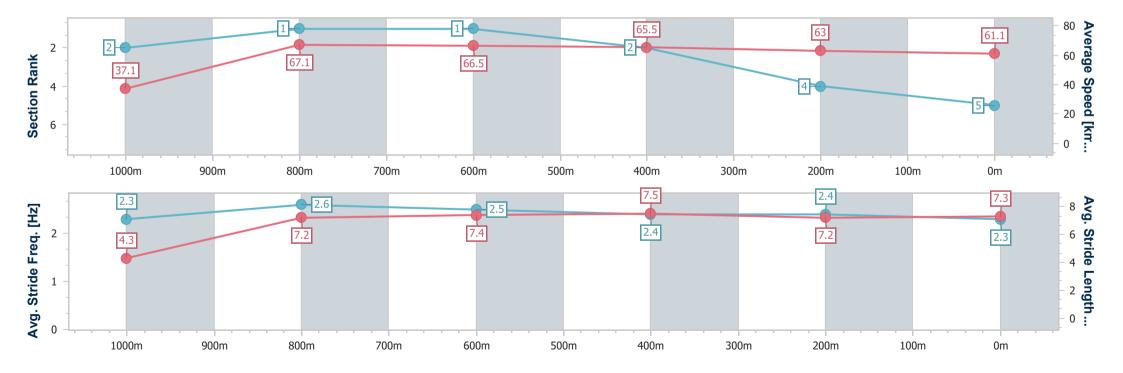
Race 5: CORPSURE INSURANCE BROKING BENCHMARK 62 AQUIS PARK
Handicap - 1050m



09 November 2024 - 16:19

Track Rating: Synthetic, Weather: Fine, Rail Position: True

Section	Overall	1000m	800m	600m	400m	200m
Section Times	1:00.88 [5] (0:04.86)	0:56.02 [2] (0:10.80)	0:45.22 [1] (0:10.92)	0:34.30 [1] (0:10.96)	0:23.34 [2] (0:11.48)	0:11.86 [4] (0:11.86)
Average Speed [km/h]	37.1	67.1	66.5	65.5	63.0	61.1
Top Speed [km/h]	57.0	70.5	67.8	66.6	63.7	63.0
Avg. Dist. to Rail [m]	5.0	3.2	1.2	0.6	3.0	3.8
Avg. Stride Freq. [Hz]	2.3	2.6	2.5	2.4	2.4	2.3
Avg. Stride Length [m]	4.3	7.2	7.4	7.5	7.2	7.3



Report Created: Sat 9 November 2024 16:37 GMT+10

[] Ranking at each section and finish

No data available at this section -0----

No data available NA



Page 6/6