

Race 3: MURDOCH LAWYERS Class 1 Plate - 1300m

09 November 2024 - 19:10

Track Rating: Good 3, Weather: Fine, Rail Position: True



1 6 SUPER QUICK 1 64.8 0:08.51 1:19.17 [1] 1:10.66 [3] 0:59.22 [5] 0:47.40 [7] 0:35.72 [7] 0:24.02 [7] 0:35.72 [7] 0:36.96 [7] 0:35.72 [7] 0:35.72 [7] 0:36.96 [7] 0:35.72 [7] 0:36.96 [7] 0:35.72 [7] 0:36.96 [7] 0:35.72 [7] 0:36.96 [7] 0:35.72 [7] 0:36.96 [7] 0:35.72 [7] 0:36.96 [7] 0:35.72 [7] 0:36.96 [7] 0:35.72 [7] 0							Overall 1:19.17 (0:08.34)	1200m 1:10.83 (0:10.96)	1000m 0:59.87 (0:11.54)	800m 0:48.33 (0:11.78)	600m 0:36.55 (0:12.04)	400m 0:24.51 (0:12.41)	Last 600m 0:36.55	
Justin Stanley 1200m Overall (0:08.51) (0:11.44) (0:11.82) (0:11.68) (0:11.70) (0:11.92)	e/Jo	/Jockey	I	Barrier										Distance Travelled [m]
2 8 ARIAT 8 65.0 0:08.52 1:19.26 [2] 1:10.74 [4] 0:59.45 [4] 0:47.80 [4] 0:24.24 [4] 0:36.07 [4] 0:24.24 [4] 0:36.32 [4] 0:24.24 [4] 0:36.32 [4] 0:24.24 [4] 0:36.32 [4] 0:24.24 [4] 0:36.32 [4] 0:24.24 [4] 0:36.32 [4] 0:24.24 [4] 0:36.32 [4] 0:24.24 [4] 0:36.	ER (R QUICK		1	64.8	0:08.51	1:19.17 [1]	1:10.66 [3]	0:59.22 [5]	0:47.40 [7]	0:35.72 [7]	0:24.02 [7]	0:35.72	
Les Tilley 120m Overall (0:08.52) (0:11.29) (0:11.65) (0:11.73) (0:11.83) (0:12.28) 3 5 JEDIAH 11 67.3 0:09.04 1:19.29 [3] 1:10.25 [10] 0:59.27 [6] 0:47.66 [6] 0:35.86 [6] 0:24.16 [6] 0:35.86 [6] 0:24.16 [6] 0:35.86 [6] 0:24.16 [6] 0:35.86 [6] 0:24.16 [6] 0:35.86 [6] 0:24.16 [6] 0:35.86 [6] 0:24.16 [6] 0:35.86 [6] 0:24.16 [6] 0:35.86 [6] 0:24.16 [6] 0:35.86 [7] 0:47.16 [7] 0:47.11 [7] 0	n Sta	Stanley			1200m	Overall	(0:08.51)	(0:11.44)	(0:11.82)	(0:11.68)	(0:11.70)	(0:11.92)		
3 5 JEDIAH 11 67.3 0:09.04 1:19.29 [3] 1:10.25 [10] 0:59.27 [6] 0:47.66 [6] 0:35.86 [6] 0:24.16 [6] 0:35.86 Darren Evans 1200m Overall (0:09.04) (0:10.98) (0:11.61) (0:11.80) (0:11.70) (0:11.97) 4 1 BETTER TOMORROW Paul Hamblin 5 64.5 0:09.02 1:19.37 [5] 1:10.30 [9] 0:58.80 [11] 0:47.41 [10] 0:35.32 [10] 0:23.59 [9] 0:35.32 [10] Paul Hamblin 1200m Overall (0:09.02) (0:11.50) (0:11.69) (0:11.79) (0:11.73) (0:11.58) 5 11 LITTLE SPARK 9 65.3 0:08.67 1:19.37 [5] 1:10.70 [6] 0:59.34 [7] 0:47.77 [5] 0:36.17 [5] 0:24.34 [5] 0:36.17 Nozi Tomizawa 1200m Overall (0:08.67) (0:11.36) (0:11.57) (0:11.80) (0:11.83) (0:12.10) 0:24.86 [2] 0:36.96 Nathan Fazackerley 1200m Overall (0:08.58) (0:	AΤ	•		8	65.0	0:08.52	1:19.26 [2]	1:10.74 [4]	0:59.45 [4]	0:47.80 [4]	0:36.07 [4]	0:24.24 [4]	0:36.07	-3
Darren Evans 1200m Overall (0:09.04) (0:11.98) (0:11.61) (0:11.80) (0:11.70) (0:11.97) (0:11.97) (0:11.97) (0:11.97) (0:11.97) (0:11.97) (0:11.97) (0:11.97) (0:11.97) (0:11.97) (0:11.97) (0:11.97) (0:11.97) (0:11.97) (0:11.97) (0:11.97) (0:11.97) (0:11.97) (0:11.98) (0:11.97) (0:11.98) (0:11.97) (0:11.98) (0:11.97) (0:11.98) (0:11.97) (0:11.98) (0:11.97) (0:11.98) (0:11.97) (0:11.98) (0:11.97) (0:11.98) (0:11.97) (0:11.98) (0:11.97) (0:11.98) (0:11.97) (0:11.98) (0:11.97) (0:11.98) (0:11.97) (0:11.98) (0:11.97) (0:11.98) (0:11.97) (0:11.98) (0:11.97) (0:11.98) (0:11.97) (0:11.98) (0:11.97) (0:11.98) (0:11.99) (0:11.9	Tilley	ley			1200m	Overall	(0:08.52)	(0:11.29)	(0:11.65)	(0:11.73)	(0:11.83)	(0:12.28)		
4 1 BETTER TOMORROW Paul Hamblin 1200m Overall (0:09.02) 1:19.32 [4] 1:10.30 [9] 0:58.80 [11] 0:47.11 [10] 0:35.32 [10] 0:23.59 [9] 0:35.32 [0:11.58) 5 11 LITTLE SPARK 9 65.3 0:08.67 1:19.37 [5] 1:10.70 [6] 0:59.34 [7] 0:47.77 [5] 0:36.17 [5] 0:24.34 [5] 0:36.17 Nozi Tomizawa 1200m Overall 0:008.67 0:08.58 1:19.58 [6] 1:11.00 [5] 1:00.28 [1] 0:48.74 [1] 0:36.96 [1] 0:24.86 [2] 0:36.96 0:11.79 0:36.96 [1] 0:24.34 [5] 0:36.17 0:36.17 [5] 0:36.17 [6] 0:36.1	ΙΑΗ	Н		11	67.3	0:09.04	1:19.29 [3]	1:10.25 [10]	0:59.27 [6]	0:47.66 [6]	0:35.86 [6]	0:24.16 [6]	0:35.86	+5
Paul Hamblin 1200m Overall (0:09.02) (0:11.50) (0:11.69) (0:11.79) (0:11.73) (0:11.58)	en E	Evans			1200m	Overall	(0:09.04)	(0:10.98)	(0:11.61)	(0:11.80)	(0:11.70)	(0:11.97)		
5 11 LITTLE SPARK 9 65.3 0:08.67 1:19.37 [5] 1:10.70 [6] 0:59.34 [7] 0:47.77 [5] 0:36.17 [5] 0:24.34 [5] 0:36.17 Nozi Tomizawa 1200m Overall (0:08.67) (0:11.36) (0:11.57) (0:11.60) (0:11.83) (0:12.12) 6 3 DUN WITH ROSES 10 68.7 0:08.58 1:19.58 [6] 1:11.00 [5] 1:00.28 [1] 0:48.74 [1] 0:36.96 [1] 0:24.86 [2] 0:36.96 Nathan Fazackerley 1200m Overall (0:08.58) (0:10.72) (0:11.54) (0:11.78) (0:12.10) (0:12.40) 7 12 SHEZA CHIQUITITA 2 65.6 0:08.34 1:19.86 [7] 1:11.52 [1] 1:00.40 [2] 0:48.97 [2] 0:37.14 [3] 0:25.20 [1] 0:37.14 Kenji Yoshida 1200m Overall (0:08.34) (0:11.12) (0:11.43) (0:11.83) (0:11.94) (0:12.70) 8 2 CALM BUCKLE 3 64.0 0:08.75 1:20.32 [8] 1:11.57 [7]	TER	R TOMORROV	W	5	64.5	0:09.02	1:19.32 [4]	1:10.30 [9]	0:58.80 [11]	0:47.11 [10]	0:35.32 [10]	0:23.59 [9]	0:35.32	+2
Nozi Tomizawa 1200m Overall (0:08.67) (0:11.36) (0:11.57) (0:11.60) (0:11.83) (0:12.12)	Han	amblin			1200m	Overall	(0:09.02)	(0:11.50)	(0:11.69)	(0:11.79)	(0:11.73)	(0:11.58)		
6 3 DUN WITH ROSES 10 68.7 0:08.58 1:19.58 [6] 1:11.00 [5] 1:00.28 [1] 0:48.74 [1] 0:36.96 [1] 0:24.86 [2] 0:36.96 Nathan Fazackerley 1200m Overall (0:08.58) (0:10.72) (0:11.54) (0:11.78) (0:12.10) (0:12.40) 7 12 SHEZA CHIQUITITA 2 65.6 0:08.34 1:19.86 [7] 1:11.52 [1] 1:00.40 [2] 0:48.97 [2] 0:37.14 [3] 0:25.20 [1] 0:37.14 Kenji Yoshida 1200m Overall (0:08.34) (0:11.12) (0:11.43) (0:11.83) (0:11.94) (0:12.70) 8 2 CALM BUCKLE 3 64.0 0:08.75 1:20.32 [8] 1:11.57 [7] 1:00.04 [8] 0:48.21 [8] 0:36.55 [8] 0:24.68 [8] 0:36.55 Olivia Kendal 1200m Overall (0:08.75) (0:11.53) (0:11.83) (0:11.87) (0:11.87) (0:11.99) 9 9 CRUMPETS 12 66.8 0:08.48 1:20.36 [9] 1:11.88 [2] 1:00.83 [3] 0:49.37 [3] 0:37.66 [2] 0:25.59 [3] 0:37.66 Chelsea Baker 1000m Overall (0:08.48) (0:11.05) (0:11.46) (0:11.71) (0:12.07) (0:12.47) 10 4 HIGHLAND RAIDER 4 64.4 0:08.89 1:20.81 [10] 1:11.92 [8] 1:00.44 [9] 0:48.67 [9] 0:36.93 [9] 0:25.01 [10] 0:36.93	LE S	E SPARK		9	65.3	0:08.67	1:19.37 [5]	1:10.70 [6]	0:59.34 [7]	0:47.77 [5]	0:36.17 [5]	0:24.34 [5]	0:36.17	+5
Nathan Fazackerley 1200m Overall (0:08.58) (0:10.72) (0:11.54) (0:11.78) (0:12.10) (0:12.40) 7 12 SHEZA CHIQUITITA 2 65.6 0:08.34 1:19.86 [7] 1:11.52 [1] 1:00.40 [2] 0:48.97 [2] 0:37.14 [3] 0:25.20 [1] 0:37.14 [3]	Ton	omizawa			1200m	Overall	(0:08.67)	(0:11.36)	(0:11.57)	(0:11.60)	(0:11.83)	(0:12.12)		
7 12 SHEZA CHIQUITITA 2 65.6 0:08.34 1:19.86 [7] 1:11.52 [1] 1:00.40 [2] 0:48.97 [2] 0:37.14 [3] 0:25.20 [1] 0:37.14 [3] 0:37.	WIT	VITH ROSES		10	68.7	0:08.58	1:19.58 [6]	1:11.00 [5]	1:00.28 [1]	0:48.74 [1]	0:36.96 [1]	0:24.86 [2]	0:36.96	+1
Kenji Yoshida 1200m Overall (0:08.34) (0:11.12) (0:11.43) (0:11.83) (0:11.94) (0:12.70) 8 2 CALM BUCKLE 3 64.0 0:08.75 1:20.32 [8] 1:11.57 [7] 1:00.04 [8] 0:48.21 [8] 0:36.55 [8] 0:24.68 [8] 0:36.55 Olivia Kendal 1200m Overall (0:08.75) (0:11.53) (0:11.83) (0:11.66) (0:11.87) (0:11.99) 9 CRUMPETS 12 66.8 0:08.48 1:20.36 [9] 1:11.88 [2] 1:00.83 [3] 0:49.37 [3] 0:37.66 [2] 0:25.59 [3] 0:37.66 Chelsea Baker 1000m Overall (0:08.48) (0:11.05) (0:11.46) (0:11.71) (0:12.07) (0:12.47) 10 4 HIGHLAND RAIDER 4 64.4 0:08.89 1:20.81 [10] 1:11.92 [8] 1:00.44 [9] 0:48.67 [9] 0:36.93 [9] 0:25.01 [10] 0:36.93	an F	n Fazackerley			1200m	Overall	(0:08.58)	(0:10.72)	(0:11.54)	(0:11.78)	(0:12.10)	(0:12.40)		
8 2 CALM BUCKLE 3 64.0 0:08.75 1:20.32 [8] 1:11.57 [7] 1:00.04 [8] 0:48.21 [8] 0:36.55 [8] 0:24.68 [8] 0:36.55 Olivia Kendal 1200m Overall (0:08.75) (0:11.53) (0:11.83) (0:11.66) (0:11.87) (0:11.99) 9 9 CRUMPETS 12 66.8 0:08.48 1:20.36 [9] 1:11.88 [2] 1:00.83 [3] 0:49.37 [3] 0:37.66 [2] 0:25.59 [3] 0:37.66 Chelsea Baker 1000m Overall (0:08.48) (0:11.05) (0:11.46) (0:11.71) (0:12.07) (0:12.47) 10 4 HIGHLAND RAIDER 4 64.4 0:08.89 1:20.81 [10] 1:11.92 [8] 1:00.44 [9] 0:48.67 [9] 0:36.93 [9] 0:25.01 [10] 0:36.93	ZA (A CHIQUITITA		2	65.6	0:08.34	1:19.86 [7]	1:11.52 [1]	1:00.40 [2]	0:48.97 [2]	0:37.14 [3]	0:25.20 [1]	0:37.14	+0
Olivia Kendal 1200m Overall (0:08.75) (0:11.53) (0:11.83) (0:11.66) (0:11.87) (0:11.99) 9 9 CRUMPETS 12 66.8 0:08.48 1:20.36 [9] 1:11.88 [2] 1:00.83 [3] 0:49.37 [3] 0:37.66 [2] 0:25.59 [3] 0:37.66 Chelsea Baker 1000m Overall (0:08.48) (0:11.05) (0:11.46) (0:11.71) (0:12.07) (0:12.47) 10 4 HIGHLAND RAIDER 4 64.4 0:08.89 1:20.81 [10] 1:11.92 [8] 1:00.44 [9] 0:48.67 [9] 0:36.93 [9] 0:25.01 [10] 0:36.93	i Yos	oshida ′			1200m	Overall	(0:08.34)	(0:11.12)	(0:11.43)	(0:11.83)	(0:11.94)	(0:12.70)		
9 9 CRUMPETS 12 66.8 0:08.48 1:20.36 [9] 1:11.88 [2] 1:00.83 [3] 0:49.37 [3] 0:37.66 [2] 0:25.59 [3] 0:37.66 Chelsea Baker 1000m Overall (0:08.48) (0:11.05) (0:11.46) (0:11.71) (0:12.07) (0:12.47) 10 4 HIGHLAND RAIDER 4 64.4 0:08.89 1:20.81 [10] 1:11.92 [8] 1:00.44 [9] 0:48.67 [9] 0:36.93 [9] 0:25.01 [10] 0:36.93	МВ	BUCKLE		3	64.0	0:08.75	1:20.32 [8]	1:11.57 [7]	1:00.04 [8]	0:48.21 [8]	0:36.55 [8]	0:24.68 [8]	0:36.55	+1
Chelsea Baker 1000m Overall (0:08.48) (0:11.05) (0:11.46) (0:11.71) (0:12.07) (0:12.47) 10 4 HIGHLAND RAIDER 4 64.4 0:08.89 1:20.81 [10] 1:11.92 [8] 1:00.44 [9] 0:48.67 [9] 0:36.93 [9] 0:25.01 [10] 0:36.93	a Ke	Kendal			1200m	Overall	(0:08.75)	(0:11.53)	(0:11.83)	(0:11.66)	(0:11.87)	(0:11.99)		
10 4 HIGHLAND RAIDER 4 64.4 0:08.89 1:20.81 [10] 1:11.92 [8] 1:00.44 [9] 0:48.67 [9] 0:36.93 [9] 0:25.01 [10] 0:36.93	MPE	PETS		12	66.8	0:08.48	1:20.36 [9]	1:11.88 [2]	1:00.83 [3]	0:49.37 [3]	0:37.66 [2]	0:25.59 [3]	0:37.66	+5
	sea	a Baker			1000m	Overall	(0:08.48)	(0:11.05)	(0:11.46)	(0:11.71)	(0:12.07)	(0:12.47)		
Anthony Allen 1200m Overall (0:08.89) (0:11.48) (0:11.77) (0:11.74) (0:11.92) (0:12.27)	HLAI	AND RAIDER		4	64.4	0:08.89	1:20.81 [10]	1:11.92 [8]	1:00.44 [9]	0:48.67 [9]	0:36.93 [9]	0:25.01 [10]	0:36.93	+0
	ony .	ny Allen			1200m	Overall	(0:08.89)	(0:11.48)	(0:11.77)	(0:11.74)	(0:11.92)	(0:12.27)		

Scratched: My Moses (#15), The Shaman (#7), Darling Heart (#10)

Report Created: Sat 9 November 2024 19:43 GMT+ (Note: Timing is based on position data)

[] Ranking at each section and finish .:-..- No data available at this section

NA No data available

SCN Saddle cloth number
DNF Did not finish

DNT Did not track



Page 1/16



Race 3: MURDOCH LAWYERS Class 1 Plate - 1300m

09 November 2024 - 19:10



Track Rating: Good 3, Weather: Fine, Rail Position: True

Section Field		s				Overall 1:19.17 (0:08.34)	1200m 1:10.83 (0:10.96)	1000m 0:59.87 (0:11.54)	800m 0:48.33 (0:11.78)	600m 0:36.55 (0:12.04)	400m 0:24.51 (0:12.41)	Last 600m 0:36.55	
Rank	TAI	B Horse/Jockey	Barrier	Top Speed [km/h]	Fastest Section								Distance Travelled [m]
11	14	CASINO COAST	6	64.3	0:09.20	1:20.82 [11]	1:11.62 [12]	0:59.98 [12]	0:48.04 [12]	0:36.26 [12]	0:24.12 [12]	0:36.26	-2
		Luke Tarrant		1200m	Overall	(0:09.20)	(0:11.64)	(0:11.94)	(0:11.78)	(0:12.14)	(0:11.90)		
12	13	GIRRAMAY	7	64.8	0:09.10	1:21.18 [12]	1:12.08 [11]	1:00.71 [10]	0:48.95 [11]	0:36.94 [11]	0:24.66 [11]	0:36.94	+2
		Damien Boutet		1200m	Overall	(0:09.10)	(0:11.37)	(0:11.76)	(0:12.01)	(0:12.28)	(0:12.25)		

Scratched: My Moses (#15), The Shaman (#7), Darling Heart (#10)







Race 3: MURDOCH LAWYERS Class 1 Plate - 1300m

09 November 2024 - 19:10



Track Rating: Good 3, Weather: Fine, Rail Position: True

 Section
 200m
 Last 600m

 Field Times
 0:12.10 (0:12.10)
 0:36.55

1 2 3 4	TAB	Horse/Jockey	Barrior						
2		•	Darrier	Top Speed [km/h]	Fastest Section		Margin		Distance Travelled [m]
3	6	SUPER QUICK	1	64.8	0:08.51	0:12.10 [1]	1:19.17	0:35.72	
3		Justin Stanley		1200m	Overall	(0:12.10)			
	8	ARIAT	8	65.0	0:08.52	0:11.96 [6]	0.5L	0:36.07	-3
		Les Tilley		1200m	Overall	(0:11.96)			
4	5	JEDIAH	11	67.3	0:09.04	0:12.19 [2]	0.7L	0:35.86	+5
4		Darren Evans		1200m	Overall	(0:12.19)			
	1	BETTER TOMORROW	5	64.5	0:09.02	0:12.01 [7]	0.8L	0:35.32	+2
		Paul Hamblin		1200m	Overall	(0:12.01)			
5	11	LITTLE SPARK	9	65.3	0:08.67	0:12.22 [4]	1L	0:36.17	+5
		Nozi Tomizawa		1200m	Overall	(0:12.22)			
6	3	DUN WITH ROSES	10	68.7	0:08.58	0:12.46 [3]	2.3L	0:36.96	+1
		Nathan Fazackerley		1200m	Overall	(0:12.46)			
7	12	SHEZA CHIQUITITA	2	65.6	0:08.34	0:12.50 [8]	3.8L	0:37.14	+0
		Kenji Yoshida		1200m	Overall	(0:12.50)			
8	2	CALM BUCKLE	3	64.0	0:08.75	0:12.69 [9]	6.6L	0:36.55	+1
		Olivia Kendal		1200m	Overall	(0:12.69)			
9	9	CRUMPETS	12	66.8	0:08.48	0:13.12 [5]	6.8L	0:37.66	+5
		Chelsea Baker		1000m	Overall	(0:13.12)			
10		LUCUI AND DAIDED	4	64.4	0:08.89	0:12.74 [10]	9.3L	0:36.93	+0
	4	HIGHLAND RAIDER	4	V-1T	0.00.00		0.02	0.00.00	•

Scratched: My Moses (#15), The Shaman (#7), Darling Heart (#10)

Report Created: Sat 9 November 2024 19:43 GMT+ (Note: Timing is based on position data)

[] Ranking at each section and finish

NA

No data available at this section No data available SCN Saddle cloth number
DNF Did not finish
DNT Did not track



Page 3/16



Race 3: MURDOCH LAWYERS Class 1 Plate - 1300m

09 November 2024 - 19:10



Track Rating: Good 3, Weather: Fine, Rail Position: True

 Section
 200m
 Last 600m

 Field Times
 0:12.10 (0:12.10)
 0:36.55

Rank	TAE	B Horse/Jockey	Barrier	Top Speed [km/h]	Fastest Section	, ,	Margin			Distance Travelled [m]
11	14	CASINO COAST	6	64.3	0:09.20	0:12.22 [11]	9.4L		0:36.26	-2
		Luke Tarrant		1200m	Overall	(0:12.22)				
12	13	GIRRAMAY	7	64.8	0:09.10	0:12.41 [12]	11.4L		0:36.94	+2
		Damien Boutet		1200m	Overall	(0.12 41)				

Scratched: My Moses (#15), The Shaman (#7), Darling Heart (#10)

Report Created: Sat 9 November 2024 19:43 GMT+ (Note: Timing is based on position data)

[] Ranking at each section and finish:---- No data available at this sectionNA No data available

SCN Saddle cloth number
DNF Did not finish
DNT Did not track





Horse/Jockey Name Super Quick Final Rank 1 Fastest Section Time (Section) Top Speed [km/h] (Section) Race State Super Quick 64.8 (1200m) Finished



Toowoomba QLD Professional

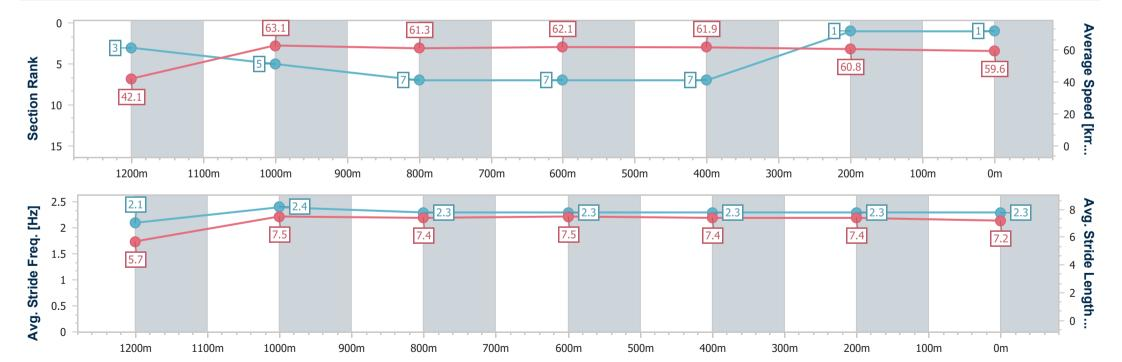
Race 3: MURDOCH LAWYERS Class 1 Plate - 1300m



09 November 2024 - 19:10

Track Rating: Good 3, Weather: Fine, Rail Position: True

Section	Overall	1200m	1000m	800m	600m	400m	200m		
Section Times	1:19.17 [1] (0:08.51)	1:10.66 [3] (0:11.44)	0:59.22 [5] (0:11.82)	0:47.40 [7] (0:11.68)	0:35.72 [7] (0:11.70)	0:24.02 [7] (0:11.92)	0:12.10 [1] (0:12.10)		
Average Speed [km/h]	42.1	63.1	61.3	62.1	61.9	60.8	59.6		
Top Speed [km/h]	60.5	64.8	62.3	62.9	63.0	61.6	61.5		
Avg. Dist. to Rail [m]	2.9	2.5	2.2	1.9	1.1	2.9	4.0		
Avg. Stride Freq. [Hz]	2.1	2.4	2.3	2.3	2.3	2.3	2.3		
Avg. Stride Length [m]	5.7	7.5	7.4	7.5	7.4	7.4	7.2		



Report Created: Sat 9 November 2024 19:43 GMT+11

[] Ranking at each section and finish

-:--- No data available at this section

NA No data available



Page 5/16



Horse/Jockey Name Ariat Final Rank 2 Fastest Section Time (Section) 0:08.52 (Overall) Top Speed [km/h] (Section) 65.0 (1200m) Race State Finished



Toowoomba QLD Professional

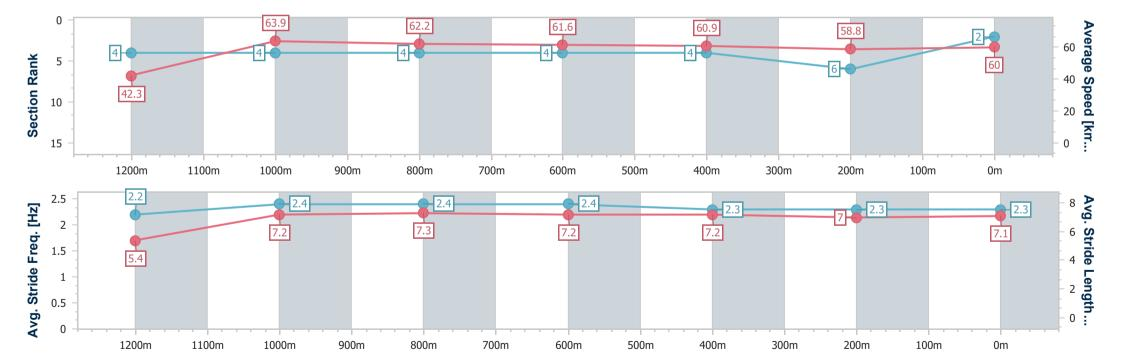
Race 3: MURDOCH LAWYERS Class 1 Plate - 1300m



09 November 2024 - 19:10

Track Rating: Good 3, Weather: Fine, Rail Position: True

Section	Overall	1200m	1000m	800m	600m	400m	200m
Section Times	1:19.26 [2] (0:08.52)	1:10.74 [4] (0:11.29)	0:59.45 [4] (0:11.65)	0:47.80 [4] (0:11.73)	0:36.07 [4] (0:11.83)	0:24.24 [4] (0:12.28)	0:11.96 [6] (0:11.96)
Average Speed [km/h]	42.3	63.9	62.2	61.6	60.9	58.8	60.0
Top Speed [km/h]	61.1	65.0	63.6	63.2	63.3	59.7	61.0
Avg. Dist. to Rail [m]	5.2	3.6	2.3	0.7	0.1	1.8	3.0
Avg. Stride Freq. [Hz]	2.2	2.4	2.4	2.4	2.3	2.3	2.3
Avg. Stride Length [m]	5.4	7.2	7.3	7.2	7.2	7.0	7.1



Report Created: Sat 9 November 2024 19:43 GMT+11

[] Ranking at each section and finish

-:--- No data available at this section

NA No data available



Page 6/16



Horse/Jockey Name Final Rank Fastest Section Time (Section) Top Speed [km/h] (Section) Race State Jediah 0:09.04 (Overall) 67.3 (1200m) Finished



Toowoomba QLD Professional

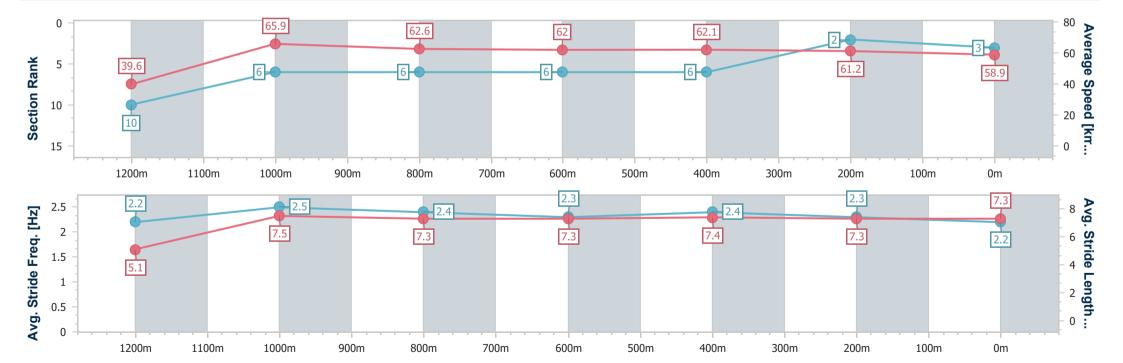
Race 3: MURDOCH LAWYERS Class 1 Plate - 1300m



09 November 2024 - 19:10

Track Rating: Good 3, Weather: Fine, Rail Position: True

Section	Overall	1200m	1000m	800m	600m	400m	200m			
Section Times	1:19.29 [3] (0:09.04)	1:10.25 [10] (0:10.98)	0:59.27 [6] (0:11.61)	0:47.66 [6] (0:11.80)	0:35.86 [6] (0:11.70)	0:24.16 [6] (0:11.97)	0:12.19 [2] (0:12.19)			
Average Speed [km/h]	39.6	65.9	62.6	62.0	62.1	61.2	58.9			
Top Speed [km/h]	62.7	67.3	65.3	62.9	63.4	62.6	59.9			
Avg. Dist. to Rail [m]	10.1	4.0	2.6	3.9	2.5	4.2	4.8			
Avg. Stride Freq. [Hz]	2.2	2.5	2.4	2.3	2.4	2.3	2.2			
Avg. Stride Length [m]	5.1	7.5	7.3	7.3	7.4	7.3	7.3			



Report Created: Sat 9 November 2024 19:43 GMT+11

[] Ranking at each section and finish

-:--- No data available at this section

NA No data available



Page 7/16



Horse/Jockey Name Final Rank Fastest Section Time (Section) Top Speed [km/h] (Section) Race State Better Tomorrow 4 0:09.02 (Overall) 64.5 (1200m) Finished



Toowoomba QLD Professional

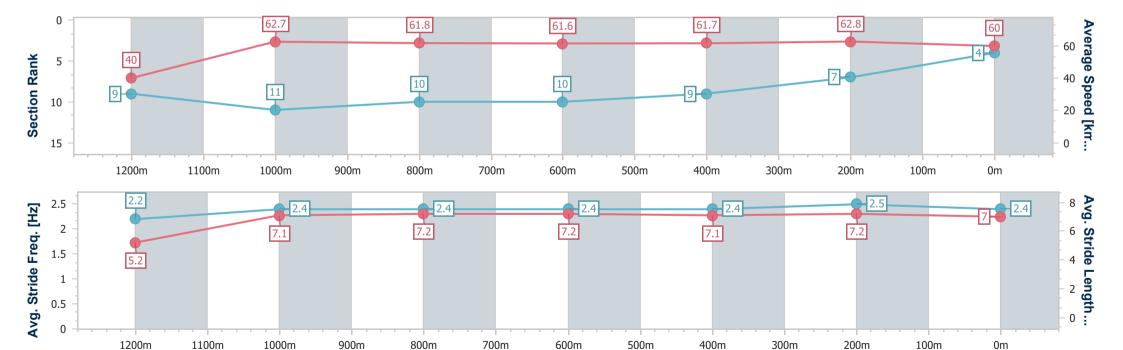
Race 3: MURDOCH LAWYERS Class 1 Plate - 1300m



09 November 2024 - 19:10

Track Rating: Good 3, Weather: Fine, Rail Position: True

Section	Overall	1200m	1000m	800m	600m	400m	200m
Section Times	1:19.32 [4] (0:09.02)	1:10.30 [9] (0:11.50)	0:58.80 [11] (0:11.69)	0:47.11 [10] (0:11.79)	0:35.32 [10] (0:11.73)	0:23.59 [9] (0:11.58)	0:12.01 [7] (0:12.01)
Average Speed [km/h]	40.0	62.7	61.8	61.6	61.7	62.8	60.0
Top Speed [km/h]	56.5	64.5	62.7	62.5	64.2	64.2	61.9
Avg. Dist. to Rail [m]	6.3	2.0	1.1	1.8	1.9	3.4	8.7
Avg. Stride Freq. [Hz]	2.2	2.4	2.4	2.4	2.4	2.5	2.4
Avg. Stride Length [m]	5.2	7.1	7.2	7.2	7.1	7.2	7.0



Report Created: Sat 9 November 2024 19:43 GMT+11

[] Ranking at each section and finish

-:--- No data available at this section

NA No data available



Page 8/16



Horse/Jockey Name Little Spark Final Rank 5 Fastest Section Time (Section) Top Speed [km/h] (Section) Race State Little Spark 5 6:0.08.67 (Overall) Finished



Toowoomba QLD Professional

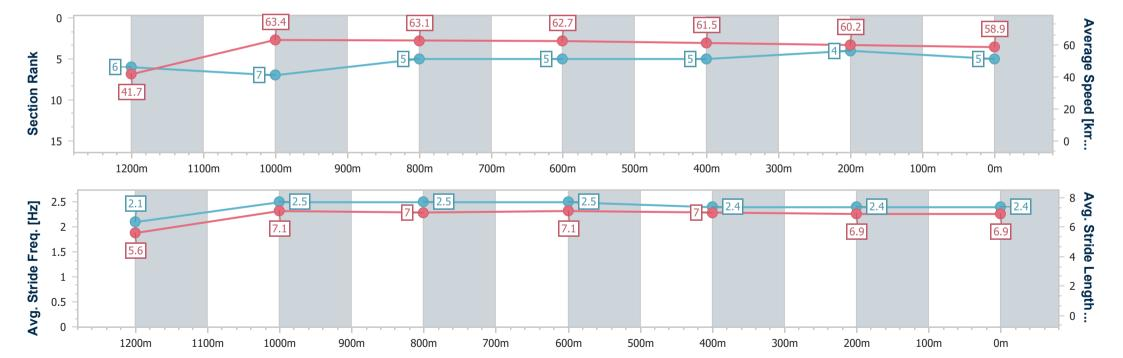
Race 3: MURDOCH LAWYERS Class 1 Plate - 1300m



09 November 2024 - 19:10

Track Rating: Good 3, Weather: Fine, Rail Position: True

Section	Overall	1200m	1000m	800m	600m	400m	200m
Section Times	1:19.37 [5] (0:08.67)	1:10.70 [6] (0:11.36)	0:59.34 [7] (0:11.57)	0:47.77 [5] (0:11.60)	0:36.17 [5] (0:11.83)	0:24.34 [5] (0:12.12)	0:12.22 [4] (0:12.22)
Average Speed [km/h]	41.7	63.4	63.1	62.7	61.5	60.2	58.9
Top Speed [km/h]	60.5	65.3	64.7	64.1	64.0	61.5	60.3
Avg. Dist. to Rail [m]	7.9	3.1	3.6	2.8	2.1	3.2	1.6
Avg. Stride Freq. [Hz]	2.1	2.5	2.5	2.5	2.4	2.4	2.4
Avg. Stride Length [m]	5.6	7.1	7.0	7.1	7.0	6.9	6.9



Report Created: Sat 9 November 2024 19:43 GMT+11

[] Ranking at each section and finish

-:--- No data available at this section

NA No data available



Page 9/16



Horse/Jockey Name Dun With Roses Final Rank 6 Fastest Section Time (Section) Top Speed [km/h] (Section) Race State Dun With Roses 6 68.7 (1200m) Finished



Toowoomba QLD Professional

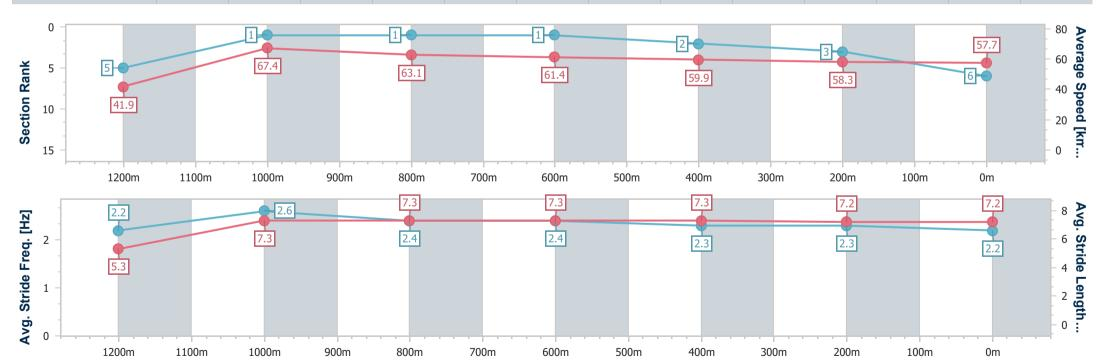
Race 3: MURDOCH LAWYERS Class 1 Plate - 1300m



09 November 2024 - 19:10

Track Rating: Good 3, Weather: Fine, Rail Position: True

Section	Overall	1200m	1000m	800m	600m	400m	200m
Section Times	1:19.58 [6] (0:08.58)	1:11.00 [5] (0:10.72)	1:00.28 [1] (0:11.54)	0:48.74 [1] (0:11.78)	0:36.96 [1] (0:12.10)	0:24.86 [2] (0:12.40)	0:12.46 [3] (0:12.46)
Average Speed [km/h]	41.9	67.4	63.1	61.4	59.9	58.3	57.7
Top Speed [km/h]	65.6	68.7	66.0	62.4	62.0	58.6	58.6
Avg. Dist. to Rail [m]	10.6	5.5	2.9	1.4	1.1	0.7	0.7
Avg. Stride Freq. [Hz]	2.2	2.6	2.4	2.4	2.3	2.3	2.2
Avg. Stride Length [m]	5.3	7.3	7.3	7.3	7.3	7.2	7.2



Report Created: Sat 9 November 2024 19:43 GMT+11

[] Ranking at each section and finish

-:--- No data available at this section

NA No data available



Page 10/16



Horse/Jockey Name Final Rank Fastest Section Time (Section) Top Speed [km/h] (Section) Race State Sheza Chiquitita 7 0:08.34 (Overall) 65.6 (1200m) Finished



Toowoomba QLD Professional

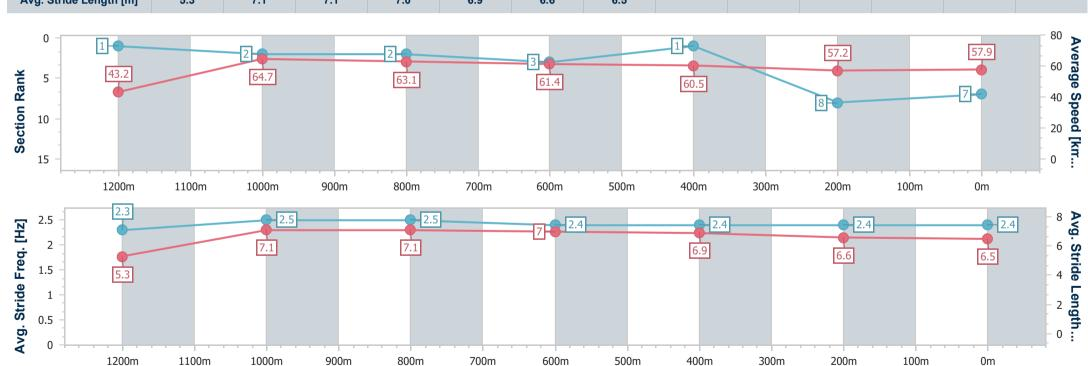
Race 3: MURDOCH LAWYERS Class 1 Plate - 1300m



09 November 2024 - 19:10

Track Rating: Good 3, Weather: Fine, Rail Position: True

Section	Overall	1200m	1000m	800m	600m	400m	200m	
Section Times	1:19.86 [7] (0:08.34)	1:11.52 [1] (0:11.12)	1:00.40 [2] (0:11.43)	0:48.97 [2] (0:11.83)	0:37.14 [3] (0:11.94)	0:25.20 [1] (0:12.70)	0:12.50 [8] (0:12.50)	
Average Speed [km/h]	43.2	64.7	63.1	61.4	60.5	57.2	57.9	
Top Speed [km/h]	61.1	65.6	65.1	62.8	63.0	59.3	59.8	
Avg. Dist. to Rail [m]	3.8	1.1	0.6	1.8	1.1	1.2	4.9	
Avg. Stride Freq. [Hz]	2.3	2.5	2.5	2.4	2.4	2.4	2.4	
Avg. Stride Length [m]	5.3	7.1	7.1	7.0	6.9	6.6	6.5	



Report Created: Sat 9 November 2024 19:43 GMT+11

[] Ranking at each section and finish

-:--- No data available at this section

NA No data available



Page 11/16





Toowoomba QLD Professional

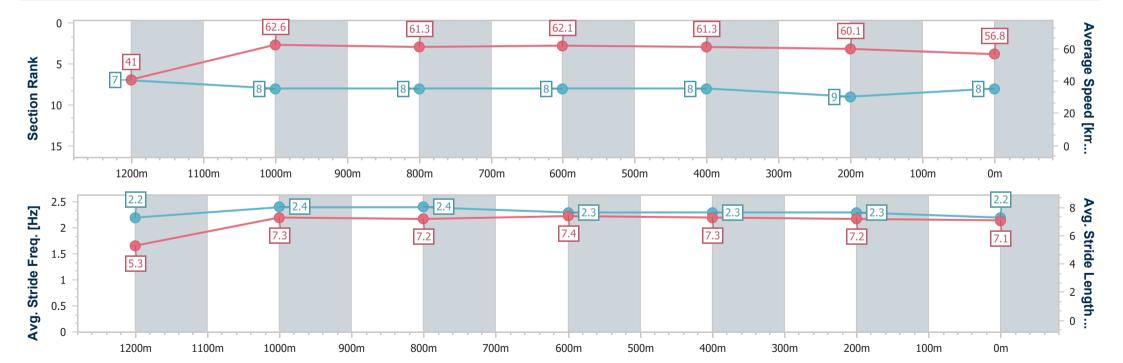
Race 3: MURDOCH LAWYERS Class 1 Plate - 1300m



09 November 2024 - 19:10

Track Rating: Good 3, Weather: Fine, Rail Position: True

Section	Overall	1200m	1000m	800m	600m	400m	200m
Section Times	1:20.32 [8] (0:08.75)	1:11.57 [7] (0:11.53)	1:00.04 [8] (0:11.83)	0:48.21 [8] (0:11.66)	0:36.55 [8] (0:11.87)	0:24.68 [8] (0:11.99)	0:12.69 [9] (0:12.69)
Average Speed [km/h]	41.0	62.6	61.3	62.1	61.3	60.1	56.8
Top Speed [km/h]	59.9	64.0	62.5	63.1	63.0	61.5	58.8
Avg. Dist. to Rail [m]	4.7	2.4	2.0	1.8	2.0	1.0	0.2
Avg. Stride Freq. [Hz]	2.2	2.4	2.4	2.3	2.3	2.3	2.2
Avg. Stride Length [m]	5.3	7.3	7.2	7.4	7.3	7.2	7.1



Report Created: Sat 9 November 2024 19:43 GMT+11

[] Ranking at each section and finish

-:--- No data available at this section

NA No data available





Horse/Jockey Name Crumpets Final Rank 9 Fastest Section Time (Section) 0:08.48 (Overall) Top Speed [km/h] (Section) 66.8 (1000m) Race State Finished



Toowoomba QLD Professional

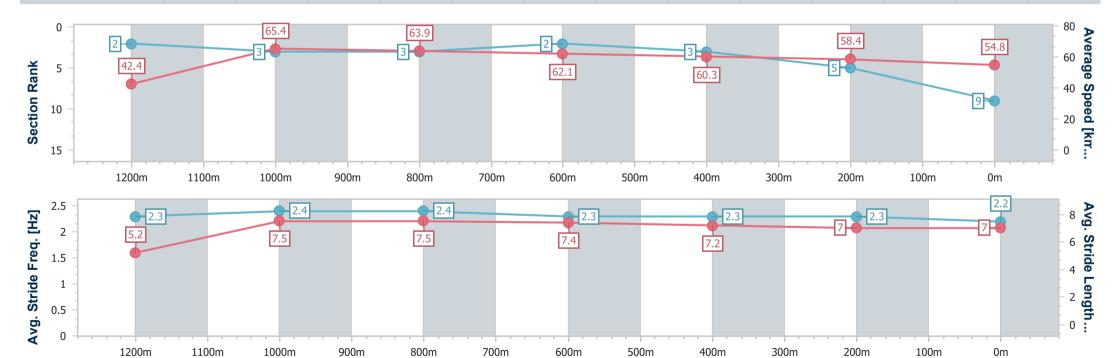
Race 3: MURDOCH LAWYERS Class 1 Plate - 1300m



09 November 2024 - 19:10

Track Rating: Good 3, Weather: Fine, Rail Position: True

Section	Overall	1200m	1000m	800m	600m	400m	200m	
Section Times	1:20.36 [9] (0:08.48)	1:11.88 [2] (0:11.05)	1:00.83 [3] (0:11.46)	0:49.37 [3] (0:11.71)	0:37.66 [2] (0:12.07)	0:25.59 [3] (0:12.47)	0:13.12 [5] (0:13.12)	
Average Speed [km/h]	42.4	65.4	63.9	62.1	60.3	58.4	54.8	
Top Speed [km/h]	62.6	66.7	66.8	62.8	62.6	59.8	57.3	
Avg. Dist. to Rail [m]	12.9	6.4	3.7	3.1	2.5	2.1	1.9	
Avg. Stride Freq. [Hz]	2.3	2.4	2.4	2.3	2.3	2.3	2.2	
Avg. Stride Length [m]	5.2	7.5	7.5	7.4	7.2	7.0	7.0	



Report Created: Sat 9 November 2024 19:43 GMT+11

[] Ranking at each section and finish

-:--- No data available at this section

NA No data available



Page 13/16



Horse/Jockey Name Highland Raider Final Rank 10 Fastest Section Time (Section) 0:08.89 (Overall) Top Speed [km/h] (Section) 64.4 (1200m) Race State Finished



Toowoomba QLD Professional

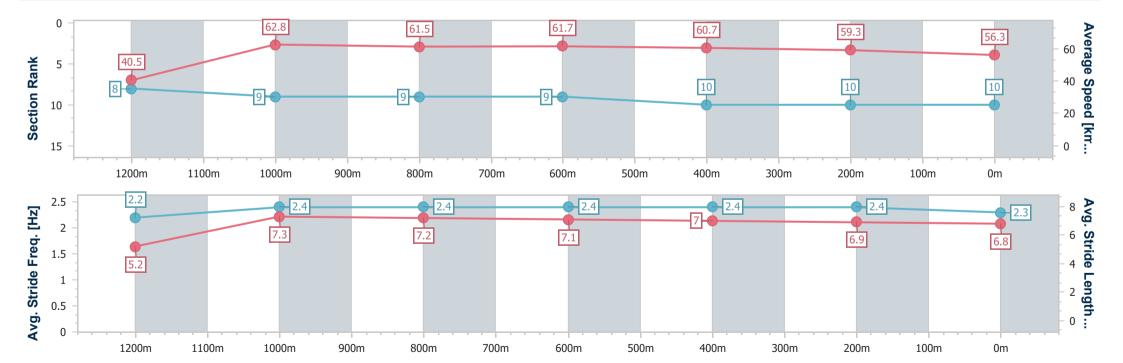
Race 3: MURDOCH LAWYERS Class 1 Plate - 1300m



09 November 2024 - 19:10

Track Rating: Good 3, Weather: Fine, Rail Position: True

Section	Overall	1200m	1000m	800m	600m	400m	200m	
Section Times	1:20.81 [10] (0:08.89)	1:11.92 [8] (0:11.48)	1:00.44 [9] (0:11.77)	0:48.67 [9] (0:11.74)	0:36.93 [9] (0:11.92)	0:25.01 [10] (0:12.27)	0:12.74 [10] (0:12.74)	
Average Speed [km/h]	40.5	62.8	61.5	61.7	60.7	59.3	56.3	
Top Speed [km/h]	59.8	64.4	62.4	63.1	62.7	60.5	58.1	
Avg. Dist. to Rail [m]	3.9	1.7	0.7	1.7	1.8	2.1	2.7	
Avg. Stride Freq. [Hz]	2.2	2.4	2.4	2.4	2.4	2.4	2.3	
Avg. Stride Length [m]	5.2	7.3	7.2	7.1	7.0	6.9	6.8	



Report Created: Sat 9 November 2024 19:43 GMT+11

[] Ranking at each section and finish

-:--- No data available at this section

NA No data available



Page 14/16



Horse/Jockey Name Casino Coast Final Rank 11 Fastest Section Time (Section) Cop Speed [km/h] (Section) Cop State Casino Coast Casino Casino Coast Casino Casin



Toowoomba QLD Professional

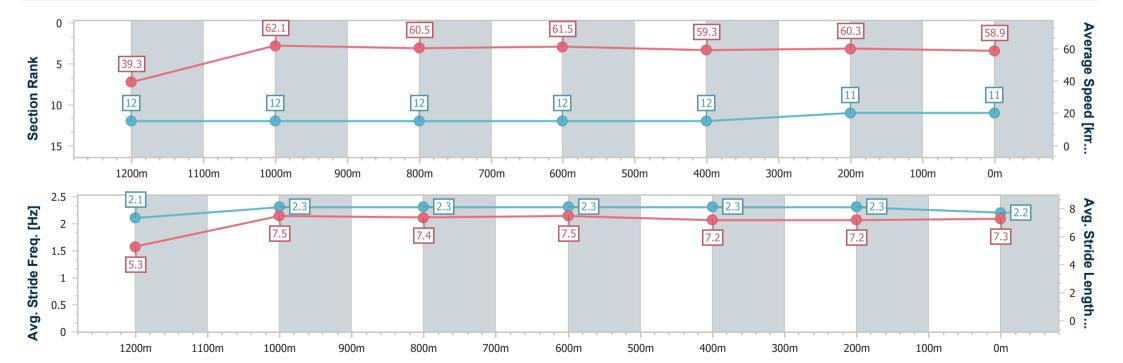
Race 3: MURDOCH LAWYERS Class 1 Plate - 1300m



09 November 2024 - 19:10

Track Rating: Good 3, Weather: Fine, Rail Position: True

Section	Overall	1200m	1000m	800m	600m	400m	200m			
Section Times	1:20.82 [11] (0:09.20)	1:11.62 [12] (0:11.64)	0:59.98 [12] (0:11.94)	0:48.04 [12] (0:11.78)	0:36.26 [12] (0:12.14)	0:24.12 [12] (0:11.90)	0:12.22 [11] (0:12.22)			
Average Speed [km/h]	39.3	62.1	60.5	61.5	59.3	60.3	58.9			
Top Speed [km/h]	56.7	64.3	61.9	62.4	62.0	61.3	60.9			
Avg. Dist. to Rail [m]	9.7	3.9	2.2	1.2	0.5	0.5	1.1			
Avg. Stride Freq. [Hz]	2.1	2.3	2.3	2.3	2.3	2.3	2.2			
Avg. Stride Length [m]	5.3	7.5	7.4	7.5	7.2	7.2	7.3			



Report Created: Sat 9 November 2024 19:43 GMT+11

[] Ranking at each section and finish

-:--- No data available at this section

NA No data available



Page 15/16



Horse/Jockey Name Final Rank 12 Fastest Section Time (Section) Top Speed [km/h] (Section) Race State Girramay 0:09.10 (Overall) 64.8 (1200m) Finished



Toowoomba QLD Professional

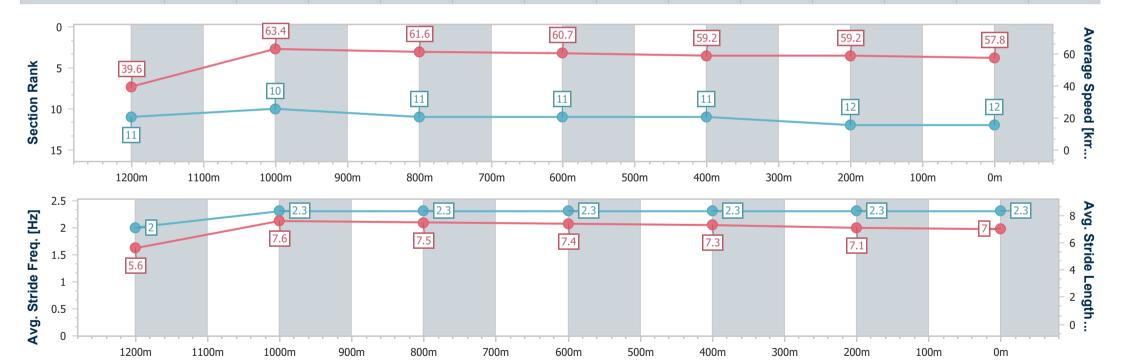
Race 3: MURDOCH LAWYERS Class 1 Plate - 1300m



09 November 2024 - 19:10

Track Rating: Good 3, Weather: Fine, Rail Position: True

Section	Overall	1200m	1000m	800m	600m	400m	200m
Section Times	1:21.18 [12] (0:09.10)	1:12.08 [11] (0:11.37)	1:00.71 [10] (0:11.76)	0:48.95 [11] (0:12.01)	0:36.94 [11] (0:12.28)	0:24.66 [11] (0:12.25)	0:12.41 [12] (0:12.41)
Average Speed [km/h]	39.6	63.4	61.6	60.7	59.2	59.2	57.8
Top Speed [km/h]	59.4	64.8	62.6	62.1	62.0	60.3	59.3
Avg. Dist. to Rail [m]	4.1	1.5	1.7	3.3	1.8	2.0	0.5
Avg. Stride Freq. [Hz]	2.0	2.3	2.3	2.3	2.3	2.3	2.3
Avg. Stride Length [m]	5.6	7.6	7.5	7.4	7.3	7.1	7.0



Report Created: Sat 9 November 2024 19:43 GMT+11

[] Ranking at each section and finish

-:--- No data available at this section

NA No data available



Page 16/16