

#### Race 7: PICKERING BOOKKEEPING & ACCOUNTING SERVICES Maiden Handicap - 1400m

10 November 2024 - 16:24



Track Rating: Good 4, Weather: Overcast, Rail Position: +8m Entire

Section Field		5				Overall 1:25.22 (0:13.68)	1200m 1:11.54 (0:11.46)	1000m 1:00.08 (0:11.91)	800m 0:48.17 (0:12.04)	600m 0:36.13 (0:11.83)	400m 0:24.30 (0:11.88)	Last 600m 0:36.13	
Rank	TAB	B Horse/Jockey	Barrier	Top Speed [km/h]	Fastest Section								Distance Travelled [m]
1	15	STATE A FACT	5	64.0	0:11.50	1:25.22 [1]	1:11.29 [2]	0:59.79 [3]	0:47.86 [4]	0:35.76 [5]	0:23.97 [5]	0:35.76	
		Kyle Wilson-Taylor		Overall	1200m	(0:13.93)	(0:11.50)	(0:11.93)	(0:12.10)	(0:11.79)	(0:11.70)		
2	6	SNOW SHOW	12	65.4	0:11.44	1:25.45 [2]	1:11.40 [5]	0:59.96 [5]	0:48.10 [3]	0:36.12 [3]	0:24.42 [3]	0:36.12	+1
		Jace McMurray		Overall	1200m	(0:14.05)	(0:11.44)	(0:11.86)	(0:11.98)	(0:11.70)	(0:11.79)		
3	11	RUMBLING AWAY	11	65.2	0:11.51	1:25.65 [3]	1:11.39 [7]	0:59.88 [7]	0:48.00 [6]	0:35.97 [6]	0:24.27 [6]	0:35.97	+1
		Nikita Beriman		1200m	1200m	(0:14.26)	(0:11.51)	(0:11.88)	(0:12.03)	(0:11.70)	(0:11.67)		
4	14	KELLISA	10	66.1	0:11.33	1:25.68 [4]	1:11.75 [3]	1:00.42 [2]	0:48.51 [2]	0:36.51 [2]	0:24.69 [2]	0:36.51	-2
		Jai Williams		1200m	1200m	(0:13.93)	(0:11.33)	(0:11.91)	(0:12.00)	(0:11.82)	(0:11.81)		
5	5	READY LIGHTLY	2	63.8	0:11.54	1:25.77 [5]	1:11.56 [6]	1:00.02 [6]	0:48.06 [7]	0:36.08 [7]	0:24.35 [7]	0:36.08	-2
		Cejay Graham		Overall	1200m	(0:14.21)	(0:11.54)	(0:11.96)	(0:11.98)	(0:11.73)	(0:11.79)		
6	3	AMADOR	3	63.5	0:11.59	1:25.80 [6]	1:11.20 [11]	0:59.61 [10]	0:47.73 [8]	0:35.87 [8]	0:24.27 [8]	0:35.87	-4
		Corey Bayliss		1200m	1200m	(0:14.60)	(0:11.59)	(0:11.88)	(0:11.86)	(0:11.60)	(0:11.68)		
7	10	CAESAR CAKE	6	63.9	0:11.53	1:25.86 [7]	1:11.47 [9]	0:59.51 [11]	0:47.48 [12]	0:35.54 [12]	0:23.96 [10]	0:35.54	-1
		Cody Collis		600m	400m	(0:14.39)	(0:11.96)	(0:12.03)	(0:11.94)	(0:11.58)	(0:11.53)		
8	9	MISSILE AWAY	13	63.4	0:11.58	1:25.94 [8]	1:11.42 [10]	0:59.80 [9]	0:47.71 [10]	0:35.82 [9]	0:24.24 [9]	0:35.82	+2
		Dale Smith		800m	600m	(0:14.52)	(0:11.62)	(0:12.09)	(0:11.89)	(0:11.58)	(0:11.71)		
9	8	MIGRATORY	14	62.9	0:11.72	1:26.55 [9]	1:11.87 [12]	0:59.96 [13]	0:47.88 [13]	0:35.96 [13]	0:24.18 [13]	0:35.96	-3
		Micheal Hellyer		600m	400m	(0:14.68)	(0:11.91)	(0:12.08)	(0:11.92)	(0:11.78)	(0:11.72)		
10	1	I AM ETOILE	9	62.7	0:11.68	1:26.57 [10]	1:11.78 [13]	1:00.06 [12]	0:48.23 [11]	0:36.34 [11]	0:24.66 [11]	0:36.34	-5
		Mark Du Plessis		1200m	600m	(0:14.79)	(0:11.72)	(0:11.83)	(0:11.89)	(0:11.68)	(0:11.99)		

Scratched: Antilles (#16), Cheerful Cat (#7), Pride Of Ice (#4), Zephalong (#17)

Report Created: Sun 10 November 2024 16:45 GM (Note: Timing is based on position data)

[] Ranking at each section and finish No data available at this section

NA No data available SCN Saddle cloth number DNF Did not finish DNT Did not track





## Race 7: PICKERING BOOKKEEPING & ACCOUNTING SERVICES Maiden Handicap - 1400m



10 November 2024 - 16:24

Track Rating: Good 4, Weather: Overcast, Rail Position: +8m Entire

Section Field		5				Overall 1:25.22 (0:13.68)	1200m 1:11.54 (0:11.46)	1000m 1:00.08 (0:11.91)	800m 0:48.17 (0:12.04)	600m 0:36.13 (0:11.83)	400m 0:24.30 (0:11.88)	Last 600m 0:36.13	
Rank	TAB	B Horse/Jockey	Barrier	Top Speed [km/h]	Fastest Section								Distance Travelled [m]
11	2	FLASH ONE HEY	1	63.9	0:11.48	1:26.76 [11]	1:12.79 [4]	1:01.31 [4]	0:49.36 [5]	0:37.40 [4]	0:25.62 [4]	0:37.40	-4
		Ron Stewart		1200m	1200m	(0:13.97)	(0:11.48)	(0:11.95)	(0:11.96)	(0:11.78)	(0:12.30)		
12	13	VICTOIRE D'AMOUR	7	63.5	0:11.46	1:27.11 [12]	1:13.43 [1]	1:01.97 [1]	0:50.06 [1]	0:38.02 [1]	0:26.19 [1]	0:38.02	-3
		Jake Bayliss		1200m	1200m	(0:13.68)	(0:11.46)	(0:11.91)	(0:12.04)	(0:11.83)	(0:12.37)		
13	12	ZONTO WILBERFORCE	4	63.3	0:11.74	1:27.21 [13]	1:12.94 [8]	1:01.20 [8]	0:49.07 [9]	0:37.01 [10]	0:25.14 [12]	0:37.01	+2
		Justin Stanley		1200m	1200m	(0:14.27)	(0:11.74)	(0:12.13)	(0:12.06)	(0:11.87)	(0:12.07)		

Scratched: Antilles (#16), Cheerful Cat (#7), Pride Of Ice (#4), Zephalong (#17)

Report Created: Sun 10 November 2024 16:45 GM (Note: Timing is based on position data)

[] Ranking at each section and finish:---- No data available at this sectionNo data available

SCN Saddle cloth number
DNF Did not finish
DNT Did not track





## Race 7: PICKERING BOOKKEEPING & ACCOUNTING SERVICES Maiden Handicap - 1400m



10 November 2024 - 16:24

Track Rating: Good 4, Weather: Overcast, Rail Position: +8m Entire

Section Field		3				200m 0:12.42 (0:12.42)			Last 600m 0:36.13	
Rank	TAB	B Horse/Jockey	Barrier	Top Speed [km/h]	Fastest Section		Margin			Distance Travelled [m]
1	15	STATE A FACT	5	64.0	0:11.50	0:12.27 [3]	1:25.22		0:35.76	
		Kyle Wilson-Taylor		Overall	1200m	(0:12.27)				
2	6	SNOW SHOW	12	65.4	0:11.44	0:12.63 [2]	1.3L		0:36.12	+1
		Jace McMurray		Overall	1200m	(0:12.63)				
3	11	RUMBLING AWAY	11	65.2	0:11.51	0:12.60 [4]	2.3L		0:35.97	+1
		Nikita Beriman		1200m	1200m	(0:12.60)				
4	14	KELLISA	10	66.1	0:11.33	0:12.88 [1]	2.5L		0:36.51	-2
		Jai Williams		1200m	1200m	(0:12.88)				
5	5	READY LIGHTLY	2	63.8	0:11.54	0:12.56 [5]	2.9L		0:36.08	-2
		Cejay Graham		Overall	1200m	(0:12.56)				
6	3	AMADOR	3	63.5	0:11.59	0:12.59 [6]	3L		0:35.87	-4
		Corey Bayliss		1200m	1200m	(0:12.59)				
7	10	CAESAR CAKE	6	63.9	0:11.53	0:12.43 [9]	3.3L		0:35.54	-1
		Cody Collis		600m	400m	(0:12.43)				
8	9	MISSILE AWAY	13	63.4	0:11.58	0:12.53 [8]	3.6L		0:35.82	+2
		Dale Smith		800m	600m	(0:12.53)				
9	8	MIGRATORY	14	62.9	0:11.72	0:12.46 [12]	7.1L		0:35.96	-3
		Micheal Hellyer		600m	400m	(0:12.46)				
10	1	I AM ETOILE	9	62.7	0:11.68	0:12.67 [11]	7.2L		0:36.34	-5
		Mark Du Plessis		1200m	600m	(0:12.67)				

Scratched: Antilles (#16), Cheerful Cat (#7), Pride Of Ice (#4), Zephalong (#17)

Report Created: Sun 10 November 2024 16:45 GM (Note: Timing is based on position data)

[] Ranking at each section and finish .:-..- No data available at this section

NA No data available at this sec

SCN Saddle cloth number
DNF Did not finish
DNT Did not track





## Race 7: PICKERING BOOKKEEPING & ACCOUNTING SERVICES Maiden Handicap - 1400m



10 November 2024 - 16:24

Track Rating: Good 4, Weather: Overcast, Rail Position: +8m Entire

Section Field		5				200m 0:12.42 (0:12.42)			Last 600m 0:36.13	
Rank	TAB	Horse/Jockey	Barrier	Top Speed [km/h]	Fastest Section		Margin			Distance Travelled [n
11	2	FLASH ONE HEY	1	63.9	0:11.48	0:13.32 [10]	8.2L		0:37.40	-4
		Ron Stewart		1200m	1200m	(0:13.32)				
12	13	VICTOIRE D'AMOUR	7	63.5	0:11.46	0:13.82 [7]	10.2L		0:38.02	-3
		Jake Bayliss		1200m	1200m	(0:13.82)				
13	12	ZONTO WILBERFORCE	4	63.3	0:11.74	0:13.07 [13]	10.7L		0:37.01	+2
		Justin Stanley		1200m	1200m	(0:13.07)				

Scratched: Antilles (#16), Cheerful Cat (#7), Pride Of Ice (#4), Zephalong (#17)

Report Created: Sun 10 November 2024 16:45 GM (Note: Timing is based on position data)

[] Ranking at each section and finish:---- No data available at this sectionNo data available

SCN Saddle cloth number
DNF Did not finish
DNT Did not track





# Horse/Jockey Name Final Rank Fastest Section Time (Section) Top Speed [km/h] (Section) Race State State A Fact 0:11.50 (1200m) 64.0 (Overall) Finished



#### Sunshine Coast QLD Professional

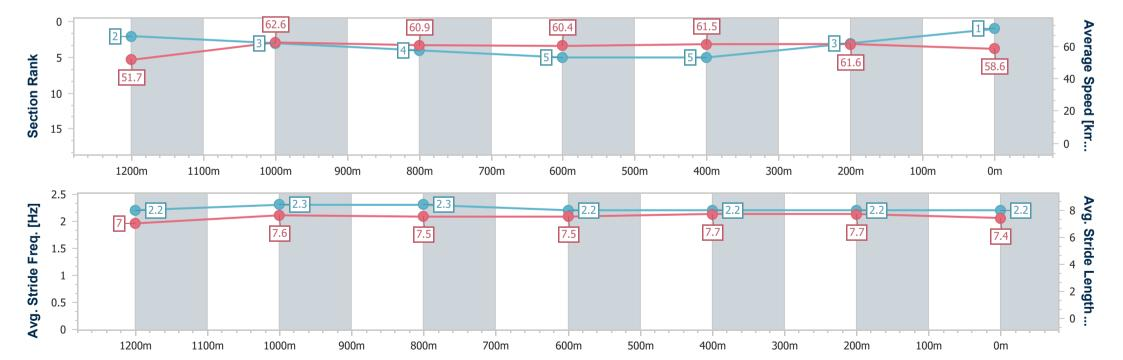
### Race 7: PICKERING BOOKKEEPING & ACCOUNTING SERVICES Maiden Handicap - 1400m



10 November 2024 - 16:24

Track Rating: Good 4, Weather: Overcast, Rail Position: +8m Entire

Section	Overall	1200m	1000m	800m	600m	400m	200m
Section Times	1:25.22 [1] (0:13.93)	1:11.29 [2] (0:11.50)	0:59.79 [3] (0:11.93)	0:47.86 [4] (0:12.10)	0:35.76 [5] (0:11.79)	0:23.97 [5] (0:11.70)	0:12.27 [3] (0:12.27)
Average Speed [km/h]	51.7	62.6	60.9	60.4	61.5	61.6	58.6
Top Speed [km/h]	64.0	63.7	61.8	61.4	62.6	63.2	60.4
Avg. Dist. to Rail [m]	5.8	3.4	2.8	2.7	1.3	1.7	2.8
Avg. Stride Freq. [Hz]	2.2	2.3	2.3	2.2	2.2	2.2	2.2
Avg. Stride Length [m]	7.0	7.6	7.5	7.5	7.7	7.7	7.4



Report Created: Sun 10 November 2024 16:45 GMT+10

[] Ranking at each section and finish

-:--- No data available at this section

NA No data available



Page 5/17



# Horse/Jockey Name Final Rank 2 Fastest Section Time (Section) Top Speed [km/h] (Section) Race State Snow Show 0:11.44 (1200m) 65.4 (Overall) Finished



#### Sunshine Coast QLD Professional

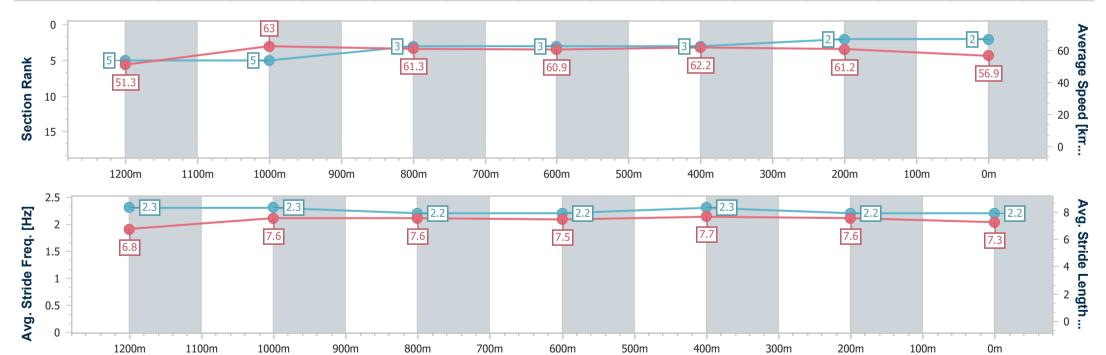
## Race 7: PICKERING BOOKKEEPING & ACCOUNTING SERVICES Maiden Handicap - 1400m



10 November 2024 - 16:24

Track Rating: Good 4, Weather: Overcast, Rail Position: +8m Entire

Section	Overall	1200m	1000m	800m	600m	400m	200m
Section Times	1:25.45 [2] (0:14.05)	1:11.40 [5] (0:11.44)	0:59.96 [5] (0:11.86)	0:48.10 [3] (0:11.98)	0:36.12 [3] (0:11.70)	0:24.42 [3] (0:11.79)	0:12.63 [2] (0:12.63)
Average Speed [km/h]	51.3	63.0	61.3	60.9	62.2	61.2	56.9
Top Speed [km/h]	65.4	65.0	62.0	62.9	63.7	62.5	59.4
Avg. Dist. to Rail [m]	11.8	5.0	3.2	2.3	2.3	3.4	4.0
Avg. Stride Freq. [Hz]	2.3	2.3	2.2	2.2	2.3	2.2	2.2
Avg. Stride Length [m]	6.8	7.6	7.6	7.5	7.7	7.6	7.3



Report Created: Sun 10 November 2024 16:45 GMT+10

[] Ranking at each section and finish

-:--- No data available at this section

NA No data available



Page 6/17



# Horse/Jockey Name Rumbling Away Final Rank 3 Fastest Section Time (Section) 0:11.51 (1200m) Top Speed [km/h] (Section) 65.2 (1200m) Race State Finished



#### **Sunshine Coast QLD Professional**

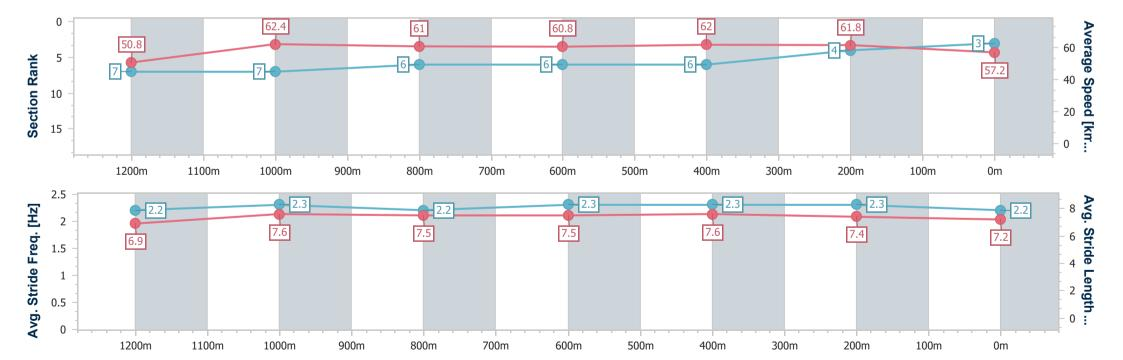
### Race 7: PICKERING BOOKKEEPING & ACCOUNTING SERVICES Maiden Handicap - 1400m



10 November 2024 - 16:24

Track Rating: Good 4, Weather: Overcast, Rail Position: +8m Entire

Section	Overall	1200m	1000m	800m	600m	400m	200m	
Section Times	1:25.65 [3] (0:14.26)	1:11.39 [7] (0:11.51)	0:59.88 [7] (0:11.88)	0:48.00 [6] (0:12.03)	0:35.97 [6] (0:11.70)	0:24.27 [6] (0:11.67)	0:12.60 [4] (0:12.60)	
Average Speed [km/h]	50.8	62.4	61.0	60.8	62.0	61.8	57.2	
Top Speed [km/h]	64.7	65.2	62.0	62.1	62.7	63.1	60.0	
Avg. Dist. to Rail [m]	8.7	2.3	2.3	2.7	1.6	2.6	5.2	
Avg. Stride Freq. [Hz]	2.2	2.3	2.2	2.3	2.3	2.3	2.2	
Avg. Stride Length [m]	6.9	7.6	7.5	7.5	7.6	7.4	7.2	



Report Created: Sun 10 November 2024 16:45 GMT+10

[] Ranking at each section and finish

-:--- No data available at this section

NA No data available



Page 7/17



Horse/Jockey Name	Kellisa
Final Rank	4
Fastest Section Time (Section)	0:11.33 (1200m)
Top Speed [km/h] (Section)	66.1 (1200m)
Race State	Finished



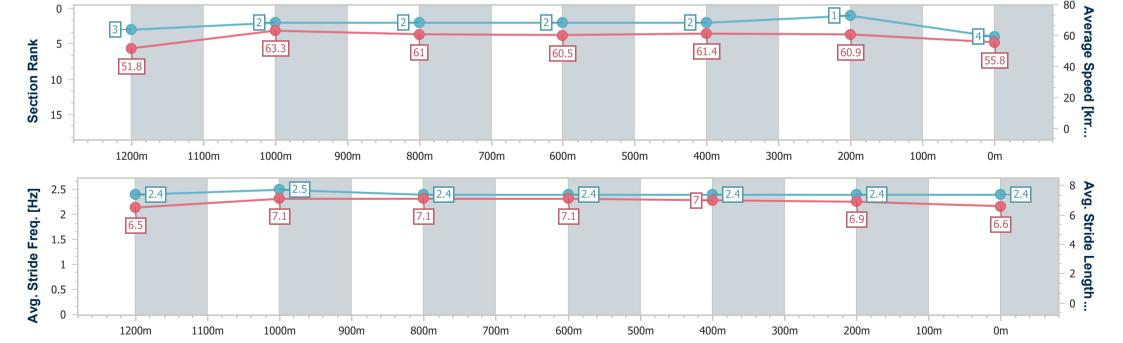
### Race 7: PICKERING BOOKKEEPING & ACCOUNTING SERVICES Maiden Handicap - 1400m



10 November 2024 - 16:24

Track Rating: Good 4, Weather: Overcast, Rail Position: +8m Entire

Section	Overall	1200m	1000m	800m	600m	400m	200m
Section Times	1:25.68 [4] (0:13.93)	1:11.75 [3] (0:11.33)	1:00.42 [2] (0:11.91)	0:48.51 [2] (0:12.00)	0:36.51 [2] (0:11.82)	0:24.69 [2] (0:11.81)	0:12.88 [1] (0:12.88)
Average Speed [km/h]	51.8	63.3	61.0	60.5	61.4	60.9	55.8
Top Speed [km/h]	66.1	66.1	62.4	61.8	62.4	62.6	59.7
Avg. Dist. to Rail [m]	8.7	3.8	2.6	1.5	1.0	1.8	1.4
Avg. Stride Freq. [Hz]	2.4	2.5	2.4	2.4	2.4	2.4	2.4
Avg. Stride Length [m]	6.5	7.1	7.1	7.1	7.0	6.9	6.6



Report Created: Sun 10 November 2024 16:45 GMT+10

[] Ranking at each section and finish

-:--- No data available at this section

NA No data available



Page 8/17



# Horse/Jockey Name Ready Lightly Final Rank 5 Fastest Section Time (Section) 0:11.54 (1200m) Top Speed [km/h] (Section) 63.8 (Overall) Race State Finished



#### **Sunshine Coast QLD Professional**

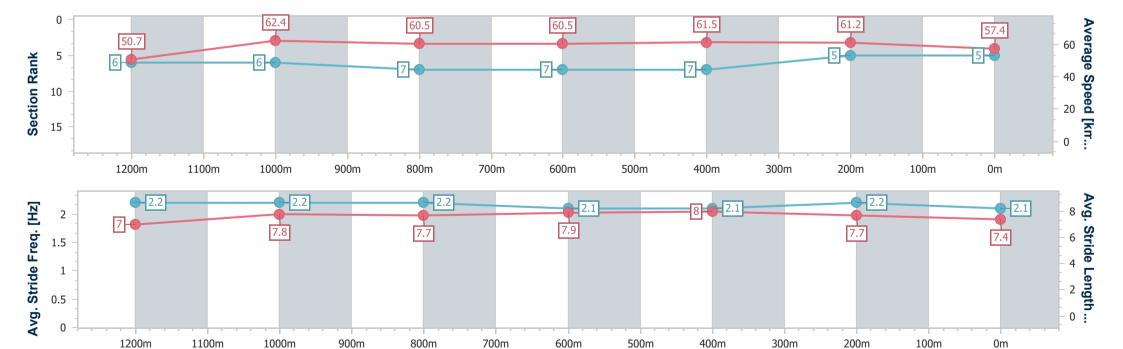
### Race 7: PICKERING BOOKKEEPING & ACCOUNTING SERVICES Maiden Handicap - 1400m



10 November 2024 - 16:24

Track Rating: Good 4, Weather: Overcast, Rail Position: +8m Entire

Section	Overall	1200m	1000m	800m	600m	400m	200m
Section Times	1:25.77 [5] (0:14.21)	1:11.56 [6] (0:11.54)	1:00.02 [6] (0:11.96)	0:48.06 [7] (0:11.98)	0:36.08 [7] (0:11.73)	0:24.35 [7] (0:11.79)	0:12.56 [5] (0:12.56)
Average Speed [km/h]	50.7	62.4	60.5	60.5	61.5	61.2	57.4
Top Speed [km/h]	63.8	63.4	61.5	62.0	62.3	62.0	59.4
Avg. Dist. to Rail [m]	3.1	2.3	2.1	1.3	0.4	2.3	3.0
Avg. Stride Freq. [Hz]	2.2	2.2	2.2	2.1	2.1	2.2	2.1
Avg. Stride Length [m]	7.0	7.8	7.7	7.9	8.0	7.7	7.4



Report Created: Sun 10 November 2024 16:45 GMT+10

[] Ranking at each section and finish

-:--- No data available at this section

NA No data available



Page 9/17



# Horse/Jockey Name Amador Final Rank 6 Fastest Section Time (Section) 0:11.59 (1200m) Top Speed [km/h] (Section) 63.5 (1200m) Race State Finished



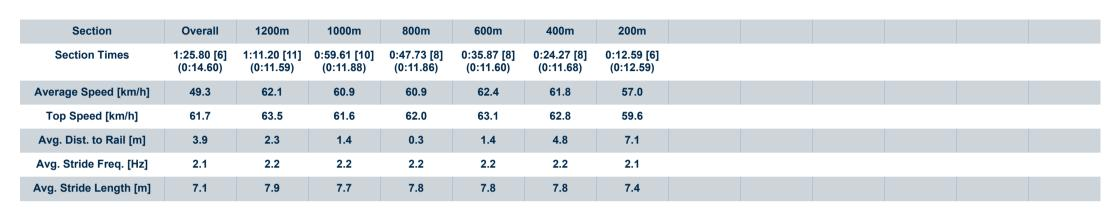
#### **Sunshine Coast QLD Professional**

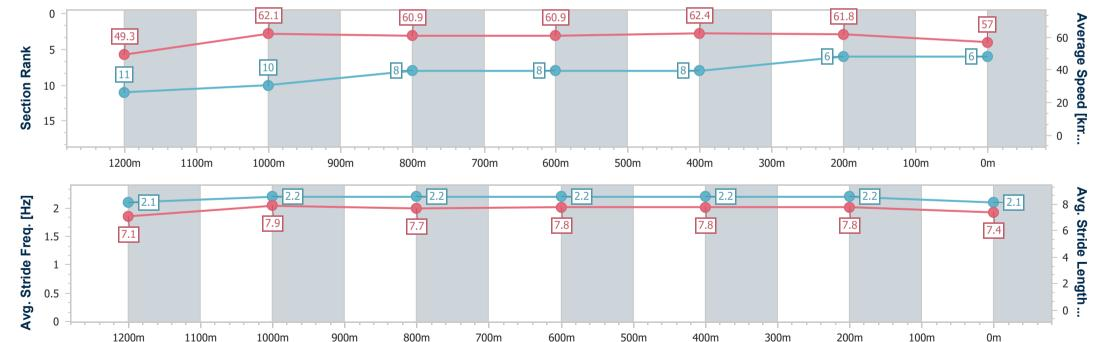
### Race 7: PICKERING BOOKKEEPING & ACCOUNTING SERVICES Maiden Handicap - 1400m



10 November 2024 - 16:24

Track Rating: Good 4, Weather: Overcast, Rail Position: +8m Entire





Report Created: Sun 10 November 2024 16:45 GMT+10

[] Ranking at each section and finish

-:--- No data available at this section

NA No data available



Page 10/17



Horse/Jockey Name	Caesar Cake
Final Rank	7
Fastest Section Time (Section)	0:11.53 (400m)
Top Speed [km/h] (Section)	63.9 (600m)
Race State	Finished



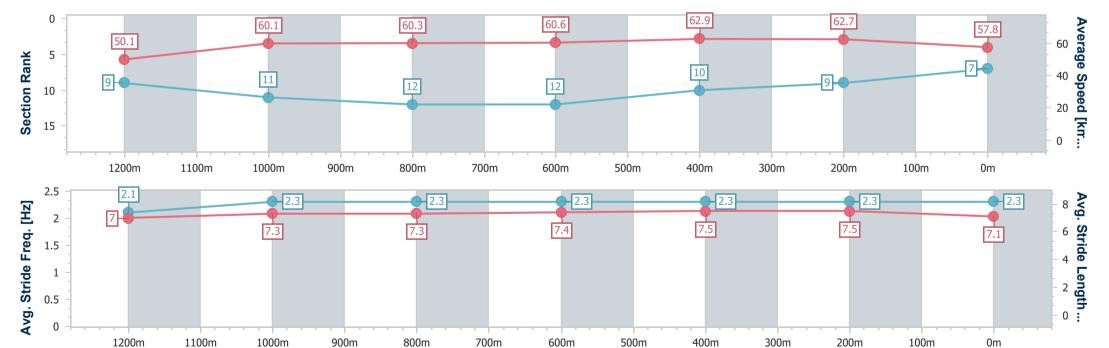
### Race 7: PICKERING BOOKKEEPING & ACCOUNTING SERVICES Maiden Handicap - 1400m



10 November 2024 - 16:24

Track Rating: Good 4, Weather: Overcast, Rail Position: +8m Entire

Section	Overall	1200m	1000m	800m	600m	400m	200m
Section Times	1:25.86 [7] (0:14.39)	1:11.47 [9] (0:11.96)	0:59.51 [11] (0:12.03)	0:47.48 [12] (0:11.94)	0:35.54 [12] (0:11.58)	0:23.96 [10] (0:11.53)	0:12.43 [9] (0:12.43)
Average Speed [km/h]	50.1	60.1	60.3	60.6	62.9	62.7	57.8
Top Speed [km/h]	61.9	61.9	61.3	62.7	63.9	63.6	61.0
Avg. Dist. to Rail [m]	6.2	3.5	2.4	0.8	2.3	6.8	9.0
Avg. Stride Freq. [Hz]	2.1	2.3	2.3	2.3	2.3	2.3	2.3
Avg. Stride Length [m]	7.0	7.3	7.3	7.4	7.5	7.5	7.1



Report Created: Sun 10 November 2024 16:45 GMT+10

[] Ranking at each section and finish

-:--- No data available at this section

NA No data available



Page 11/17



Horse/Jockey Name	Missile Away
Final Rank	8
Fastest Section Time (Section)	0:11.58 (600m)
Top Speed [km/h] (Section)	63.4 (800m)
Race State	Finished



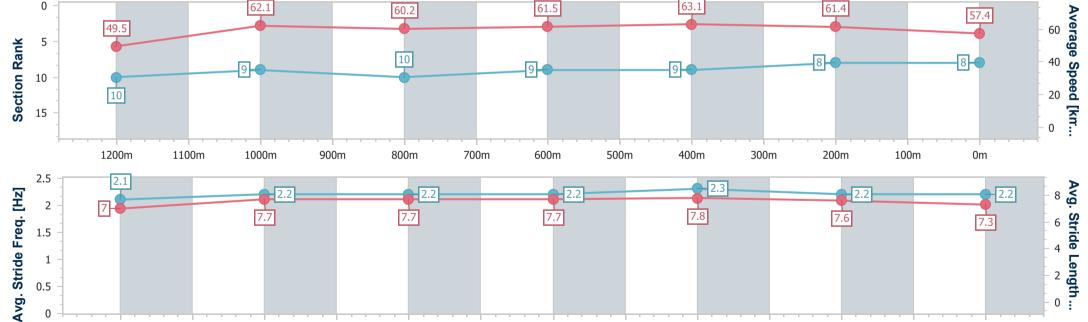
#### Race 7: PICKERING BOOKKEEPING & ACCOUNTING SERVICES Maiden Handicap - 1400m



10 November 2024 - 16:24

Track Rating: Good 4, Weather: Overcast, Rail Position: +8m Entire

Section	Overall	1200m	1000m	800m	600m	400m	200m				
Section Times	1:25.94 [8] (0:14.52)	1:11.42 [10] (0:11.62)	0:59.80 [9] (0:12.09)	0:47.71 [10] (0:11.89)	0:35.82 [9] (0:11.58)	0:24.24 [9] (0:11.71)	0:12.53 [8] (0:12.53)				
Average Speed [km/h]	49.5	62.1	60.2	61.5	63.1	61.4	57.4				
Top Speed [km/h]	62.1	62.9	60.8	63.4	63.4	63.3	59.8				
Avg. Dist. to Rail [m]	10.8	4.6	3.7	2.9	2.2	5.8	6.3				
Avg. Stride Freq. [Hz]	2.1	2.2	2.2	2.2	2.3	2.2	2.2				
Avg. Stride Length [m]	7.0	7.7	7.7	7.7	7.8	7.6	7.3				
0 -		62.1						63.1			



600m

500m

400m

Report Created: Sun 10 November 2024 16:45 GMT+10

1100m

1000m

800m

900m

700m

[] Ranking at each section and finish

No data available at this section -:----

1200m

No data available NA

0



0m

100m

200m

300m



#### Horse/Jockey Name Migratory 9 **Final Rank Fastest Section Time (Section)** 0:11.72 (400m) Top Speed [km/h] (Section) 62.9 (600m) Finished Paco Stato



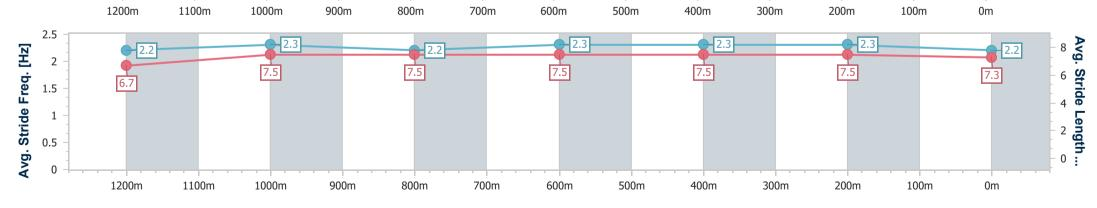
#### Sunshine Coast QLD Professional

#### Race 7: PICKERING BOOKKEEPING & ACCOUNTING **SERVICES Maiden Handicap - 1400m**



10 November 2024 - 16:24

Race	State		Finished					Track Ratin	g: Good 4, We	ather: Overcast,	Rail Position: +8	Bm Entire	
Section	Overall	1200m	1000m	800m	600m	400m	200m						
Section Times	1:26.55 [9] (0:14.68)	1:11.87 [12] (0:11.91)	0:59.96 [13] (0:12.08)	0:47.88 [13] (0:11.92)	0:35.96 [13] (0:11.78)	0:24.18 [13] (0:11.72)	0:12.46 [12] (0:12.46)						
Average Speed [km/h]	49.0	60.6	59.9	60.5	61.6	61.4	57.7						
Top Speed [km/h]	60.1	61.3	60.5	61.7	62.9	62.6	60.3						
Avg. Dist. to Rail [m]	11.5	3.8	1.9	0.6	1.2	4.2	5.3						
Avg. Stride Freq. [Hz]	2.2	2.3	2.2	2.3	2.3	2.3	2.2						
Avg. Stride Length [m]	6.7	7.5	7.5	7.5	7.5	7.5	7.3						
0 - 49 5 - 10 - 12		13		59.9		13		61.6		61.4		57.7	- 60 - 40 - 20



Report Created: Sun 10 November 2024 16:45 GMT+10

[] Ranking at each section and finish

No data available at this section -0----

No data available NA



Page 13/17



#### Horse/Jockey Name I Am Etoile **Final Rank** 10 **Fastest Section Time (Section)** 0:11.68 (600m) Top Speed [km/h] (Section) 62.7 (1200m) Paco Stato Finished



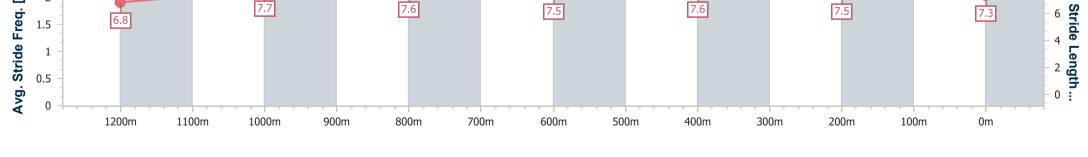
#### Sunshine Coast QLD Professional

#### Race 7: PICKERING BOOKKEEPING & ACCOUNTING SERVICES Maiden Handicap - 1400m



10 November 2024 - 16:24

	Race St	tate		Finished					Track Rating	: Good 4, Weat	ther: Overcast,	Rail Position:	+8m Entire	
Section		Overall	1200m	1000m	800m	600m	400m	200m						
Section Times	s 1	1:26.57 [10] (0:14.79)	1:11.78 [13] (0:11.72)	1:00.06 [12] (0:11.83)	0:48.23 [11] (0:11.89)	0:36.34 [11] (0:11.68)	0:24.66 [11] (0:11.99)	0:12.67 [11] (0:12.67)						
Average Speed [k	km/h]	48.7	61.4	60.9	60.8	61.8	59.9	57.0						
Top Speed [km	ı/h]	62.4	62.7	61.7	62.4	62.1	62.5	58.5						
Avg. Dist. to Rail	l [m]	6.5	1.9	1.4	0.3	0.3	0.3	0.3						
vg. Stride Freq.	[Hz]	2.1	2.2	2.2	2.2	2.3	2.2	2.2						
vg. Stride Lengt	th [m]	6.8	7.7	7.6	7.5	7.6	7.5	7.3						
0 -	13		12		60.9		60.8		61.8		59.9		10	- 6 - 4 - 2
12	200m	1100m	1000m	900m	800m	700m	600m	500m	400m	300m	200m	100m	0m	
2.5	2.1		2.2	]	2.2		2.2		2.3		2.2		2.2	2



Report Created: Sun 10 November 2024 16:45 GMT+10

Ranking at each section and finish []

No data available at this section -:----

No data available NA



Page 14/17



# Horse/Jockey Name Flash One Hey Final Rank 11 Fastest Section Time (Section) 0:11.48 (1200m) Top Speed [km/h] (Section) 63.9 (1200m) Race State Finished



#### **Sunshine Coast QLD Professional**

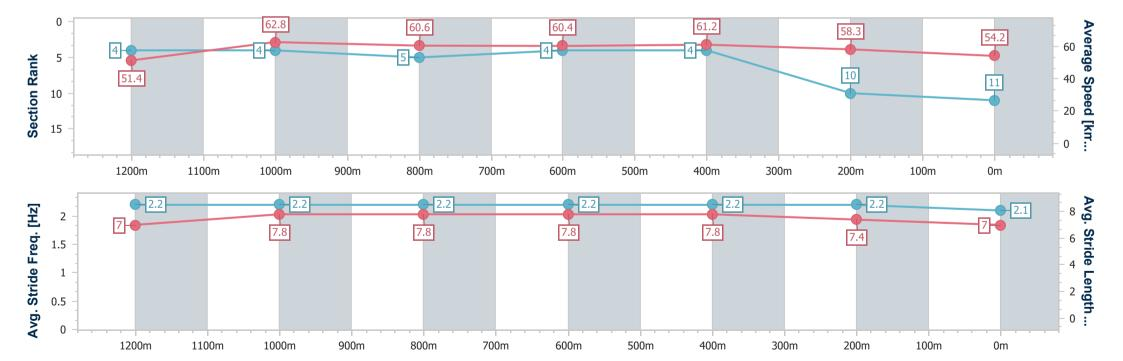
### Race 7: PICKERING BOOKKEEPING & ACCOUNTING SERVICES Maiden Handicap - 1400m



10 November 2024 - 16:24

Track Rating: Good 4, Weather: Overcast, Rail Position: +8m Entire

0 41	0	4000	4000	200	000	400	000
Section	Overall	1200m	1000m	800m	600m	400m	200m
Section Times	1:26.76 [11] (0:13.97)	1:12.79 [4] (0:11.48)	1:01.31 [4] (0:11.95)	0:49.36 [5] (0:11.96)	0:37.40 [4] (0:11.78)	0:25.62 [4] (0:12.30)	0:13.32 [10] (0:13.32)
Average Speed [km/h]	51.4	62.8	60.6	60.4	61.2	58.3	54.2
Top Speed [km/h]	63.6	63.9	61.9	61.7	61.6	61.1	55.3
Avg. Dist. to Rail [m]	2.1	2.1	2.0	0.7	0.1	1.2	3.1
Avg. Stride Freq. [Hz]	2.2	2.2	2.2	2.2	2.2	2.2	2.1
Avg. Stride Length [m]	7.0	7.8	7.8	7.8	7.8	7.4	7.0



Report Created: Sun 10 November 2024 16:45 GMT+10

[] Ranking at each section and finish

-:--- No data available at this section

NA No data available



Page 15/17



Horse/Jockey Name	Victoire D'amour
Final Rank	12
Fastest Section Time (Section)	0:11.46 (1200m)
Top Speed [km/h] (Section)	63.5 (1200m)
Race State	Finished



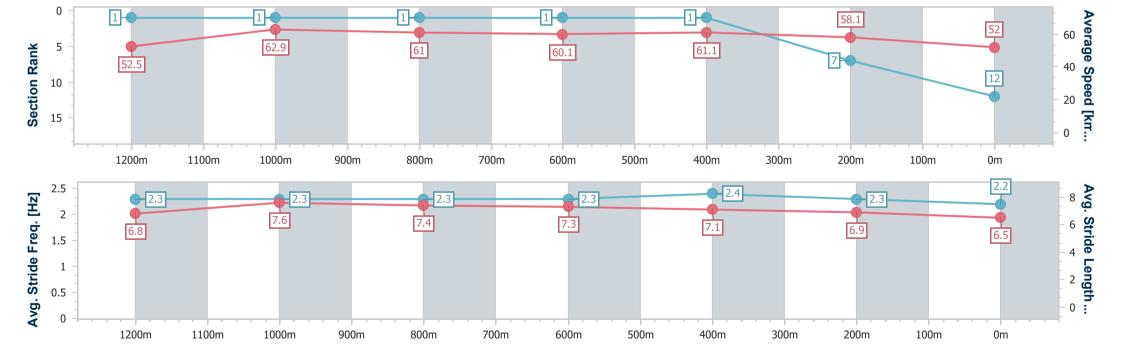
Race 7: PICKERING BOOKKEEPING & ACCOUNTING SERVICES Maiden Handicap - 1400m



10 November 2024 - 16:24

Track Rating: Good 4, Weather: Overcast, Rail Position: +8m Entire

Castian	Overell	4000	4000	000	C00	400	200
Section	Overall	1200m	1000m	800m	600m	400m	200m
Section Times	1:27.11 [12] (0:13.68)	1:13.43 [1] (0:11.46)	1:01.97 [1] (0:11.91)	0:50.06 [1] (0:12.04)	0:38.02 [1] (0:11.83)	0:26.19 [1] (0:12.37)	0:13.82 [7] (0:13.82)
Average Speed [km/h]	52.5	62.9	61.0	60.1	61.1	58.1	52.0
Top Speed [km/h]	63.3	63.5	61.8	61.1	61.7	61.1	55.3
Avg. Dist. to Rail [m]	7.0	3.2	2.1	1.3	0.5	0.8	1.6
Avg. Stride Freq. [Hz]	2.3	2.3	2.3	2.3	2.4	2.3	2.2
Avg. Stride Length [m]	6.8	7.6	7.4	7.3	7.1	6.9	6.5



Report Created: Sun 10 November 2024 16:45 GMT+10

[] Ranking at each section and finish

-:--- No data available at this section

NA No data available



Page 16/17



# Horse/Jockey Name Zonto Wilberforce Final Rank 13 Fastest Section Time (Section) 0:11.74 (1200m) Top Speed [km/h] (Section) 63.3 (1200m) Race State Finished



#### Sunshine Coast QLD Professional

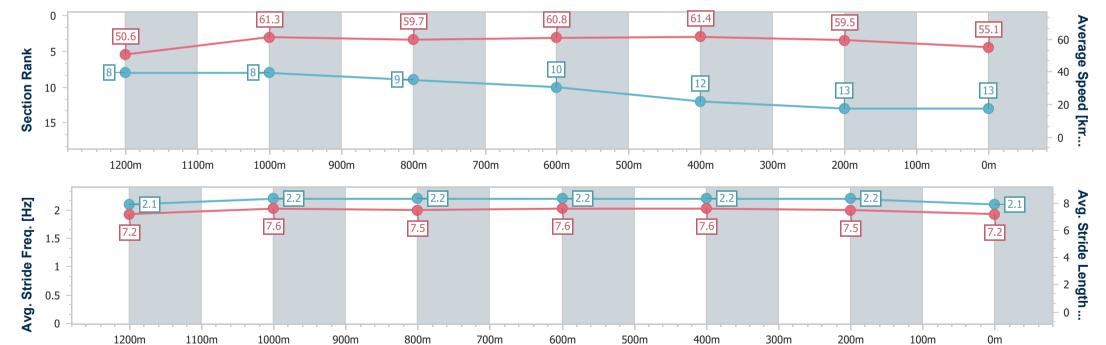
## Race 7: PICKERING BOOKKEEPING & ACCOUNTING SERVICES Maiden Handicap - 1400m



10 November 2024 - 16:24

Track Rating: Good 4, Weather: Overcast, Rail Position: +8m Entire

	Section	Overall	1200m	1000m	800m	600m	400m	200m
	Section Times	1:27.21 [13] (0:14.27)	1:12.94 [8] (0:11.74)	1:01.20 [8] (0:12.13)	0:49.07 [9] (0:12.06)	0:37.01 [10] (0:11.87)	0:25.14 [12] (0:12.07)	0:13.07 [13] (0:13.07)
A	Average Speed [km/h]	50.6	61.3	59.7	60.8	61.4	59.5	55.1
	Top Speed [km/h]	62.6	63.3	60.5	62.2	62.2	61.5	58.1
	Avg. Dist. to Rail [m]	3.5	3.0	3.0	2.8	1.9	2.8	2.5
-	Avg. Stride Freq. [Hz]	2.1	2.2	2.2	2.2	2.2	2.2	2.1
A	vg. Stride Length [m]	7.2	7.6	7.5	7.6	7.6	7.5	7.2



Report Created: Sun 10 November 2024 16:45 GMT+10

[] Ranking at each section and finish

-:--- No data available at this section

NA No data available



Page 17/17