

# Toowoomba QLD Professional Race 2: HEALTH INFORMATION SERVICES BENCHMARK 70 Handicap - 1100m

CP

16 November 2024 - 18:39

Track Rating: Good 4, Weather: Overcast, Rail Position: +3m Entire

Section Field		5				Overall 1:05.88 (0:08.56)	1000m 0:57.32 (0:10.81)	800m 0:46.51 (0:11.10)	600m 0:35.41 (0:11.49)	400m 0:23.92 (0:11.64)	200m 0:12.28 (0:12.28)		Last 600m 0:35.41	
Rank	TAB	B Horse/Jockey	Barrier	Top Speed [km/h]	Fastest Section							Margin		Distance Travelled [m]
1	6	BAUHINIA ROCK	7	69.0	0:08.56	1:05.88 [1]	0:57.32 [1]	0:46.51 [1]	0:35.41 [1]	0:23.92 [1]	0:12.28 [1]	1:05.88	0:35.41	
		Justin Stanley		1000m	Overall	(0:08.56)	(0:10.81)	(0:11.10)	(0:11.49)	(0:11.64)	(0:12.28)			
2	2	BIOGRAPHER	4	68.6	0:08.64	1:06.23 [2]	0:57.59 [3]	0:46.80 [2]	0:35.58 [2]	0:24.15 [2]	0:12.42 [2]	2L	0:35.58	+6
		Michael Murphy		1000m	Overall	(0:08.64)	(0:10.79)	(0:11.22)	(0:11.43)	(0:11.73)	(0:12.42)			
3	1	HODGSON	5	68.3	0:08.90	1:06.50 [3]	0:57.60 [4]	0:46.63 [4]	0:35.52 [4]	0:24.10 [4]	0:12.43 [3]	3.5L	0:35.52	+5
		Paul Hammersley		1000m	Overall	(0:08.90)	(0:10.97)	(0:11.11)	(0:11.42)	(0:11.67)	(0:12.43)			
4	4	DEVIL'S RITE	3	67.6	0:08.62	1:06.61 [4]	0:57.99 [2]	0:47.09 [3]	0:35.89 [3]	0:24.32 [3]	0:12.42 [4]	4L	0:35.89	+4
		Jake Molloy		1000m	Overall	(0:08.62)	(0:10.90)	(0:11.20)	(0:11.57)	(0:11.90)	(0:12.42)			
5	8	VAST KAMA	1	67.7	0:09.17	1:06.65 [5]	0:57.48 [6]	0:46.75 [5]	0:35.59 [5]	0:23.94 [6]	0:12.25 [5]	4.2L	0:35.59	+1
		Madeleine Wishart		1000m	Overall	(0:09.17)	(0:10.73)	(0:11.16)	(0:11.65)	(0:11.69)	(0:12.25)			
6	11	OVERSEAS	6	68.7	0:09.19	1:06.82 [6]	0:57.63 [7]	0:46.49 [7]	0:35.36 [7]	0:23.82 [7]	0:12.37 [6]	5.2L	0:35.36	+9
		Karl Zechner		800m	Overall	(0:09.19)	(0:11.14)	(0:11.13)	(0:11.54)	(0:11.45)	(0:12.37)			
7	5	SHOCK AND AWE	2	66.9	0:09.05	1:07.62 [7]	0:58.57 [5]	0:47.51 [6]	0:36.53 [6]	0:25.00 [5]	0:12.88 [7]	9.7L	0:36.53	+7
		Dylan Bennett		1000m	Overall	(0:09.05)	(0:11.06)	(0:10.98)	(0:11.53)	(0:12.12)	(0:12.88)			

Scratched: Groomed (#3), Ten Trinity Square (#7), Kwami (#9), Rowdash (#10)

Report Created: Sat 16 November 2024 20:15 GMT (Note: Timing is based on position data)

[] Ranking at each section and finish :--.- No data available at this section

No data available

NA

SCN Saddle cloth number
DNF Did not finish
DNT Did not track





Horse/Jockey Name	Bauhinia Rock
Final Rank	1
Fastest Section Time (Section)	0:08.56 (Overall)
Top Speed [km/h] (Section)	69.0 (1000m)
Race State	Finished



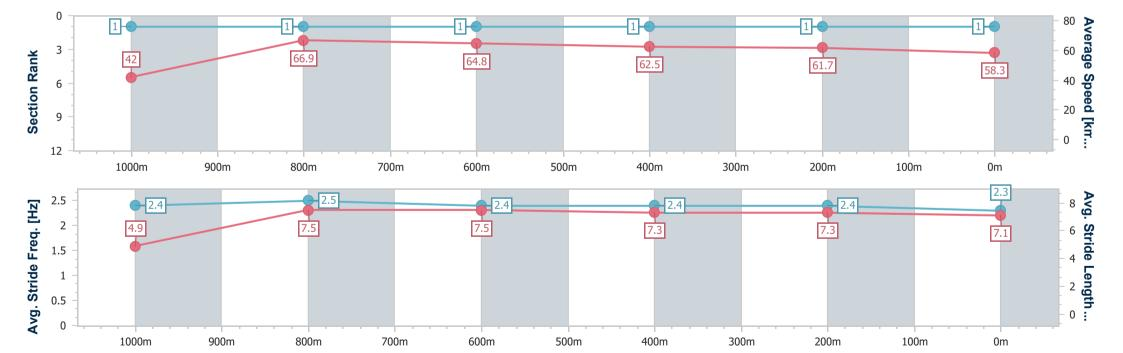
## Race 2: HEALTH INFORMATION SERVICES BENCHMARK 70 Handicap - 1100m



16 November 2024 - 18:39

Track Rating: Good 4, Weather: Overcast, Rail Position: +3m Entire

Section	Overall	1000m	800m	600m	400m	200m
Section Times	1:05.88 [1] (0:08.56)	0:57.32 [1] (0:10.81)	0:46.51 [1] (0:11.10)	0:35.41 [1] (0:11.49)	0:23.92 [1] (0:11.64)	0:12.28 [1] (0:12.28)
Average Speed [km/h]	42.0	66.9	64.8	62.5	61.7	58.3
Top Speed [km/h]	65.4	69.0	65.7	64.3	63.2	60.6
Avg. Dist. to Rail [m]	7.7	2.3	0.2	0.8	0.8	0.6
Avg. Stride Freq. [Hz]	2.4	2.5	2.4	2.4	2.4	2.3
Avg. Stride Length [m]	4.9	7.5	7.5	7.3	7.3	7.1



Report Created: Sat 16 November 2024 20:15 GMT+10

[] Ranking at each section and finish

-:--- No data available at this section

NA No data available



Page 2/8



Horse/Jockey Name	Biographer
Final Rank	2
Fastest Section Time (Section)	0:08.64 (Overall)
Top Speed [km/h] (Section)	68.6 (1000m)
Race State	Finished



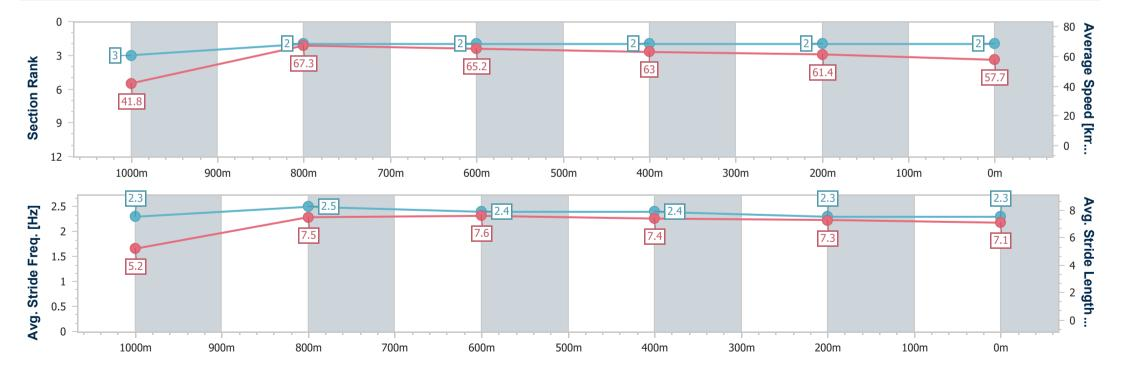
## Race 2: HEALTH INFORMATION SERVICES BENCHMARK 70 Handicap - 1100m



16 November 2024 - 18:39

Track Rating: Good 4, Weather: Overcast, Rail Position: +3m Entire

Section	Overall	1000m	800m	600m	400m	200m
Section Times	1:06.23 [2] (0:08.64)	0:57.59 [3] (0:10.79)	0:46.80 [2] (0:11.22)	0:35.58 [2] (0:11.43)	0:24.15 [2] (0:11.73)	0:12.42 [2] (0:12.42)
Average Speed [km/h]	41.8	67.3	65.2	63.0	61.4	57.7
Top Speed [km/h]	64.9	68.6	67.5	64.4	62.8	59.8
Avg. Dist. to Rail [m]	4.3	1.9	3.5	0.7	0.3	0.8
Avg. Stride Freq. [Hz]	2.3	2.5	2.4	2.4	2.3	2.3
Avg. Stride Length [m]	5.2	7.5	7.6	7.4	7.3	7.1



Report Created: Sat 16 November 2024 20:15 GMT+10

[] Ranking at each section and finish

-:--- No data available at this section

NA No data available





# Horse/Jockey Name Final Rank Fastest Section Time (Section) Top Speed [km/h] (Section) Race State Hodgson 0:08.90 (Overall) 68.3 (1000m) Finished



# Toowoomba QLD Professional

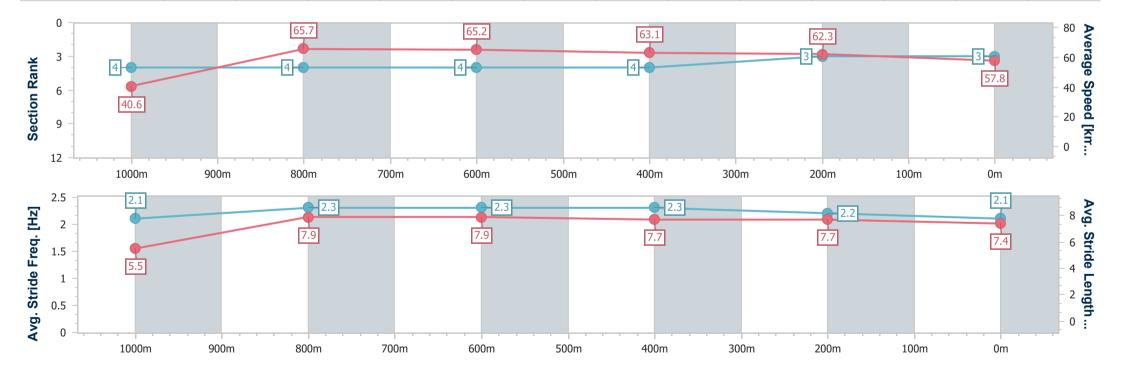
## Race 2: HEALTH INFORMATION SERVICES BENCHMARK 70 Handicap - 1100m



16 November 2024 - 18:39

Track Rating: Good 4, Weather: Overcast, Rail Position: +3m Entire

Section	Overall	1000m	800m	600m	400m	200m				
Section Times	1:06.50 [3] (0:08.90)	0:57.60 [4] (0:10.97)	0:46.63 [4] (0:11.11)	0:35.52 [4] (0:11.42)	0:24.10 [4] (0:11.67)	0:12.43 [3] (0:12.43)				
Average Speed [km/h]	40.6	65.7	65.2	63.1	62.3	57.8				
Top Speed [km/h]	62.8	68.3	67.3	64.6	64.1	60.0				
Avg. Dist. to Rail [m]	5.7	1.4	1.1	0.5	2.0	2.8				
Avg. Stride Freq. [Hz]	2.1	2.3	2.3	2.3	2.2	2.1				
Avg. Stride Length [m]	5.5	7.9	7.9	7.7	7.7	7.4				



Report Created: Sat 16 November 2024 20:15 GMT+10

[] Ranking at each section and finish

-:--- No data available at this section

NA No data available





Horse/Jockey Name	Devil's Rite
Final Rank	4
Fastest Section Time (Section)	0:08.62 (Overall)
Top Speed [km/h] (Section)	67.6 (1000m)
Race State	Finished



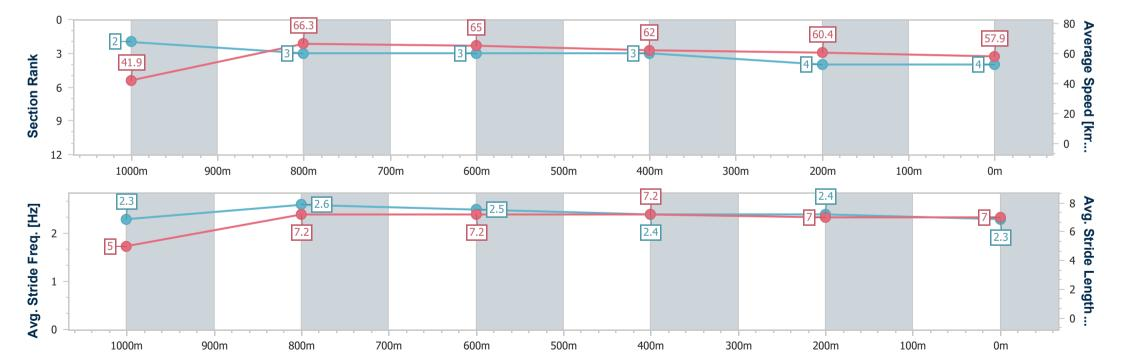
## Race 2: HEALTH INFORMATION SERVICES BENCHMARK 70 Handicap - 1100m



16 November 2024 - 18:39

Track Rating: Good 4, Weather: Overcast, Rail Position: +3m Entire

Section	Overall	1000m	800m	600m	400m	200m			
Section Times	1:06.61 [4] (0:08.62)	0:57.99 [2] (0:10.90)	0:47.09 [3] (0:11.20)	0:35.89 [3] (0:11.57)	0:24.32 [3] (0:11.90)	0:12.42 [4] (0:12.42)			
Average Speed [km/h]	41.9	66.3	65.0	62.0	60.4	57.9			
Top Speed [km/h]	64.0	67.6	66.4	64.1	62.4	59.8			
Avg. Dist. to Rail [m]	5.3	2.2	1.7	0.3	0.5	0.2			
Avg. Stride Freq. [Hz]	2.3	2.6	2.5	2.4	2.4	2.3			
Avg. Stride Length [m]	5.0	7.2	7.2	7.2	7.0	7.0			



Report Created: Sat 16 November 2024 20:15 GMT+10

[] Ranking at each section and finish

-:--- No data available at this section

NA No data available



Page 5/8



Horse/Jockey Name	Vast Kama
Final Rank	5
Fastest Section Time (Section)	0:09.17 (Overall)
Top Speed [km/h] (Section)	67.7 (1000m)
Race State	Finished



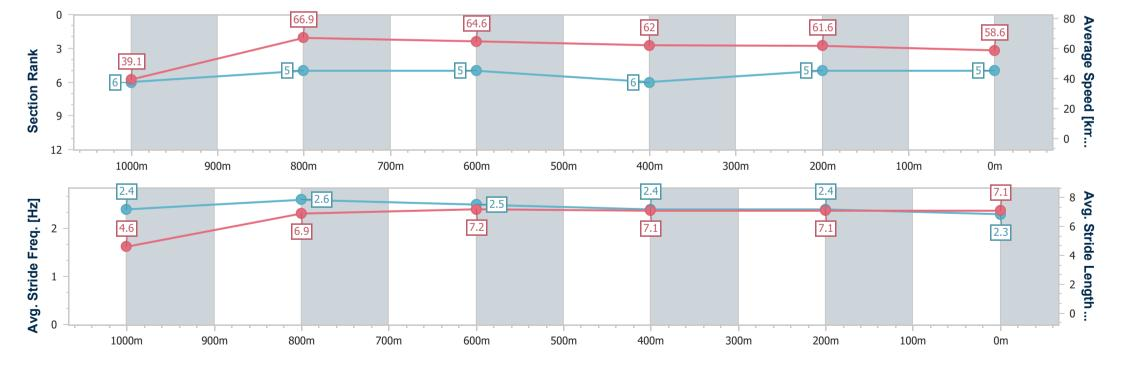
## Race 2: HEALTH INFORMATION SERVICES BENCHMARK 70 Handicap - 1100m



16 November 2024 - 18:39

Track Rating: Good 4, Weather: Overcast, Rail Position: +3m Entire

	Section	Overall	1000m	800m	600m	400m	200m
Se	ection Times	1:06.65 [5] (0:09.17)	0:57.48 [6] (0:10.73)	0:46.75 [5] (0:11.16)	0:35.59 [5] (0:11.65)	0:23.94 [6] (0:11.69)	0:12.25 [5] (0:12.25)
Avera	ge Speed [km/h]	39.1	66.9	64.6	62.0	61.6	58.6
Тор	Speed [km/h]	63.8	67.7	67.6	64.0	63.1	61.4
Avg.	Dist. to Rail [m]	4.4	1.7	0.7	0.3	0.8	2.4
Avg.	Stride Freq. [Hz]	2.4	2.6	2.5	2.4	2.4	2.3
Avg. S	stride Length [m]	4.6	6.9	7.2	7.1	7.1	7.1



Report Created: Sat 16 November 2024 20:15 GMT+10

[] Ranking at each section and finish

-:--- No data available at this section

NA No data available



Page 6/8



Horse/Jockey Name	Overseas
Final Rank	6
Fastest Section Time (Section)	0:09.19 (Overall)
Top Speed [km/h] (Section)	68.7 (800m)
Race State	Finished



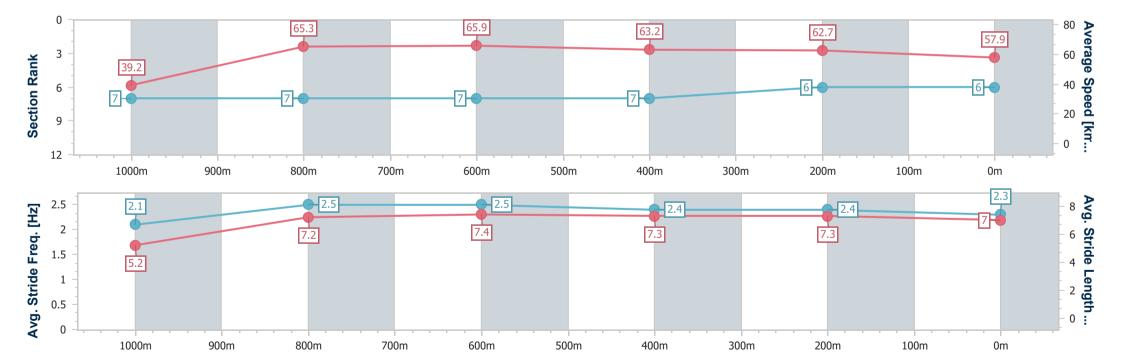
## Race 2: HEALTH INFORMATION SERVICES BENCHMARK 70 Handicap - 1100m



16 November 2024 - 18:39

Track Rating: Good 4, Weather: Overcast, Rail Position: +3m Entire

Section	Overall	1000m	800m	600m	400m	200m			
Section Times	1:06.82 [6] (0:09.19)	0:57.63 [7] (0:11.14)	0:46.49 [7] (0:11.13)	0:35.36 [7] (0:11.54)	0:23.82 [7] (0:11.45)	0:12.37 [6] (0:12.37)			
Average Speed [km/h]	39.2	65.3	65.9	63.2	62.7	57.9			
Top Speed [km/h]	61.1	68.5	68.7	64.9	64.1	60.9			
Avg. Dist. to Rail [m]	5.7	2.1	5.6	2.4	0.7	0.3			
Avg. Stride Freq. [Hz]	2.1	2.5	2.5	2.4	2.4	2.3			
Avg. Stride Length [m]	5.2	7.2	7.4	7.3	7.3	7.0			



Report Created: Sat 16 November 2024 20:15 GMT+10

[] Ranking at each section and finish

-:--- No data available at this section

NA No data available





Horse/Jockey Name	Shock And Awe
Final Rank	7
Fastest Section Time (Section)	0:09.05 (Overall)
Top Speed [km/h] (Section)	66.9 (1000m)
Race State	Finished



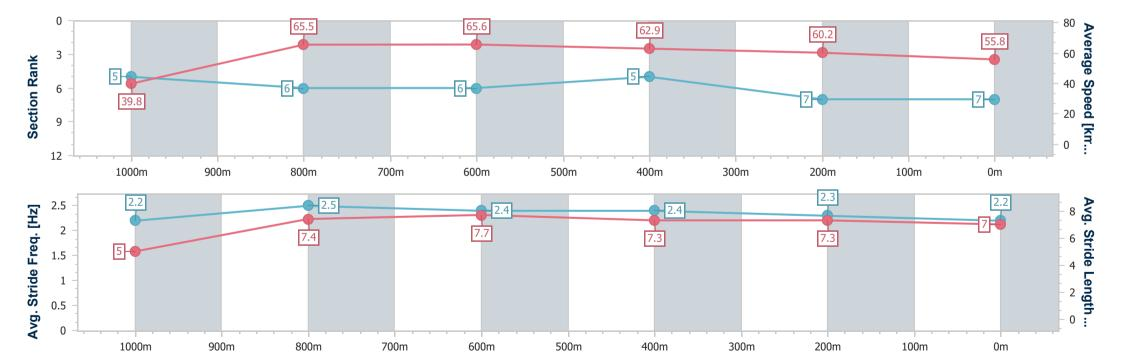
## Race 2: HEALTH INFORMATION SERVICES BENCHMARK 70 Handicap - 1100m



16 November 2024 - 18:39

Track Rating: Good 4, Weather: Overcast, Rail Position: +3m Entire

	Section	Overall	1000m	800m	600m	400m	200m
	Section Times	1:07.62 [7] (0:09.05)	0:58.57 [5] (0:11.06)	0:47.51 [6] (0:10.98)	0:36.53 [6] (0:11.53)	0:25.00 [5] (0:12.12)	0:12.88 [7] (0:12.88)
A۱	verage Speed [km/h]	39.8	65.5	65.6	62.9	60.2	55.8
	Top Speed [km/h]	62.0	66.9	66.6	64.5	61.9	57.8
A	vg. Dist. to Rail [m]	4.3	1.5	0.6	1.5	3.4	3.2
A	vg. Stride Freq. [Hz]	2.2	2.5	2.4	2.4	2.3	2.2
Av	g. Stride Length [m]	5.0	7.4	7.7	7.3	7.3	7.0



Report Created: Sat 16 November 2024 20:15 GMT+10

[] Ranking at each section and finish

-:--- No data available at this section

NA No data available



Page 8/8