

Townsville QLD Professional

Race 2: A. GABRIELLI CONSTRUCTIONS - FESTIVE SEASON Maiden Handicap - 1300m

17 November 2024 - 13:41



Track Rating: Good 4, Weather: Fine, Rail Position: +4m 1000m-0m, +0m Remainder

| Section Field | | 5 | | | | Overall 1:16.79 (0:09.25) | 1200m 1:07.54 (0:10.32) | 1000m 0:57.22 (0:10.78) | 800m 0:46.44 (0:11.10) | 600m 0:35.34 (0:11.30) | 400m 0:24.04 (0:11.72) | Last 600m 0:35.34 | |
|---------------|-----|-----------------|---------|---------------------|--------------------|---------------------------------|-------------------------------|-------------------------------|------------------------------|------------------------------|------------------------------|----------------------|---------------------------|
| Rank | TAB | B Horse/Jockey | Barrier | Top Speed [km/h] | Fastest Section | | | | | | | | Distance Travelled [m] |
| 1 | 1 | TAMBO'S JUSTICE | 8 | 71.0 | 0:09.25 | 1:16.79 [1] | 1:07.54 [1] | 0:57.22 [1] | 0:46.44 [1] | 0:35.34 [1] | 0:24.04 [1] | 0:35.34 | |
| | | Ryan Wiggins | | 1200m | Overall | (0:09.25) | (0:10.32) | (0:10.78) | (0:11.10) | (0:11.30) | (0:11.72) | | |
| 2 | 3 | LOOMING ONE | 2 | 70.3 | 0:09.55 | 1:17.64 [2] | 1:08.09 [4] | 0:57.72 [3] | 0:47.05 [3] | 0:35.84 [3] | 0:24.33 [2] | 0:35.84 | +0 |
| | | Lacey Morrison | | 1200m | Overall | (0:09.55) | (0:10.37) | (0:10.67) | (0:11.21) | (0:11.51) | (0:11.85) | | |
| 3 | 2 | BUBBLES'N'FROTH | 3 | 69.3 | 0:09.60 | 1:18.11 [3] | 1:08.51 [5] | 0:57.99 [4] | 0:47.34 [4] | 0:36.22 [4] | 0:24.71 [4] | 0:36.22 | -1 |
| | | Graham Kliese | | 1200m | Overall | (0:09.60) | (0:10.52) | (0:10.65) | (0:11.12) | (0:11.51) | (0:12.09) | | |
| 4 | 5 | BRAMBLE | 7 | 70.3 | 0:09.43 | 1:18.38 [4] | 1:08.95 [2] | 0:58.59 [2] | 0:47.94 [2] | 0:36.72 [2] | 0:25.02 [3] | 0:36.72 | +2 |
| | | Jackson Murphy | | 1200m | Overall | (0:09.43) | (0:10.36) | (0:10.65) | (0:11.22) | (0:11.70) | (0:12.10) | | |
| 5 | 7 | FIGHTING EDGE | 6 | 67.8 | 0:09.68 | 1:18.54 [5] | 1:08.86 [7] | 0:58.00 [7] | 0:47.19 [7] | 0:35.97 [7] | 0:24.46 [7] | 0:35.97 | +8 |
| | | Adam Sewell | | 1000m | Overall | (0:09.68) | (0:10.86) | (0:10.81) | (0:11.22) | (0:11.51) | (0:11.92) | | |
| 6 | 8 | ARTURETTA | 4 | 68.2 | 0:09.46 | 1:18.64 [6] | 1:09.18 [3] | 0:58.28 [6] | 0:47.48 [6] | 0:36.20 [6] | 0:24.64 [5] | 0:36.20 | +5 |
| | | Isabella Teh | | 1200m | Overall | (0:09.46) | (0:10.90) | (0:10.80) | (0:11.28) | (0:11.56) | (0:11.93) | | |
| 7 | 9 | ELIZABETHAN | 1 | 68.5 | 0:09.61 | 1:19.24 [7] | 1:09.63 [6] | 0:58.92 [5] | 0:48.22 [5] | 0:36.98 [5] | 0:25.20 [6] | 0:36.98 | -1 |
| | | Denicious Smith | | 1200m | Overall | (0:09.61) | (0:10.71) | (0:10.70) | (0:11.24) | (0:11.78) | (0:12.23) | | |
| 8 | 4 | FAITH OVER FEAR | 5 | 68.0 | 0:09.75 | 1:19.38 [8] | 1:09.63 [8] | 0:58.79 [8] | 0:48.01 [8] | 0:36.68 [8] | 0:25.14 [8] | 0:36.68 | +10 |
| | | Nathan Thomas | | 1200m | Overall | (0:09.75) | (0:10.84) | (0:10.78) | (0:11.33) | (0:11.54) | (0:11.93) | | |

Scratched: Madnus Lee (#6)

NA

Report Created: Sun 17 November 2024 14:03 GM (Note: Timing is based on position data)

[] Ranking at each section and finish .:-..- No data available at this section

No data available

SCN Saddle cloth number
DNF Did not finish
DNT Did not track





Townsville QLD Professional

Race 2: A. GABRIELLI CONSTRUCTIONS - FESTIVE SEASON Maiden Handicap - 1300m

17 November 2024 - 13:41



17 November 2024 - 13.41

Track Rating: Good 4, Weather: Fine, Rail Position: +4m 1000m-0m, +0m Remainder

 Section
 200m
 Last 600m

 Field Times
 0:12.32 (0:12.32)
 0:35.34

| Rank | TAB | Horse/Jockey | Barrier | Top Speed [km/h] | Fastest Section | | Margin | | | Distance Travelled [m] |
|------|-----|-----------------|---------|---------------------|--------------------|-------------|---------|--|---------|---------------------------|
| 1 | 1 | TAMBO'S JUSTICE | 8 | 71.0 | 0:09.25 | 0:12.32 [1] | 1:16.79 | | 0:35.34 | |
| | | Ryan Wiggins | | 1200m | Overall | (0:12.32) | | | | |
| 2 | 3 | LOOMING ONE | 2 | 70.3 | 0:09.55 | 0:12.48 [2] | 4.97L | | 0:35.84 | +0 |
| | | Lacey Morrison | | 1200m | Overall | (0:12.48) | | | | |
| 3 | 2 | BUBBLES'N'FROTH | 3 | 69.3 | 0:09.60 | 0:12.62 [4] | 7.74L | | 0:36.22 | -1 |
| | | Graham Kliese | | 1200m | Overall | (0:12.62) | | | | |
| 4 | 5 | BRAMBLE | 7 | 70.3 | 0:09.43 | 0:12.92 [3] | 9.35L | | 0:36.72 | +2 |
| | | Jackson Murphy | | 1200m | Overall | (0:12.92) | | | | |
| 5 | 7 | FIGHTING EDGE | 6 | 67.8 | 0:09.68 | 0:12.54 [6] | 10.27L | | 0:35.97 | +8 |
| | | Adam Sewell | | 1000m | Overall | (0:12.54) | | | | |
| 6 | 8 | ARTURETTA | 4 | 68.2 | 0:09.46 | 0:12.71 [5] | 10.87L | | 0:36.20 | +5 |
| | | Isabella Teh | | 1200m | Overall | (0:12.71) | | | | |
| 7 | 9 | ELIZABETHAN | 1 | 68.5 | 0:09.61 | 0:12.97 [8] | 14.39L | | 0:36.98 | -1 |
| | | Denicious Smith | | 1200m | Overall | (0:12.97) | | | | |
| 8 | 4 | FAITH OVER FEAR | 5 | 68.0 | 0:09.75 | 0:13.21 [7] | 15.22L | | 0:36.68 | +10 |
| | | Nathan Thomas | | 1200m | Overall | (0:13.21) | | | | |

Scratched: Madnus Lee (#6)

NA

Report Created: Sun 17 November 2024 14:03 GM (Note: Timing is based on position data)

[] Ranking at each section and finish .:-..- No data available at this section

No data available

SCN Saddle cloth number
DNF Did not finish
DNT Did not track





Horse/Jockey Name Tambo's Justice Final Rank 1 Fastest Section Time (Section) Top Speed [km/h] (Section) Race State Tambo's Justice 0:09.25 (Overall) 71.0 (1200m) Finished



Townsville QLD Professional

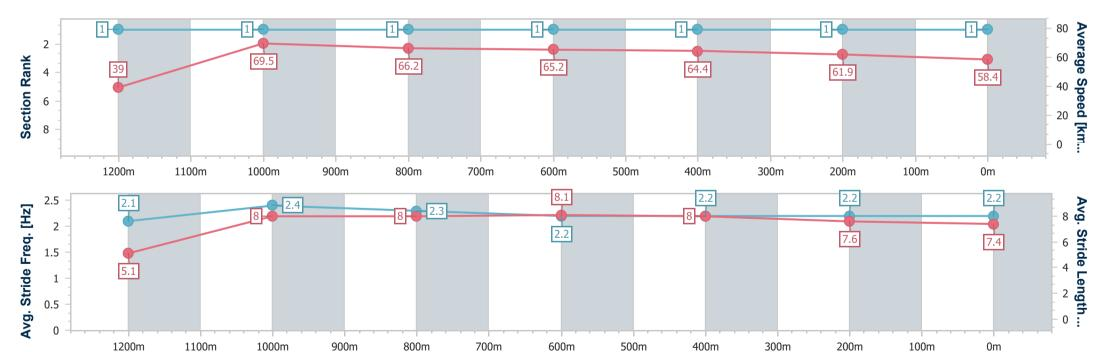
Race 2: A. GABRIELLI CONSTRUCTIONS - FESTIVE SEASON Maiden Handicap - 1300m



17 November 2024 - 13:41

Track Rating: Good 4, Weather: Fine, Rail Position: +4m 1000m-0m, +0m Remainder

| Section | Overall | 1200m | 1000m | 800m | 600m | 400m | 200m |
|------------------------|--------------------------|--------------------------|--------------------------|--------------------------|--------------------------|--------------------------|--------------------------|
| Section Times | 1:16.79 [1] (0:09.25) | 1:07.54 [1] (0:10.32) | 0:57.22 [1] (0:10.78) | 0:46.44 [1] (0:11.10) | 0:35.34 [1] (0:11.30) | 0:24.04 [1] (0:11.72) | 0:12.32 [1] (0:12.32) |
| Average Speed [km/h] | 39.0 | 69.5 | 66.2 | 65.2 | 64.4 | 61.9 | 58.4 |
| Top Speed [km/h] | 68.1 | 71.0 | 67.4 | 66.3 | 65.9 | 62.9 | 61.2 |
| Avg. Dist. to Rail [m] | 13.9 | 2.6 | 1.9 | 0.9 | 2.2 | 3.4 | 4.0 |
| Avg. Stride Freq. [Hz] | 2.1 | 2.4 | 2.3 | 2.2 | 2.2 | 2.2 | 2.2 |
| Avg. Stride Length [m] | 5.1 | 8.0 | 8.0 | 8.1 | 8.0 | 7.6 | 7.4 |



Report Created: Sun 17 November 2024 14:03 GMT+10

[] Ranking at each section and finish

-:--- No data available at this section

NA No data available



Page 3/10



Horse/Jockey Name Final Rank 2 Fastest Section Time (Section) Top Speed [km/h] (Section) Race State Looming One 2 70.09.55 (Overall) 70.3 (1200m) Finished



Townsville QLD Professional

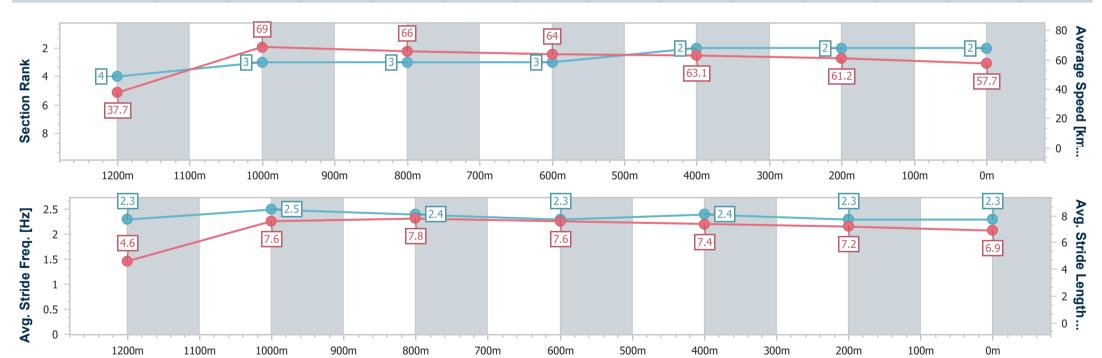
Race 2: A. GABRIELLI CONSTRUCTIONS - FESTIVE SEASON Maiden Handicap - 1300m



17 November 2024 - 13:41

Track Rating: Good 4, Weather: Fine, Rail Position: +4m 1000m-0m, +0m Remainder

| Section | Overall | 1200m | 1000m | 800m | 600m | 400m | 200m |
|------------------------|--------------------------|--------------------------|--------------------------|--------------------------|--------------------------|--------------------------|--------------------------|
| Section Times | 1:17.64 [2] (0:09.55) | 1:08.09 [4] (0:10.37) | 0:57.72 [3] (0:10.67) | 0:47.05 [3] (0:11.21) | 0:35.84 [3] (0:11.51) | 0:24.33 [2] (0:11.85) | 0:12.48 [2] (0:12.48) |
| Average Speed [km/h] | 37.7 | 69.0 | 66.0 | 64.0 | 63.1 | 61.2 | 57.7 |
| Top Speed [km/h] | 66.1 | 70.3 | 68.4 | 65.1 | 64.2 | 62.8 | 60.0 |
| Avg. Dist. to Rail [m] | 6.1 | 2.8 | 4.5 | 0.9 | 2.2 | 4.0 | 3.8 |
| Avg. Stride Freq. [Hz] | 2.3 | 2.5 | 2.4 | 2.3 | 2.4 | 2.3 | 2.3 |
| Avg. Stride Length [m] | 4.6 | 7.6 | 7.8 | 7.6 | 7.4 | 7.2 | 6.9 |



Report Created: Sun 17 November 2024 14:03 GMT+10

[] Ranking at each section and finish

-:--- No data available at this section

NA No data available



Page 4/10



Horse/Jockey Name Bubbles'n'froth Final Rank Fastest Section Time (Section) Top Speed [km/h] (Section) Race State Bubbles'n'froth 0:09.60 (Overall) 69.3 (1200m) Finished



Townsville QLD Professional

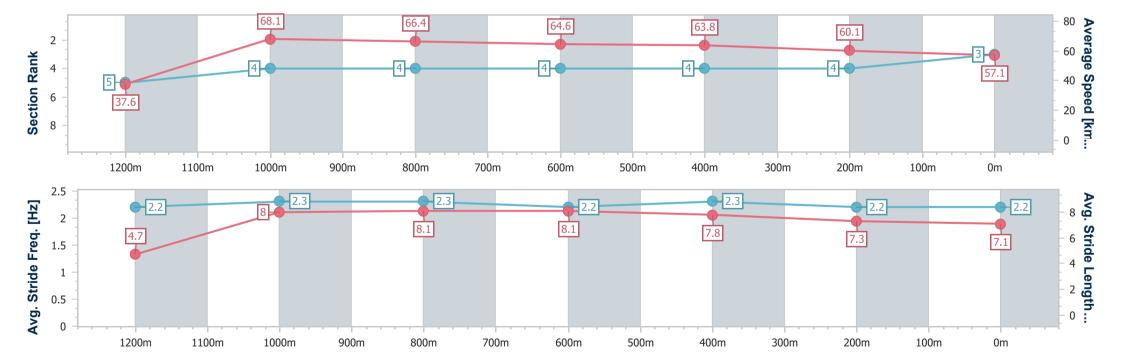
Race 2: A. GABRIELLI CONSTRUCTIONS - FESTIVE SEASON Maiden Handicap - 1300m



17 November 2024 - 13:41

Track Rating: Good 4, Weather: Fine, Rail Position: +4m 1000m-0m, +0m Remainder

| Section | Overall | 1200m | 1000m | 800m | 600m | 400m | 200m |
|------------------------|--------------------------|--------------------------|--------------------------|--------------------------|--------------------------|--------------------------|--------------------------|
| Section Times | 1:18.11 [3] (0:09.60) | 1:08.51 [5] (0:10.52) | 0:57.99 [4] (0:10.65) | 0:47.34 [4] (0:11.12) | 0:36.22 [4] (0:11.51) | 0:24.71 [4] (0:12.09) | 0:12.62 [4] (0:12.62) |
| Average Speed [km/h] | 37.6 | 68.1 | 66.4 | 64.6 | 63.8 | 60.1 | 57.1 |
| Top Speed [km/h] | 65.9 | 69.3 | 68.6 | 65.6 | 64.6 | 62.0 | 59.5 |
| Avg. Dist. to Rail [m] | 7.2 | 1.7 | 3.6 | 0.9 | 3.6 | 6.4 | 6.4 |
| Avg. Stride Freq. [Hz] | 2.2 | 2.3 | 2.3 | 2.2 | 2.3 | 2.2 | 2.2 |
| Avg. Stride Length [m] | 4.7 | 8.0 | 8.1 | 8.1 | 7.8 | 7.3 | 7.1 |



Report Created: Sun 17 November 2024 14:03 GMT+10

[] Ranking at each section and finish

-:--- No data available at this section

NA No data available



Page 5/10



Horse/Jockey Name Final Rank Fastest Section Time (Section) Top Speed [km/h] (Section) Race State Bramble 0:09.43 (Overall) 70.3 (1200m) Finished



Townsville QLD Professional

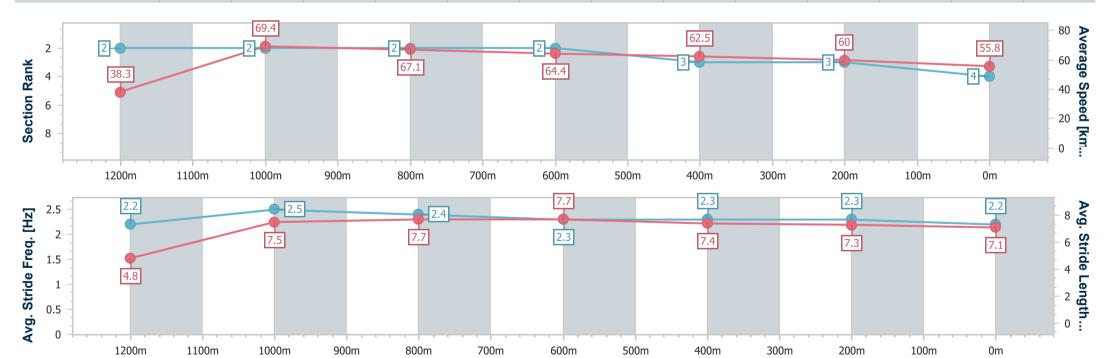
Race 2: A. GABRIELLI CONSTRUCTIONS - FESTIVE SEASON Maiden Handicap - 1300m



17 November 2024 - 13:41

Track Rating: Good 4, Weather: Fine, Rail Position: +4m 1000m-0m, +0m Remainder

| Section | Overall | 1200m | 1000m | 800m | 600m | 400m | 200m |
|------------------------|--------------------------|--------------------------|--------------------------|--------------------------|--------------------------|--------------------------|--------------------------|
| Section Times | 1:18.38 [4] (0:09.43) | 1:08.95 [2] (0:10.36) | 0:58.59 [2] (0:10.65) | 0:47.94 [2] (0:11.22) | 0:36.72 [2] (0:11.70) | 0:25.02 [3] (0:12.10) | 0:12.92 [3] (0:12.92) |
| Average Speed [km/h] | 38.3 | 69.4 | 67.1 | 64.4 | 62.5 | 60.0 | 55.8 |
| Top Speed [km/h] | 65.4 | 70.3 | 69.3 | 65.3 | 63.8 | 61.8 | 58.2 |
| Avg. Dist. to Rail [m] | 11.5 | 2.0 | 1.5 | 0.8 | 3.1 | 5.2 | 4.7 |
| Avg. Stride Freq. [Hz] | 2.2 | 2.5 | 2.4 | 2.3 | 2.3 | 2.3 | 2.2 |
| Avg. Stride Length [m] | 4.8 | 7.5 | 7.7 | 7.7 | 7.4 | 7.3 | 7.1 |



Report Created: Sun 17 November 2024 14:03 GMT+10

[] Ranking at each section and finish

-:--- No data available at this section

NA No data available



Page 6/10



Horse/Jockey Name Fighting Edge Final Rank 5 Fastest Section Time (Section) 0:09.68 (Overall) Top Speed [km/h] (Section) 67.8 (1000m) Race State Finished



Townsville QLD Professional

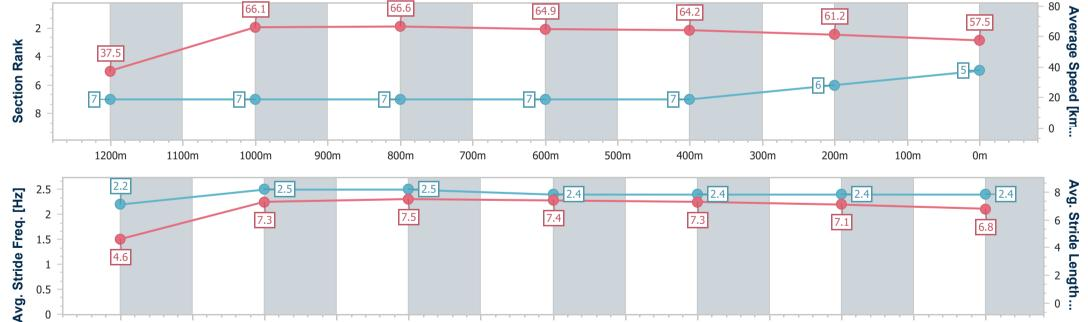
Race 2: A. GABRIELLI CONSTRUCTIONS - FESTIVE SEASON Maiden Handicap - 1300m



17 November 2024 - 13:41

Track Rating: Good 4, Weather: Fine, Rail Position: +4m 1000m-0m, +0m Remainder

| Section | Overall | 1200m | 1000m | 800m | 600m | 400m | 200m | | | | |
|------------------------|--------------------------|--------------------------|--------------------------|--------------------------|--------------------------|--------------------------|--------------------------|------|------|------|------|
| Section Times | 1:18.54 [5] (0:09.68) | 1:08.86 [7] (0:10.86) | 0:58.00 [7] (0:10.81) | 0:47.19 [7] (0:11.22) | 0:35.97 [7] (0:11.51) | 0:24.46 [7] (0:11.92) | 0:12.54 [6] (0:12.54) | | | | |
| Average Speed [km/h] | 37.5 | 66.1 | 66.6 | 64.9 | 64.2 | 61.2 | 57.5 | | | | |
| Top Speed [km/h] | 63.0 | 67.5 | 67.8 | 66.5 | 65.6 | 62.4 | 60.0 | | | | |
| Avg. Dist. to Rail [m] | 11.3 | 2.2 | 0.9 | 2.3 | 5.3 | 7.7 | 8.6 | | | | |
| Avg. Stride Freq. [Hz] | 2.2 | 2.5 | 2.5 | 2.4 | 2.4 | 2.4 | 2.4 | | | | |
| Avg. Stride Length [m] | 4.6 | 7.3 | 7.5 | 7.4 | 7.3 | 7.1 | 6.8 | | | | |
| | | CC 1 | | 66.6 | | | | | | | - 80 |
| 1 | | 66.1 | | 66.6 | | 64.9 | | 64.2 | 61.2 | 57.5 | - 80 |



600m

500m

400m

300m

200m

Report Created: Sun 17 November 2024 14:03 GMT+10

1100m

1000m

900m

800m

700m

[] Ranking at each section and finish

-:--- No data available at this section

1200m

NA No data available



0m

Page 7/10

100m



Horse/Jockey Name Arturetta Final Rank 6 Fastest Section Time (Section) 0:09.46 (Overall) Top Speed [km/h] (Section) 68.2 (1200m) Race State Finished



Townsville QLD Professional

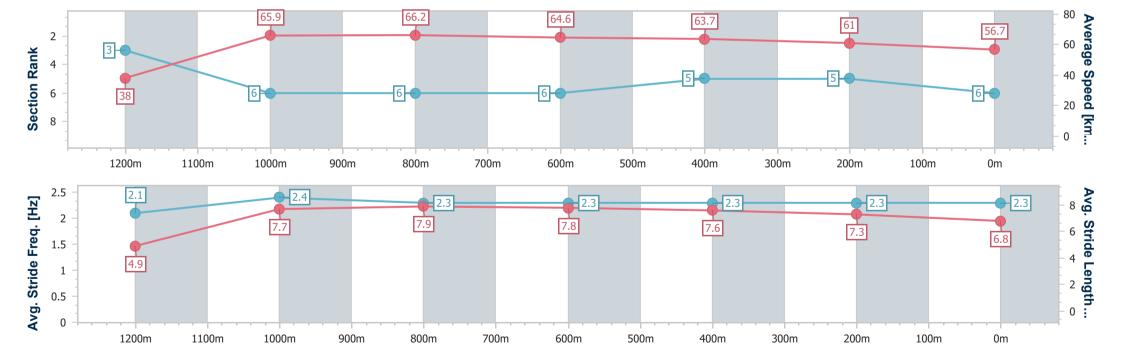
Race 2: A. GABRIELLI CONSTRUCTIONS - FESTIVE SEASON Maiden Handicap - 1300m



17 November 2024 - 13:41

Track Rating: Good 4, Weather: Fine, Rail Position: +4m 1000m-0m, +0m Remainder

| Section | Overall | 1200m | 1000m | 800m | 600m | 400m | 200m |
|------------------------|--------------------------|--------------------------|--------------------------|--------------------------|--------------------------|--------------------------|--------------------------|
| Section Times | 1:18.64 [6] (0:09.46) | 1:09.18 [3] (0:10.90) | 0:58.28 [6] (0:10.80) | 0:47.48 [6] (0:11.28) | 0:36.20 [6] (0:11.56) | 0:24.64 [5] (0:11.93) | 0:12.71 [5] (0:12.71) |
| Average Speed [km/h] | 38.0 | 65.9 | 66.2 | 64.6 | 63.7 | 61.0 | 56.7 |
| Top Speed [km/h] | 63.6 | 68.2 | 67.4 | 65.5 | 64.6 | 62.4 | 59.1 |
| Avg. Dist. to Rail [m] | 8.9 | 1.6 | 1.5 | 2.3 | 4.5 | 7.1 | 8.1 |
| Avg. Stride Freq. [Hz] | 2.1 | 2.4 | 2.3 | 2.3 | 2.3 | 2.3 | 2.3 |
| Avg. Stride Length [m] | 4.9 | 7.7 | 7.9 | 7.8 | 7.6 | 7.3 | 6.8 |



Report Created: Sun 17 November 2024 14:03 GMT+10

[] Ranking at each section and finish

-:--- No data available at this section

NA No data available



Page 8/10



Horse/Jockey Name Elizabethan Final Rank 7 Fastest Section Time (Section) 0:09.61 (Overall) Top Speed [km/h] (Section) 68.5 (1200m) Race State Finished



Townsville QLD Professional

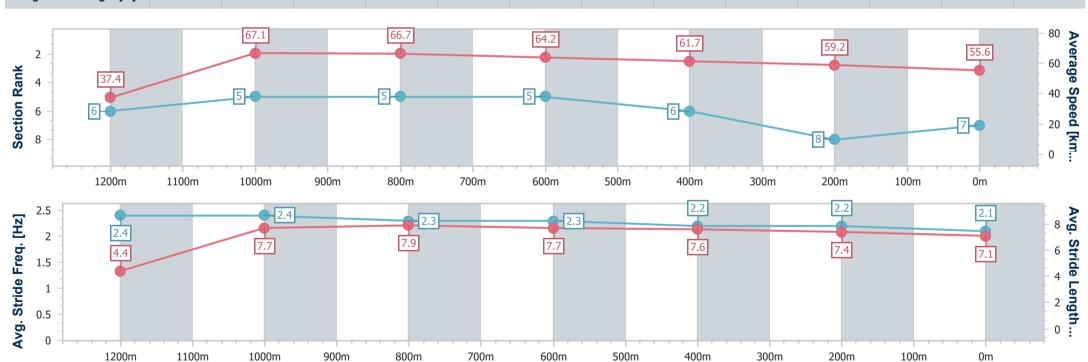
Race 2: A. GABRIELLI CONSTRUCTIONS - FESTIVE SEASON Maiden Handicap - 1300m



17 November 2024 - 13:41

Track Rating: Good 4, Weather: Fine, Rail Position: +4m 1000m-0m, +0m Remainder

| Section | Overall | 1200m | 1000m | 800m | 600m | 400m | 200m |
|------------------------|--------------------------|--------------------------|--------------------------|--------------------------|--------------------------|--------------------------|--------------------------|
| Section Times | 1:19.24 [7] (0:09.61) | 1:09.63 [6] (0:10.71) | 0:58.92 [5] (0:10.70) | 0:48.22 [5] (0:11.24) | 0:36.98 [5] (0:11.78) | 0:25.20 [6] (0:12.23) | 0:12.97 [8] (0:12.97) |
| Average Speed [km/h] | 37.4 | 67.1 | 66.7 | 64.2 | 61.7 | 59.2 | 55.6 |
| Top Speed [km/h] | 62.7 | 68.5 | 68.3 | 65.0 | 63.2 | 60.3 | 59.6 |
| Avg. Dist. to Rail [m] | 6.3 | 1.3 | 1.9 | 0.6 | 2.0 | 3.8 | 4.2 |
| Avg. Stride Freq. [Hz] | 2.4 | 2.4 | 2.3 | 2.3 | 2.2 | 2.2 | 2.1 |
| Avg. Stride Length [m] | 4.4 | 7.7 | 7.9 | 7.7 | 7.6 | 7.4 | 7.1 |



Report Created: Sun 17 November 2024 14:03 GMT+10

Page 9/10

[] Ranking at each section and finish

-:--.- No data available at this section

NA No data available





Horse/Jockey Name Faith Over Fear Final Rank 8 Fastest Section Time (Section) 0:09.75 (Overall) Top Speed [km/h] (Section) 68.0 (1200m) Race State Finished



Townsville QLD Professional

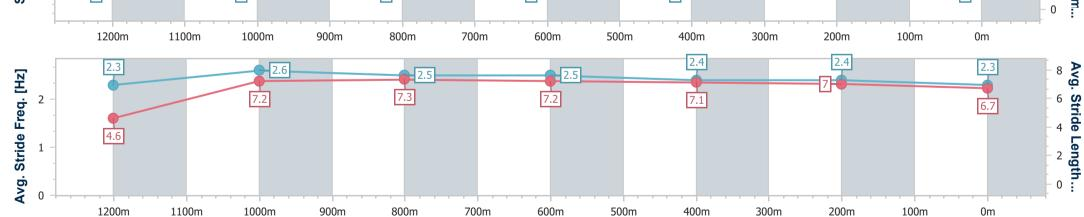
Race 2: A. GABRIELLI CONSTRUCTIONS - FESTIVE SEASON Maiden Handicap - 1300m



17 November 2024 - 13:41

Track Rating: Good 4, Weather: Fine, Rail Position: +4m 1000m-0m, +0m Remainder

| | | | | | | | | | + | 0m Remainder | | |
|--|--------------------------|--------------------------|--------------------------|--------------------------|--------------------------|--------------------------|--------------------------|----|---|--------------|------|------------------------|
| Section | Overall | 1200m | 1000m | 800m | 600m | 400m | 200m | | | | | |
| Section Times | 1:19.38 [8] (0:09.75) | 1:09.63 [8] (0:10.84) | 0:58.79 [8] (0:10.78) | 0:48.01 [8] (0:11.33) | 0:36.68 [8] (0:11.54) | 0:25.14 [8] (0:11.93) | 0:13.21 [7] (0:13.21) | | | | | |
| Average Speed [km/h] | 37.0 | 66.2 | 66.7 | 64.8 | 64.0 | 61.3 | 54.5 | | | | | |
| Top Speed [km/h] | 63.6 | 68.0 | 67.7 | 65.4 | 65.6 | 63.9 | 57.7 | | | | | |
| Avg. Dist. to Rail [m] | 9.9 | 1.9 | 2.2 | 3.9 | 5.7 | 6.9 | 5.5 | | | | | |
| Avg. Stride Freq. [Hz] | 2.3 | 2.6 | 2.5 | 2.5 | 2.4 | 2.4 | 2.3 | | | | | |
| Avg. Stride Length [m] | 4.6 | 7.2 | 7.3 | 7.2 | 7.1 | 7.0 | 6.7 | | | | | |
| 2 - 2 - 37 - 6 - 8 - 8 - 8 | | 66.2 | | 66.7 | | 64.8 | | 64 | | 61.3 | 54.5 | - 80 - 60 - 40 . |
| 8 - 8 | | 8 | | 8 | | 8 | | 8 | | 7 | 8 | - 20 - 0 |



Report Created: Sun 17 November 2024 14:03 GMT+10

[] Ranking at each section and finish

-:--- No data available at this section

NA No data available



Page 10/10