

Sunshine Coast Poly Track QLD Professional Race 4: BUSHRANGER POWER EQUIPMENT RATINGS BAND 0 - 58 Handicap - 1000m 22 November 2024 - 19:30



Track Rating: Synthetic, Weather: Overcast, Rail Position: True

| Sectio Field | | 5 | | | | Overall 0:58.86 (0:13.29) | 800m 0:45.57 (0:11.08) | 600m 0:34.49 (0:11.33) | 400m 0:23.16 (0:11.36) | 200m 0:11.80 (0:11.80) | | Last 600m 0:34.49 | |
|-----------------|-----|---------------------|---------|---------------------|--------------------|---------------------------------|------------------------------|------------------------------|------------------------------|------------------------------|---------|----------------------|---------------------------|
| Rank | TAE | B Horse/Jockey | Barrier | Top Speed [km/h] | Fastest Section | | | | | | Margin | | Distance Travelled [m] |
| 1 | 1 | INTEGRITY LANE | 8 | 67.8 | 0:11.09 | 0:58.86 [1] | 0:45.37 [6] | 0:34.18 [6] | 0:22.81 [5] | 0:11.72 [3] | 0:58.86 | 0:34.18 | |
| | | Damien Thornton | | 800m | 400m | (0:13.49) | (0:11.19) | (0:11.37) | (0:11.09) | (0:11.72) | | | |
| 2 | 11 | TORQUE ABOUT MAGIC | 3 | 68.3 | 0:11.15 | 0:58.92 [2] | 0:45.49 [2] | 0:34.34 [3] | 0:23.06 [2] | 0:11.86 [1] | 0.2L | 0:34.34 | -5 |
| | | Cody Collis | | Overall | 800m | (0:13.43) | (0:11.15) | (0:11.28) | (0:11.20) | (0:11.86) | | | |
| 3 | 2 | IRON POWER | 12 | 68.3 | 0:11.03 | 0:59.09 [3] | 0:45.32 [8] | 0:34.29 [7] | 0:22.96 [7] | 0:11.80 [4] | 1.2L | 0:34.29 | -8 |
| | | Paul Hamblin | | Overall | 800m | (0:13.77) | (0:11.03) | (0:11.33) | (0:11.16) | (0:11.80) | | | |
| 4 | 14 | SISTER GEORGIA | 1 | 67.3 | 0:11.12 | 0:59.11 [4] | 0:45.65 [4] | 0:34.53 [4] | 0:23.18 [3] | 0:11.81 [6] | 1.3L | 0:34.53 | -7 |
| | | Georgina Cartwright | | 800m | 800m | (0:13.46) | (0:11.12) | (0:11.35) | (0:11.37) | (0:11.81) | | | |
| 5 | 5 | SUPER FREEZE | 2 | 68.6 | 0:11.08 | 0:59.11 [5] | 0:45.82 [1] | 0:34.74 [1] | 0:23.41 [1] | 0:12.03 [2] | 1.4L | 0:34.74 | -8 |
| | | Justin Stanley | | Overall | 800m | (0:13.29) | (0:11.08) | (0:11.33) | (0:11.38) | (0:12.03) | | | |
| 6 | 9 | STEP ALONG | 15 | 69.0 | 0:11.18 | 0:59.16 [6] | 0:45.69 [5] | 0:34.51 [5] | 0:23.05 [6] | 0:11.86 [5] | 1.6L | 0:34.51 | +2 |
| | | Dan McGillivray | | Overall | 800m | (0:13.47) | (0:11.18) | (0:11.46) | (0:11.19) | (0:11.86) | | | |
| 7 | 15 | GRANDEUR ROSE | 4 | 68.5 | 0:11.12 | 0:59.48 [7] | 0:46.03 [3] | 0:34.91 [2] | 0:23.50 [4] | 0:12.12 [7] | 3.4L | 0:34.91 | +0 |
| | | Minonette Kennedy | | Overall | 800m | (0:13.45) | (0:11.12) | (0:11.41) | (0:11.38) | (0:12.12) | | | |
| 8 | 6 | THE POWER OF ONE | 10 | 67.0 | 0:11.11 | 0:59.55 [8] | 0:45.91 [7] | 0:34.39 [8] | 0:23.02 [8] | 0:11.91 [8] | 3.7L | 0:34.39 | -3 |
| | | James Orman | | 800m | 400m | (0:13.64) | (0:11.52) | (0:11.37) | (0:11.11) | (0:11.91) | | | |

Scratched: Yemean (#10), Maltali (#3), I'm Zac (#8), Hit (#13), Noble Intent (#4), Viking Valour (#7), Superargo (#12)

Report Created: Fri 22 November 2024 20:46 GMT (Note: Timing is based on position data)

- [] Ranking at each section and finish
- -:--- No data available at this section

NA No data available

SCN Saddle cloth number

DNF Did not finish

DNT Did not track



Page 1/9

| 1 | |
|---|--|
| | |

Т

| Integrity Lane |
|----------------|
| 1 |
| 0:11.09 (400m) |
| 67.8 (800m) |
| Finished |
| |

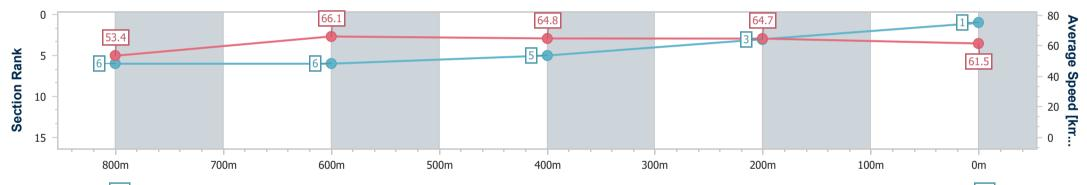
Sunshine Coast Poly Track QLD Professional

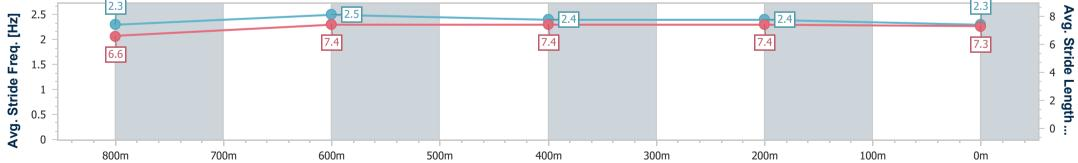
Race 4: BUSHRANGER POWER EQUIPMENT RATINGS BAND 0 SUNSHINE - 58 Handicap - 1000m

22 November 2024 - 19:30

Track Rating: Synthetic, Weather: Overcast, Rail Position: True

| Section | Overall | 800m | 600m | 400m | 200m |
|------------------------|--------------------------|--------------------------|--------------------------|--------------------------|--------------------------|
| Section Times | 0:58.86 [1] (0:13.49) | 0:45.37 [6] (0:11.19) | 0:34.18 [6] (0:11.37) | 0:22.81 [5] (0:11.09) | 0:11.72 [3] (0:11.72) |
| Average Speed [km/h] | 53.4 | 66.1 | 64.8 | 64.7 | 61.5 |
| Top Speed [km/h] | 67.8 | 67.8 | 65.5 | 65.6 | 63.6 |
| Avg. Dist. to Rail [m] | 6.0 | 3.9 | 3.0 | 3.8 | 4.8 |
| Avg. Stride Freq. [Hz] | 2.3 | 2.5 | 2.4 | 2.4 | 2.3 |
| Avg. Stride Length [m] | 6.6 | 7.4 | 7.4 | 7.4 | 7.3 |





Report Created: Fri 22 November 2024 20:46 GMT+10

[] Ranking at each section and finish

-:--- No data available at this section

NA No data available



Page 2/9

| Horse/Jockey Name | Torque About Magic |
|--------------------------------|--------------------|
| Final Rank | 2 |
| Fastest Section Time (Section) | 0:11.15 (800m) |
| Top Speed [km/h] (Section) | 68.3 (Overall) |
| Race State | Finished |



SUNSHINE COAST TURF CLUB Race 4: BUSHRANGER POWER EQUIPMENT RATINGS BAND 0



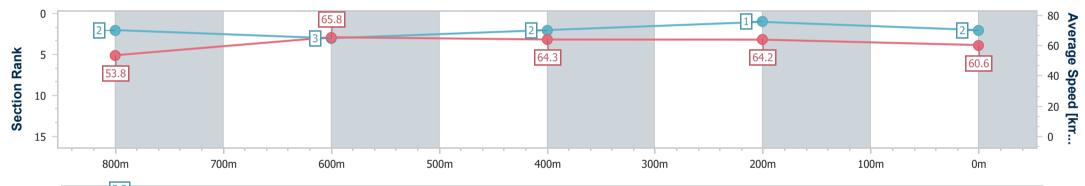
Page 3/9

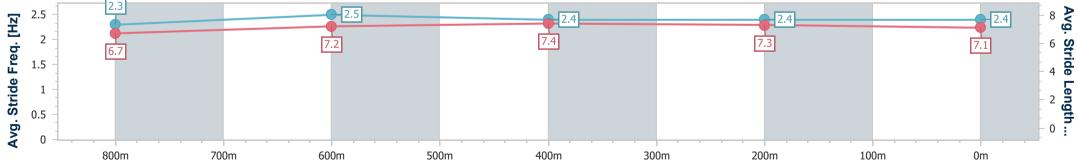
TRIPLESDATA

Track Rating: Synthetic, Weather: Overcast, Rail Position: True

data processed by

| Section | Overall | 800m | 600m | 400m | 200m | | | | |
|------------------------|--------------------------|--------------------------|--------------------------|--------------------------|--------------------------|--|--|--|--|
| Section Times | 0:58.92 [2] (0:13.43) | 0:45.49 [2] (0:11.15) | 0:34.34 [3] (0:11.28) | 0:23.06 [2] (0:11.20) | 0:11.86 [1] (0:11.86) | | | | |
| Average Speed [km/h] | 53.8 | 65.8 | 64.3 | 64.2 | 60.6 | | | | |
| Top Speed [km/h] | 68.3 | 68.0 | 65.4 | 64.9 | 63.3 | | | | |
| Avg. Dist. to Rail [m] | 3.7 | 2.6 | 0.8 | 0.2 | 2.0 | | | | |
| Avg. Stride Freq. [Hz] | 2.3 | 2.5 | 2.4 | 2.4 | 2.4 | | | | |
| Avg. Stride Length [m] | 6.7 | 7.2 | 7.4 | 7.3 | 7.1 | | | | |





Report Created: Fri 22 November 2024 20:46 GMT+10

[] Ranking at each section and finish

No data available at this section -0----

Т

| Iron Power |
|----------------|
| 3 |
| 0:11.03 (800m) |
| 68.3 (Overall) |
| Finished |
| |

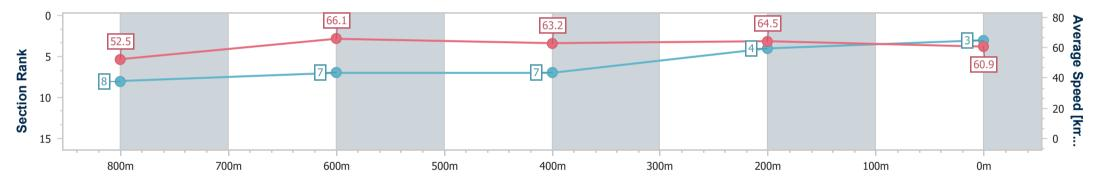
Sunshine Coast Poly Track QLD Professional

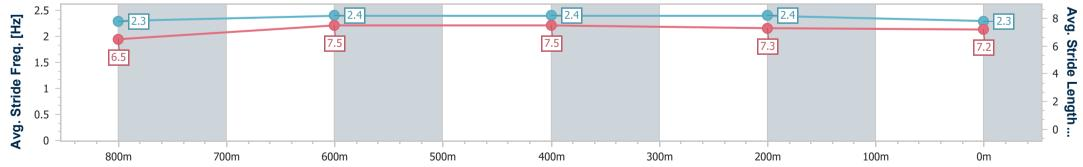
Race 4: BUSHRANGER POWER EQUIPMENT RATINGS BAND 0



Track Rating: Synthetic, Weather: Overcast, Rail Position: True

| Section | Overall | 800m | 600m | 400m | 200m | | | | |
|------------------------|--------------------------|--------------------------|--------------------------|--------------------------|--------------------------|--|--|--|--|
| Section Times | 0:59.09 [3] (0:13.77) | 0:45.32 [8] (0:11.03) | 0:34.29 [7] (0:11.33) | 0:22.96 [7] (0:11.16) | 0:11.80 [4] (0:11.80) | | | | |
| Average Speed [km/h] | 52.5 | 66.1 | 63.2 | 64.5 | 60.9 | | | | |
| Top Speed [km/h] | 68.3 | 68.2 | 64.6 | 65.4 | 63.7 | | | | |
| Avg. Dist. to Rail [m] | 7.7 | 1.6 | 0.4 | 0.8 | 2.8 | | | | |
| Avg. Stride Freq. [Hz] | 2.3 | 2.4 | 2.4 | 2.4 | 2.3 | | | | |
| Avg. Stride Length [m] | 6.5 | 7.5 | 7.5 | 7.3 | 7.2 | | | | |





Report Created: Fri 22 November 2024 20:46 GMT+10

[] Ranking at each section and finish

No data available at this section -0----

No data available NA



Page 4/9

| 1 | |
|---|--|
| | |

| Horse/Jockey Name | Sister Georgia |
|--------------------------------|----------------|
| Final Rank | 4 |
| Fastest Section Time (Section) | 0:11.12 (800m) |
| Top Speed [km/h] (Section) | 67.3 (800m) |
| Race State | Finished |



Sunshine Coast Poly Track QLD Professional Race 4: BUSHRANGER POWER EQUIPMENT RATINGS BAND 0 - 58 Handicap - 1000m



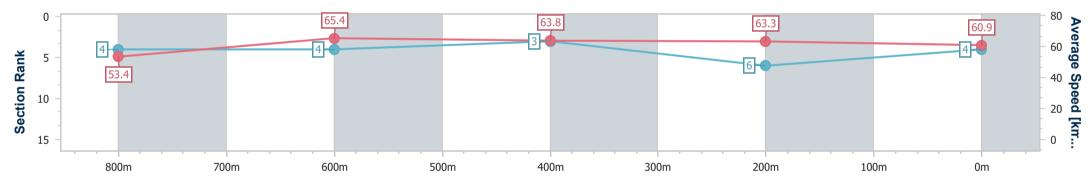
Page 5/9

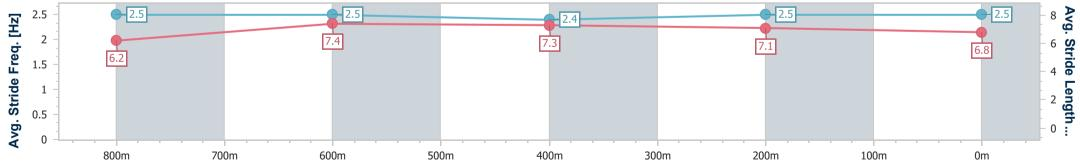
TRIPLESDATA

22 November 2024 - 19:30 Track Rating: Synthetic, Weather: Overcast, Rail Position: True

data processed by

| Section | Overall | 800m | 600m | 400m | 200m |
|------------------------|--------------------------|--------------------------|--------------------------|--------------------------|--------------------------|
| Section Times | 0:59.11 [4] (0:13.46) | 0:45.65 [4] (0:11.12) | 0:34.53 [4] (0:11.35) | 0:23.18 [3] (0:11.37) | 0:11.81 [6] (0:11.81) |
| Average Speed [km/h] | 53.4 | 65.4 | 63.8 | 63.3 | 60.9 |
| Top Speed [km/h] | 67.1 | 67.3 | 64.9 | 64.1 | 63.0 |
| Avg. Dist. to Rail [m] | 2.4 | 1.8 | 0.9 | 0.9 | 2.0 |
| Avg. Stride Freq. [Hz] | 2.5 | 2.5 | 2.4 | 2.5 | 2.5 |
| Avg. Stride Length [m] | 6.2 | 7.4 | 7.3 | 7.1 | 6.8 |





Report Created: Fri 22 November 2024 20:46 GMT+10

[] Ranking at each section and finish


No data available at this section -0----

| 1 | |
|---|--|
| | |

| Horse/Jockey Name | Super Freeze |
|--------------------------------|----------------|
| Final Rank | 5 |
| Fastest Section Time (Section) | 0:11.08 (800m) |
| Top Speed [km/h] (Section) | 68.6 (Overall) |
| Race State | Finished |

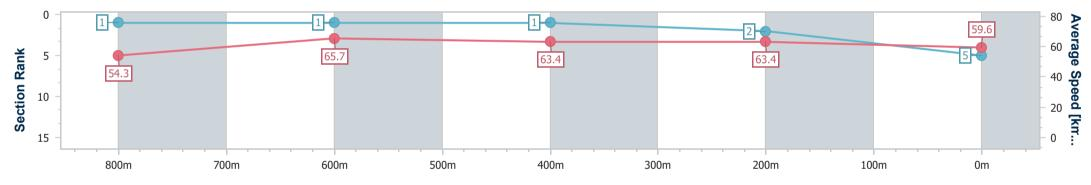


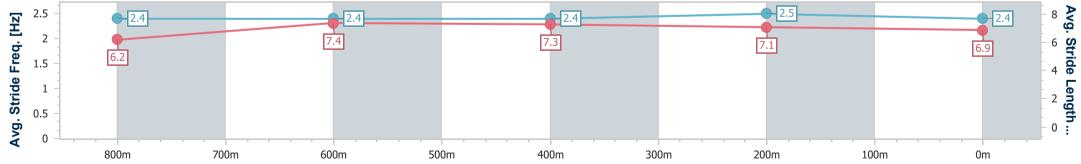
SUNSHINE COAST TURF CLUB Race 4: BUSHRANGER POWER EQUIPMENT RATINGS BAND 0 - 58 Handicap - 1000m



Track Rating: Synthetic, Weather: Overcast, Rail Position: True

| Section | Overall | 800m | 600m | 400m | 200m | | | | |
|------------------------|--------------------------|--------------------------|--------------------------|--------------------------|--------------------------|--|--|--|--|
| Section Times | 0:59.11 [5] (0:13.29) | 0:45.82 [1] (0:11.08) | 0:34.74 [1] (0:11.33) | 0:23.41 [1] (0:11.38) | 0:12.03 [2] (0:12.03) | | | | |
| Average Speed [km/h] | 54.3 | 65.7 | 63.4 | 63.4 | 59.6 | | | | |
| Top Speed [km/h] | 68.6 | 67.8 | 64.7 | 64.4 | 62.7 | | | | |
| Avg. Dist. to Rail [m] | 2.7 | 1.2 | 0.2 | 0.3 | 0.6 | | | | |
| Avg. Stride Freq. [Hz] | 2.4 | 2.4 | 2.4 | 2.5 | 2.4 | | | | |
| Avg. Stride Length [m] | 6.2 | 7.4 | 7.3 | 7.1 | 6.9 | | | | |





Report Created: Fri 22 November 2024 20:46 GMT+10

[] Ranking at each section and finish

No data available at this section -0----

No data available NA



Page 6/9

| 1 | |
|---|--|
| | |

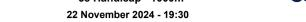
| Horse/Jockey Name | Step Along |
|--------------------------------|----------------|
| Final Rank | 6 |
| Fastest Section Time (Section) | 0:11.18 (800m) |
| Top Speed [km/h] (Section) | 69.0 (Overall) |
| Race State | Finished |

Sunshine Coast Poly Track QLD Professional

SUNSHINE COAST TURF CLUB Race 4: BUSHRANGER POWER EQUIPMENT RATINGS BAND 0 - 58 Handicap - 1000m

Page 7/9

TRIPLESDATA

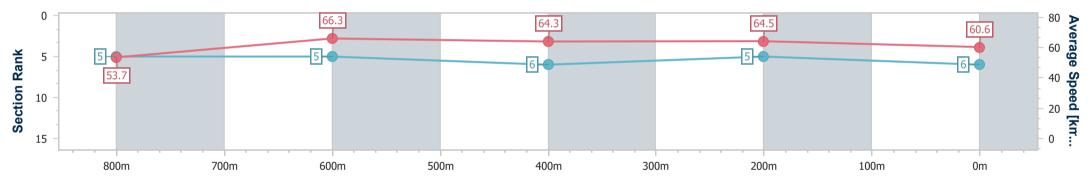


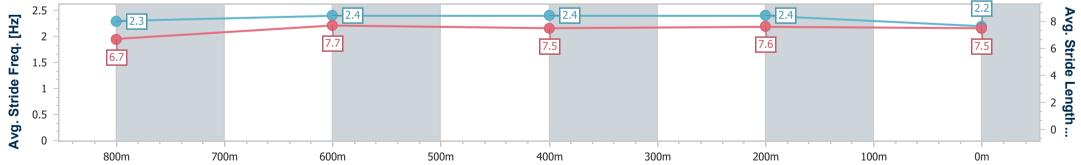
Track Rating: Synthetic, Weather: Overcast, Rail Position: True

data processed by

(71)

| Section | Overall | 800m | 600m | 400m | 200m | | | | |
|------------------------|--------------------------|--------------------------|--------------------------|--------------------------|--------------------------|--|--|--|--|
| Section Times | 0:59.16 [6] (0:13.47) | 0:45.69 [5] (0:11.18) | 0:34.51 [5] (0:11.46) | 0:23.05 [6] (0:11.19) | 0:11.86 [5] (0:11.86) | | | | |
| Average Speed [km/h] | 53.7 | 66.3 | 64.3 | 64.5 | 60.6 | | | | |
| Top Speed [km/h] | 69.0 | 69.0 | 66.3 | 65.6 | 63.9 | | | | |
| Avg. Dist. to Rail [m] | 8.4 | 4.8 | 3.4 | 4.6 | 6.3 | | | | |
| Avg. Stride Freq. [Hz] | 2.3 | 2.4 | 2.4 | 2.4 | 2.2 | | | | |
| Avg. Stride Length [m] | 6.7 | 7.7 | 7.5 | 7.6 | 7.5 | | | | |





Report Created: Fri 22 November 2024 20:46 GMT+10

[] Ranking at each section and finish

No data available at this section -0----

| 1 | |
|---|--|
| | |

| Horse/Jockey Name | Grandeur Rose |
|--------------------------------|----------------|
| Final Rank | 7 |
| Fastest Section Time (Section) | 0:11.12 (800m) |
| Top Speed [km/h] (Section) | 68.5 (Overall) |
| Race State | Finished |



Sunshine Coast Poly Track QLD Professional

SUNSHINE COAST TURF CLUB Race 4: BUSHRANGER POWER EQUIPMENT RATINGS BAND 0



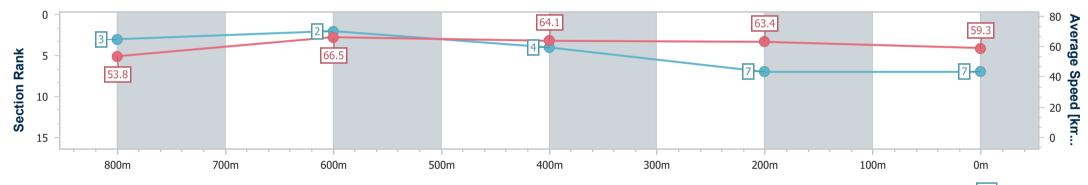
Page 8/9

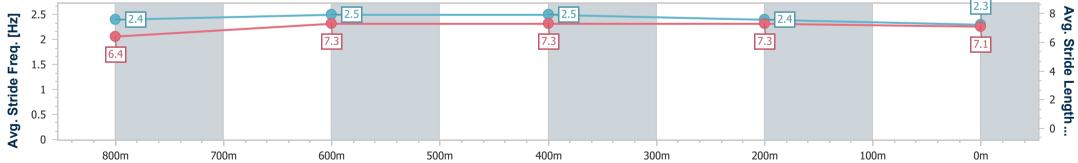
TRIPLESDATA

Track Rating: Synthetic, Weather: Overcast, Rail Position: True

data processed by

| Section | Overall | 800m | 600m | 400m | 200m |
|------------------------|--------------------------|--------------------------|--------------------------|--------------------------|--------------------------|
| Section Times | 0:59.48 [7] (0:13.45) | 0:46.03 [3] (0:11.12) | 0:34.91 [2] (0:11.41) | 0:23.50 [4] (0:11.38) | 0:12.12 [7] (0:12.12) |
| Average Speed [km/h] | 53.8 | 66.5 | 64.1 | 63.4 | 59.3 |
| Top Speed [km/h] | 68.5 | 68.3 | 65.2 | 64.4 | 61.2 |
| Avg. Dist. to Rail [m] | 4.9 | 4.2 | 2.3 | 2.9 | 4.9 |
| Avg. Stride Freq. [Hz] | 2.4 | 2.5 | 2.5 | 2.4 | 2.3 |
| Avg. Stride Length [m] | 6.4 | 7.3 | 7.3 | 7.3 | 7.1 |





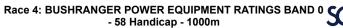
Report Created: Fri 22 November 2024 20:46 GMT+10

[] Ranking at each section and finish

No data available at this section -0----

| Horse/Jockey Name | The Power Of One |
|--------------------------------|------------------|
| Final Rank | 8 |
| Fastest Section Time (Section) | 0:11.11 (400m) |
| Top Speed [km/h] (Section) | 67.0 (800m) |
| Race State | Finished |







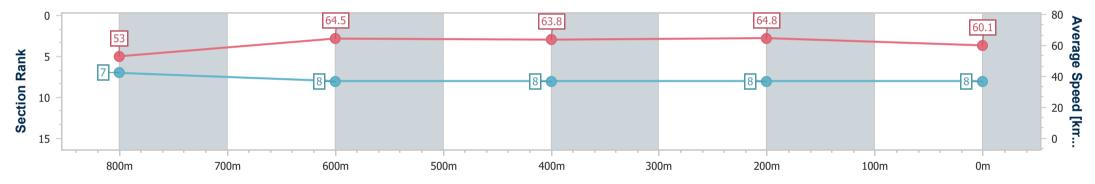
Page 9/9

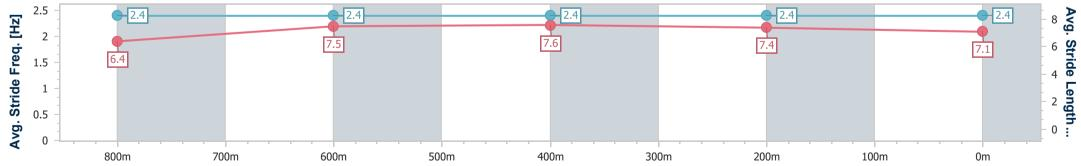
TRIPLESDATA

22 November 2024 - 19:30 Track Rating: Synthetic, Weather: Overcast, Rail Position: True

data processed by

| Section | Overall | 800m | 600m | 400m | 200m |
|------------------------|--------------------------|--------------------------|--------------------------|--------------------------|--------------------------|
| Section Times | 0:59.55 [8] (0:13.64) | 0:45.91 [7] (0:11.52) | 0:34.39 [8] (0:11.37) | 0:23.02 [8] (0:11.11) | 0:11.91 [8] (0:11.91) |
| Average Speed [km/h] | 53.0 | 64.5 | 63.8 | 64.8 | 60.1 |
| Top Speed [km/h] | 66.8 | 67.0 | 65.7 | 66.1 | 62.4 |
| Avg. Dist. to Rail [m] | 6.8 | 4.4 | 1.0 | 5.5 | 6.4 |
| Avg. Stride Freq. [Hz] | 2.4 | 2.4 | 2.4 | 2.4 | 2.4 |
| Avg. Stride Length [m] | 6.4 | 7.5 | 7.6 | 7.4 | 7.1 |





Report Created: Fri 22 November 2024 20:46 GMT+10

[] Ranking at each section and finish

No data available at this section -0----