

Aquis Park Gold Coast Poly QLD Professional

Race 6: Happy Birthday Mitch BENCHMARK 62 Handicap - 1150m

23 November 2024 - 16:34



Track Rating: Synthetic, Weather: Overcast, Rail Position: True

Sectio Field		S				Overall 1:06.31 (0:10.61)	1000m 0:55.70 (0:10.51)	800m 0:45.19 (0:10.87)	600m 0:34.32 (0:10.97)	400m 0:23.35 (0:11.55)	200m 0:11.80 (0:11.80)		Last 600m 0:34.32	
Rank	TAI	B Horse/Jockey	Barrier	Top Speed [km/h]	Fastest Section							Margin		Distance Travelled [m]
1	9	LADY SHOTGUN	7	69.3	0:10.57	1:06.31 [1]	0:55.16 [8]	0:44.59 [7]	0:33.64 [7]	0:22.71 [7]	0:11.55 [2]	1:06.31	0:33.64	
		Jag Guthmann-Chester		1000m	1000m	(0:11.15)	(0:10.57)	(0:10.95)	(0:10.93)	(0:11.16)	(0:11.55)			
2	14	BRECHEN	2	69.4	0:10.60	1:06.70 [2]	0:55.67 [7]	0:45.07 [6]	0:34.15 [6]	0:23.17 [6]	0:11.69 [7]	2.3L	0:34.15	-5
		Kirk Matheson		1000m	1000m	(0:11.03)	(0:10.60)	(0:10.92)	(0:10.98)	(0:11.48)	(0:11.69)			
3	8	GREGARIOUS	10	70.8	0:10.46	1:06.71 [3]	0:56.05 [3]	0:45.59 [1]	0:34.72 [1]	0:23.75 [1]	0:12.20 [1]	2.4L	0:34.72	-3
		Paul Hammersley		1000m	1000m	(0:10.66)	(0:10.46)	(0:10.87)	(0:10.97)	(0:11.55)	(0:12.20)			
4	7	BOOM IN THE DARK	8	69.2	0:10.53	1:06.76 [4]	0:56.13 [2]	0:45.60 [2]	0:34.63 [3]	0:23.56 [2]	0:11.98 [3]	2.6L	0:34.63	-1
		Jasper Franklin		1000m	1000m	(0:10.63)	(0:10.53)	(0:10.97)	(0:11.07)	(0:11.58)	(0:11.98)			
5	2	MY DOG DIESEL	9	69.5	0:10.59	1:07.04 [5]	0:56.43 [1]	0:45.84 [3]	0:34.92 [2]	0:23.84 [2]	0:12.23 [4]	4.1L	0:34.92	+1
		Sariah Champkin		1000m	1000m	(0:10.61)	(0:10.59)	(0:10.92)	(0:11.08)	(0:11.61)	(0:12.23)			
6	3	NEOCLASSICISM	5	69.1	0:10.79	1:07.13 [6]	0:56.14 [6]	0:45.25 [8]	0:34.40 [9]	0:23.61 [5]	0:12.14 [6]	4.6L	0:34.40	+2
		Dan McGillivray		800m	600m	(0:10.99)	(0:10.89)	(0:10.85)	(0:10.79)	(0:11.47)	(0:12.14)			
7	1	FAMOUS PEDRILLE	12	69.7	0:10.54	1:07.55 [7]	0:56.82 [4]	0:46.28 [4]	0:35.33 [4]	0:24.24 [4]	0:12.58 [5]	6.9L	0:35.33	+5
		Corey Sutherland		1000m	1000m	(0:10.73)	(0:10.54)	(0:10.95)	(0:11.09)	(0:11.66)	(0:12.58)			
8	5	O'MISS BEHAVING	1	68.4	0:10.73	1:08.26 [8]	0:57.06 [9]	0:46.33 [9]	0:35.54 [8]	0:24.34 [9]	0:12.49 [9]	10.9L	0:35.54	-3
		Noriyuki Masuda		800m	1000m	(0:11.20)	(0:10.73)	(0:10.79)	(0:11.20)	(0:11.85)	(0:12.49)			
9	11	WEST GERMANY	4	69.4	0:10.57	1:08.53 [9]	0:57.57 [5]	0:47.00 [5]	0:36.08 [5]	0:24.90 [8]	0:13.16 [8]	12.4L	0:36.08	-1
		Danny Peisley		1000m	1000m	(0:10.96)	(0:10.57)	(0:10.92)	(0:11.18)	(0:11.74)	(0:13.16)			

Scratched: Adranos (#6), Watermelon (#10), Hidden Melody (#12), Madame Pearl's (#13), Black Minto (#4)

Report Created: Sat 23 November 2024 16:58 GMT (Note: Timing is based on position data)

[] Ranking at each section and finish

-:--- No data available at this section

NA No data available

SCN Saddle cloth number DNF Did not finish

DNT Did not track



Page 1/10

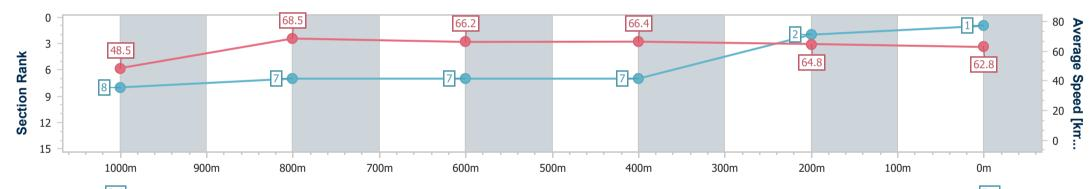
Lady Shotgun
1
0:10.57 (1000m)
69.3 (1000m)
Finished

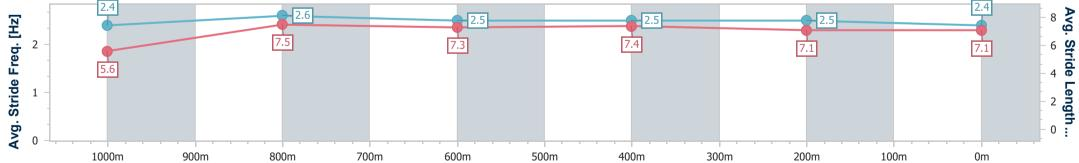




23 November 2024 - 16:34 Track Rating: Synthetic, Weather: Overcast, Rail Position: True

Section	Overall	1000m	800m	600m	400m	200m				
Section Times	1:06.31 [1] (0:11.15)	0:55.16 [8] (0:10.57)	0:44.59 [7] (0:10.95)	0:33.64 [7] (0:10.93)	0:22.71 [7] (0:11.16)	0:11.55 [2] (0:11.55)				
Average Speed [km/h]	48.5	68.5	66.2	66.4	64.8	62.8				
Top Speed [km/h]	66.6	69.3	68.5	67.7	65.4	64.9				
Avg. Dist. to Rail [m]	4.1	1.2	2.2	1.6	3.0	4.0				
Avg. Stride Freq. [Hz]	2.4	2.6	2.5	2.5	2.5	2.4				
Avg. Stride Length [m]	5.6	7.5	7.3	7.4	7.1	7.1				





Report Created: Sat 23 November 2024 16:58 GMT+10

[] Ranking at each section and finish

-:--- No data available at this section

NA No data available



Page 2/10

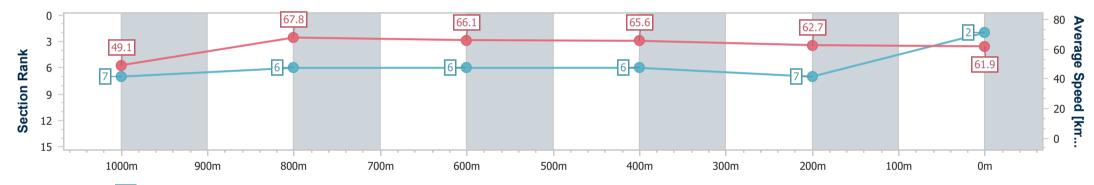
Horse/Jockey Name	Brechen
Final Rank	2
Fastest Section Time (Section)	0:10.60 (1000m)
Top Speed [km/h] (Section)	69.4 (1000m)
Race State	Finished

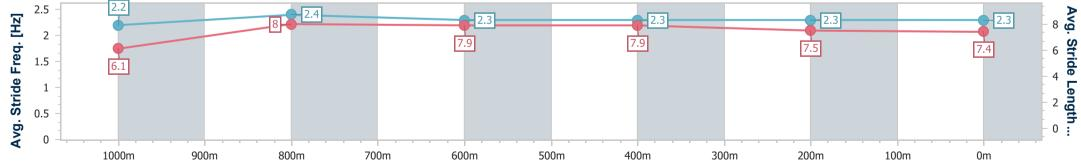




23 November 2024 - 16:34 Track Rating: Synthetic, Weather: Overcast, Rail Position: True

Section	Overall	1000m	800m	600m	400m	200m				
Section Times	1:06.70 [2] (0:11.03)	0:55.67 [7] (0:10.60)	0:45.07 [6] (0:10.92)	0:34.15 [6] (0:10.98)	0:23.17 [6] (0:11.48)	0:11.69 [7] (0:11.69)				
Average Speed [km/h]	49.1	67.8	66.1	65.6	62.7	61.9				
Top Speed [km/h]	65.9	69.4	67.4	67.2	64.5	62.3				
Avg. Dist. to Rail [m]	2.1	0.3	0.2	0.2	2.3	5.5				
Avg. Stride Freq. [Hz]	2.2	2.4	2.3	2.3	2.3	2.3				
Avg. Stride Length [m]	6.1	8.0	7.9	7.9	7.5	7.4				





Report Created: Sat 23 November 2024 16:58 GMT+10

[] Ranking at each section and finish

-:--- No data available at this section

NA No data available



Page 3/10

Gregarious
3
0:10.46 (1000m)
70.8 (1000m)
Finished

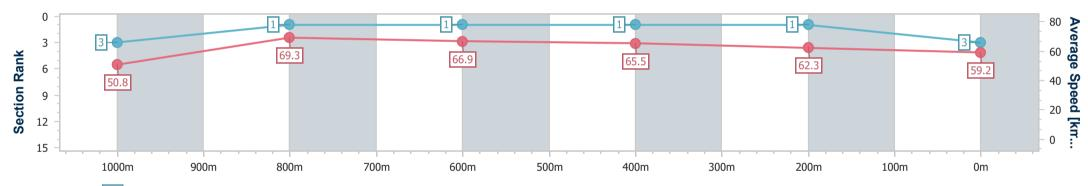


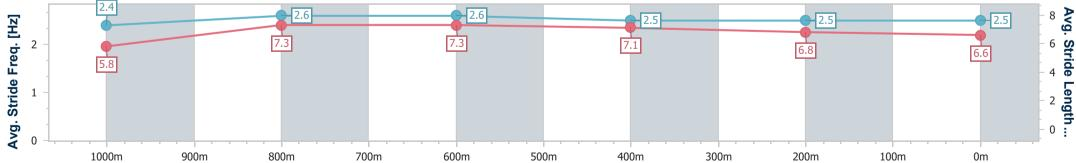


23 November 2024 - 16:34 Track Rating: Synthetic, Weather: Overcast, Rail Position: True

Section	Overall	1000m	800m	600m	400m	200m			
Section Times	1:06.71 [3] (0:10.66)	0:56.05 [3] (0:10.46)	0:45.59 [1] (0:10.87)	0:34.72 [1] (0:10.97)	0:23.75 [1] (0:11.55)	0:12.20 [1] (0:12.20)			
Average Speed [km/h]	50.8	69.3	66.9	65.5	62.3	59.2			
Top Speed [km/h]	68.4	70.8	68.1	67.3	63.6	60.9			
Avg. Dist. to Rail [m]	7.4	3.3	1.6	0.5	0.3	0.9			
Avg. Stride Freq. [Hz]	2.4	2.6	2.6	2.5	2.5	2.5			
Avg. Stride Length [m]	5.8	7.3	7.3	7.1	6.8	6.6			

RACING





Report Created: Sat 23 November 2024 16:58 GMT+10

[] Ranking at each section and finish

-:--- No data available at this section

NA No data available



Page 4/10

Horse/Jockey Name	Boom In The Dark
Final Rank	4
Fastest Section Time (Section)	0:10.53 (1000m)
Top Speed [km/h] (Section)	69.2 (1000m)
Race State	Finished



Race 6: Happy Birthday Mitch BENCHMARK 62 Handicap -1150m

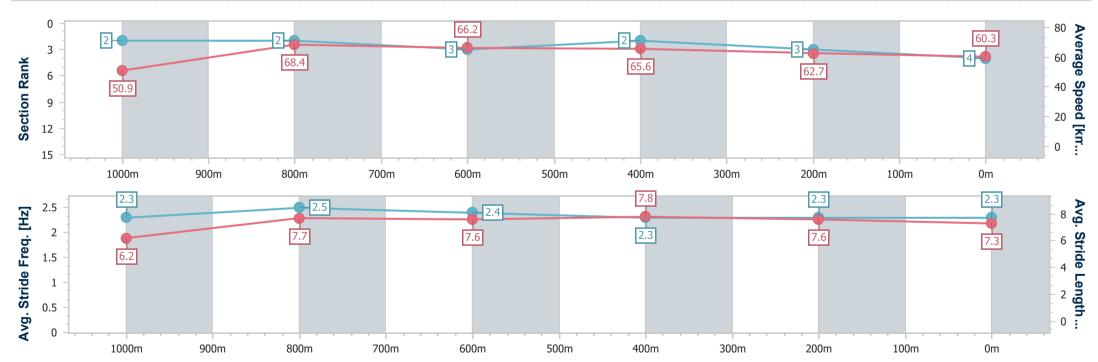


Page 5/10

data processed by

23 November 2024 - 16:34 Track Rating: Synthetic, Weather: Overcast, Rail Position: True

Section	Overall	1000m	800m	600m	400m	200m			
Section Times	1:06.76 [4] (0:10.63)	0:56.13 [2] (0:10.53)	0:45.60 [2] (0:10.97)	0:34.63 [3] (0:11.07)	0:23.56 [2] (0:11.58)	0:11.98 [3] (0:11.98)			
Average Speed [km/h]	50.9	68.4	66.2	65.6	62.7	60.3			
Top Speed [km/h]	67.9	69.2	67.6	67.7	64.5	62.0			
Avg. Dist. to Rail [m]	4.7	0.4	1.7	2.3	3.4	5.2			
Avg. Stride Freq. [Hz]	2.3	2.5	2.4	2.3	2.3	2.3			
Avg. Stride Length [m]	6.2	7.7	7.6	7.8	7.6	7.3			



Report Created: Sat 23 November 2024 16:58 GMT+10

[] Ranking at each section and finish

No data available at this section -0----

No data available NA

Horse/Jockey Name	My Dog Diesel
Final Rank	5
Fastest Section Time (Section)	0:10.59 (1000m)
Top Speed [km/h] (Section)	69.5 (1000m)
Race State	Finished

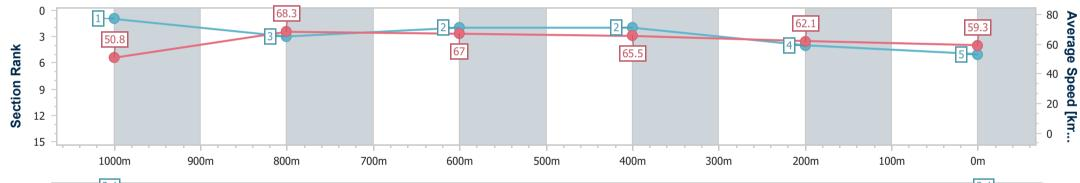


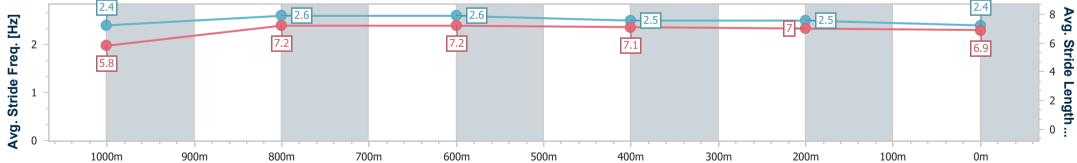
Race 6: Happy Birthday Mitch BENCHMARK 62 Handicap -1150m



23 November 2024 - 16:34 Track Rating: Synthetic, Weather: Overcast, Rail Position: True

Section	Overall	1000m	800m	600m	400m	200m				
Section Times	1:07.04 [5] (0:10.61)	0:56.43 [1] (0:10.59)	0:45.84 [3] (0:10.92)	0:34.92 [2] (0:11.08)	0:23.84 [2] (0:11.61)	0:12.23 [4] (0:12.23)				
Average Speed [km/h]	50.8	68.3	67.0	65.5	62.1	59.3				
Top Speed [km/h]	67.7	69.5	67.3	67.0	64.0	61.1				
Avg. Dist. to Rail [m]	6.0	1.7	2.7	2.0	2.0	4.3				
Avg. Stride Freq. [Hz]	2.4	2.6	2.6	2.5	2.5	2.4				
Avg. Stride Length [m]	5.8	7.2	7.2	7.1	7.0	6.9				





Report Created: Sat 23 November 2024 16:58 GMT+10

[] Ranking at each section and finish

No data available at this section -0----

No data available NA



Page 6/10

Horse/Jockey Name	Neoclassicism
Final Rank	6
Fastest Section Time (Section)	0:10.79 (600m)
Top Speed [km/h] (Section)	69.1 (800m)
Race State	Finished

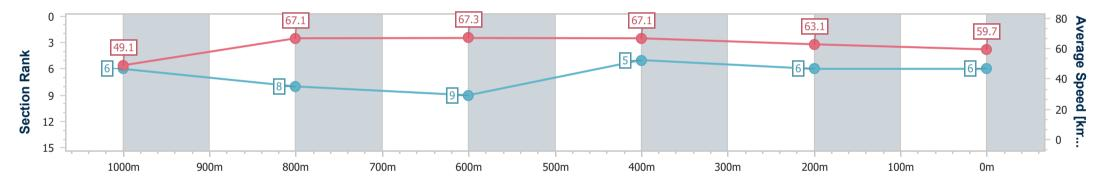


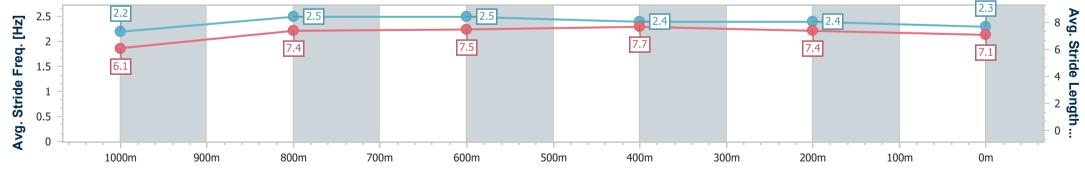
Race 6: Happy Birthday Mitch BENCHMARK 62 Handicap -1150m



23 November 2024 - 16:34 Track Rating: Synthetic, Weather: Overcast, Rail Position: True

Section	Overall	1000m	800m	600m	400m	200m				
Section Times	1:07.13 [6] (0:10.99)	0:56.14 [6] (0:10.89)	0:45.25 [8] (0:10.85)	0:34.40 [9] (0:10.79)	0:23.61 [5] (0:11.47)	0:12.14 [6] (0:12.14)				
Average Speed [km/h]	49.1	67.1	67.3	67.1	63.1	59.7				
Top Speed [km/h]	64.9	68.0	69.1	69.0	65.0	62.3				
Avg. Dist. to Rail [m]	3.7	4.1	2.3	1.3	4.2	6.0				
Avg. Stride Freq. [Hz]	2.2	2.5	2.5	2.4	2.4	2.3				
Avg. Stride Length [m]	6.1	7.4	7.5	7.7	7.4	7.1				





Report Created: Sat 23 November 2024 16:58 GMT+10

[] Ranking at each section and finish

No data available at this section -0----

No data available NA



Page 7/10

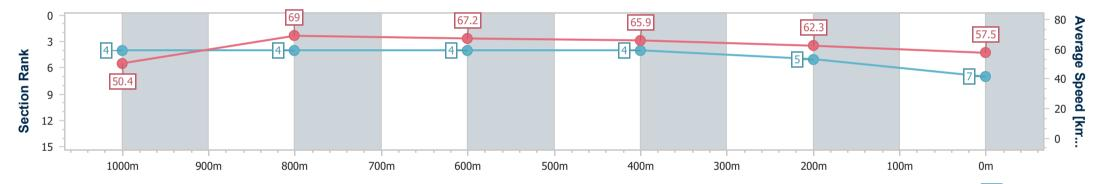
Horse/Jockey Name	Famous Pedrille
Final Rank	7
Fastest Section Time (Section)	0:10.54 (1000m)
Top Speed [km/h] (Section)	69.7 (1000m)
Race State	Finished

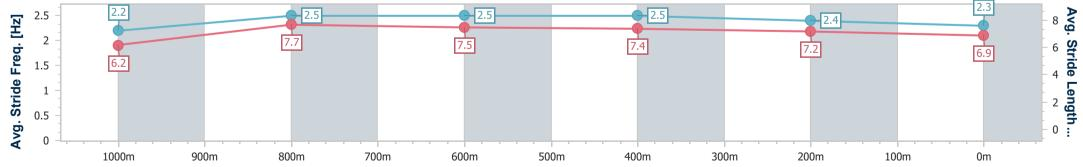




23 November 2024 - 16:34 Track Rating: Synthetic, Weather: Overcast, Rail Position: True

Section	Overall	1000m	800m	600m	400m	200m				
Section Times	1:07.55 [7] (0:10.73)	0:56.82 [4] (0:10.54)	0:46.28 [4] (0:10.95)	0:35.33 [4] (0:11.09)	0:24.24 [4] (0:11.66)	0:12.58 [5] (0:12.58)				
Average Speed [km/h]	50.4	69.0	67.2	65.9	62.3	57.5				
Top Speed [km/h]	67.3	69.7	68.5	68.4	64.7	60.6				
Avg. Dist. to Rail [m]	8.6	3.2	4.0	2.8	5.1	6.2				
Avg. Stride Freq. [Hz]	2.2	2.5	2.5	2.5	2.4	2.3				
Avg. Stride Length [m]	6.2	7.7	7.5	7.4	7.2	6.9				





Report Created: Sat 23 November 2024 16:58 GMT+10

[] Ranking at each section and finish

-:--- No data available at this section

NA No data available



Page 8/10

Horse/Jockey Name	O'miss Behaving
Final Rank	8
Fastest Section Time (Section)	0:10.73 (1000m)
Top Speed [km/h] (Section)	68.4 (800m)
Race State	Finished

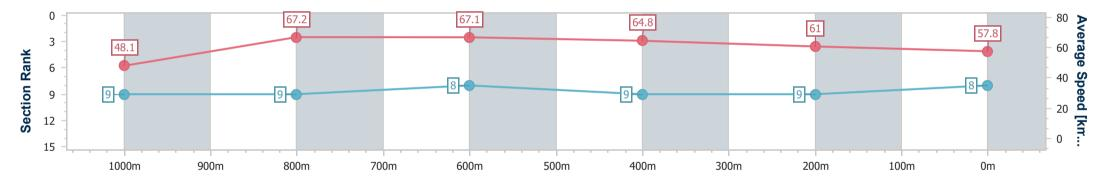


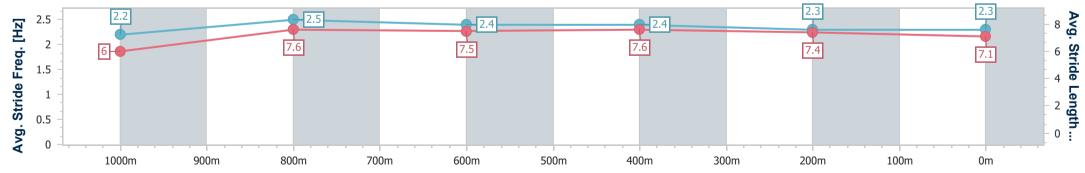
Race 6: Happy Birthday Mitch BENCHMARK 62 Handicap -1150m



23 November 2024 - 16:34 Track Rating: Synthetic, Weather: Overcast, Rail Position: True

Section	Overall	1000m	800m	600m	400m	200m				
Section Times	1:08.26 [8] (0:11.20)	0:57.06 [9] (0:10.73)	0:46.33 [9] (0:10.79)	0:35.54 [8] (0:11.20)	0:24.34 [9] (0:11.85)	0:12.49 [9] (0:12.49)				
Average Speed [km/h]	48.1	67.2	67.1	64.8	61.0	57.8				
Top Speed [km/h]	64.9	67.9	68.4	67.4	62.6	59.6				
Avg. Dist. to Rail [m]	1.2	0.6	0.8	1.3	2.1	2.8				
Avg. Stride Freq. [Hz]	2.2	2.5	2.4	2.4	2.3	2.3				
Avg. Stride Length [m]	6.0	7.6	7.5	7.6	7.4	7.1				





Report Created: Sat 23 November 2024 16:58 GMT+10

[] Ranking at each section and finish

No data available at this section -0----

No data available NA



Page 9/10

|--|

E

Т

Horse/Jockey Name	West Germany
Final Rank	9
Fastest Section Time (Section)	0:10.57 (1000m)
Top Speed [km/h] (Section)	69.4 (1000m)
Race State	Finished



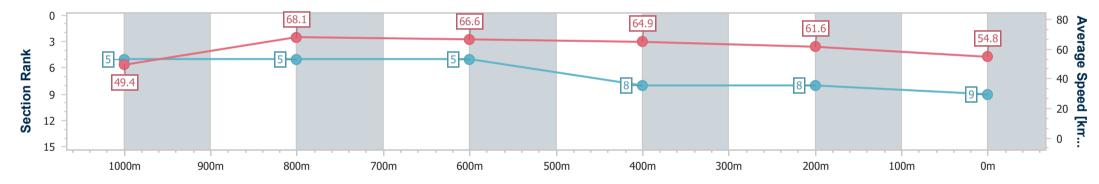
Aquis Park Gold Coast Poly QLD Professional Race 6: Happy Birthday Mitch BENCHMARK 62 Handicap -

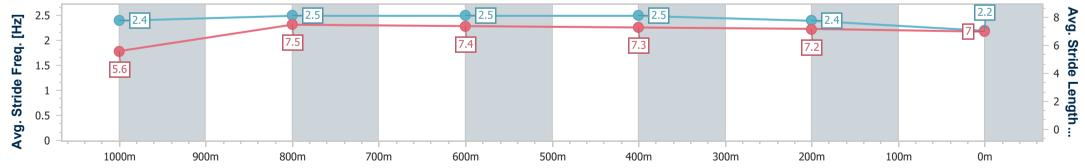
1150m 23 November 2024 - 16:34



Track Rating: Synthetic, Weather: Overcast, Rail Position: True

Section	Overall	1000m	800m	600m	400m	200m			
Section Times	1:08.53 [9] (0:10.96)	0:57.57 [5] (0:10.57)	0:47.00 [5] (0:10.92)	0:36.08 [5] (0:11.18)	0:24.90 [8] (0:11.74)	0:13.16 [8] (0:13.16)			
Average Speed [km/h]	49.4	68.1	66.6	64.9	61.6	54.8			
Top Speed [km/h]	66.7	69.4	68.1	65.9	63.3	57.8			
Avg. Dist. to Rail [m]	2.5	1.1	1.5	1.9	3.4	6.0			
Avg. Stride Freq. [Hz]	2.4	2.5	2.5	2.5	2.4	2.2			
Avg. Stride Length [m]	5.6	7.5	7.4	7.3	7.2	7.0			





Report Created: Sat 23 November 2024 16:58 GMT+10

[] Ranking at each section and finish

No data available at this section -0----

No data available NA



Page 10/10