

### **Ipswich QLD Professional**

### Race 6: TAB BENCHMARK 70 Handicap - 1200m





Track Rating: Good 4, Weather: Overcast, Rail Position: +2.5m Entire

| Section Field |     |                      |         |                     |                    | Overall<br>1:08.48<br>(0:12.26) | 1000m<br>0:56.22<br>(0:10.61) | 800m<br>0:45.61<br>(0:10.91) | 600m<br>0:34.70<br>(0:11.36) | 400m<br>0:23.34<br>(0:11.50) | 200m<br>0:11.84<br>(0:11.84) |         | Last 600m<br>0:34.70 |                           |
|---------------|-----|----------------------|---------|---------------------|--------------------|---------------------------------|-------------------------------|------------------------------|------------------------------|------------------------------|------------------------------|---------|----------------------|---------------------------|
| Rank          | TAB | Horse/Jockey         | Barrier | Top Speed<br>[km/h] | Fastest<br>Section |                                 |                               |                              |                              |                              |                              | Margin  |                      | Distance<br>Travelled [m] |
| 1             | 10  | MILTON ROAD          | 10      | 67.9                | 0:10.70            | 1:08.48 [1]                     | 0:55.78 [6]                   | 0:45.08 [6]                  | 0:34.12 [6]                  | 0:22.83 [7]                  | 0:11.55 [5]                  | 1:08.48 | 0:34.12              |                           |
|               |     | Andrew Mallyon       |         | 1000m               | 1000m              | (0:12.70)                       | (0:10.70)                     | (0:10.96)                    | (0:11.29)                    | (0:11.28)                    | (0:11.55)                    |         |                      |                           |
| 2             | 16  | LION CLASS           | 3       | 68.2                | 0:10.69            | 1:08.80 [2]                     | 0:55.84 [7]                   | 0:45.15 [7]                  | 0:34.39 [7]                  | 0:23.18 [6]                  | 0:11.78 [6]                  | 1.88L   | 0:34.39              | -8                        |
|               |     | Taylor Marshall      |         | 1000m               | 1000m              | (0:12.96)                       | (0:10.69)                     | (0:10.76)                    | (0:11.21)                    | (0:11.40)                    | (0:11.78)                    |         |                      |                           |
| 3             | 14  | SURREAL ASCOT        | 1       | 69.3                | 0:10.59            | 1:08.98 [3]                     | 0:56.70 [2]                   | 0:46.11 [1]                  | 0:35.20 [1]                  | 0:23.84 [1]                  | 0:12.34 [1]                  | 2.92L   | 0:35.20              | -9                        |
|               |     | Michael Murphy       |         | 1000m               | 1000m              | (0:12.28)                       | (0:10.59)                     | (0:10.91)                    | (0:11.36)                    | (0:11.50)                    | (0:12.34)                    |         |                      |                           |
| 4             | 6   | APRIL IN AUGUSTA     | 8       | 67.0                | 0:10.86            | 1:09.01 [4]                     | 0:55.83 [10]                  | 0:44.94 [10]                 | 0:34.08 [10]                 | 0:22.96 [10]                 | 0:11.65 [8]                  | 3.07L   | 0:34.08              | -1                        |
|               |     | Cejay Graham         |         | 1000m               | 800m               | (0:13.18)                       | (0:10.89)                     | (0:10.86)                    | (0:11.12)                    | (0:11.31)                    | (0:11.65)                    |         |                      |                           |
| 5             | 5   | MAGNUS BELLAGIO      | 12      | 67.9                | 0:10.84            | 1:09.01 [5]                     | 0:55.73 [11]                  | 0:44.59 [12]                 | 0:33.75 [12]                 | 0:22.76 [11]                 | 0:11.56 [10]                 | 3.1L    | 0:33.75              | -3                        |
|               |     | Damien Thornton      |         | 600m                | 800m               | (0:13.28)                       | (0:11.14)                     | (0:10.84)                    | (0:10.99)                    | (0:11.20)                    | (0:11.56)                    |         |                      |                           |
| 6             | 11  | TELLEZ               | 2       | 67.5                | 0:10.77            | 1:09.03 [6]                     | 0:56.57 [4]                   | 0:45.80 [5]                  | 0:34.85 [5]                  | 0:23.63 [3]                  | 0:12.14 [3]                  | 3.19L   | 0:34.85              | -10                       |
|               |     | James Orman          |         | 1000m               | 1000m              | (0:12.46)                       | (0:10.77)                     | (0:10.95)                    | (0:11.22)                    | (0:11.49)                    | (0:12.14)                    |         |                      |                           |
| 7             | 13  | OVER 'N' OUT         | 11      | 68.2                | 0:10.75            | 1:09.03 [7]                     | 0:55.41 [12]                  | 0:44.66 [11]                 | 0:33.85 [11]                 | 0:22.75 [12]                 | 0:11.52 [11]                 | 3.2L    | 0:33.85              | -6                        |
|               |     | Samantha Collett     |         | 1000m               | 1000m              | (0:13.62)                       | (0:10.75)                     | (0:10.81)                    | (0:11.10)                    | (0:11.23)                    | (0:11.52)                    |         |                      |                           |
| 8             | 9   | TARPS                | 6       | 68.7                | 0:10.70            | 1:09.03 [8]                     | 0:56.54 [5]                   | 0:45.84 [4]                  | 0:34.86 [4]                  | 0:23.59 [4]                  | 0:12.13 [4]                  | 3.21L   | 0:34.86              | -4                        |
|               |     | Bailey Wheeler       |         | 1000m               | 1000m              | (0:12.49)                       | (0:10.70)                     | (0:10.98)                    | (0:11.27)                    | (0:11.46)                    | (0:12.13)                    |         |                      |                           |
| 9             | 8   | ONE 'N' ONLY         | 5       | 68.7                | 0:10.71            | 1:09.13 [9]                     | 0:56.87 [1]                   | 0:46.16 [2]                  | 0:35.19 [2]                  | 0:23.88 [2]                  | 0:12.27 [2]                  | 3.82L   | 0:35.19              | -1                        |
|               |     | Jag Guthmann-Chester |         | 1000m               | 1000m              | (0:12.26)                       | (0:10.71)                     | (0:10.97)                    | (0:11.31)                    | (0:11.61)                    | (0:12.27)                    |         |                      |                           |
| 10            | 2   | ROLL UP              | 4       | 67.0                | 0:10.83            | 1:09.19 [10]                    | 0:56.11 [8]                   | 0:45.28 [8]                  | 0:34.41 [8]                  | 0:23.41 [8]                  | 0:12.03 [7]                  | 4.18L   | 0:34.41              | -12                       |
|               |     | Jasper Franklin      |         | 1000m               | 1000m              | (0:13.08)                       | (0:10.83)                     | (0:10.87)                    | (0:11.00)                    | (0:11.38)                    | (0:12.03)                    |         |                      |                           |

Scratched: Casrock (#12), Bohemian Lad (#4), He's Heaven (#1), Written Fame (#15)

Report Created: Thu 28 November 2024 17:10 GM (Note: Timing is based on position data)

[] Ranking at each section and finish .:-..- No data available at this section

NA No data available

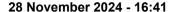
SCN Saddle cloth number
DNF Did not finish
DNT Did not track





### **Ipswich QLD Professional**

### Race 6: TAB BENCHMARK 70 Handicap - 1200m





Track Rating: Good 4, Weather: Overcast, Rail Position: +2.5m Entire

| Section Field |     | 5                |         |                     |                    | Overall<br>1:08.48<br>(0:12.26) | 1000m<br>0:56.22<br>(0:10.61) | 800m<br>0:45.61<br>(0:10.91) | 600m<br>0:34.70<br>(0:11.36) | 400m<br>0:23.34<br>(0:11.50) | 200m<br>0:11.84<br>(0:11.84) |        | Last 600m<br>0:34.70 |                           |
|---------------|-----|------------------|---------|---------------------|--------------------|---------------------------------|-------------------------------|------------------------------|------------------------------|------------------------------|------------------------------|--------|----------------------|---------------------------|
| Rank          | TAE | 3 Horse/Jockey   | Barrier | Top Speed<br>[km/h] | Fastest<br>Section |                                 |                               |                              |                              |                              |                              | Margin |                      | Distance<br>Travelled [m] |
| 11            | 7   | CELESTIAL SOL    | 9       | 68.9                | 0:10.86            | 1:09.69 [11]                    | 0:57.37 [3]                   | 0:46.51 [3]                  | 0:35.60 [3]                  | 0:24.13 [5]                  | 0:12.29 [9]                  | 7.08L  | 0:35.60              | -1                        |
|               |     | Brooke Ainsworth |         | 1000m               | 1000m              | (0:12.32)                       | (0:10.86)                     | (0:10.91)                    | (0:11.47)                    | (0:11.84)                    | (0:12.29)                    |        |                      |                           |
| 12            | 3   | GIVE GIGGLES     | 7       | 68.0                | 0:10.75            | 1:09.79 [12]                    | 0:56.61 [9]                   | 0:45.86 [9]                  | 0:34.90 [9]                  | 0:23.75 [9]                  | 0:12.21 [12]                 | 7.69L  | 0:34.90              | -5                        |
|               |     | Angela Jones     |         | 1000m               | 1000m              | (0:13.18)                       | (0:10.75)                     | (0:10.96)                    | (0:11.15)                    | (0:11.54)                    | (0:12.21)                    |        |                      |                           |

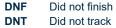
Scratched: Casrock (#12), Bohemian Lad (#4), He's Heaven (#1), Written Fame (#15)



[] Ranking at each section and finish .:-..- No data available at this section

No data available

**SCN** Saddle cloth number







## Horse/Jockey Name Milton Road Final Rank 1 Fastest Section Time (Section) 0:10.70 (1000m) Top Speed [km/h] (Section) 67.9 (1000m) Race State Finished



### **Ipswich QLD Professional**

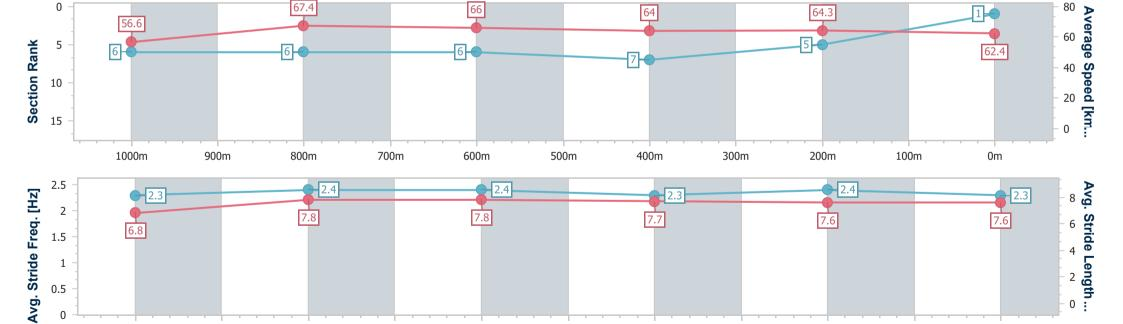
### Race 6: TAB BENCHMARK 70 Handicap - 1200m



28 November 2024 - 16:41

Track Rating: Good 4, Weather: Overcast, Rail Position: +2.5m Entire

| Section                | Overall                  | 1000m                    | 800m                     | 600m                     | 400m                     | 200m                     |
|------------------------|--------------------------|--------------------------|--------------------------|--------------------------|--------------------------|--------------------------|
| Section Times          | 1:08.48 [1]<br>(0:12.70) | 0:55.78 [6]<br>(0:10.70) | 0:45.08 [6]<br>(0:10.96) | 0:34.12 [6]<br>(0:11.29) | 0:22.83 [7]<br>(0:11.28) | 0:11.55 [5]<br>(0:11.55) |
| Average Speed [km/h]   | 56.6                     | 67.4                     | 66.0                     | 64.0                     | 64.3                     | 62.4                     |
| Top Speed [km/h]       | 67.1                     | 67.9                     | 67.4                     | 66.1                     | 65.8                     | 65.5                     |
| Avg. Dist. to Rail [m] | 7.7                      | 0.7                      | 0.7                      | 0.8                      | 3.1                      | 4.4                      |
| Avg. Stride Freq. [Hz] | 2.3                      | 2.4                      | 2.4                      | 2.3                      | 2.4                      | 2.3                      |
| Avg. Stride Length [m] | 6.8                      | 7.8                      | 7.8                      | 7.7                      | 7.6                      | 7.6                      |



500m

400m

300m

200m

Report Created: Thu 28 November 2024 17:10 GMT+10

900m

800m

700m

600m

[] Ranking at each section and finish

-:--- No data available at this section

1000m

NA No data available



0m

100m



# Horse/Jockey Name Lion Class Final Rank 2 Fastest Section Time (Section) Top Speed [km/h] (Section) Race State Lion Class 68.2 (1000m) Finished



### **Ipswich QLD Professional**

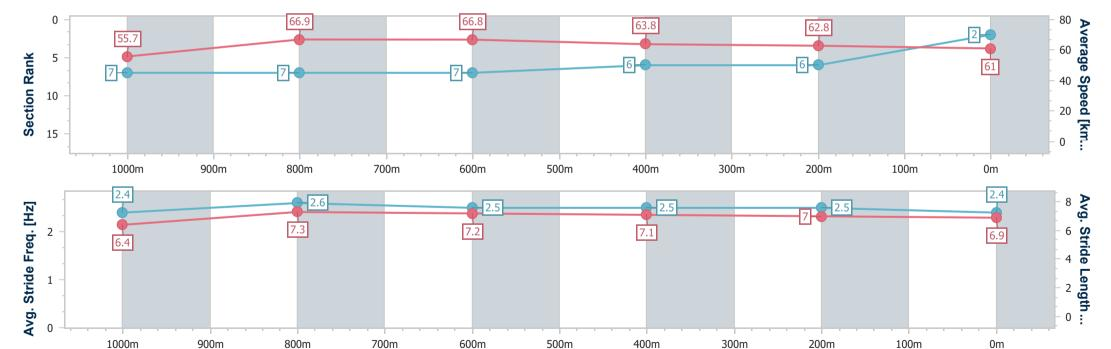
### Race 6: TAB BENCHMARK 70 Handicap - 1200m



28 November 2024 - 16:41

Track Rating: Good 4, Weather: Overcast, Rail Position: +2.5m Entire

| Section         | l        | Overall                  | 1000m                    | 800m                     | 600m                     | 400m                     | 200m                     |  |  |
|-----------------|----------|--------------------------|--------------------------|--------------------------|--------------------------|--------------------------|--------------------------|--|--|
| Section Tir     | nes      | 1:08.80 [2]<br>(0:12.96) | 0:55.84 [7]<br>(0:10.69) | 0:45.15 [7]<br>(0:10.76) | 0:34.39 [7]<br>(0:11.21) | 0:23.18 [6]<br>(0:11.40) | 0:11.78 [6]<br>(0:11.78) |  |  |
| Average Speed   | l [km/h] | 55.7                     | 66.9                     | 66.8                     | 63.8                     | 62.8                     | 61.0                     |  |  |
| Top Speed [     | km/h]    | 67.1                     | 68.2                     | 67.4                     | 65.8                     | 64.2                     | 62.2                     |  |  |
| Avg. Dist. to F | tail [m] | 1.7                      | 0.9                      | 1.3                      | 1.2                      | 1.2                      | 3.6                      |  |  |
| Avg. Stride Fro | eq. [Hz] | 2.4                      | 2.6                      | 2.5                      | 2.5                      | 2.5                      | 2.4                      |  |  |
| Avg. Stride Ler | ngth [m] | 6.4                      | 7.3                      | 7.2                      | 7.1                      | 7.0                      | 6.9                      |  |  |



Report Created: Thu 28 November 2024 17:10 GMT+10

[] Ranking at each section and finish

-:--- No data available at this section





### Horse/Jockey Name Surreal Ascot Final Rank 3 Fastest Section Time (Section) Top Speed [km/h] (Section) 69.3 (1000m) Race State Finished



#### **Ipswich QLD Professional**

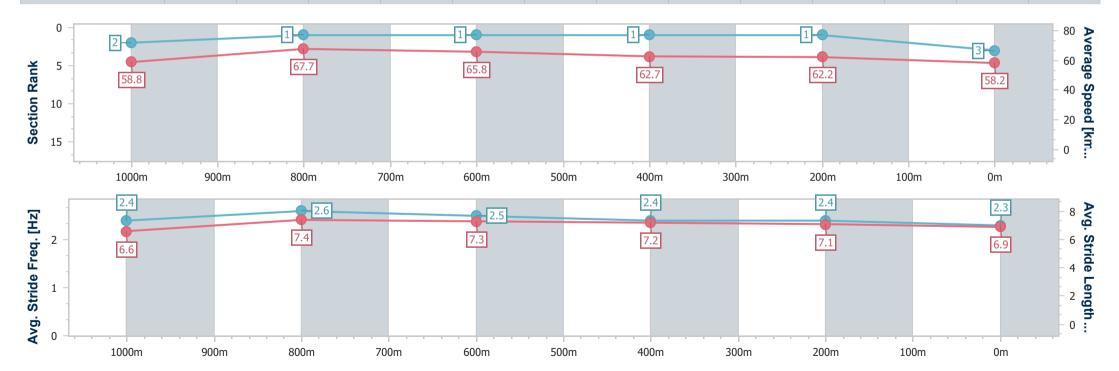
### Race 6: TAB BENCHMARK 70 Handicap - 1200m



28 November 2024 - 16:41

Track Rating: Good 4, Weather: Overcast, Rail Position: +2.5m Entire

|       | Section             | Overall                  | 1000m                    | 800m                     | 600m                     | 400m                     | 200m                     |
|-------|---------------------|--------------------------|--------------------------|--------------------------|--------------------------|--------------------------|--------------------------|
| S     | Section Times       | 1:08.98 [3]<br>(0:12.28) | 0:56.70 [2]<br>(0:10.59) | 0:46.11 [1]<br>(0:10.91) | 0:35.20 [1]<br>(0:11.36) | 0:23.84 [1]<br>(0:11.50) | 0:12.34 [1]<br>(0:12.34) |
| Avera | age Speed [km/h]    | 58.8                     | 67.7                     | 65.8                     | 62.7                     | 62.2                     | 58.2                     |
| То    | p Speed [km/h]      | 68.8                     | 69.3                     | 67.6                     | 64.0                     | 63.0                     | 60.7                     |
| Avg.  | . Dist. to Rail [m] | 1.5                      | 0.5                      | 1.8                      | 1.8                      | 1.5                      | 0.4                      |
| Avg.  | Stride Freq. [Hz]   | 2.4                      | 2.6                      | 2.5                      | 2.4                      | 2.4                      | 2.3                      |
| Avg.  | Stride Length [m]   | 6.6                      | 7.4                      | 7.3                      | 7.2                      | 7.1                      | 6.9                      |



Report Created: Thu 28 November 2024 17:10 GMT+10

[] Ranking at each section and finish

-:--- No data available at this section

NA No data available



Page 5/14



# Horse/Jockey Name April In Augusta Final Rank 4 Fastest Section Time (Section) 0:10.86 (800m) Top Speed [km/h] (Section) 67.0 (1000m) Race State Finished



### **Ipswich QLD Professional**

### Race 6: TAB BENCHMARK 70 Handicap - 1200m



28 November 2024 - 16:41

Track Rating: Good 4, Weather: Overcast, Rail Position: +2.5m Entire

| Se  | ection          | Overall                  | 1000m                     | 800m                      | 600m                      | 400m                      | 200m                     |                    |      |      |      |           |                      |
|---|-----------------|--------------------------|---------------------------|---------------------------|---------------------------|---------------------------|--------------------------|--------------------|------|------|------|-----------|----------------------|
| Secti   | ion Times       | 1:09.01 [4]<br>(0:13.18) | 0:55.83 [10]<br>(0:10.89) | 0:44.94 [10]<br>(0:10.86) | 0:34.08 [10]<br>(0:11.12) | 0:22.96 [10]<br>(0:11.31) | 0:11.65 [8]<br>(0:11.65) |                    |      |      |      |           |                      |
| Average   | Speed [km/h]    | 54.8                     | 66.2                      | 66.5                      | 64.9                      | 64.0                      | 61.8                     |                    |      |      |      |           |                      |
| Top Sp  | peed [km/h]     | 65.6                     | 67.0                      | 66.9                      | 66.2                      | 64.4                      | 64.0                     |                    |      |      |      |           |                      |
| Avg. Dis  | st. to Rail [m] | 5.8                      | 1.6                       | 0.7                       | 0.5                       | 2.8                       | 5.7                      |                    |      |      |      |           |                      |
| Avg. Stri   | ide Freq. [Hz]  | 2.3                      | 2.5                       | 2.5                       | 2.4                       | 2.5                       | 2.4                      |                    |      |      |      |           |                      |
| Avg. Stric  | de Length [m]   | 6.5                      | 7.5                       | 7.5                       | 7.5                       | 7.3                       | 7.0                      |                    |      |      |      |           |                      |
| Section Rank  10 - 10 - 15 - 15 - 15 - 15 - 15 - 15 -   | 1000m           | 900m                     | 10                        |                           | 700m                      | 66.5<br>10<br>600m        | 500m                     | 64.9<br>10<br>400m | 300m | 200m | 100m | 61.8<br>4 | 80 Average Speed [Km |
| 2.5   2.5   1.5 | 6.5             |                          |                           | 2.5                       |                           | 7.5                       |                          | 7.5                |      | 7.3  |      | 7 2.4     | 8 9 5 6 4 Length     |

500m

400m

300m

200m

Report Created: Thu 28 November 2024 17:10 GMT+10

900m

800m

700m

600m

[] Ranking at each section and finish

-:--- No data available at this section

1000m

NA No data available



0m

100m



Avg. Stride Length [m]

| Horse/Jockey Name              | Magnus Bellagio |
|--------------------------------|-----------------|
| Final Rank                     | 5               |
| Fastest Section Time (Section) | 0:10.84 (800m)  |
| Top Speed [km/h] (Section)     | 67.9 (600m)     |
| Race State                     | Finished        |

7.7

7.6

7.6

6.5



### **Ipswich QLD Professional**

### Race 6: TAB BENCHMARK 70 Handicap - 1200m



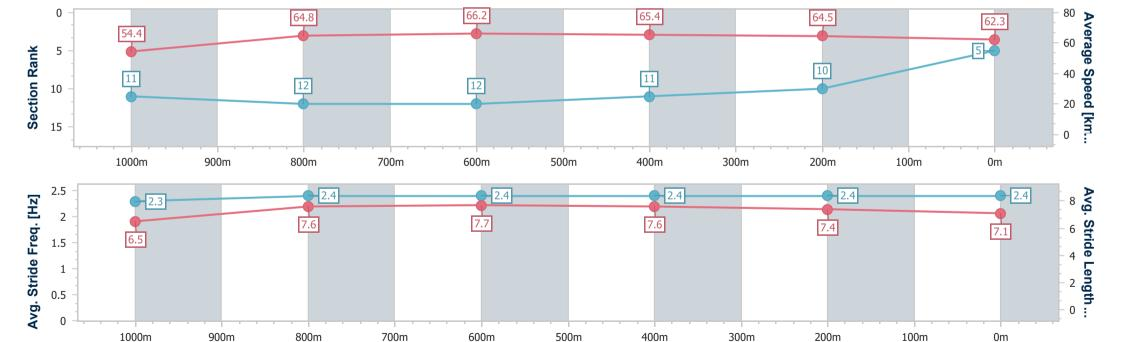
28 November 2024 - 16:41

Track Rating: Good 4, Weather: Overcast, Rail Position: +2.5m

| Section                | Overall                  | 1000m                     | 800m                      | 600m                      | 400m                      | 200m                      |
|------------------------|--------------------------|---------------------------|---------------------------|---------------------------|---------------------------|---------------------------|
| Section Times          | 1:09.01 [5]<br>(0:13.28) | 0:55.73 [11]<br>(0:11.14) | 0:44.59 [12]<br>(0:10.84) | 0:33.75 [12]<br>(0:10.99) | 0:22.76 [11]<br>(0:11.20) | 0:11.56 [10]<br>(0:11.56) |
| Average Speed [km/h]   | 54.4                     | 64.8                      | 66.2                      | 65.4                      | 64.5                      | 62.3                      |
| Top Speed [km/h]       | 65.5                     | 66.1                      | 67.3                      | 67.9                      | 65.2                      | 63.8                      |
| Avg. Dist. to Rail [m] | 9.4                      | 2.2                       | 0.4                       | 0.8                       | 2.2                       | 6.7                       |
| Avg. Stride Freq. [Hz] | 2.3                      | 2.4                       | 2.4                       | 2.4                       | 2.4                       | 2.4                       |

7.1

7.4



Report Created: Thu 28 November 2024 17:10 GMT+10

[] Ranking at each section and finish

-:--- No data available at this section





## Horse/Jockey Name Final Rank Fastest Section Time (Section) Top Speed [km/h] (Section) Race State Tellez 0:10.77 (1000m) 67.5 (1000m) Finished



#### **Ipswich QLD Professional**

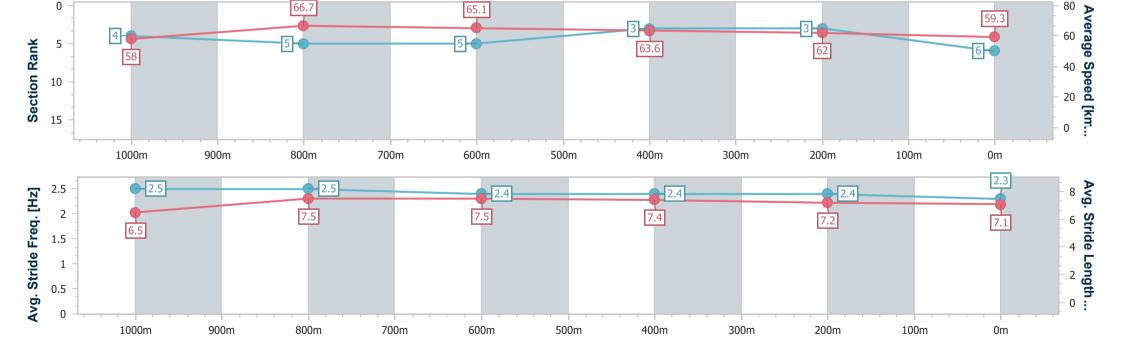
### Race 6: TAB BENCHMARK 70 Handicap - 1200m



28 November 2024 - 16:41

Track Rating: Good 4, Weather: Overcast, Rail Position: +2.5m Entire

| Section                | Overall                  | 1000m                    | 800m                     | 600m                     | 400m                     | 200m                     |
|------------------------|--------------------------|--------------------------|--------------------------|--------------------------|--------------------------|--------------------------|
| Section Times          | 1:09.03 [6]<br>(0:12.46) | 0:56.57 [4]<br>(0:10.77) | 0:45.80 [5]<br>(0:10.95) | 0:34.85 [5]<br>(0:11.22) | 0:23.63 [3]<br>(0:11.49) | 0:12.14 [3]<br>(0:12.14) |
| Average Speed [km/h]   | 58.0                     | 66.7                     | 65.1                     | 63.6                     | 62.0                     | 59.3                     |
| Top Speed [km/h]       | 67.3                     | 67.5                     | 67.1                     | 66.7                     | 63.3                     | 61.4                     |
| Avg. Dist. to Rail [m] | 3.0                      | 0.5                      | 1.8                      | 2.6                      | 1.4                      | 2.0                      |
| Avg. Stride Freq. [Hz] | 2.5                      | 2.5                      | 2.4                      | 2.4                      | 2.4                      | 2.3                      |
| Avg. Stride Length [m] | 6.5                      | 7.5                      | 7.5                      | 7.4                      | 7.2                      | 7.1                      |



Report Created: Thu 28 November 2024 17:10 GMT+10

[] Ranking at each section and finish

-:--- No data available at this section





# Horse/Jockey Name Over 'N' Out Final Rank 7 Fastest Section Time (Section) Top Speed [km/h] (Section) Race State Finished



### **Ipswich QLD Professional**

### Race 6: TAB BENCHMARK 70 Handicap - 1200m



28 November 2024 - 16:41

Track Rating: Good 4, Weather: Overcast, Rail Position: +2.5m Entire

| Section                | Overall                  | 1000m                     | 800m                      | 600m                      | 400m                      | 200m                      |      |      |      |      |     |                          |
|------------------------|--------------------------|---------------------------|---------------------------|---------------------------|---------------------------|---------------------------|------|------|------|------|-----|--------------------------|
| Section Times          | 1:09.03 [7]<br>(0:13.62) | 0:55.41 [12]<br>(0:10.75) | 0:44.66 [11]<br>(0:10.81) | 0:33.85 [11]<br>(0:11.10) | 0:22.75 [12]<br>(0:11.23) | 0:11.52 [11]<br>(0:11.52) |      |      |      |      |     |                          |
| verage Speed [km/h]    | 53.1                     | 66.9                      | 66.2                      | 64.3                      | 63.8                      | 62.7                      |      |      |      |      |     |                          |
| Top Speed [km/h]       | 66.6                     | 68.2                      | 67.4                      | 66.3                      | 64.9                      | 63.8                      |      |      |      |      |     |                          |
| Avg. Dist. to Rail [m] | 7.4                      | 0.6                       | 2.0                       | 1.7                       | 1.7                       | 4.7                       |      |      |      |      |     |                          |
| Avg. Stride Freq. [Hz] | 2.4                      | 2.6                       | 2.5                       | 2.5                       | 2.5                       | 2.5                       |      |      |      |      |     |                          |
| vg. Stride Length [m]  | 6.1                      | 7.2                       | 7.2                       | 7.1                       | 7.1                       | 7.1                       |      |      |      |      |     |                          |
| 5 - 53.1               |                          | 11                        |                           |                           | 11                        |                           | 12   |      | 63.8 |      | 7   | - 8<br>- 6<br>- 4<br>- 2 |
| 1000m                  | 900m                     | 800                       | )m                        | 700m                      | 600m                      | 500m                      | 400m | 300m | 200m | 100m | 0m  |                          |
| 2 - 6.1                |                          | 7.2                       | 2.6                       |                           | 7.2                       |                           | 7.1  |      | 7.1  |      | 7.1 |                          |

500m

400m

300m

200m

Report Created: Thu 28 November 2024 17:10 GMT+10

900m

800m

700m

600m

[] Ranking at each section and finish

-:--- No data available at this section

1000m

NA No data available



0m

100m



Top Speed [km/h]

67.0

# Horse/Jockey Name Final Rank Fastest Section Time (Section) Top Speed [km/h] (Section) Race State Tarps 0:10.70 (1000m) 68.7 (1000m) Finished

66.5

65.4



#### **Ipswich QLD Professional**

#### Race 6: TAB BENCHMARK 70 Handicap - 1200m



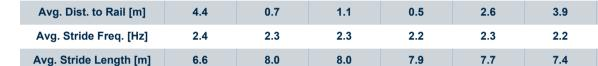
28 November 2024 - 16:41

Track Rating: Good 4, Weather: Overcast, Rail Position: +2.5m

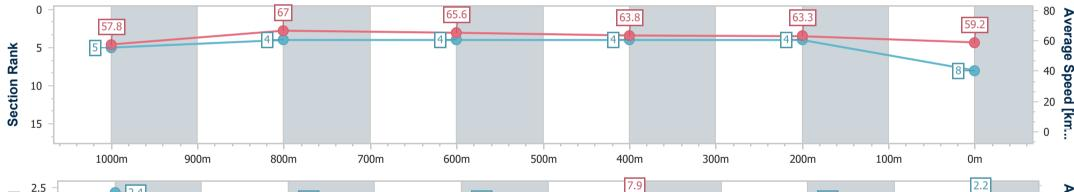
|                     |                          |                          |                          |                          |                          |                          |  | Entire |  |  |
|---------------------|--------------------------|--------------------------|--------------------------|--------------------------|--------------------------|--------------------------|--|--------|--|--|
| Section             | Overall                  | 1000m                    | 800m                     | 600m                     | 400m                     | 200m                     |  |        |  |  |
| Section Times       | 1:09.03 [8]<br>(0:12.49) | 0:56.54 [5]<br>(0:10.70) | 0:45.84 [4]<br>(0:10.98) | 0:34.86 [4]<br>(0:11.27) | 0:23.59 [4]<br>(0:11.46) | 0:12.13 [4]<br>(0:12.13) |  |        |  |  |
| Average Speed [km/h | 57.8                     | 67.0                     | 65.6                     | 63.8                     | 63.3                     | 59.2                     |  |        |  |  |

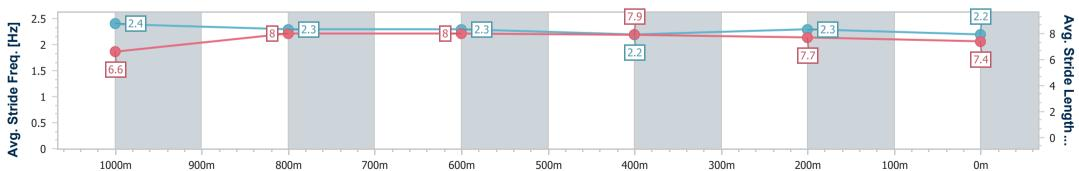
62.2

64.2



68.7





Report Created: Thu 28 November 2024 17:10 GMT+10

[] Ranking at each section and finish

-:--.- No data available at this section

NA No data available



Page 10/14



### Horse/Jockey Name One 'N' Only Final Rank 9 Fastest Section Time (Section) Top Speed [km/h] (Section) 68.7 (1000m) Race State Finished



#### **Ipswich QLD Professional**

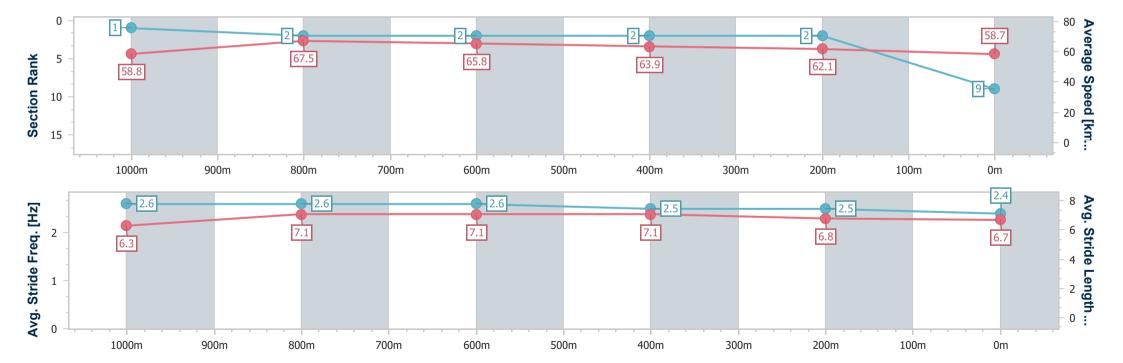
### Race 6: TAB BENCHMARK 70 Handicap - 1200m



28 November 2024 - 16:41

Track Rating: Good 4, Weather: Overcast, Rail Position: +2.5m Entire

| Section                | Overall                  | 1000m                    | 800m                     | 600m                     | 400m                     | 200m                     |
|------------------------|--------------------------|--------------------------|--------------------------|--------------------------|--------------------------|--------------------------|
| Section Times          | 1:09.13 [9]<br>(0:12.26) | 0:56.87 [1]<br>(0:10.71) | 0:46.16 [2]<br>(0:10.97) | 0:35.19 [2]<br>(0:11.31) | 0:23.88 [2]<br>(0:11.61) | 0:12.27 [2]<br>(0:12.27) |
| Average Speed [km/h]   | 58.8                     | 67.5                     | 65.8                     | 63.9                     | 62.1                     | 58.7                     |
| Top Speed [km/h]       | 68.6                     | 68.7                     | 67.2                     | 65.2                     | 63.0                     | 60.8                     |
| Avg. Dist. to Rail [m] | 4.0                      | 1.5                      | 0.6                      | 0.8                      | 1.2                      | 3.3                      |
| Avg. Stride Freq. [Hz] | 2.6                      | 2.6                      | 2.6                      | 2.5                      | 2.5                      | 2.4                      |
| Avg. Stride Length [m] | 6.3                      | 7.1                      | 7.1                      | 7.1                      | 6.8                      | 6.7                      |



Report Created: Thu 28 November 2024 17:10 GMT+10

[] Ranking at each section and finish

-:--- No data available at this section





#### Horse/Jockey Name Roll Up 10 **Final Rank Fastest Section Time (Section)** 0:10.83 (1000m) Top Speed [km/h] (Section) 67.0 (1000m) Paco Stato Finished



### **Ipswich QLD Professional**

### Race 6: TAB BENCHMARK 70 Handicap - 1200m

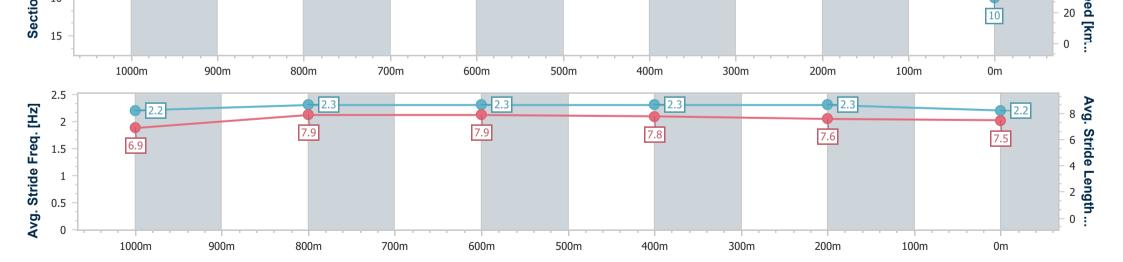


28 November 2024 - 16:41

Track Rating: Good 4. Weather: Overcast, Rail Position: +2.5m

|         | Nace State |       | i iiiisiieu |      |      |      | II dok ita | ting. Good 4, 11 | Fuelina | ot, itali i ooitioli | 2.01 |
|---------|------------|-------|-------------|------|------|------|------------|------------------|---------|----------------------|------|
|         |            |       |             |      |      |      |            |                  | Entire  |                      |      |
|         |            |       |             |      |      |      |            |                  |         |                      |      |
|         |            |       |             |      |      |      |            |                  |         |                      |      |
| Section | Overall    | 4000m | 900m        | 600m | 400m | 200m |            |                  |         |                      |      |

|                        |                           |                          |                          |                          |                          |                          | 211.110 |
|------------------------|---------------------------|--------------------------|--------------------------|--------------------------|--------------------------|--------------------------|---------|
| Section                | Overall                   | 1000m                    | 800m                     | 600m                     | 400m                     | 200m                     |         |
| Section Times          | 1:09.19 [10]<br>(0:13.08) | 0:56.11 [8]<br>(0:10.83) | 0:45.28 [8]<br>(0:10.87) | 0:34.41 [8]<br>(0:11.00) | 0:23.41 [8]<br>(0:11.38) | 0:12.03 [7]<br>(0:12.03) |         |
| Average Speed [km/h]   | 55.2                      | 66.5                     | 65.5                     | 64.4                     | 62.3                     | 60.0                     |         |
| Top Speed [km/h]       | 66.0                      | 67.0                     | 66.5                     | 65.6                     | 63.8                     | 63.9                     |         |
| Avg. Dist. to Rail [m] | 2.8                       | 0.4                      | 2.4                      | 4.1                      | 2.6                      | 2.0                      |         |
| Avg. Stride Freq. [Hz] | 2.2                       | 2.3                      | 2.3                      | 2.3                      | 2.3                      | 2.2                      |         |
| Avg. Stride Length [m] | 6.9                       | 7.9                      | 7.9                      | 7.8                      | 7.6                      | 7.5                      |         |
| W 5 - 55.2             |                           | 66                       | .5                       |                          | 65.5                     |                          | 64.4    |



Report Created: Thu 28 November 2024 17:10 GMT+10

[] Ranking at each section and finish

No data available at this section -:----

No data available NA





### Horse/Jockey Name Celestial Sol Final Rank 11 Fastest Section Time (Section) Top Speed [km/h] (Section) Race State Celestial Sol 61000m) Finished



#### **Ipswich QLD Professional**

#### Race 6: TAB BENCHMARK 70 Handicap - 1200m

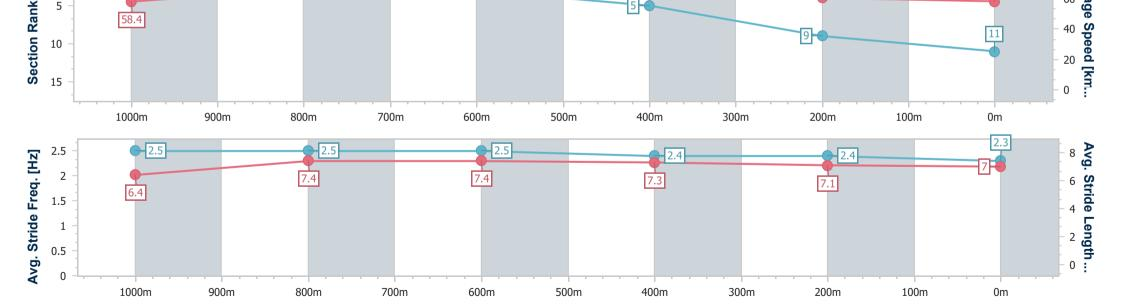


28 November 2024 - 16:41

Track Rating: Good 4, Weather: Overcast, Rail Position: +2.5m

|                      |                           |                          |                          |                          |                          |                          |  | Little |  |  |
|----------------------|---------------------------|--------------------------|--------------------------|--------------------------|--------------------------|--------------------------|--|--------|--|--|
| Section              | Overall                   | 1000m                    | 800m                     | 600m                     | 400m                     | 200m                     |  |        |  |  |
| Section Times        | 1:09.69 [11]<br>(0:12.32) | 0:57.37 [3]<br>(0:10.86) | 0:46.51 [3]<br>(0:10.91) | 0:35.60 [3]<br>(0:11.47) | 0:24.13 [5]<br>(0:11.84) | 0:12.29 [9]<br>(0:12.29) |  |        |  |  |
| Average Speed [km/h] | 58.4                      | 66.8                     | 66.0                     | 63.1                     | 60.9                     | 58.6                     |  |        |  |  |
| Top Speed [km/h]     | 68.9                      | 68.9                     | 67.3                     | 65.2                     | 61.8                     | 61.1                     |  |        |  |  |





Report Created: Thu 28 November 2024 17:10 GMT+10

[] Ranking at each section and finish

-:--.- No data available at this section





#### Horse/Jockey Name Give Giggles 12 **Final Rank Fastest Section Time (Section)** 0:10.75 (1000m) Top Speed [km/h] (Section) 68.0 (1000m) Race State Finished



### **Ipswich QLD Professional**

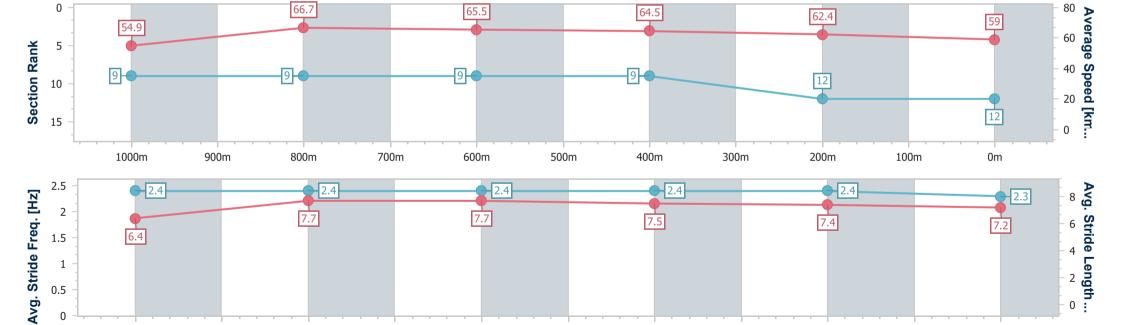
### Race 6: TAB BENCHMARK 70 Handicap - 1200m



28 November 2024 - 16:41

Track Rating: Good 4, Weather: Overcast, Rail Position: +2.5m **Entire** 

| Section                | Overall                   | 1000m                    | 800m                     | 600m                     | 400m                     | 200m                      |
|------------------------|---------------------------|--------------------------|--------------------------|--------------------------|--------------------------|---------------------------|
| Section Times          | 1:09.79 [12]<br>(0:13.18) | 0:56.61 [9]<br>(0:10.75) | 0:45.86 [9]<br>(0:10.96) | 0:34.90 [9]<br>(0:11.15) | 0:23.75 [9]<br>(0:11.54) | 0:12.21 [12]<br>(0:12.21) |
| Average Speed [km/h]   | 54.9                      | 66.7                     | 65.5                     | 64.5                     | 62.4                     | 59.0                      |
| Top Speed [km/h]       | 67.4                      | 68.0                     | 67.6                     | 65.6                     | 64.1                     | 60.0                      |
| Avg. Dist. to Rail [m] | 4.6                       | 0.5                      | 0.9                      | 0.5                      | 0.2                      | 0.3                       |
| Avg. Stride Freq. [Hz] | 2.4                       | 2.4                      | 2.4                      | 2.4                      | 2.4                      | 2.3                       |
| Avg. Stride Length [m] | 6.4                       | 7.7                      | 7.7                      | 7.5                      | 7.4                      | 7.2                       |



500m

400m

300m

200m

Report Created: Thu 28 November 2024 17:10 GMT+10

900m

800m

700m

600m

[] Ranking at each section and finish

No data available at this section -0----

1000m

No data available NA

0



0m

100m

Page 14/14