

Race 1: QUEENSLAND REDS QTIS Two-Year-Old Maiden Plate - 1000m



30 November 2024 - 13:09

Track Rating: Soft 7, Weather: Showers, Rail Position: True

Section Field		5				Overall 0:59.59 (0:13.74)	800m 0:45.85 (0:10.65)	600m 0:35.20 (0:11.22)	400m 0:23.98 (0:11.85)	200m 0:12.13 (0:12.13)		Last 600m 0:35.20	
Rank	TAE	B Horse/Jockey	Barrier	Top Speed [km/h]	Fastest Section						Margin		Distance Travelled [m]
1	1	BRAZEN SAILOR	5	67.4	0:10.80	0:59.59 [1]	0:45.33 [9]	0:34.53 [10]	0:23.46 [7]	0:11.84 [4]	0:59.59	0:34.53	
		Ryan Wiggins		800m	800m	(0:14.26)	(0:10.80)	(0:11.07)	(0:11.62)	(0:11.84)			
2	13	SHEMAKESMENERVOUS	1	68.7	0:10.65	0:59.83 [2]	0:46.09 [1]	0:35.44 [1]	0:24.22 [1]	0:12.37 [1]	1.3L	0:35.44	+1
		Dylan Bennett		800m	800m	(0:13.74)	(0:10.65)	(0:11.22)	(0:11.85)	(0:12.37)			
3	3	GRAFTERBURNERS	6	67.1	0:10.92	0:59.91 [3]	0:45.82 [7]	0:34.90 [8]	0:23.69 [8]	0:12.07 [6]	1.7L	0:34.90	+5
		Adin Thompson		800m	800m	(0:14.09)	(0:10.92)	(0:11.21)	(0:11.62)	(0:12.07)			
4	6	ALL TOO LATE	4	68.7	0:10.70	1:00.00 [4]	0:46.25 [2]	0:35.55 [3]	0:24.27 [2]	0:12.30 [3]	2.2L	0:35.55	+5
		Jace McMurray		Overall	800m	(0:13.75)	(0:10.70)	(0:11.28)	(0:11.97)	(0:12.30)			
5	9	MISHANI PEARL	2	68.2	0:10.83	1:00.03 [5]	0:46.06 [5]	0:35.23 [5]	0:24.00 [4]	0:12.37 [2]	2.3L	0:35.23	+0
		Georgina Cartwright		800m	800m	(0:13.97)	(0:10.83)	(0:11.23)	(0:11.63)	(0:12.37)			
6	8	MISHANI MOET	7	68.8	0:10.77	1:00.31 [6]	0:46.02 [10]	0:35.25 [9]	0:24.01 [10]	0:12.32 [8]	3.8L	0:35.25	+6
		Rikki Jamieson		800m	800m	(0:14.29)	(0:10.77)	(0:11.24)	(0:11.69)	(0:12.32)			
7	10	SHEZA BARBAROSSA	3	68.7	0:10.91	1:00.56 [7]	0:46.75 [4]	0:35.84 [4]	0:24.44 [6]	0:12.74 [5]	5.1L	0:35.84	+4
		Montanna Savva		Overall	800m	(0:13.81)	(0:10.91)	(0:11.40)	(0:11.70)	(0:12.74)			
8	14	MISHANI TREASURE	8	68.0	0:10.79	1:00.63 [8]	0:46.59 [6]	0:35.80 [6]	0:24.53 [5]	0:12.54 [9]	5.4L	0:35.80	+9
		Sean Cormack		800m	800m	(0:14.04)	(0:10.79)	(0:11.27)	(0:11.99)	(0:12.54)			
9	2	CAT CALL	9	70.2	0:10.64	1:00.65 [9]	0:46.87 [3]	0:36.23 [2]	0:24.73 [3]	0:12.68 [7]	5.5L	0:36.23	+16
		Jai Williams		800m	800m	(0:13.78)	(0:10.64)	(0:11.50)	(0:12.05)	(0:12.68)			
10	7	MISHANI GLAZE	10	68.8	0:10.78	1:01.05 [10]	0:46.86 [8]	0:36.08 [7]	0:24.78 [9]	0:12.96 [10]	7.8L	0:36.08	+11
		Brandon Lerena		800m	800m	(0:14.19)	(0:10.78)	(0:11.30)	(0:11.82)	(0:12.96)			

Scratched: Mortal Halo (#11), Milestone (#16), Midnight Spirit (#4), Wannabe Brutal (#5), Royal Chic (#12), Emjay Star (#15)

Report Created: Sat 30 November 2024 13:53 GMT (Note: Timing is based on position data)

[] Ranking at each section and finish .:-..- No data available at this section

NA No data available

SCN Saddle cloth number
DNF Did not finish
DNT Did not track





Horse/Jockey Name	Brazen Sailor
Final Rank	1
Fastest Section Time (Section)	0:10.80 (800m)
Top Speed [km/h] (Section)	67.4 (800m)
Race State	Finished



Race 1: QUEENSLAND REDS QTIS Two-Year-Old Maiden Plate AQUIS PARK - 1000m



30 November 2024 - 13:09

Track Rating: Soft 7, Weather: Showers, Rail Position: True



Report Created: Sat 30 November 2024 13:53 GMT+10

[] Ranking at each section and finish

No data available at this section

NA No data available



Page 2/11



Horse/Jockey Name	Shemakesmenervous
Final Rank	2
Fastest Section Time (Section)	0:10.65 (800m)
Top Speed [km/h] (Section)	68.7 (800m)
Race State	Finished

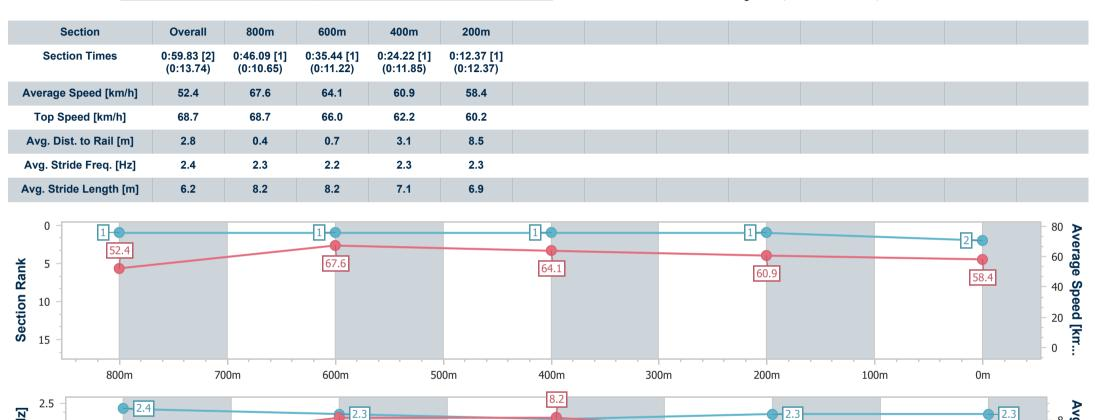


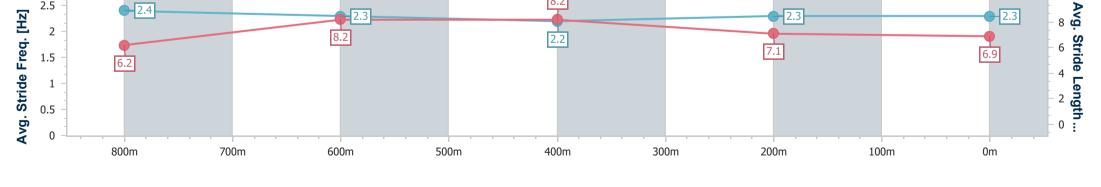
Race 1: QUEENSLAND REDS QTIS Two-Year-Old Maiden Plate AQUIS PARK - 1000m



30 November 2024 - 13:09

Track Rating: Soft 7, Weather: Showers, Rail Position: True





Report Created: Sat 30 November 2024 13:53 GMT+10

[] Ranking at each section and finish

No data available at this section

NA No data available



Page 3/11



Horse/Jockey Name	Grafterburners
Final Rank	3
Fastest Section Time (Section)	0:10.92 (800m)
Top Speed [km/h] (Section)	67.1 (800m)
Race State	Finished



Race 1: QUEENSLAND REDS QTIS Two-Year-Old Maiden Plate AQUIS PARK - 1000m



30 November 2024 - 13:09

Track Rating: Soft 7, Weather: Showers, Rail Position: True



400m

300m

200m

Report Created: Sat 30 November 2024 13:53 GMT+10

700m

600m

500m

[] Ranking at each section and finish

No data available at this section

800m

NA No data available





Horse/Jockey Name	All Too Late
Final Rank	4
Fastest Section Time (Section)	0:10.70 (800m)
Top Speed [km/h] (Section)	68.7 (Overall)
Race State	Finished



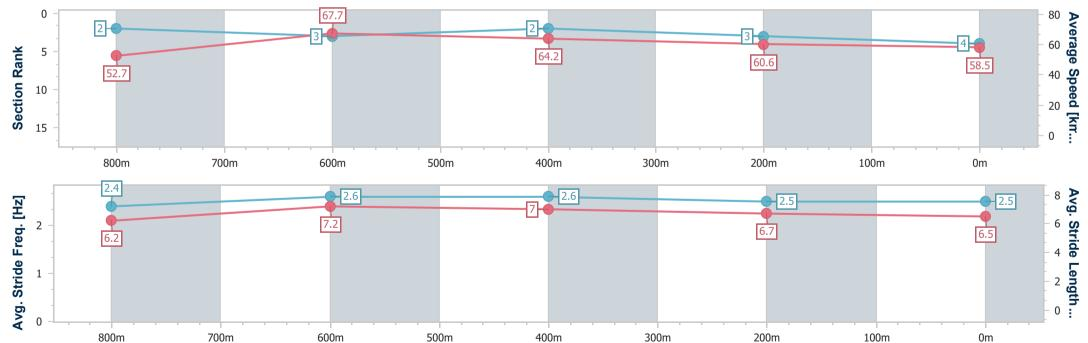
Race 1: QUEENSLAND REDS QTIS Two-Year-Old Maiden Plate AQUIS PARK - 1000m



30 November 2024 - 13:09

Track Rating: Soft 7, Weather: Showers, Rail Position: True

Section	Overall	800m	600m	400m	200m
Section Times	1:00.00 [4] (0:13.75)	0:46.25 [2] (0:10.70)	0:35.55 [3] (0:11.28)	0:24.27 [2] (0:11.97)	0:12.30 [3] (0:12.30)
Average Speed [km/h]	52.7	67.7	64.2	60.6	58.5
Top Speed [km/h]	68.7	68.6	65.9	61.7	59.5
Avg. Dist. to Rail [m]	6.3	1.4	1.4	4.4	7.3
Avg. Stride Freq. [Hz]	2.4	2.6	2.6	2.5	2.5
Avg. Stride Length [m]	6.2	7.2	7.0	6.7	6.5



Report Created: Sat 30 November 2024 13:53 GMT+10

Ranking at each section and finish []

No data available at this section -:----

No data available NA



Page 5/11



Horse/Jockey Name	Mishani Pearl
Final Rank	5
Fastest Section Time (Section)	0:10.83 (800m)
Top Speed [km/h] (Section)	68.2 (800m)
Race State	Finished



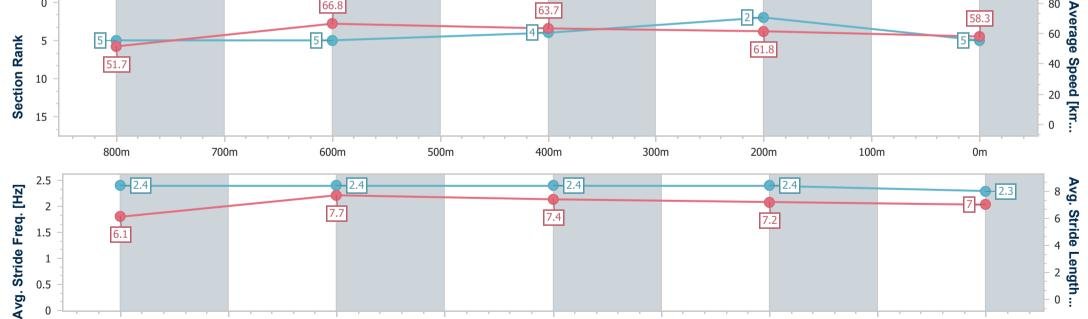
Race 1: QUEENSLAND REDS QTIS Two-Year-Old Maiden Plate AQUIS PARK - 1000m



30 November 2024 - 13:09

Track Rating: Soft 7, Weather: Showers, Rail Position: True

Section	Overall	800m	600m	400m	200m				
Section Times	1:00.03 [5] (0:13.97)	0:46.06 [5] (0:10.83)	0:35.23 [5] (0:11.23)	0:24.00 [4] (0:11.63)	0:12.37 [2] (0:12.37)				
Average Speed [km/h]	51.7	66.8	63.7	61.8	58.3				
Top Speed [km/h]	67.6	68.2	65.9	64.4	59.8				
Avg. Dist. to Rail [m]	4.9	0.5	0.8	1.8	4.7				
Avg. Stride Freq. [Hz]	2.4	2.4	2.4	2.4	2.3				
Avg. Stride Length [m]	6.1	7.7	7.4	7.2	7.0				



400m

300m

200m

Report Created: Sat 30 November 2024 13:53 GMT+10

700m

600m

500m

[] Ranking at each section and finish

No data available at this section -:----

800m

No data available NA



0m

Page 6/11



Horse/Jockey Name	Mishani Moet
Final Rank	6
Fastest Section Time (Section)	0:10.77 (800m)
Top Speed [km/h] (Section)	68.8 (800m)
Race State	Finished



Race 1: QUEENSLAND REDS QTIS Two-Year-Old Maiden Plate AQUIS PARK - 1000m



30 November 2024 - 13:09

Track Rating: Soft 7, Weather: Showers, Rail Position: True



Report Created: Sat 30 November 2024 13:53 GMT+10

[] Ranking at each section and finish

No data available at this section

NA No data available



Page 7/11



Horse/Jockey Name	Sheza Barbarossa
Final Rank	7
Fastest Section Time (Section)	0:10.91 (800m)
Top Speed [km/h] (Section)	68.7 (Overall)
Race State	Finished



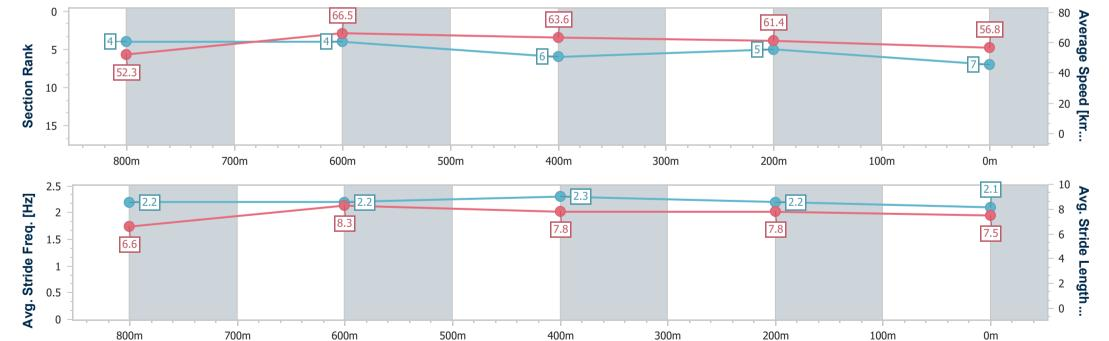
Race 1: QUEENSLAND REDS QTIS Two-Year-Old Maiden Plate AQUIS PARK - 1000m



30 November 2024 - 13:09

Track Rating: Soft 7, Weather: Showers, Rail Position: True

Section	Overall	800m	600m	400m	200m
Section Times	1:00.56 [7] (0:13.81)	0:46.75 [4] (0:10.91)	0:35.84 [4] (0:11.40)	0:24.44 [6] (0:11.70)	0:12.74 [5] (0:12.74)
Average Speed [km/h]	52.3	66.5	63.6	61.4	56.8
Top Speed [km/h]	68.7	68.4	64.7	62.4	62.0
Avg. Dist. to Rail [m]	5.9	1.2	1.1	3.6	4.2
Avg. Stride Freq. [Hz]	2.2	2.2	2.3	2.2	2.1
Avg. Stride Length [m]	6.6	8.3	7.8	7.8	7.5



Report Created: Sat 30 November 2024 13:53 GMT+10

[] Ranking at each section and finish

No data available at this section -:----

No data available NA



Page 8/11



Horse/Jockey Name	Mishani Treasure
Final Rank	8
Fastest Section Time (Section)	0:10.79 (800m)
Top Speed [km/h] (Section)	68.0 (800m)
Race State	Finished



Race 1: QUEENSLAND REDS QTIS Two-Year-Old Maiden Plate AQUIS PARK
- 1000m



30 November 2024 - 13:09

Track Rating: Soft 7, Weather: Showers, Rail Position: True

Section		Overall	800m	600m	400m	200m						
Section Time	es	1:00.63 [8] (0:14.04)	0:46.59 [6] (0:10.79)	0:35.80 [6] (0:11.27)	0:24.53 [5] (0:11.99)	0:12.54 [9] (0:12.54)		·				
Average Speed	[km/h]	52.2	67.6	64.6	60.5	57.1						
Top Speed [kr	m/h]	62.1	68.0	68.0	65.2	61.3						
Avg. Dist. to Ra	ail [m]	8.7	2.9	2.0	7.0	11.3						
Avg. Stride Fred	q. [Hz]	2.3	2.5	2.4	2.4	2.3						
Avg. Stride Leng	gth [m]	6.2	7.6	7.4	7.1	7.0						
0 - 5 - 6 May 10 - 10 - 15 - 15 - 15 - 15 - 15 - 15 -	52.2			67.6			5		9		57.1	80 Average Speed [km
	800m	70	00m	600m	50	00m	400m	300m	200m	100m	0m	
2.5	6.2			7.6]		7.4		7.1		7	8 6 4 Length
§ 0 —	000		00					200	200	100		

400m

300m

200m

Report Created: Sat 30 November 2024 13:53 GMT+10

700m

600m

500m

Ranking at each section and finish []

No data available at this section

800m

No data available NA



0m

Page 9/11



Horse/Jockey Name	Cat Call
Final Rank	9
Fastest Section Time (Section)	0:10.64 (800m)
Top Speed [km/h] (Section)	70.2 (800m)
Raco Stato	Finished



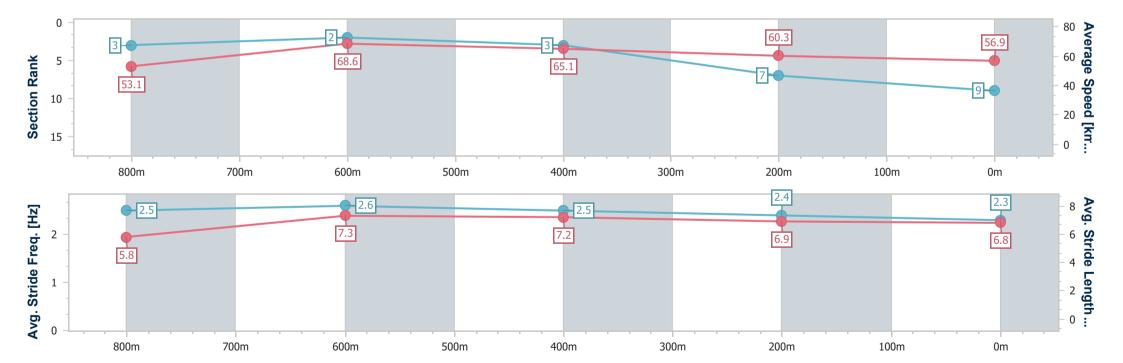
Race 1: QUEENSLAND REDS QTIS Two-Year-Old Maiden Plate AQUIS PARK - 1000m



30 November 2024 - 13:09

Track Rating: Soft 7, Weather: Showers, Rail Position: True

Section	Overall	800m	600m	400m	200m
Section Times	1:00.65 [9] (0:13.78)	0:46.87 [3] (0:10.64)	0:36.23 [2] (0:11.50)	0:24.73 [3] (0:12.05)	0:12.68 [7] (0:12.68)
Average Speed [km/h]	53.1	68.6	65.1	60.3	56.9
Top Speed [km/h]	68.8	70.2	68.0	61.3	59.4
Avg. Dist. to Rail [m]	9.3	3.6	6.8	9.1	10.8
Avg. Stride Freq. [Hz]	2.5	2.6	2.5	2.4	2.3
Avg. Stride Length [m]	5.8	7.3	7.2	6.9	6.8



Report Created: Sat 30 November 2024 13:53 GMT+10

[] Ranking at each section and finish

No data available at this section -:----

No data available NA



Page 10/11



Horse/Jockey Name	Mishani Glaze
Final Rank	10
Fastest Section Time (Section)	0:10.78 (800m)
Top Speed [km/h] (Section)	68.8 (800m)
Race State	Finished



Race 1: QUEENSLAND REDS QTIS Two-Year-Old Maiden Plate AQUIS PARK - 1000m



30 November 2024 - 13:09

200m

300m

Track Rating: Soft 7, Weather: Showers, Rail Position: True

Section	Overall	800m	600m	400m	200m							
Section Times	1:01.05 [10] (0:14.19)	0:46.86 [8] (0:10.78)	0:36.08 [7] (0:11.30)	0:24.78 [9] (0:11.82)	0:12.96 [10] (0:12.96)							
Average Speed [km/h]	51.5	67.7	64.8	61.3	55.7							
Top Speed [km/h]	67.4	68.8	67.9	62.9	59.4							
Avg. Dist. to Rail [m]	11.0	3.1	2.8	8.4	12.4							
Avg. Stride Freq. [Hz]	2.2	2.4	2.3	2.3	2.2							
Avg. Stride Length [m]	6.5	7.9	7.7	7.3	7.0							
10 -			7			9		10			10	- 80 Vege - 40 Vege - 20 Per -
800m	70	00m	600m	50	00m	400m	300m	200m	1	00m	0m	
2.5 - 2.2 2 - 1.5 - 6.5 1 - 0.5 - 0			7.9]		7.7		7.3	2.3		7	8 9 Stride Length

400m

500m

Report Created: Sat 30 November 2024 13:53 GMT+10

700m

600m

Ranking at each section and finish []

No data available at this section -:----

800m

No data available NA



0m

Page 11/11