



Doomben QLD Professional

Race 10: LADBROKES CITY TO SURF QTIS 3YO - 1630m

30 November 2024 - 17:48



BRISBANE
RACING CLUB

Track Rating: Heavy 10, Weather: Showers, Rail Position: +4.5m Entire

Section														
Field Times	Overall	1400m	1200m	1000m	800m	600m	400m	Last 600m						
	1:42.82 (0:15.57)	1:27.25 (0:11.64)	1:15.61 (0:11.75)	1:03.86 (0:12.38)	0:51.48 (0:12.83)	0:38.65 (0:12.72)	0:25.93 (0:12.58)	0:38.65						
Rank	TAB	Horse/Jockey	Barrier	Top Speed [km/h]	Fastest Section	Overall	1400m	1200m	1000m	800m	600m	400m	Last 600m	Distance Travelled [m]
1	10	MOON SWEEPER Damien Thornton	1	63.6 1400m	0:11.65 1400m	1:42.82 [1] (0:15.93)	1:26.89 [6] (0:11.65)	1:15.24 [4] (0:11.95)	1:03.29 [4] (0:12.47)	0:50.82 [4] (0:12.62)	0:38.20 [3] (0:12.51)	0:25.69 [2] (0:12.34)	0:38.20	
2	2	APUNTAR Taylor Marshall	8	66.1 Overall	0:11.64 1400m	1:43.28 [2] (0:15.57)	1:27.71 [1] (0:11.64)	1:16.07 [1] (0:11.75)	1:04.32 [1] (0:12.38)	0:51.94 [1] (0:12.83)	0:39.11 [1] (0:12.72)	0:26.39 [1] (0:12.66)	0:39.11	+3
3	13	SUN WORSHIPPER Emily Lang	9	62.9 1400m	0:11.79 1400m	1:43.36 [3] (0:16.42)	1:26.94 [10] (0:11.79)	1:15.15 [11] (0:12.26)	1:02.89 [11] (0:12.26)	0:50.63 [11] (0:12.56)	0:38.07 [11] (0:12.49)	0:25.58 [9] (0:12.38)	0:38.07	+10
4	1	BEAU DAZZLER Jag Guthmann-Chester	3	63.6 Overall	0:11.94 1400m	1:43.41 [4] (0:16.02)	1:27.39 [7] (0:11.94)	1:15.45 [8] (0:11.99)	1:03.46 [9] (0:12.39)	0:51.07 [9] (0:12.86)	0:38.21 [10] (0:12.58)	0:25.63 [8] (0:12.55)	0:38.21	+5
5	9	WOWZINO Bailey Wheeler	2	63.1 Overall	0:11.78 1400m	1:43.65 [5] (0:15.89)	1:27.76 [5] (0:11.78)	1:15.98 [6] (0:11.99)	1:03.99 [6] (0:12.45)	0:51.54 [5] (0:12.69)	0:38.85 [6] (0:12.81)	0:26.04 [6] (0:12.73)	0:38.85	+4
6	4	ITALIAN RIVIERA Kyle Wilson-Taylor	7	63.5 Overall	0:11.80 1400m	1:44.06 [6] (0:15.80)	1:28.26 [4] (0:11.80)	1:16.46 [5] (0:12.00)	1:04.46 [5] (0:12.56)	0:51.90 [6] (0:12.73)	0:39.17 [7] (0:12.79)	0:26.38 [7] (0:12.61)	0:39.17	+6
7	11	PROPOSE Jake Bayliss	4	63.4 1400m	0:11.78 1200m	1:44.20 [7] (0:16.18)	1:28.02 [8] (0:11.80)	1:16.22 [9] (0:11.78)	1:04.44 [8] (0:12.42)	0:52.02 [7] (0:12.90)	0:39.12 [8] (0:12.86)	0:26.26 [11] (0:12.53)	0:39.12	+17
8	8	NOBLE DECREE Angela Jones	5	64.5 Overall	0:11.64 1400m	1:44.25 [8] (0:15.57)	1:28.68 [1] (0:11.64)	1:17.04 [2] (0:11.89)	1:05.15 [2] (0:12.54)	0:52.61 [2] (0:12.82)	0:39.79 [2] (0:12.83)	0:26.96 [3] (0:12.80)	0:39.79	+3
9	3	CAN'T RECALL ONE James Orman	11	64.8 1400m	0:11.44 1400m	1:44.70 [9] (0:16.48)	1:28.22 [11] (0:11.44)	1:16.78 [7] (0:11.82)	1:04.96 [7] (0:12.46)	0:52.50 [8] (0:12.59)	0:39.91 [5] (0:12.69)	0:27.22 [4] (0:13.01)	0:39.91	+2
10	6	CHAPARRAL CHASE Nikita Beriman	6	63.3 Overall	0:11.86 1400m	1:44.96 [10] (0:15.59)	1:29.37 [3] (0:11.86)	1:17.51 [3] (0:11.90)	1:05.61 [3] (0:12.58)	0:53.03 [3] (0:12.77)	0:40.26 [4] (0:12.88)	0:27.38 [5] (0:12.83)	0:40.26	+9

Scratched: Laridae (#15), Ain't Tellin (#14), Metcalfe (#7), Banksia Beach (#12), Bluepinot (#16)

[] Ranking at each section and finish
 -:-:- No data available at this section
 NA No data available

SCN Saddle cloth number
 DNF Did not finish
 DNT Did not track



Doomben QLD Professional

Race 10: LADBROKES CITY TO SURF QTIS 3YO - 1630m

30 November 2024 - 17:48



BRISBANE
RACING CLUB

Track Rating: Heavy 10, Weather: Showers, Rail Position: +4.5m Entire

Section	Overall	1400m	1200m	1000m	800m	600m	400m	Last 600m
Field Times	1:42.82 (0:15.57)	1:27.25 (0:11.64)	1:15.61 (0:11.75)	1:03.86 (0:12.38)	0:51.48 (0:12.83)	0:38.65 (0:12.72)	0:25.93 (0:12.58)	0:38.65

Rank	TAB	Horse/Jockey	Barrier	Top Speed [km/h]	Fastest Section	Distance Travelled [m]
11	5	BLANTONS RUN	10	62.1	0:11.86	+8
		Mark Du Plessis		1400m	1400m	

Scratched: Laridae (#15), Ain't Tellin (#14), Metcalfe (#7), Banksia Beach (#12), Bluepinot (#16)

[] Ranking at each section and finish
 -:-:- No data available at this section
 NA No data available

SCN Saddle cloth number
 DNF Did not finish
 DNT Did not track



Doomben QLD Professional

Race 10: LADBROKES CITY TO SURF QTIS 3YO - 1630m

30 November 2024 - 17:48



BRISBANE
RACING CLUB

Track Rating: Heavy 10, Weather: Showers, Rail Position: +4.5m Entire

Section				200m				Last 600m	
Field Times				0:13.35 (0:13.35)				0:38.65	
Rank	TAB	Horse/Jockey	Barrier	Top Speed [km/h]	Fastest Section	Margin			Distance Travelled [m]
1	10	MOON SWEEPER Damien Thornton	1	63.6 1400m	0:11.65 1400m	0:13.35 [1] (0:13.35)	1:42.82		0:38.20
2	2	APUNTAR Taylor Marshall	8	66.1 Overall	0:11.64 1400m	0:13.73 [2] (0:13.73)	2.67L		0:39.11 +3
3	13	SUN WORSHIPPER Emily Lang	9	62.9 1400m	0:11.79 1400m	0:13.20 [4] (0:13.20)	3.19L		0:38.07 +10
4	1	BEAU DAZZLER Jag Guthmann-Chester	3	63.6 Overall	0:11.94 1400m	0:13.08 [6] (0:13.08)	3.46L		0:38.21 +5
5	9	WOWZINO Bailey Wheeler	2	63.1 Overall	0:11.78 1400m	0:13.31 [7] (0:13.31)	4.86L		0:38.85 +4
6	4	ITALIAN RIVIERA Kyle Wilson-Taylor	7	63.5 Overall	0:11.80 1400m	0:13.77 [5] (0:13.77)	7.26L		0:39.17 +6
7	11	PROPOSE Jake Bayliss	4	63.4 1400m	0:11.78 1200m	0:13.73 [9] (0:13.73)	8.11L		0:39.12 +17
8	8	NOBLE DECREE Angela Jones	5	64.5 Overall	0:11.64 1400m	0:14.16 [3] (0:14.16)	8.38L		0:39.79 +3
9	3	CAN'T RECALL ONE James Orman	11	64.8 1400m	0:11.44 1400m	0:14.21 [10] (0:14.21)	11.06L		0:39.91 +2
10	6	CHAPARRAL CHASE Nikita Beriman	6	63.3 Overall	0:11.86 1400m	0:14.55 [8] (0:14.55)	12.54L		0:40.26 +9

Scratched: Laridae (#15), Ain't Tellin (#14), Metcalfe (#7), Banksia Beach (#12), Bluepinot (#16)

Report Created: Sat 30 November 2024 18:13 GMT (Note: Timing is based on position data)

Page 3/15

[] Ranking at each section and finish
 -:-:- No data available at this section
 NA No data available

SCN Saddle cloth number
 DNF Did not finish
 DNT Did not track

data processed by  **TRIPLESDATA**



Doomben QLD Professional

Race 10: LADBROKES CITY TO SURF QTIS 3YO - 1630m

30 November 2024 - 17:48



BRISBANE
RACING CLUB

Track Rating: Heavy 10, Weather: Showers, Rail Position: +4.5m Entire

Section							200m			Last 600m
Field Times							0:13.35			0:38.65
Rank	TAB	Horse/Jockey	Barrier	Top Speed [km/h]	Fastest Section	Margin			Distance Travelled [m]	
11	5	BLANTONS RUN	10	62.1	0:11.86	0:16.17 [11]	23.98L		0:41.75	+8
		Mark Du Plessis		1400m	1400m	(0:16.17)				

Scratched: Laridae (#15), Ain't Tellin (#14), Metcalfe (#7), Banksia Beach (#12), Bluepinot (#16)

[] Ranking at each section and finish
 -:-:- No data available at this section
 NA No data available

SCN Saddle cloth number
 DNF Did not finish
 DNT Did not track



Horse/Jockey Name	Moon Sweeper
Final Rank	1
Fastest Section Time (Section)	0:11.65 (1400m)
Top Speed [km/h] (Section)	63.6 (1400m)
Race State	Finished



Doomben QLD Professional

Race 10: LADBROKES CITY TO SURF QTIS 3YO - 1630m

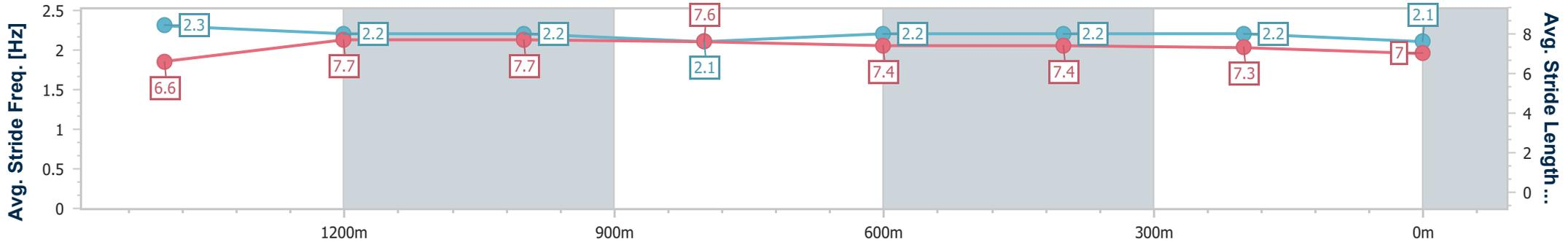
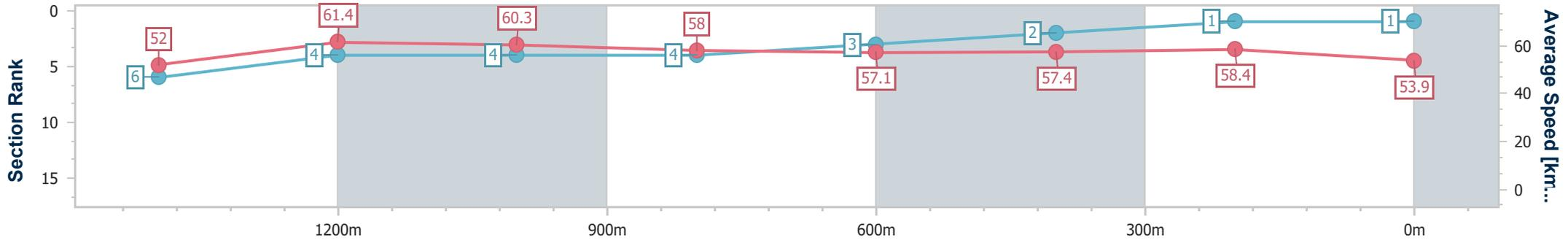
30 November 2024 - 17:48

Track Rating: Heavy 10, Weather: Showers, Rail Position: +4.5m Entire



BRISBANE RACING CLUB

Section	Overall	1400m	1200m	1000m	800m	600m	400m	200m
Section Times	1:42.82 [1] (0:15.93)	1:26.89 [6] (0:11.65)	1:15.24 [4] (0:11.95)	1:03.29 [4] (0:12.47)	0:50.82 [4] (0:12.62)	0:38.20 [3] (0:12.51)	0:25.69 [2] (0:12.34)	0:13.35 [1] (0:13.35)
Average Speed [km/h]	52.0	61.4	60.3	58.0	57.1	57.4	58.4	53.9
Top Speed [km/h]	62.5	63.6	61.3	60.1	58.3	58.2	58.9	57.5
Avg. Dist. to Rail [m]	1.0	0.9	1.3	1.5	0.4	0.2	2.0	3.9
Avg. Stride Freq. [Hz]	2.3	2.2	2.2	2.1	2.2	2.2	2.2	2.1
Avg. Stride Length [m]	6.6	7.7	7.7	7.6	7.4	7.4	7.3	7.0



- [] Ranking at each section and finish
- .-.- No data available at this section
- NA No data available



Horse/Jockey Name	Apuntar
Final Rank	2
Fastest Section Time (Section)	0:11.64 (1400m)
Top Speed [km/h] (Section)	66.1 (Overall)
Race State	Finished



Doomben QLD Professional

Race 10: LADBROKES CITY TO SURF QTIS 3YO - 1630m

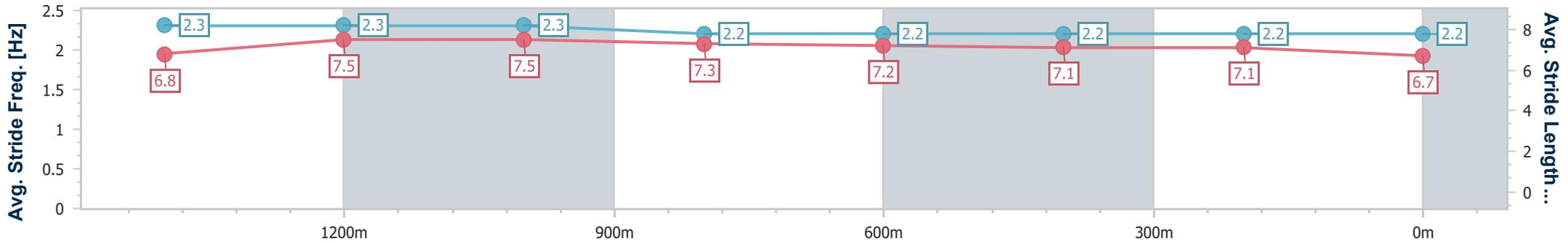
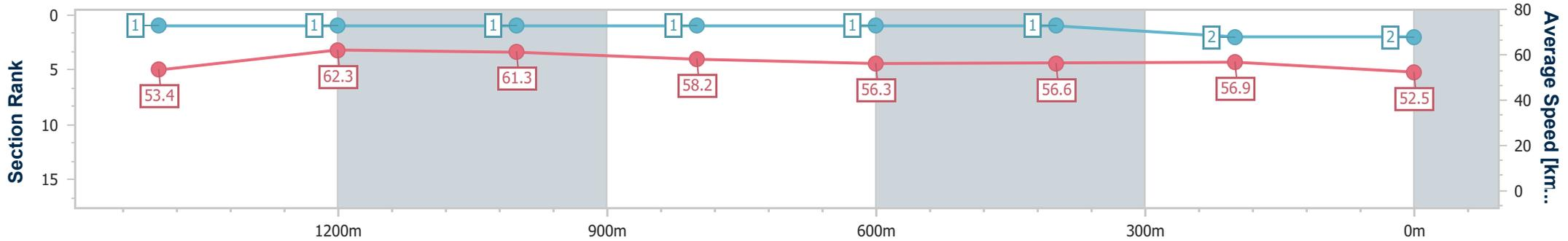
30 November 2024 - 17:48

Track Rating: Heavy 10, Weather: Showers, Rail Position: +4.5m Entire



BRISBANE RACING CLUB

Section	Overall	1400m	1200m	1000m	800m	600m	400m	200m
Section Times	1:43.28 [2] (0:15.57)	1:27.71 [1] (0:11.64)	1:16.07 [1] (0:11.75)	1:04.32 [1] (0:12.38)	0:51.94 [1] (0:12.83)	0:39.11 [1] (0:12.72)	0:26.39 [1] (0:12.66)	0:13.73 [2] (0:13.73)
Average Speed [km/h]	53.4	62.3	61.3	58.2	56.3	56.6	56.9	52.5
Top Speed [km/h]	66.1	64.5	62.7	60.6	57.4	57.1	57.7	55.9
Avg. Dist. to Rail [m]	5.1	1.6	1.8	0.8	0.4	0.2	1.9	3.5
Avg. Stride Freq. [Hz]	2.3	2.3	2.3	2.2	2.2	2.2	2.2	2.2
Avg. Stride Length [m]	6.8	7.5	7.5	7.3	7.2	7.1	7.1	6.7



- [] Ranking at each section and finish
- .-.- No data available at this section
- NA No data available



Horse/Jockey Name	Sun Worshipper
Final Rank	3
Fastest Section Time (Section)	0:11.79 (1400m)
Top Speed [km/h] (Section)	62.9 (1400m)
Race State	Finished



Doomben QLD Professional

Race 10: LADBROKES CITY TO SURF QTIS 3YO - 1630m

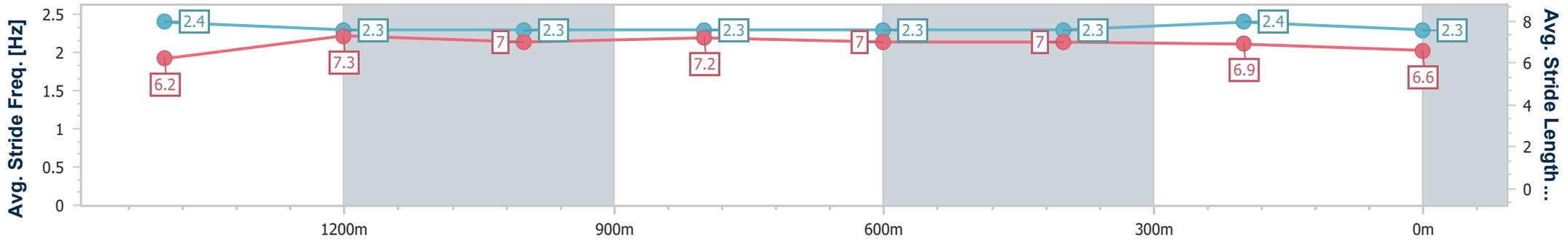
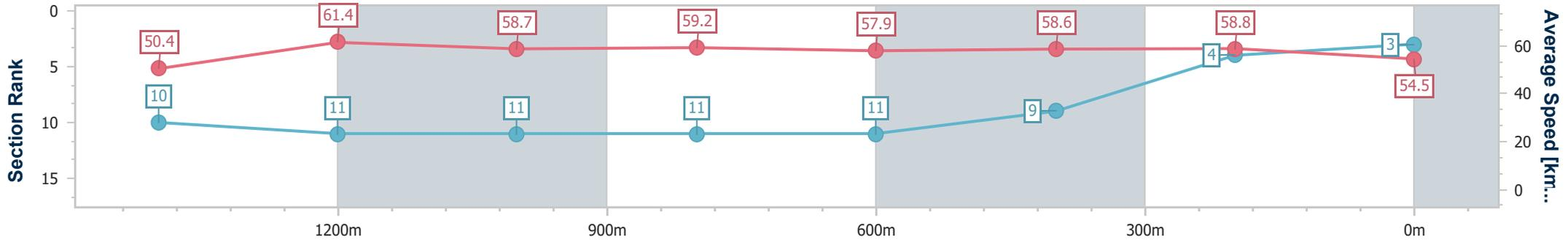
30 November 2024 - 17:48

Track Rating: Heavy 10, Weather: Showers, Rail Position: +4.5m Entire



BRISBANE RACING CLUB

Section	Overall	1400m	1200m	1000m	800m	600m	400m	200m
Section Times	1:43.36 [3] (0:16.42)	1:26.94 [10] (0:11.79)	1:15.15 [11] (0:12.26)	1:02.89 [11] (0:12.26)	0:50.63 [11] (0:12.56)	0:38.07 [11] (0:12.49)	0:25.58 [9] (0:12.38)	0:13.20 [4] (0:13.20)
Average Speed [km/h]	50.4	61.4	58.7	59.2	57.9	58.6	58.8	54.5
Top Speed [km/h]	61.4	62.9	59.8	60.7	59.8	59.8	59.8	58.1
Avg. Dist. to Rail [m]	4.3	0.9	2.0	2.6	2.6	2.9	7.7	11.9
Avg. Stride Freq. [Hz]	2.4	2.3	2.3	2.3	2.3	2.3	2.4	2.3
Avg. Stride Length [m]	6.2	7.3	7.0	7.2	7.0	7.0	6.9	6.6



- [] Ranking at each section and finish
- .-.- No data available at this section
- NA No data available



Horse/Jockey Name	Beau Dazzler
Final Rank	4
Fastest Section Time (Section)	0:11.94 (1400m)
Top Speed [km/h] (Section)	63.6 (Overall)
Race State	Finished



Doomben QLD Professional

Race 10: LADBROKES CITY TO SURF QTIS 3YO - 1630m

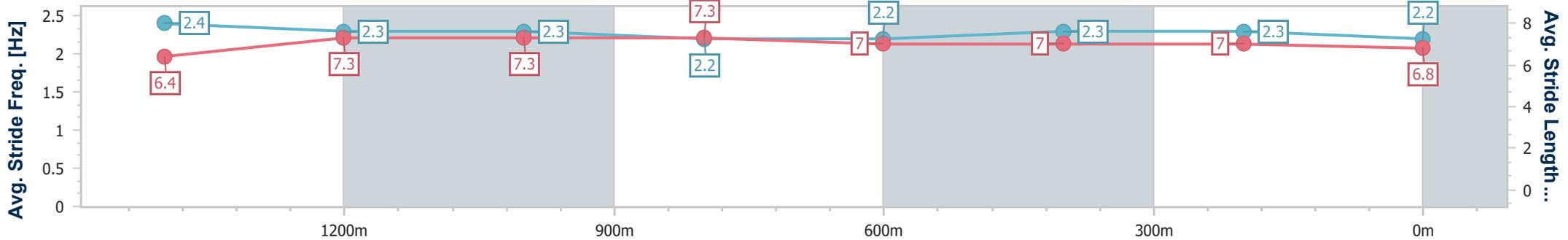
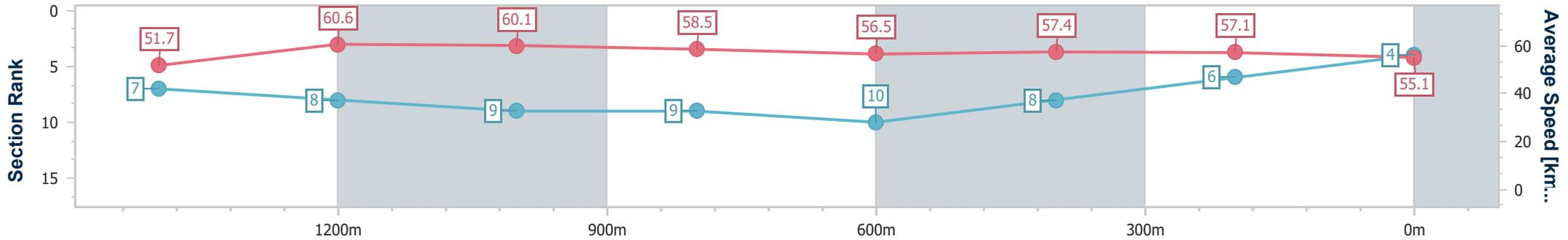
30 November 2024 - 17:48

Track Rating: Heavy 10, Weather: Showers, Rail Position: +4.5m Entire



BRISBANE RACING CLUB

Section	Overall	1400m	1200m	1000m	800m	600m	400m	200m
Section Times	1:43.41 [4] (0:16.02)	1:27.39 [7] (0:11.94)	1:15.45 [8] (0:11.99)	1:03.46 [9] (0:12.39)	0:51.07 [9] (0:12.86)	0:38.21 [10] (0:12.58)	0:25.63 [8] (0:12.55)	0:13.08 [6] (0:13.08)
Average Speed [km/h]	51.7	60.6	60.1	58.5	56.5	57.4	57.1	55.1
Top Speed [km/h]	63.6	61.8	61.3	59.9	57.7	58.5	58.3	57.2
Avg. Dist. to Rail [m]	0.9	0.8	2.7	2.4	2.2	1.0	0.8	0.9
Avg. Stride Freq. [Hz]	2.4	2.3	2.3	2.2	2.2	2.3	2.3	2.2
Avg. Stride Length [m]	6.4	7.3	7.3	7.3	7.0	7.0	7.0	6.8



- [] Ranking at each section and finish
- .-.- No data available at this section
- NA No data available



Horse/Jockey Name	Wowzino
Final Rank	5
Fastest Section Time (Section)	0:11.78 (1400m)
Top Speed [km/h] (Section)	63.1 (Overall)
Race State	Finished



Doomben QLD Professional

Race 10: LADBROKES CITY TO SURF QTIS 3YO - 1630m

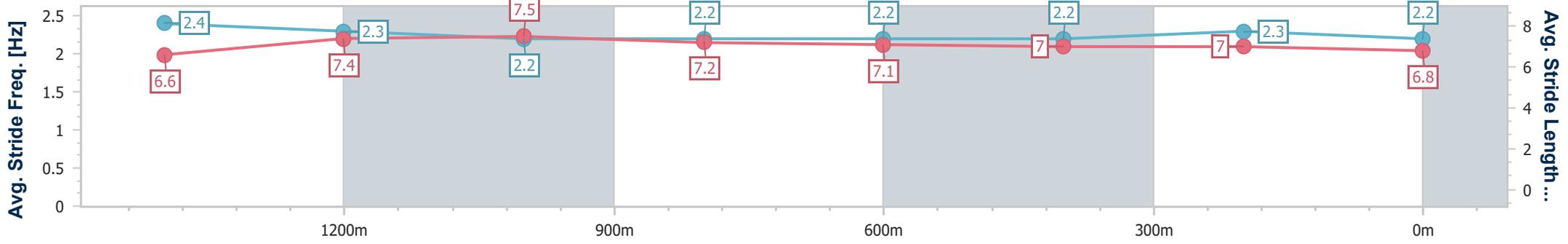
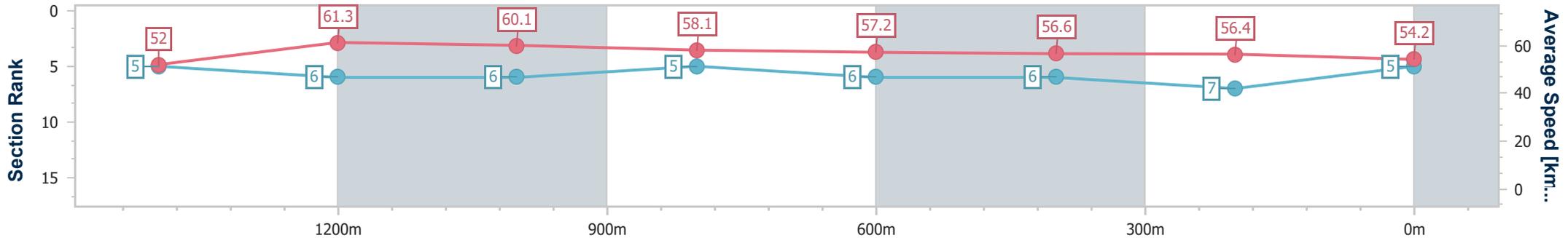
30 November 2024 - 17:48

Track Rating: Heavy 10, Weather: Showers, Rail Position: +4.5m Entire



BRISBANE RACING CLUB

Section	Overall	1400m	1200m	1000m	800m	600m	400m	200m
Section Times	1:43.65 [5] (0:15.89)	1:27.76 [5] (0:11.78)	1:15.98 [6] (0:11.99)	1:03.99 [6] (0:12.45)	0:51.54 [5] (0:12.69)	0:38.85 [6] (0:12.81)	0:26.04 [6] (0:12.73)	0:13.31 [7] (0:13.31)
Average Speed [km/h]	52.0	61.3	60.1	58.1	57.2	56.6	56.4	54.2
Top Speed [km/h]	63.1	62.9	61.1	60.2	58.3	57.4	57.3	57.3
Avg. Dist. to Rail [m]	0.5	0.6	1.9	1.8	1.7	1.1	0.9	3.0
Avg. Stride Freq. [Hz]	2.4	2.3	2.2	2.2	2.2	2.2	2.3	2.2
Avg. Stride Length [m]	6.6	7.4	7.5	7.2	7.1	7.0	7.0	6.8



- [] Ranking at each section and finish
- .-.- No data available at this section
- NA No data available



Horse/Jockey Name	Italian Riviera
Final Rank	6
Fastest Section Time (Section)	0:11.80 (1400m)
Top Speed [km/h] (Section)	63.5 (Overall)
Race State	Finished



Doomben QLD Professional

Race 10: LADBROKES CITY TO SURF QTIS 3YO - 1630m

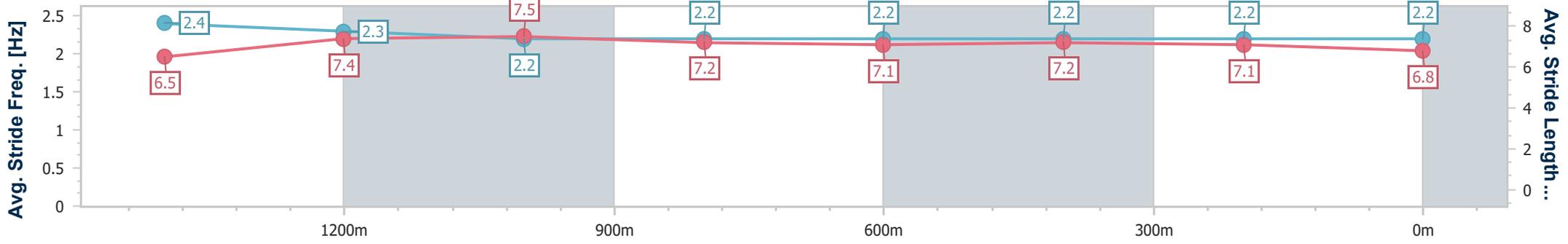
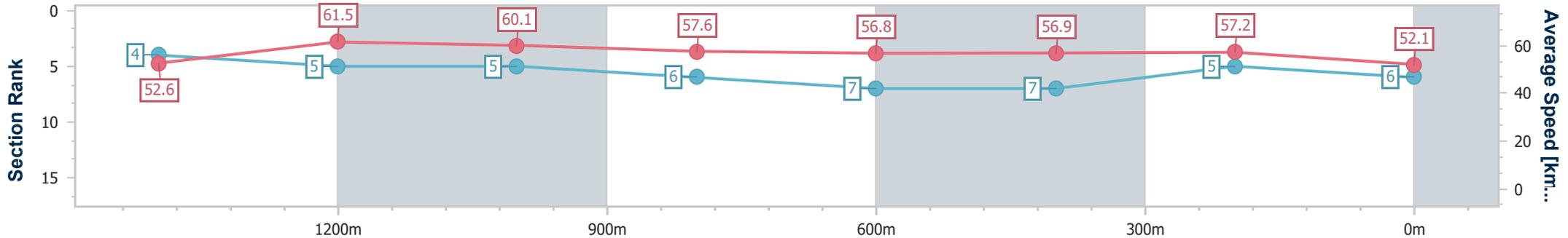
30 November 2024 - 17:48

Track Rating: Heavy 10, Weather: Showers, Rail Position: +4.5m Entire



BRISBANE RACING CLUB

Section	Overall	1400m	1200m	1000m	800m	600m	400m	200m
Section Times	1:44.06 [6] (0:15.80)	1:28.26 [4] (0:11.80)	1:16.46 [5] (0:12.00)	1:04.46 [5] (0:12.56)	0:51.90 [6] (0:12.73)	0:39.17 [7] (0:12.79)	0:26.38 [7] (0:12.61)	0:13.77 [5] (0:13.77)
Average Speed [km/h]	52.6	61.5	60.1	57.6	56.8	56.9	57.2	52.1
Top Speed [km/h]	63.5	62.7	60.6	58.9	58.1	57.4	58.3	55.6
Avg. Dist. to Rail [m]	3.9	1.7	2.6	3.0	1.0	1.0	2.8	6.2
Avg. Stride Freq. [Hz]	2.4	2.3	2.2	2.2	2.2	2.2	2.2	2.2
Avg. Stride Length [m]	6.5	7.4	7.5	7.2	7.1	7.2	7.1	6.8



- [] Ranking at each section and finish
- .-.- No data available at this section
- NA No data available



Horse/Jockey Name	Propose
Final Rank	7
Fastest Section Time (Section)	0:11.78 (1200m)
Top Speed [km/h] (Section)	63.4 (1400m)
Race State	Finished



Doomben QLD Professional

Race 10: LADBROKES CITY TO SURF QTIS 3YO - 1630m

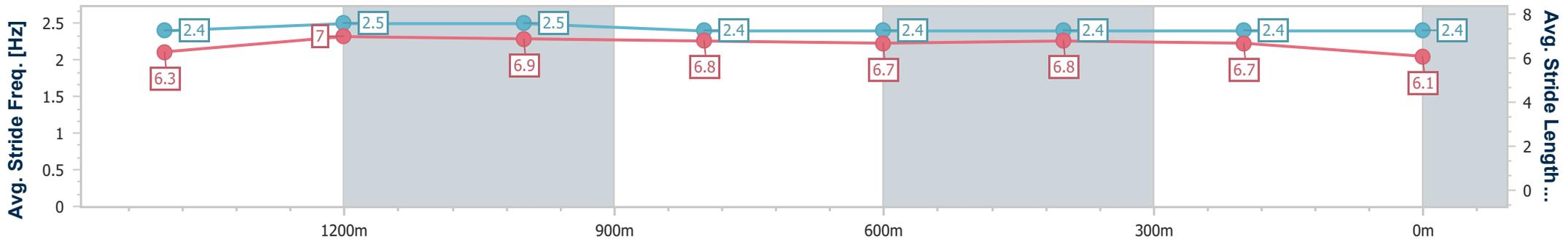
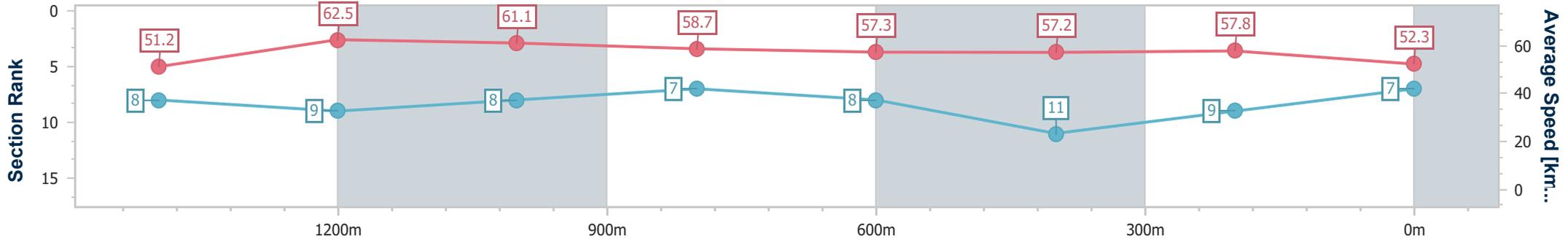
30 November 2024 - 17:48

Track Rating: Heavy 10, Weather: Showers, Rail Position: +4.5m Entire



BRISBANE RACING CLUB

Section	Overall	1400m	1200m	1000m	800m	600m	400m	200m
Section Times	1:44.20 [7] (0:16.18)	1:28.02 [8] (0:11.80)	1:16.22 [9] (0:11.78)	1:04.44 [8] (0:12.42)	0:52.02 [7] (0:12.90)	0:39.12 [8] (0:12.86)	0:26.26 [11] (0:12.53)	0:13.73 [9] (0:13.73)
Average Speed [km/h]	51.2	62.5	61.1	58.7	57.3	57.2	57.8	52.3
Top Speed [km/h]	60.9	63.4	61.9	60.2	59.4	59.4	59.3	56.2
Avg. Dist. to Rail [m]	2.2	3.3	5.7	4.7	5.2	3.4	4.3	9.1
Avg. Stride Freq. [Hz]	2.4	2.5	2.5	2.4	2.4	2.4	2.4	2.4
Avg. Stride Length [m]	6.3	7.0	6.9	6.8	6.7	6.8	6.7	6.1



- [] Ranking at each section and finish
- .-.- No data available at this section
- NA No data available



Horse/Jockey Name	Noble Decree
Final Rank	8
Fastest Section Time (Section)	0:11.64 (1400m)
Top Speed [km/h] (Section)	64.5 (Overall)
Race State	Finished



Doomben QLD Professional

Race 10: LADBROKES CITY TO SURF QTIS 3YO - 1630m

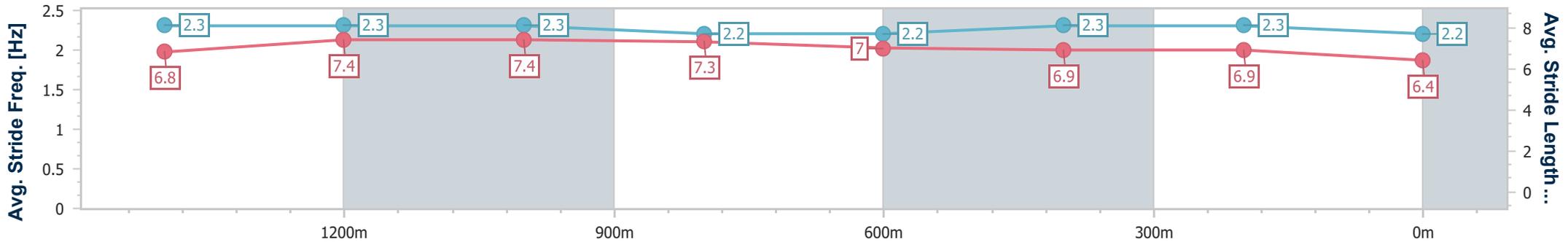
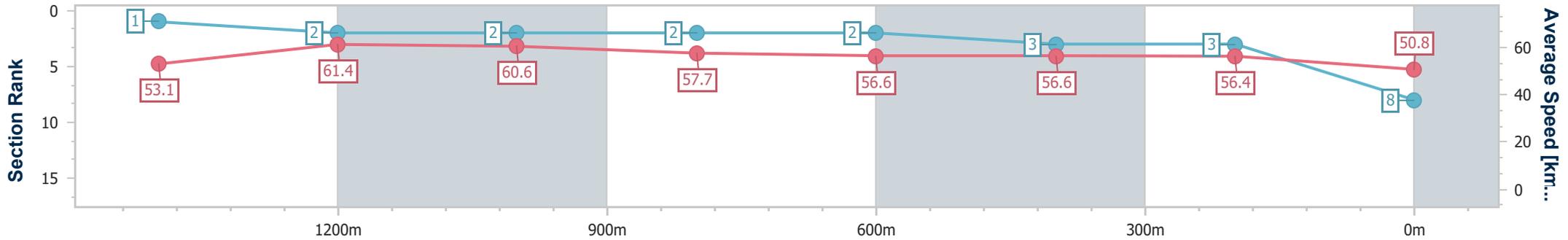
30 November 2024 - 17:48

Track Rating: Heavy 10, Weather: Showers, Rail Position: +4.5m Entire



BRISBANE RACING CLUB

Section	Overall	1400m	1200m	1000m	800m	600m	400m	200m
Section Times	1:44.25 [8] (0:15.57)	1:28.68 [1] (0:11.64)	1:17.04 [2] (0:11.89)	1:05.15 [2] (0:12.54)	0:52.61 [2] (0:12.82)	0:39.79 [2] (0:12.83)	0:26.96 [3] (0:12.80)	0:14.16 [3] (0:14.16)
Average Speed [km/h]	53.1	61.4	60.6	57.7	56.6	56.6	56.4	50.8
Top Speed [km/h]	64.5	64.4	61.4	59.4	57.3	57.3	57.7	54.5
Avg. Dist. to Rail [m]	2.0	0.9	0.3	1.6	1.3	1.4	3.8	7.9
Avg. Stride Freq. [Hz]	2.3	2.3	2.3	2.2	2.2	2.3	2.3	2.2
Avg. Stride Length [m]	6.8	7.4	7.4	7.3	7.0	6.9	6.9	6.4



- [] Ranking at each section and finish
- .-.-.- No data available at this section
- NA No data available



Horse/Jockey Name	Can't Recall One
Final Rank	9
Fastest Section Time (Section)	0:11.44 (1400m)
Top Speed [km/h] (Section)	64.8 (1400m)
Race State	Finished



Doomben QLD Professional

Race 10: LADBROKES CITY TO SURF QTIS 3YO - 1630m

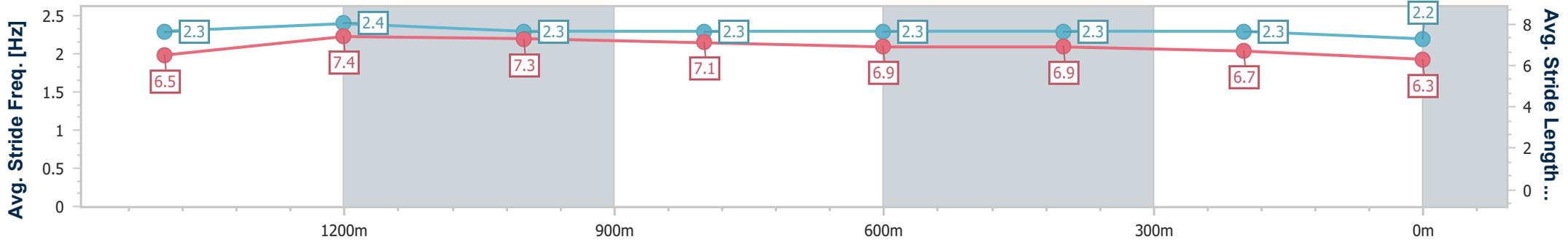
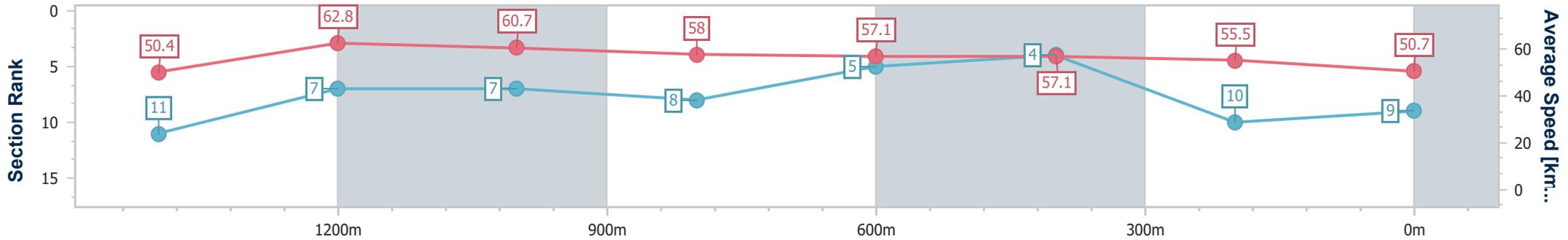
30 November 2024 - 17:48

Track Rating: Heavy 10, Weather: Showers, Rail Position: +4.5m Entire



BRISBANE RACING CLUB

Section	Overall	1400m	1200m	1000m	800m	600m	400m	200m
Section Times	1:44.70 [9] (0:16.48)	1:28.22 [11] (0:11.44)	1:16.78 [7] (0:11.82)	1:04.96 [7] (0:12.46)	0:52.50 [8] (0:12.59)	0:39.91 [5] (0:12.69)	0:27.22 [4] (0:13.01)	0:14.21 [10] (0:14.21)
Average Speed [km/h]	50.4	62.8	60.7	58.0	57.1	57.1	55.5	50.7
Top Speed [km/h]	62.4	64.8	61.3	60.4	61.1	60.9	56.7	54.4
Avg. Dist. to Rail [m]	6.0	0.4	1.0	0.9	0.2	0.9	2.2	4.8
Avg. Stride Freq. [Hz]	2.3	2.4	2.3	2.3	2.3	2.3	2.3	2.2
Avg. Stride Length [m]	6.5	7.4	7.3	7.1	6.9	6.9	6.7	6.3



- [] Ranking at each section and finish
- .-.- No data available at this section
- NA No data available



Horse/Jockey Name	Chaparral Chase
Final Rank	10
Fastest Section Time (Section)	0:11.86 (1400m)
Top Speed [km/h] (Section)	63.3 (Overall)
Race State	Finished



Doomben QLD Professional

Race 10: LADBROKES CITY TO SURF QTIS 3YO - 1630m

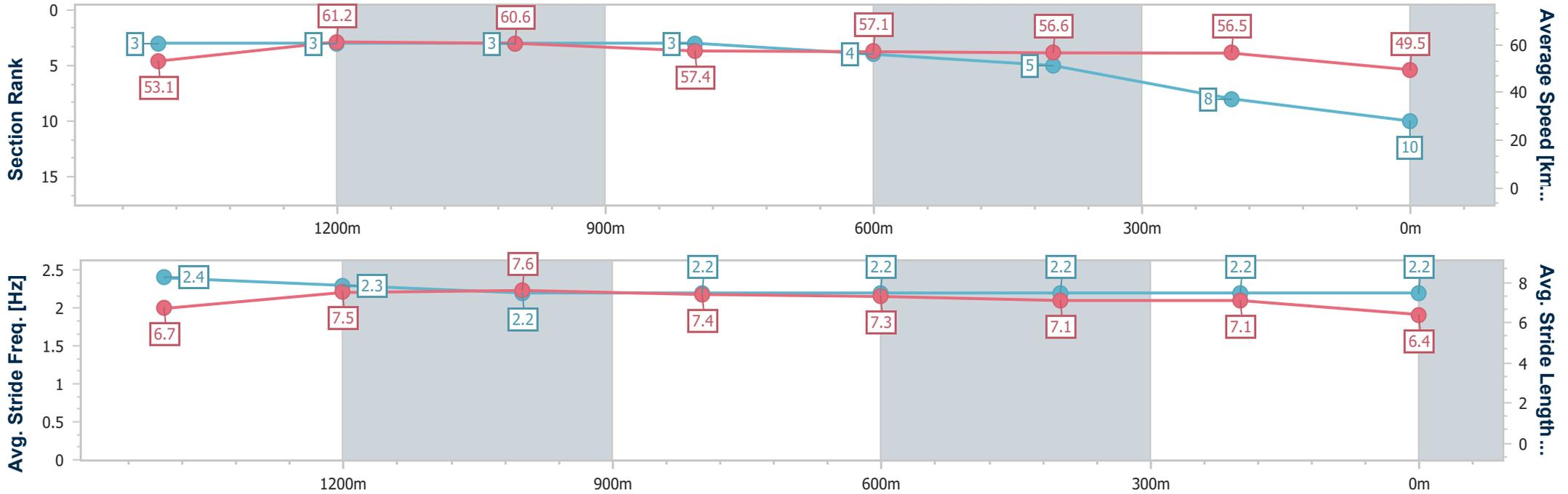
30 November 2024 - 17:48

Track Rating: Heavy 10, Weather: Showers, Rail Position: +4.5m Entire



BRISBANE RACING CLUB

Section	Overall	1400m	1200m	1000m	800m	600m	400m	200m
Section Times	1:44.96 [10] (0:15.59)	1:29.37 [3] (0:11.86)	1:17.51 [3] (0:11.90)	1:05.61 [3] (0:12.58)	0:53.03 [3] (0:12.77)	0:40.26 [4] (0:12.88)	0:27.38 [5] (0:12.83)	0:14.55 [8] (0:14.55)
Average Speed [km/h]	53.1	61.2	60.6	57.4	57.1	56.6	56.5	49.5
Top Speed [km/h]	63.3	62.8	61.4	59.8	57.6	57.9	57.5	54.2
Avg. Dist. to Rail [m]	3.3	1.6	2.1	2.0	1.9	2.7	5.4	11.0
Avg. Stride Freq. [Hz]	2.4	2.3	2.2	2.2	2.2	2.2	2.2	2.2
Avg. Stride Length [m]	6.7	7.5	7.6	7.4	7.3	7.1	7.1	6.4



- [] Ranking at each section and finish
- .-.- No data available at this section
- NA No data available



Horse/Jockey Name	Blantons Run
Final Rank	11
Fastest Section Time (Section)	0:11.86 (1400m)
Top Speed [km/h] (Section)	62.1 (1400m)
Race State	Finished



Doomben QLD Professional

Race 10: LADBROKES CITY TO SURF QTIS 3YO - 1630m

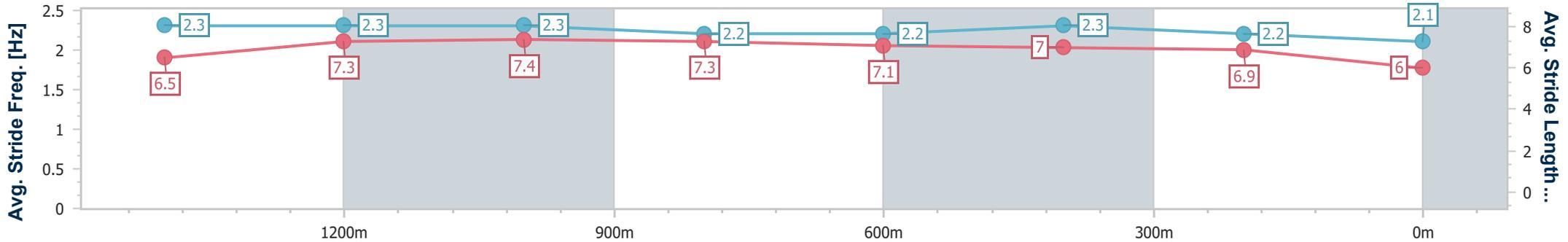
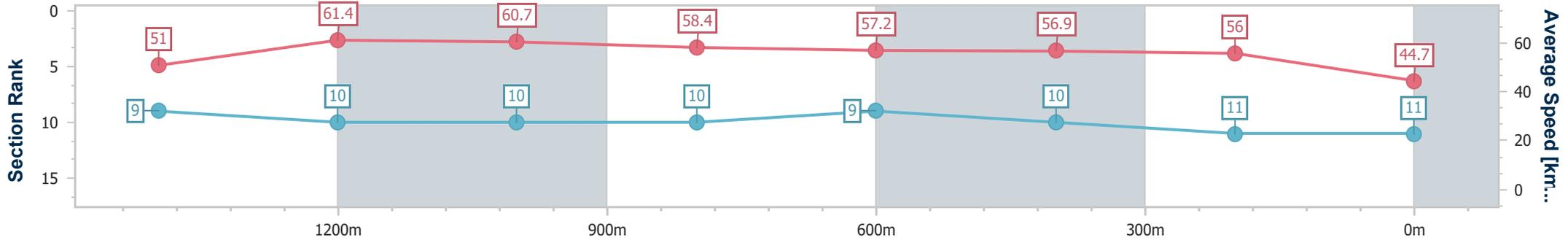
30 November 2024 - 17:48

Track Rating: Heavy 10, Weather: Showers, Rail Position: +4.5m Entire



BRISBANE RACING CLUB

Section	Overall	1400m	1200m	1000m	800m	600m	400m	200m
Section Times	1:46.90 [11] (0:16.31)	1:30.59 [9] (0:11.86)	1:18.73 [10] (0:11.90)	1:06.83 [10] (0:12.35)	0:54.48 [10] (0:12.73)	0:41.75 [9] (0:12.74)	0:29.01 [10] (0:12.84)	0:16.17 [11] (0:16.17)
Average Speed [km/h]	51.0	61.4	60.7	58.4	57.2	56.9	56.0	44.7
Top Speed [km/h]	60.9	62.1	61.4	60.1	59.1	59.0	57.3	53.8
Avg. Dist. to Rail [m]	6.1	1.6	2.2	2.1	2.2	1.3	2.8	7.3
Avg. Stride Freq. [Hz]	2.3	2.3	2.3	2.2	2.2	2.3	2.2	2.1
Avg. Stride Length [m]	6.5	7.3	7.4	7.3	7.1	7.0	6.9	6.0



- [] Ranking at each section and finish
- .-.- No data available at this section
- NA No data available