

Race 1: CARINA LEAGUES CLUB QTIS Three-Year-Old BENCHMARK 65 Handicap - 1400m



01 December 2024 - 12:50

Track Rating: Heavy 10, Weather: Overcast, Rail Position: +5m Entire

Section Field		s				Overall 1:26.12 (0:13.60)	1200m 1:12.52 (0:11.36)	1000m 1:01.16 (0:12.20)	800m 0:48.96 (0:12.57)	600m 0:36.39 (0:12.07)	400m 0:24.32 (0:11.84)	Last 600m 0:36.39	
Rank	TAE	B Horse/Jockey	Barrier	Top Speed [km/h]	Fastest Section								Distance Travelled [m]
1	5	I'M HEROIC	4	65.2	0:11.55	1:26.12 [1]	1:12.44 [2]	1:00.89 [2]	0:48.74 [2]	0:36.21 [2]	0:24.22 [2]	0:36.21	
		Angela Jones		Overall	1200m	(0:13.68)	(0:11.55)	(0:12.15)	(0:12.53)	(0:11.99)	(0:11.74)		
2	6	SHERAQUAY	6	65.3	0:11.59	1:26.70 [2]	1:12.63 [5]	1:00.93 [6]	0:48.64 [6]	0:36.17 [6]	0:24.38 [4]	0:36.17	+1
		Jake Bayliss		Overall	400m	(0:14.07)	(0:11.70)	(0:12.29)	(0:12.47)	(0:11.79)	(0:11.59)		
3	3	DIVINE DIAMONDS	5	66.5	0:11.36	1:26.86 [3]	1:13.26 [1]	1:01.90 [1]	0:49.70 [1]	0:37.13 [1]	0:25.06 [1]	0:37.13	-4
		Tahlia Fenlon		Overall	1200m	(0:13.60)	(0:11.36)	(0:12.20)	(0:12.57)	(0:12.07)	(0:11.94)		
4	2	MISHANI SUSPECT	1	64.0	0:11.59	1:27.07 [4]	1:13.20 [4]	1:01.61 [3]	0:49.44 [3]	0:36.94 [3]	0:24.78 [3]	0:36.94	-3
		Cejay Graham		Overall	1200m	(0:13.87)	(0:11.59)	(0:12.17)	(0:12.50)	(0:12.16)	(0:11.98)		
5	7	MAKING HISTORY	3	65.2	0:11.54	1:28.45 [5]	1:14.35 [6]	1:02.81 [5]	0:50.47 [5]	0:37.94 [5]	0:25.93 [5]	0:37.94	-3
		Justin Stanley		Overall	1200m	(0:14.10)	(0:11.54)	(0:12.34)	(0:12.53)	(0:12.01)	(0:12.38)		
6	4	MISHANI ECLIPSE	2	63.4	0:11.66	1:28.57 [6]	1:14.74 [3]	1:03.08 [4]	0:50.70 [4]	0:38.13 [4]	0:25.93 [6]	0:38.13	-3
		Luke Dempsey		Overall	1200m	(0:13.83)	(0:11.66)	(0:12.38)	(0:12.57)	(0:12.20)	(0:12.28)		

Scratched: Savour The Dream (#1)

Report Created: Sun 1 December 2024 13:06 GMT (Note: Timing is based on position data)

[] Ranking at each section and finish .:-..- No data available at this section

No data available

NA

SCN Saddle cloth number
DNF Did not finish
DNT Did not track





Race 1: CARINA LEAGUES CLUB QTIS Three-Year-Old BENCHMARK 65 Handicap - 1400m



01 December 2024 - 12:50

Track Rating: Heavy 10, Weather: Overcast, Rail Position: +5m Entire

Section	200m	Last 600m
Field Times	0:12.48	0:36.39
	(0:12.48)	

Rank	TAB	Horse/Jockey	Barrier	Top Speed [km/h]	Fastest Section		Margin		Distance Travelled [m]
1	5	I'M HEROIC	4	65.2	0:11.55	0:12.48 [1]	1:26.12	0:36.21	
		Angela Jones		Overall	1200m	(0:12.48)			
2	6	SHERAQUAY	6	65.3	0:11.59	0:12.79 [3]	3.3L	0:36.17	+1
		Jake Bayliss		Overall	400m	(0:12.79)			
3	3	DIVINE DIAMONDS	5	66.5	0:11.36	0:13.12 [2]	4.1L	0:37.13	-4
		Tahlia Fenlon		Overall	1200m	(0:13.12)			
4	2	MISHANI SUSPECT	1	64.0	0:11.59	0:12.80 [4]	5.1L	0:36.94	-3
		Cejay Graham		Overall	1200m	(0:12.80)			
5	7	MAKING HISTORY	3	65.2	0:11.54	0:13.55 [5]	13.1L	0:37.94	-3
		Justin Stanley		Overall	1200m	(0:13.55)			
6	4	MISHANI ECLIPSE	2	63.4	0:11.66	0:13.65 [6]	13.6L	0:38.13	-3
		Luke Dempsey		Overall	1200m	(0:13.65)			

Scratched: Savour The Dream (#1)







Horse/Jockey Name I'm Heroic Final Rank 1 Fastest Section Time (Section) 0:11.55 (1200m) Top Speed [km/h] (Section) 65.2 (Overall) Race State Finished



Sunshine Coast QLD Professional

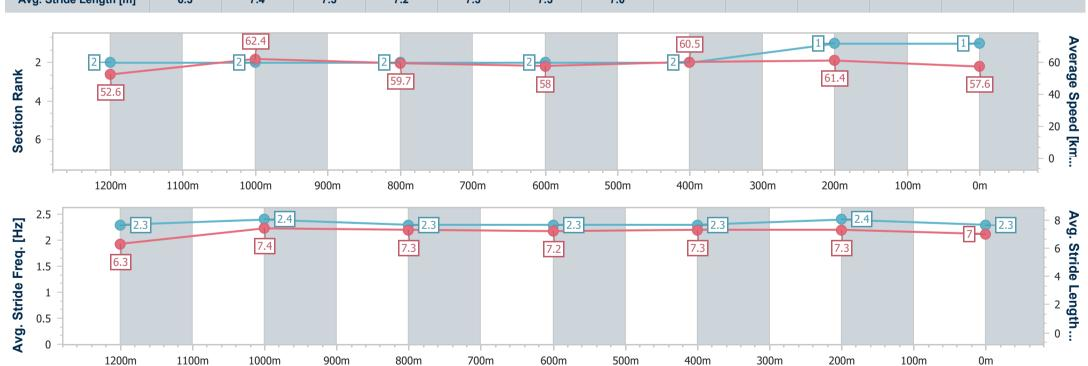
Race 1: CARINA LEAGUES CLUB QTIS Three-Year-Old BENCHMARK 65 Handicap - 1400m



01 December 2024 - 12:50

Track Rating: Heavy 10, Weather: Overcast, Rail Position: +5m Entire

Section	Overall	1200m	1000m	800m	600m	400m	200m
Section Times	1:26.12 [1] (0:13.68)	1:12.44 [2] (0:11.55)	1:00.89 [2] (0:12.15)	0:48.74 [2] (0:12.53)	0:36.21 [2] (0:11.99)	0:24.22 [2] (0:11.74)	0:12.48 [1] (0:12.48)
Average Speed [km/h]	52.6	62.4	59.7	58.0	60.5	61.4	57.6
Top Speed [km/h]	65.2	64.6	61.6	59.4	61.3	62.2	58.9
Avg. Dist. to Rail [m]	6.6	4.0	3.2	2.2	1.4	4.2	5.3
Avg. Stride Freq. [Hz]	2.3	2.4	2.3	2.3	2.3	2.4	2.3
Avg. Stride Length [m]	6.3	7.4	7.3	7.2	7.3	7.3	7.0



Report Created: Sun 1 December 2024 13:06 GMT+10

[] Ranking at each section and finish

-:--- No data available at this section

NA No data available





Horse/Jockey Name Final Rank 2 Fastest Section Time (Section) Top Speed [km/h] (Section) Race State Sheraquay 0:11.59 (400m) 65.3 (Overall) Finished



Sunshine Coast QLD Professional

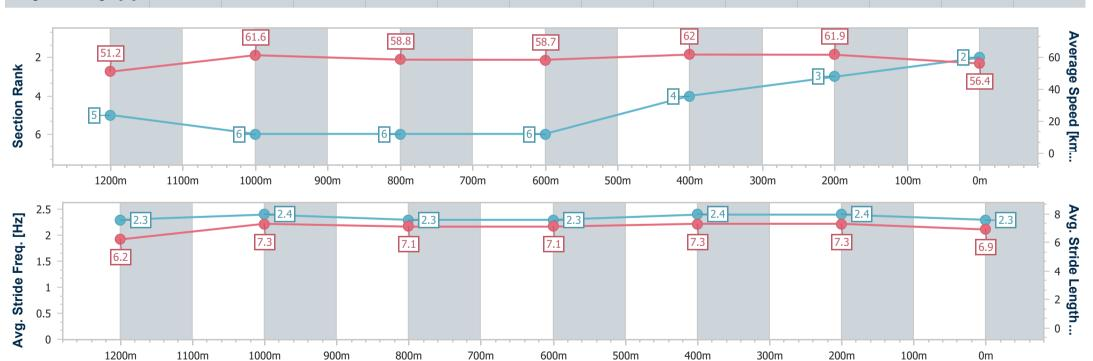
Race 1: CARINA LEAGUES CLUB QTIS Three-Year-Old BENCHMARK 65 Handicap - 1400m



01 December 2024 - 12:50

Track Rating: Heavy 10, Weather: Overcast, Rail Position: +5m Entire

Section	Overall	1200m	1000m	800m	600m	400m	200m
Section Times	1:26.70 [2] (0:14.07)	1:12.63 [5] (0:11.70)	1:00.93 [6] (0:12.29)	0:48.64 [6] (0:12.47)	0:36.17 [6] (0:11.79)	0:24.38 [4] (0:11.59)	0:12.79 [3] (0:12.79)
Average Speed [km/h]	51.2	61.6	58.8	58.7	62.0	61.9	56.4
Top Speed [km/h]	65.3	63.5	59.5	59.6	63.3	63.1	60.3
Avg. Dist. to Rail [m]	6.9	3.7	3.1	2.4	2.5	5.1	6.0
Avg. Stride Freq. [Hz]	2.3	2.4	2.3	2.3	2.4	2.4	2.3
Avg. Stride Length [m]	6.2	7.3	7.1	7.1	7.3	7.3	6.9



Report Created: Sun 1 December 2024 13:06 GMT+10

[] Ranking at each section and finish

-:--- No data available at this section

NA No data available



Page 4/8



Horse/Jockey Name	Divine Diamonds
Final Rank	3
Fastest Section Time (Section)	0:11.36 (1200m)
Top Speed [km/h] (Section)	66.5 (Overall)
Race State	Finished



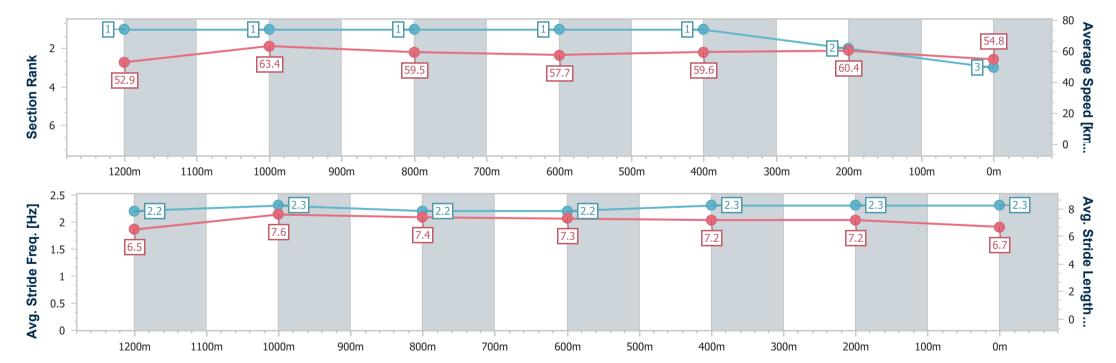
Race 1: CARINA LEAGUES CLUB QTIS Three-Year-Old BENCHMARK 65 Handicap - 1400m



01 December 2024 - 12:50

Track Rating: Heavy 10, Weather: Overcast, Rail Position: +5m Entire

Section	Overall	1200m	1000m	800m	600m	400m	200m
Section Times	1:26.86 [3] (0:13.60)	1:13.26 [1] (0:11.36)	1:01.90 [1] (0:12.20)	0:49.70 [1] (0:12.57)	0:37.13 [1] (0:12.07)	0:25.06 [1] (0:11.94)	0:13.12 [2] (0:13.12)
Average Speed [km/h]	52.9	63.4	59.5	57.7	59.6	60.4	54.8
Top Speed [km/h]	66.5	66.1	60.6	58.8	60.1	61.0	58.9
Avg. Dist. to Rail [m]	8.0	3.6	2.0	1.3	0.3	1.8	1.8
Avg. Stride Freq. [Hz]	2.2	2.3	2.2	2.2	2.3	2.3	2.3
Avg. Stride Length [m]	6.5	7.6	7.4	7.3	7.2	7.2	6.7



Report Created: Sun 1 December 2024 13:06 GMT+10

[] Ranking at each section and finish

-:--- No data available at this section

NA No data available



Page 5/8



Horse/Jockey Name	Mishani Suspect
Final Rank	4
Fastest Section Time (Section)	0:11.59 (1200m)
Top Speed [km/h] (Section)	64.0 (Overall)
Race State	Finished



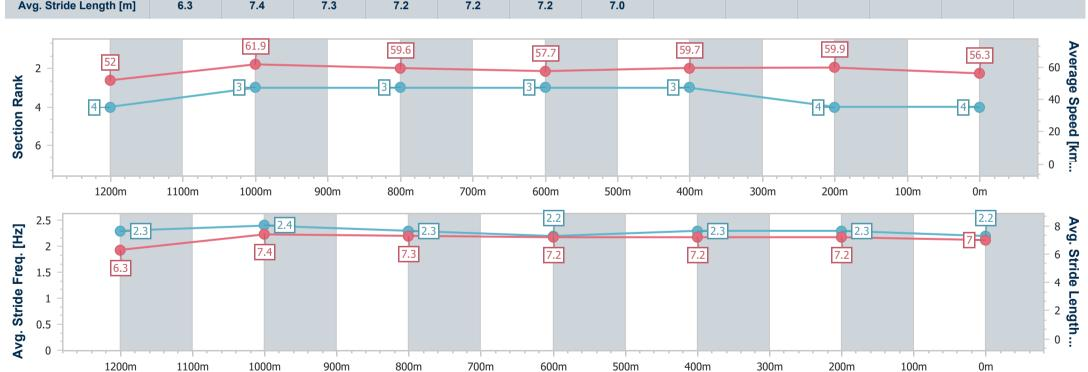
Race 1: CARINA LEAGUES CLUB QTIS Three-Year-Old BENCHMARK 65 Handicap - 1400m



01 December 2024 - 12:50

Track Rating: Heavy 10, Weather: Overcast, Rail Position: +5m Entire

Section	Overall	1200m	1000m	800m	600m	400m	200m
Section Times	1:27.07 [4] (0:13.87)	1:13.20 [4] (0:11.59)	1:01.61 [3] (0:12.17)	0:49.44 [3] (0:12.50)	0:36.94 [3] (0:12.16)	0:24.78 [3] (0:11.98)	0:12.80 [4] (0:12.80)
Average Speed [km/h]	52.0	61.9	59.6	57.7	59.7	59.9	56.3
Top Speed [km/h]	64.0	63.6	60.7	58.3	60.5	60.8	59.7
Avg. Dist. to Rail [m]	3.7	2.1	1.8	0.5	1.4	3.9	4.3
Avg. Stride Freq. [Hz]	2.3	2.4	2.3	2.2	2.3	2.3	2.2
Avg. Stride Length [m]	6.3	7.4	7.3	7.2	7.2	7.2	7.0



Report Created: Sun 1 December 2024 13:06 GMT+10

[] Ranking at each section and finish

-:--- No data available at this section

NA No data available



Page 6/8



Horse/Jockey Name	Making History
Final Rank	5
Fastest Section Time (Section)	0:11.54 (1200m)
Top Speed [km/h] (Section)	65.2 (Overall)
Race State	Finished



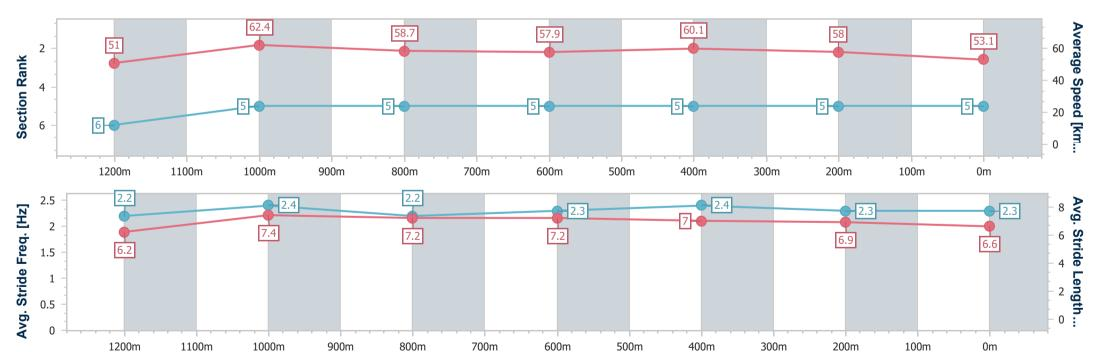
Race 1: CARINA LEAGUES CLUB QTIS Three-Year-Old BENCHMARK 65 Handicap - 1400m



01 December 2024 - 12:50

Track Rating: Heavy 10, Weather: Overcast, Rail Position: +5m Entire

Section	Overall	1200m	1000m	800m	600m	400m	200m
Section Times	1:28.45 [5] (0:14.10)	1:14.35 [6] (0:11.54)	1:02.81 [5] (0:12.34)	0:50.47 [5] (0:12.53)	0:37.94 [5] (0:12.01)	0:25.93 [5] (0:12.38)	0:13.55 [5] (0:13.55)
Average Speed [km/h]	51.0	62.4	58.7	57.9	60.1	58.0	53.1
Top Speed [km/h]	65.2	65.1	59.9	59.2	60.6	59.5	56.9
Avg. Dist. to Rail [m]	4.0	2.4	2.1	1.2	0.5	3.2	4.0
Avg. Stride Freq. [Hz]	2.2	2.4	2.2	2.3	2.4	2.3	2.3
Avg. Stride Length [m]	6.2	7.4	7.2	7.2	7.0	6.9	6.6



Report Created: Sun 1 December 2024 13:06 GMT+10

[] Ranking at each section and finish

-:--- No data available at this section

NA No data available



Page 7/8



Horse/Jockey Name	Mishani Eclipse
Final Rank	6
Fastest Section Time (Section)	0:11.66 (1200m)
Top Speed [km/h] (Section)	63.4 (Overall)
Race State	Finished



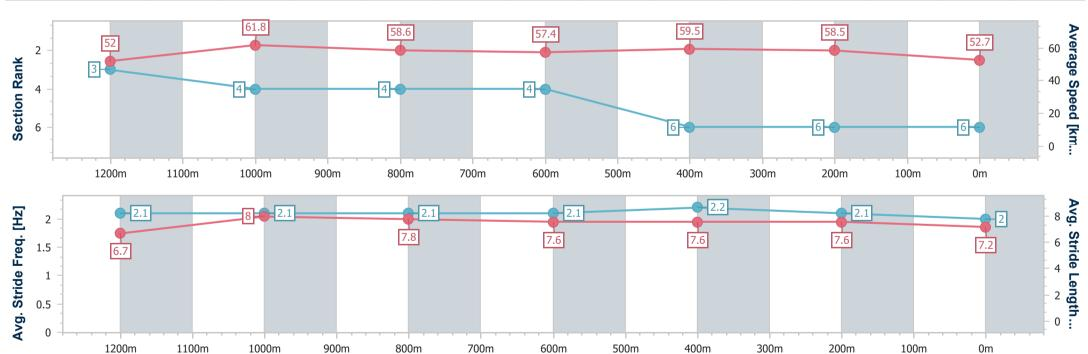
Race 1: CARINA LEAGUES CLUB QTIS Three-Year-Old BENCHMARK 65 Handicap - 1400m



01 December 2024 - 12:50

Track Rating: Heavy 10, Weather: Overcast, Rail Position: +5m Entire

Section	Overall	1200m	1000m	800m	600m	400m	200m
Section Times	1:28.57 [6] (0:13.83)	1:14.74 [3] (0:11.66)	1:03.08 [4] (0:12.38)	0:50.70 [4] (0:12.57)	0:38.13 [4] (0:12.20)	0:25.93 [6] (0:12.28)	0:13.65 [6] (0:13.65)
Average Speed [km/h]	52.0	61.8	58.6	57.4	59.5	58.5	52.7
Top Speed [km/h]	63.4	63.0	60.0	58.5	60.0	60.1	56.3
Avg. Dist. to Rail [m]	5.1	3.3	3.1	1.0	0.8	5.1	5.7
Avg. Stride Freq. [Hz]	2.1	2.1	2.1	2.1	2.2	2.1	2.0
Avg. Stride Length [m]	6.7	8.0	7.8	7.6	7.6	7.6	7.2



Report Created: Sun 1 December 2024 13:06 GMT+10

[] Ranking at each section and finish

-:--- No data available at this section

NA No data available

