

Toowoomba QLD Professional Race 2: TONY'S COMMUNITY KITCHEN BENCHMARK 60 Handicap -1200m 07 December 2024 - 17:54



Track Rating: Good 4, Weather: Fine, Rail Position: +2m Entire

Section Field		;				Overall 1:11.52 (0:13.60)	1000m 0:57.92 (0:11.01)	800m 0:46.91 (0:11.28)	600m 0:35.63 (0:11.80)	400m 0:23.83 (0:11.74)	200m 0:12.09 (0:12.09)		Last 600m 0:35.63	
Rank	TAE	Horse/Jockey	Barrier	Top Speed [km/h]	Fastest Section							Margin		Distance Travelled [m]
1	11	BOARD MEMBER	3	66.2	0:11.01	1:11.52 [1]	0:57.92 [1]	0:46.91 [1]	0:35.63 [1]	0:23.83 [1]	0:12.09 [1]	1:11.52	0:35.63	
		Simon Miller		1000m	1000m	(0:13.60)	(0:11.01)	(0:11.28)	(0:11.80)	(0:11.74)	(0:12.09)			
2	7	HARRY THE HORSE	1	66.1	0:11.19	1:11.95 [2]	0:58.07 [4]	0:46.79 [5]	0:35.60 [5]	0:23.86 [4]	0:12.06 [3]	2.5L	0:35.60	+2
		Karl Zechner		Overall	800m	(0:13.88)	(0:11.28)	(0:11.19)	(0:11.74)	(0:11.80)	(0:12.06)			
3	8	NEW YORK GAL	8	66.2	0:11.12	1:12.06 [3]	0:58.21 [3]	0:46.87 [6]	0:35.75 [4]	0:23.95 [5]	0:12.07 [4]	3L	0:35.75	+5
		Liv O'Donnell		800m	800m	(0:13.85)	(0:11.34)	(0:11.12)	(0:11.80)	(0:11.88)	(0:12.07)			
4	9	DROP THE PILOT	2	65.5	0:11.33	1:12.22 [4]	0:58.25 [8]	0:46.81 [9]	0:35.48 [8]	0:23.77 [7]	0:11.91 [7]	3.8L	0:35.48	+3
		Montanna Savva		Overall	800m	(0:13.97)	(0:11.44)	(0:11.33)	(0:11.71)	(0:11.86)	(0:11.91)			
5	3	CRACKER ESSGEE	4	66.0	0:11.12	1:12.34 [5]	0:58.57 [2]	0:47.45 [2]	0:36.25 [2]	0:24.59 [2]	0:12.57 [2]	4.3L	0:36.25	+0
		Michael Murphy		1000m	1000m	(0:13.77)	(0:11.12)	(0:11.20)	(0:11.66)	(0:12.02)	(0:12.57)			
6	10	ELECTRIC ARROW	10	66.6	0:11.19	1:12.39 [6]	0:58.43 [6]	0:47.24 [4]	0:36.02 [6]	0:24.22 [6]	0:12.24 [5]	4.5L	0:36.02	+8
		Chelsea Baker		1000m	1000m	(0:13.96)	(0:11.19)	(0:11.22)	(0:11.80)	(0:11.98)	(0:12.24)			
7	2	GODZILLA	6	65.9	0:11.45	1:12.46 [7]	0:58.45 [9]	0:46.83 [10]	0:35.38 [10]	0:23.87 [9]	0:11.97 [9]	4.8L	0:35.38	+0
		Jake Molloy		Overall	800m	(0:14.01)	(0:11.62)	(0:11.45)	(0:11.51)	(0:11.90)	(0:11.97)			
8	6	VAST KAMA	7	67.0	0:11.26	1:12.81 [8]	0:58.69 [10]	0:47.43 [7]	0:36.07 [7]	0:24.34 [8]	0:12.45 [8]	6.8L	0:36.07	+9
		James Baker		Overall	1000m	(0:14.12)	(0:11.26)	(0:11.36)	(0:11.73)	(0:11.89)	(0:12.45)			
9	12	ALFA LILY	9	67.4	0:10.94	1:12.97 [9]	0:59.01 [5]	0:48.07 [3]	0:36.84 [3]	0:25.06 [3]	0:12.77 [6]	7.6L	0:36.84	+4
		Dylan Bennett		1000m	1000m	(0:13.96)	(0:10.94)	(0:11.23)	(0:11.78)	(0:12.29)	(0:12.77)			
10	4	ANARCHY	5	65.1	0:11.43	1:13.09 [10]	0:59.12 [7]	0:47.69 [8]	0:36.26 [9]	0:24.40 [10]	0:12.43 [10]	8.1L	0:36.26	+5
		Shania Willis		Overall	1000m	(0:13.97)	(0:11.43)	(0:11.43)	(0:11.86)	(0:11.97)	(0:12.43)			

Scratched: Jediah (#13), Adiella (#1), Bull Dimple Rum (#14), Minimal (#5)

Report Created: Sat 7 December 2024 18:16 GMT+ (Note: Timing is based on position data)

- [] Ranking at each section and finish
- -:--- No data available at this section

NA No data available

- SCN Saddle cloth number
- DNF Did not finish

DNT Did not track



Page 1/11

1	

Horse/Jockey Name	Board Member
Final Rank	1
Fastest Section Time (Section)	0:11.01 (1000m)
Top Speed [km/h] (Section)	66.2 (1000m)
Race State	Finished

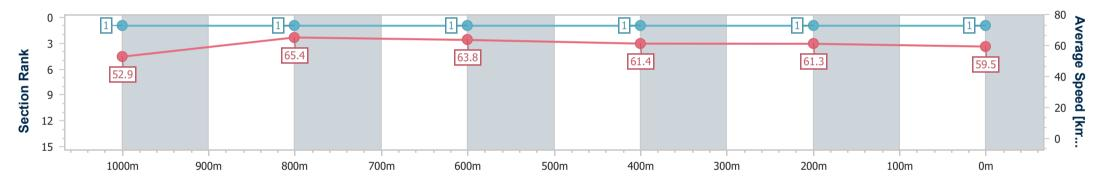


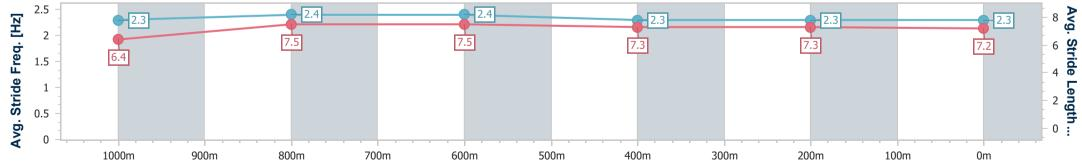


Track Rating: Good 4, Weather: Fine, Rail Position: +2m Entire

Section	Overall	1000m	800m	600m	400m	200m				
Section Times	1:11.52 [1] (0:13.60)	0:57.92 [1] (0:11.01)	0:46.91 [1] (0:11.28)	0:35.63 [1] (0:11.80)	0:23.83 [1] (0:11.74)	0:12.09 [1] (0:12.09)				
Average Speed [km/h]	52.9	65.4	63.8	61.4	61.3	59.5				
Top Speed [km/h]	64.9	66.2	66.1	64.8	62.4	61.1				
Avg. Dist. to Rail [m]	5.5	1.2	1.1	1.4	0.3	1.6				
Avg. Stride Freq. [Hz]	2.3	2.4	2.4	2.3	2.3	2.3				
Avg. Stride Length [m]	6.4	7.5	7.5	7.3	7.3	7.2				

RACING





Report Created: Sat 7 December 2024 18:16 GMT+10

Ranking at each section and finish []

No data available at this section -0----

No data available NA



Page 2/11

Horse/Jockey Name	Harry The Horse
Final Rank	2
Fastest Section Time (Section)	0:11.19 (800m)
Top Speed [km/h] (Section)	66.1 (Overall)
Race State	Finished

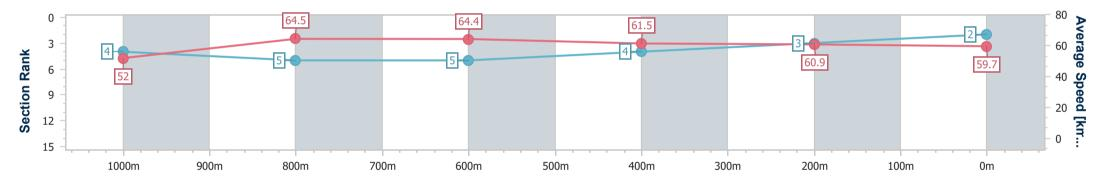
Toowoomba QLD Professional **Race 2: TONY'S COMMUNITY KITCHEN BENCHMARK 60** Handicap - 1200m 07 December 2024 - 17:54

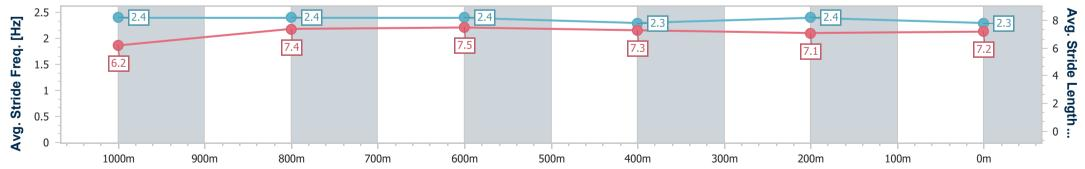


Track Rating: Good 4, Weather: Fine, Rail Position: +2m Entire

Section	Overall	1000m	800m	600m	400m	200m				
Section Times	1:11.95 [2] (0:13.88)	0:58.07 [4] (0:11.28)	0:46.79 [5] (0:11.19)	0:35.60 [5] (0:11.74)	0:23.86 [4] (0:11.80)	0:12.06 [3] (0:12.06)				
Average Speed [km/h]	52.0	64.5	64.4	61.5	60.9	59.7				
Top Speed [km/h]	66.1	65.8	65.1	63.7	62.4	60.5				
Avg. Dist. to Rail [m]	5.2	2.3	1.0	0.2	0.8	1.9				
Avg. Stride Freq. [Hz]	2.4	2.4	2.4	2.3	2.4	2.3				
Avg. Stride Length [m]	6.2	7.4	7.5	7.3	7.1	7.2				

RACING





Report Created: Sat 7 December 2024 18:16 GMT+10

Ranking at each section and finish []

No data available at this section -0----

No data available NA



Page 3/11

Horse/Jockey Name	New York Gal
Final Rank	3
Fastest Section Time (Section)	0:11.12 (800m)
Top Speed [km/h] (Section)	66.2 (800m)
Race State	Finished





Page 4/11

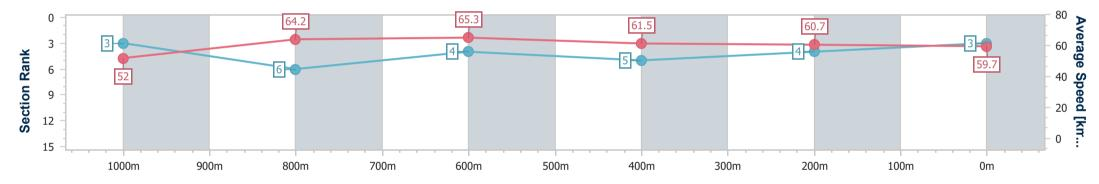
TRIPLESDATA

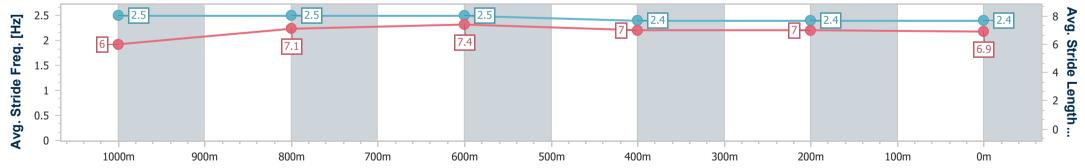
Track Rating: Good 4, Weather: Fine, Rail Position: +2m Entire

data processed by

Section	Overall	1000m	800m	600m	400m	200m				
Section Times	1:12.06 [3] (0:13.85)	0:58.21 [3] (0:11.34)	0:46.87 [6] (0:11.12)	0:35.75 [4] (0:11.80)	0:23.95 [5] (0:11.88)	0:12.07 [4] (0:12.07)				
Average Speed [km/h]	52.0	64.2	65.3	61.5	60.7	59.7				
Top Speed [km/h]	65.8	65.2	66.2	64.2	61.6	60.3				
Avg. Dist. to Rail [m]	9.2	2.6	2.2	1.6	0.9	1.1				
Avg. Stride Freq. [Hz]	2.5	2.5	2.5	2.4	2.4	2.4				
Avg. Stride Length [m]	6.0	7.1	7.4	7.0	7.0	6.9				

RACING





Report Created: Sat 7 December 2024 18:16 GMT+10

Ranking at each section and finish []

No data available at this section $\{a_i^*\}_{i=1,\dots,n-1}$

Horse/Jockey Name	Drop The Pilot
Final Rank	4
Fastest Section Time (Section)	0:11.33 (800m)
Top Speed [km/h] (Section)	65.5 (Overall)
Race State	Finished

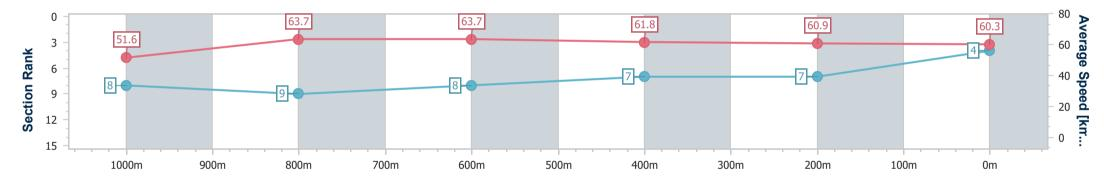


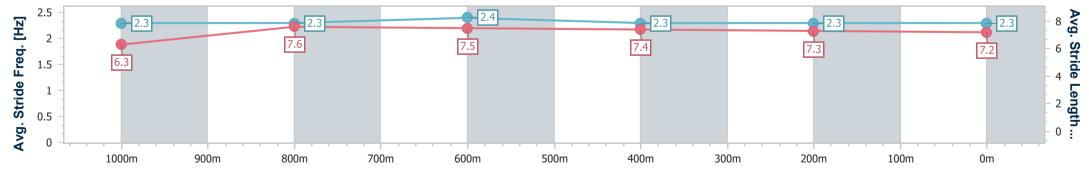


Track Rating: Good 4, Weather: Fine, Rail Position: +2m Entire

Section	Overall	1000m	800m	600m	400m	200m				
Section Times	1:12.22 [4] (0:13.97)	0:58.25 [8] (0:11.44)	0:46.81 [9] (0:11.33)	0:35.48 [8] (0:11.71)	0:23.77 [7] (0:11.86)	0:11.91 [7] (0:11.91)				
Average Speed [km/h]	51.6	63.7	63.7	61.8	60.9	60.3				
Top Speed [km/h]	65.5	65.3	64.6	63.4	61.3	60.6				
Avg. Dist. to Rail [m]	6.4	2.9	1.7	1.0	0.4	1.5				
Avg. Stride Freq. [Hz]	2.3	2.3	2.4	2.3	2.3	2.3				
Avg. Stride Length [m]	6.3	7.6	7.5	7.4	7.3	7.2				

RACING





Report Created: Sat 7 December 2024 18:16 GMT+10

Ranking at each section and finish []

No data available at this section -0----

No data available NA



Page 5/11

1	

Horse/Jockey Name	Cracker Essgee
Final Rank	5
Fastest Section Time (Section)	0:11.12 (1000m)
Top Speed [km/h] (Section)	66.0 (1000m)
Race State	Finished

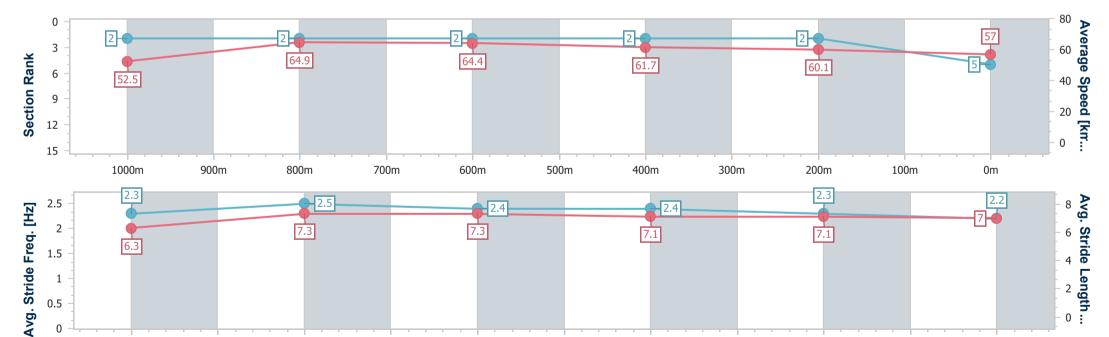
Toowoomba QLD Professional **Race 2: TONY'S COMMUNITY KITCHEN BENCHMARK 60** Handicap - 1200m 07 December 2024 - 17:54



Track Rating: Good 4, Weather: Fine, Rail Position: +2m Entire

Section	Overall	1000m	800m	600m	400m	200m				
Section Times	1:12.34 [5] (0:13.77)	0:58.57 [2] (0:11.12)	0:47.45 [2] (0:11.20)	0:36.25 [2] (0:11.66)	0:24.59 [2] (0:12.02)	0:12.57 [2] (0:12.57)				
Average Speed [km/h]	52.5	64.9	64.4	61.7	60.1	57.0				
Top Speed [km/h]	65.1	66.0	65.7	63.3	61.1	59.6				
Avg. Dist. to Rail [m]	7.3	1.3	0.9	0.5	0.8	1.1				
Avg. Stride Freq. [Hz]	2.3	2.5	2.4	2.4	2.3	2.2				
Avg. Stride Length [m]	6.3	7.3	7.3	7.1	7.1	7.0				

RACING



500m

400m

300m

200m

100m

data processed by

0m

Page 6/11

Report Created: Sat 7 December 2024 18:16 GMT+10

900m

800m

700m

600m

Ranking at each section and finish []

No data available at this section -0----

1000m

No data available NA

0

Horse/Jockey Name	Electric Arrow
Final Rank	6
Fastest Section Time (Section)	0:11.19 (1000m)
Top Speed [km/h] (Section)	66.6 (1000m)
Race State	Finished

Toowoomba QLD Professional **Race 2: TONY'S COMMUNITY KITCHEN BENCHMARK 60** Handicap - 1200m 07 December 2024 - 17:54



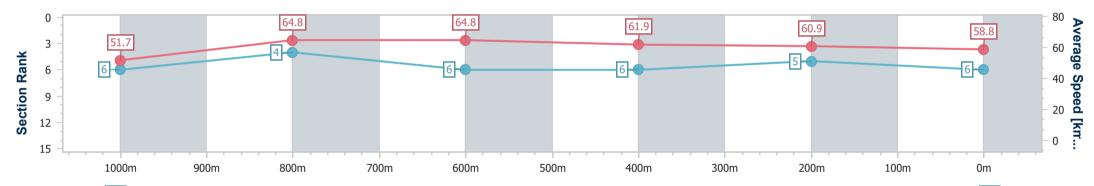
Page 7/11

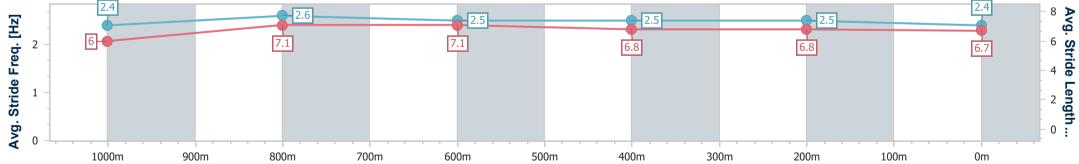
Track Rating: Good 4, Weather: Fine, Rail Position: +2m Entire

data processed by

Section	Overall	1000m	800m	600m	400m	200m				
Section Times	1:12.39 [6] (0:13.96)	0:58.43 [6] (0:11.19)	0:47.24 [4] (0:11.22)	0:36.02 [6] (0:11.80)	0:24.22 [6] (0:11.98)	0:12.24 [5] (0:12.24)				
Average Speed [km/h]	51.7	64.8	64.8	61.9	60.9	58.8				
Top Speed [km/h]	66.5	66.6	65.7	63.7	62.7	60.0				
Avg. Dist. to Rail [m]	11.5	3.2	2.0	2.8	4.3	4.3				
Avg. Stride Freq. [Hz]	2.4	2.6	2.5	2.5	2.5	2.4				
Avg. Stride Length [m]	6.0	7.1	7.1	6.8	6.8	6.7				l

RACING





Report Created: Sat 7 December 2024 18:16 GMT+10

[] Ranking at each section and finish

No data available at this section -0----

Horse/Jockey Name	Godzilla
Final Rank	7
Fastest Section Time (Section)	0:11.45 (800m)
Top Speed [km/h] (Section)	65.9 (Overall)
Race State	Finished

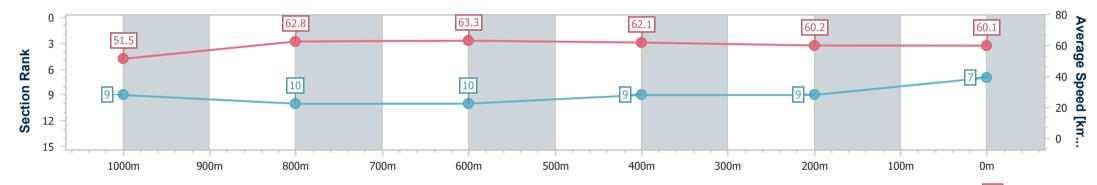


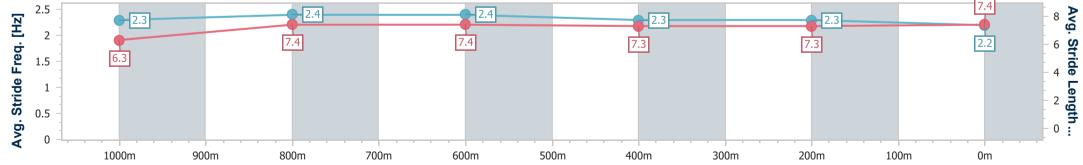


Track Rating: Good 4, Weather: Fine, Rail Position: +2m Entire

Section	Overall	1000m	800m	600m	400m	200m			
Section Times	1:12.46 [7] (0:14.01)	0:58.45 [9] (0:11.62)	0:46.83 [10] (0:11.45)	0:35.38 [10] (0:11.51)	0:23.87 [9] (0:11.90)	0:11.97 [9] (0:11.97)			
Average Speed [km/h]	51.5	62.8	63.3	62.1	60.2	60.1			
Top Speed [km/h]	65.9	64.8	65.4	64.2	60.8	60.5			
Avg. Dist. to Rail [m]	9.5	3.7	1.4	1.1	1.4	1.3			
Avg. Stride Freq. [Hz]	2.3	2.4	2.4	2.3	2.3	2.2			
Avg. Stride Length [m]	6.3	7.4	7.4	7.3	7.3	7.4			

RACING





Report Created: Sat 7 December 2024 18:16 GMT+10

Ranking at each section and finish []

No data available at this section -0----

No data available NA



Page 8/11

Horse/Jockey Name	Vast Kama
Final Rank	8
Fastest Section Time (Section)	0:11.26 (1000m)
Top Speed [km/h] (Section)	67.0 (Overall)
Race State	Finished

Toowoomba QLD Professional **Race 2: TONY'S COMMUNITY KITCHEN BENCHMARK 60** Handicap - 1200m 07 December 2024 - 17:54

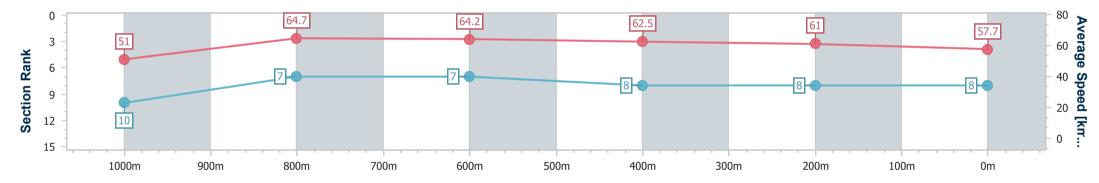


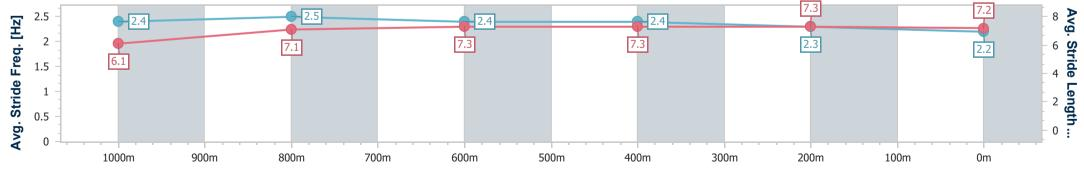
Page 9/11

data processed by

Track Rating: Good 4, Weather: Fine, Rail Position: +2m Entire

Section	Overall	1000m	800m	600m	400m	200m			
Section Times	1:12.81 [8] (0:14.12)	0:58.69 [10] (0:11.26)	0:47.43 [7] (0:11.36)	0:36.07 [7] (0:11.73)	0:24.34 [8] (0:11.89)	0:12.45 [8] (0:12.45)			
Average Speed [km/h]	51.0	64.7	64.2	62.5	61.0	57.7			
Top Speed [km/h]	67.0	67.0	65.5	65.2	62.5	60.2			
Avg. Dist. to Rail [m]	9.4	2.7	4.5	3.2	2.9	4.6			
Avg. Stride Freq. [Hz]	2.4	2.5	2.4	2.4	2.3	2.2			
Avg. Stride Length [m]	6.1	7.1	7.3	7.3	7.3	7.2			





Report Created: Sat 7 December 2024 18:16 GMT+10

Ranking at each section and finish []

No data available at this section -0----

Alfa Lily
9
0:10.94 (1000m)
67.4 (1000m)
Finished

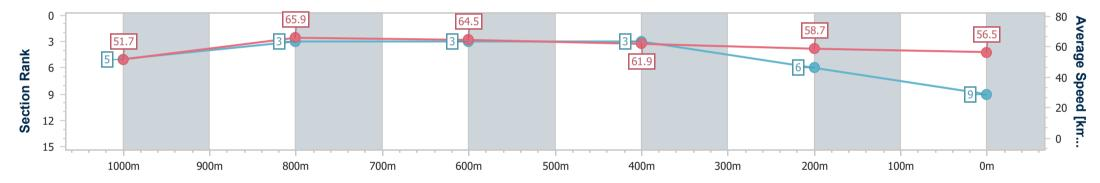


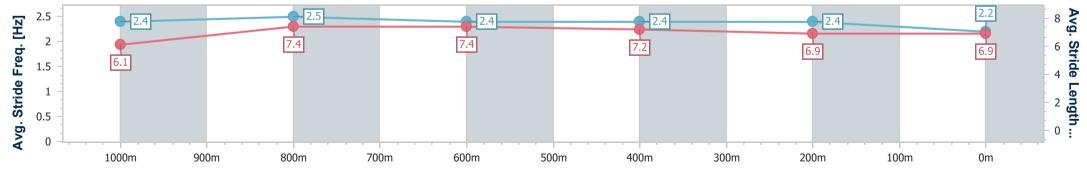


Track Rating: Good 4, Weather: Fine, Rail Position: +2m Entire

Section	Overall	1000m	800m	600m	400m	200m			
Section Times	1:12.97 [9] (0:13.96)	0:59.01 [5] (0:10.94)	0:48.07 [3] (0:11.23)	0:36.84 [3] (0:11.78)	0:25.06 [3] (0:12.29)	0:12.77 [6] (0:12.77)			
Average Speed [km/h]	51.7	65.9	64.5	61.9	58.7	56.5			
Top Speed [km/h]	66.7	67.4	65.8	63.7	60.8	57.8			
Avg. Dist. to Rail [m]	10.8	1.7	1.8	2.0	1.7	1.7			
Avg. Stride Freq. [Hz]	2.4	2.5	2.4	2.4	2.4	2.2			
Avg. Stride Length [m]	6.1	7.4	7.4	7.2	6.9	6.9			

RACING





Report Created: Sat 7 December 2024 18:16 GMT+10

[] Ranking at each section and finish

-:--- No data available at this section

NA No data available



Page 10/11

Horse/Jockey Name	Anarchy
Final Rank	10
Fastest Section Time (Section)	0:11.43 (1000m)
Top Speed [km/h] (Section)	65.1 (Overall)
Race State	Finished





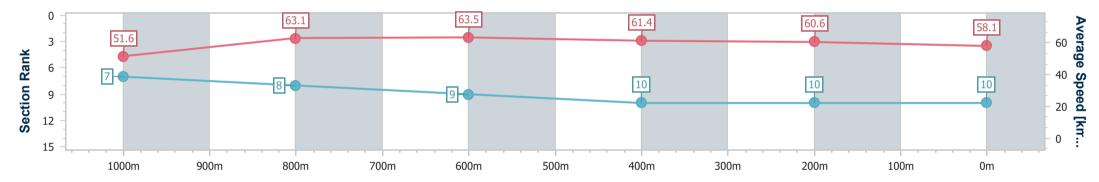
Page 11/11

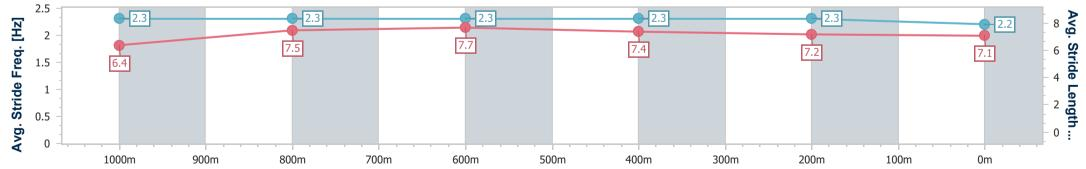
data processed by

Track Rating: Good 4, Weather: Fine, Rail Position: +2m Entire

Section	Overall	1000m	800m	600m	400m	200m				
Section Times	1:13.09 [10] (0:13.97)	0:59.12 [7] (0:11.43)	0:47.69 [8] (0:11.43)	0:36.26 [9] (0:11.86)	0:24.40 [10] (0:11.97)	0:12.43 [10] (0:12.43)				
Average Speed [km/h]	51.6	63.1	63.5	61.4	60.6	58.1				
Top Speed [km/h]	65.1	64.7	64.4	62.6	61.4	59.8				
Avg. Dist. to Rail [m]	5.0	1.0	2.0	2.3	3.5	6.9				
Avg. Stride Freq. [Hz]	2.3	2.3	2.3	2.3	2.3	2.2				
Avg. Stride Length [m]	6.4	7.5	7.7	7.4	7.2	7.1				

RACING





Report Created: Sat 7 December 2024 18:16 GMT+10

Ranking at each section and finish []

No data available at this section -0----