

Ipswich QLD Professional

Race 1: BARRIER REEF POOLS Maiden Handicap - 1350m

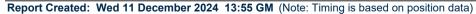


11 December 2024 - 13:38

Track Rating: Heavy 10, Weather: Overcast, Rail Position: +8m Entire

Section Field		3				Overall 1:22.41 (0:11.53)	1200m 1:10.88 (0:11.81)	1000m 0:59.07 (0:12.11)	800m 0:46.96 (0:11.97)	600m 0:34.99 (0:11.41)	400m 0:23.58 (0:11.56)	Last 600m 0:34.99	
Rank	TAB	B Horse/Jockey	Barrier	Top Speed [km/h]	Fastest Section								Distance Travelled [m]
1	2	SOBUTE	4	63.7	0:11.45	1:22.41 [1]	1:10.41 [5]	0:58.55 [5]	0:46.45 [5]	0:34.96 [2]	0:23.51 [2]	0:34.96	
		Cejay Graham		800m	600m	(0:12.00)	(0:11.86)	(0:12.10)	(0:11.49)	(0:11.45)	(0:11.49)		
2	7	SHE'S GOT LYRICS	2	65.0	0:11.31	1:22.49 [2]	1:10.84 [3]	0:58.84 [3]	0:46.78 [3]	0:34.73 [5]	0:23.42 [4]	0:34.73	+4
		Emily Lang		600m	600m	(0:11.65)	(0:12.00)	(0:12.06)	(0:12.05)	(0:11.31)	(0:11.51)		
3	1	SILVIO DANTE	6	64.7	0:11.36	1:22.68 [3]	1:10.67 [6]	0:58.74 [6]	0:46.66 [6]	0:34.62 [6]	0:23.26 [6]	0:34.62	+1
		Taylor Marshall		600m	600m	(0:12.01)	(0:11.93)	(0:12.08)	(0:12.04)	(0:11.36)	(0:11.51)		
4	4	LET'SGO HUGO	3	63.5	0:11.51	1:22.83 [4]	1:11.30 [1]	0:59.47 [2]	0:47.38 [1]	0:35.37 [3]	0:23.86 [3]	0:35.37	-4
		Cody Collis		600m	600m	(0:11.53)	(0:11.83)	(0:12.09)	(0:12.01)	(0:11.51)	(0:11.65)		
5	10	DARE I SAY	1	63.9	0:11.39	1:22.99 [5]	1:11.28 [4]	0:59.32 [4]	0:47.26 [4]	0:35.26 [4]	0:23.87 [5]	0:35.26	-3
		Dale Smith		600m	600m	(0:11.71)	(0:11.96)	(0:12.06)	(0:12.00)	(0:11.39)	(0:11.79)		
6	11	FREYA'S MAGIC	5	63.9	0:11.41	1:23.04 [6]	1:11.45 [2]	0:59.70 [1]	0:47.54 [2]	0:35.62 [1]	0:24.21 [1]	0:35.62	-2
		Nozi Tomizawa		600m	600m	(0:11.59)	(0:11.75)	(0:12.16)	(0:11.92)	(0:11.41)	(0:11.65)		

Scratched: Asinglepromise (#9), Kellisa (#12), In No Doubt (#3), Shadow Cruiser (#5), Alecia (#8), Mister Tudor (#6)







Ipswich QLD Professional

Race 1: BARRIER REEF POOLS Maiden Handicap - 1350m



11 December 2024 - 13:38

Track Rating: Heavy 10, Weather: Overcast, Rail Position: +8m Entire

Section Field		5				200m 0:12.02 (0:12.02)			Last 600m 0:34.99	
Rank	TAB	B Horse/Jockey	Barrier	Top Speed [km/h]	Fastest Section		Margin			Distance Travelled [m]
1	2	SOBUTE	4	63.7	0:11.45	0:12.02 [1]	1:22.41		0:34.96	
		Cejay Graham		800m	600m	(0:12.02)				
2	7	SHE'S GOT LYRICS	2	65.0	0:11.31	0:11.91 [3]	0.45L		0:34.73	+4
		Emily Lang		600m	600m	(0:11.91)				
3	1	SILVIO DANTE	6	64.7	0:11.36	0:11.75 [6]	1.54L		0:34.62	+1
		Taylor Marshall		600m	600m	(0:11.75)				
4	4	LET'SGO HUGO	3	63.5	0:11.51	0:12.21 [4]	2.43L		0:35.37	-4
		Cody Collis		600m	600m	(0:12.21)				
5	10	DARE I SAY	1	63.9	0:11.39	0:12.08 [5]	3.4L		0:35.26	-3
		Dale Smith		600m	600m	(0:12.08)				
6	11	FREYA'S MAGIC	5	63.9	0:11.41	0:12.56 [2]	3.67L		0:35.62	-2

Scratched: Asinglepromise (#9), Kellisa (#12), In No Doubt (#3), Shadow Cruiser (#5), Alecia (#8), Mister Tudor (#6)

600m

600m

(0:12.56)



Nozi Tomizawa



Horse/Jockey Name	Sobute
Final Rank	1
Fastest Section Time (Section)	0:11.45 (600m)
Top Speed [km/h] (Section)	63.7 (800m)
Race State	Finished



Ipswich QLD Professional

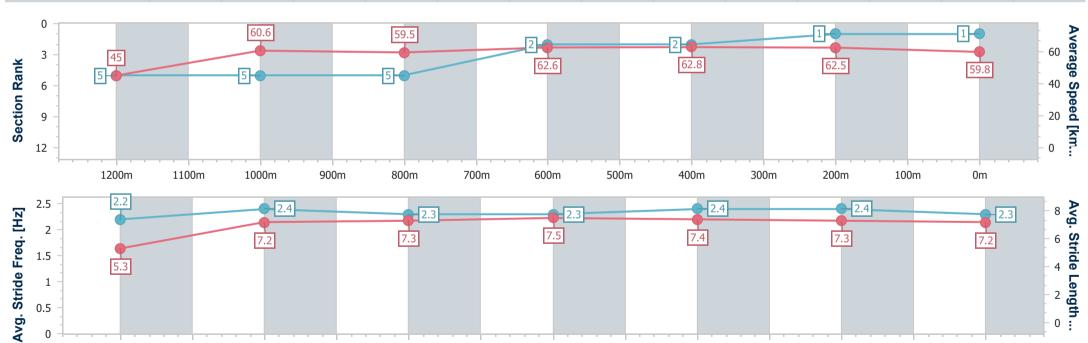
Race 1: BARRIER REEF POOLS Maiden Handicap - 1350m



11 December 2024 - 13:38

Track Rating: Heavy 10, Weather: Overcast, Rail Position: +8m

Section	Overall	1200m	1000m	800m	600m	400m	200m
Section Times	1:22.41 [1] (0:12.00)	1:10.41 [5] (0:11.86)	0:58.55 [5] (0:12.10)	0:46.45 [5] (0:11.49)	0:34.96 [2] (0:11.45)	0:23.51 [2] (0:11.49)	0:12.02 [1] (0:12.02)
Average Speed [km/h]	45.0	60.6	59.5	62.6	62.8	62.5	59.8
Top Speed [km/h]	60.8	62.8	60.5	63.7	63.6	63.3	62.2
Avg. Dist. to Rail [m]	1.7	0.4	0.4	0.3	0.5	0.6	0.6
Avg. Stride Freq. [Hz]	2.2	2.4	2.3	2.3	2.4	2.4	2.3
Avg. Stride Length [m]	5.3	7.2	7.3	7.5	7.4	7.3	7.2



600m

500m

400m

300m

200m

700m

Report Created: Wed 11 December 2024 13:55 GMT+10

1100m

1000m

900m

800m

[] Ranking at each section and finish

-:--- No data available at this section

1200m

NA No data available



0m

100m



Horse/Jockey Name She's Got Lyrics Final Rank 2 Fastest Section Time (Section) Top Speed [km/h] (Section) Race State She's Got Lyrics 0:11.31 (600m) Finished



Ipswich QLD Professional

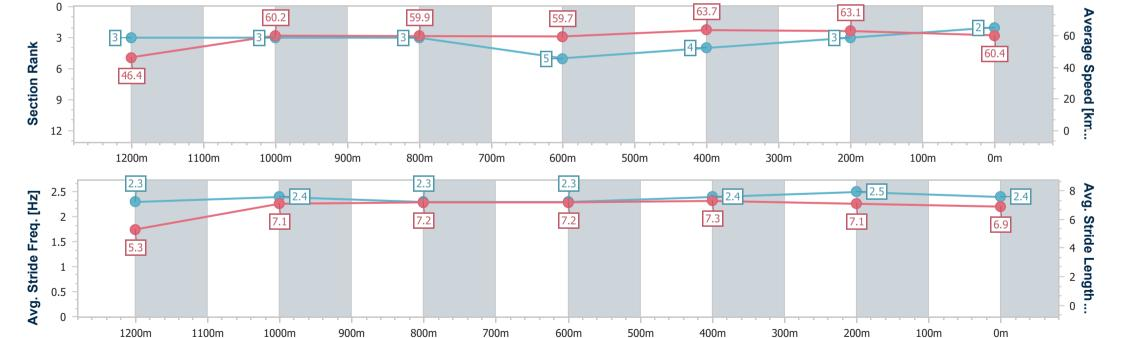
Race 1: BARRIER REEF POOLS Maiden Handicap - 1350m



11 December 2024 - 13:38

Track Rating: Heavy 10, Weather: Overcast, Rail Position: +8m Entire

Section	Overall	1200m	1000m	800m	600m	400m	200m
Section Times	1:22.49 [2] (0:11.65)	1:10.84 [3] (0:12.00)	0:58.84 [3] (0:12.06)	0:46.78 [3] (0:12.05)	0:34.73 [5] (0:11.31)	0:23.42 [4] (0:11.51)	0:11.91 [3] (0:11.91)
Average Speed [km/h]	46.4	60.2	59.9	59.7	63.7	63.1	60.4
Top Speed [km/h]	62.0	62.0	61.0	63.1	65.0	63.7	62.5
Avg. Dist. to Rail [m]	0.7	1.3	0.5	0.3	0.7	1.5	2.8
Avg. Stride Freq. [Hz]	2.3	2.4	2.3	2.3	2.4	2.5	2.4
Avg. Stride Length [m]	5.3	7.1	7.2	7.2	7.3	7.1	6.9



Report Created: Wed 11 December 2024 13:55 GMT+10

[] Ranking at each section and finish

-:--- No data available at this section

NA No data available





0

Horse/Jockey Name	Silvio Dante
Final Rank	3
Fastest Section Time (Section)	0:11.36 (600m)
Top Speed [km/h] (Section)	64.7 (600m)
Race State	Finished



Ipswich QLD Professional

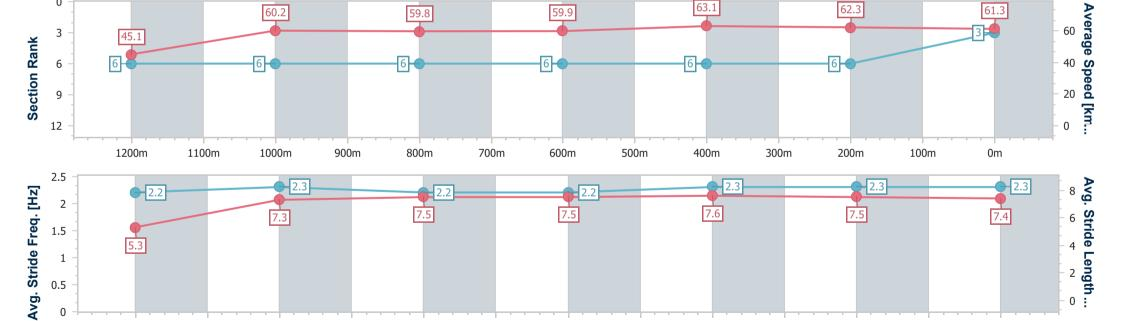
Race 1: BARRIER REEF POOLS Maiden Handicap - 1350m



11 December 2024 - 13:38

Track Rating: Heavy 10, Weather: Overcast, Rail Position: +8m

Section	Overall	1200m	1000m	800m	600m	400m	200m
Section Times	1:22.68 [3] (0:12.01)	1:10.67 [6] (0:11.93)	0:58.74 [6] (0:12.08)	0:46.66 [6] (0:12.04)	0:34.62 [6] (0:11.36)	0:23.26 [6] (0:11.51)	0:11.75 [6] (0:11.75)
Average Speed [km/h]	45.1	60.2	59.8	59.9	63.1	62.3	61.3
Top Speed [km/h]	61.0	62.3	61.0	61.9	64.7	63.3	62.7
Avg. Dist. to Rail [m]	2.7	0.5	0.6	0.9	1.0	1.4	4.3
Avg. Stride Freq. [Hz]	2.2	2.3	2.2	2.2	2.3	2.3	2.3
Avg. Stride Length [m]	5.3	7.3	7.5	7.5	7.6	7.5	7.4



600m

500m

400m

300m

200m

700m

800m

Report Created: Wed 11 December 2024 13:55 GMT+10

1100m

1000m

900m

[] Ranking at each section and finish

No data available at this section -0----

1200m

No data available NA



0m

100m



Horse/Jockey Name Let'sgo Hugo Final Rank 4 Fastest Section Time (Section) Top Speed [km/h] (Section) Race State Let'sgo Hugo 6:11.51 (600m) Finished



Ipswich QLD Professional

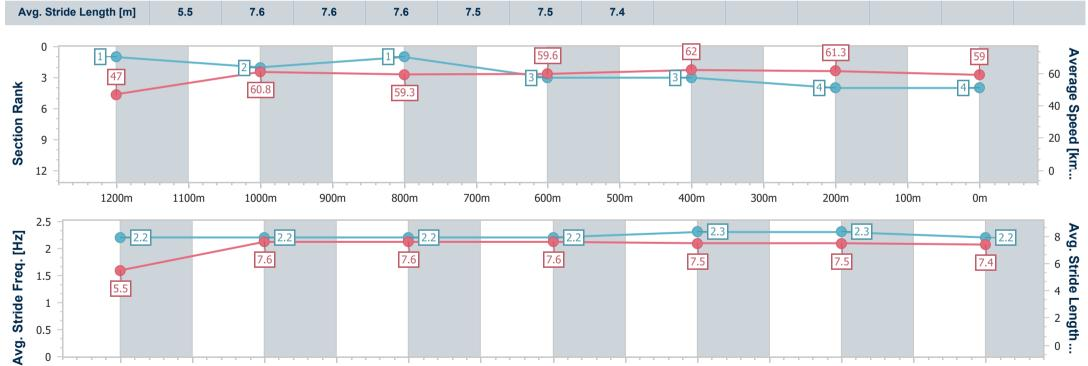
Race 1: BARRIER REEF POOLS Maiden Handicap - 1350m



11 December 2024 - 13:38

Track Rating: Heavy 10, Weather: Overcast, Rail Position: +8m Entire

Section	Overall	1200m	1000m	800m	600m	400m	200m	
Section Times	1:22.83 [4] (0:11.53)	1:11.30 [1] (0:11.83)	0:59.47 [2] (0:12.09)	0:47.38 [1] (0:12.01)	0:35.37 [3] (0:11.51)	0:23.86 [3] (0:11.65)	0:12.21 [4] (0:12.21)	
Average Speed [km/h]	47.0	60.8	59.3	59.6	62.0	61.3	59.0	
Top Speed [km/h]	62.7	62.5	60.8	61.8	63.5	62.0	60.8	
Avg. Dist. to Rail [m]	2.0	0.4	0.7	1.9	2.2	0.9	0.7	
Avg. Stride Freq. [Hz]	2.2	2.2	2.2	2.2	2.3	2.3	2.2	
Avg. Stride Length [m]	5.5	7.6	7.6	7.6	7.5	7.5	7.4	



600m

500m

400m

300m

200m

Report Created: Wed 11 December 2024 13:55 GMT+10

1100m

1000m

900m

800m

700m

[] Ranking at each section and finish

-:--- No data available at this section

1200m

NA No data available



0m

100m



Horse/Jockey Name Dare I Say Final Rank 5 Fastest Section Time (Section) Top Speed [km/h] (Section) Race State Dare I Say 5 63.9 (600m) Finished



Ipswich QLD Professional

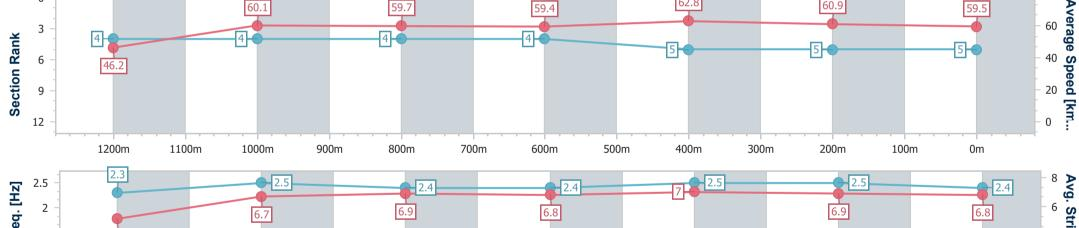
Race 1: BARRIER REEF POOLS Maiden Handicap - 1350m

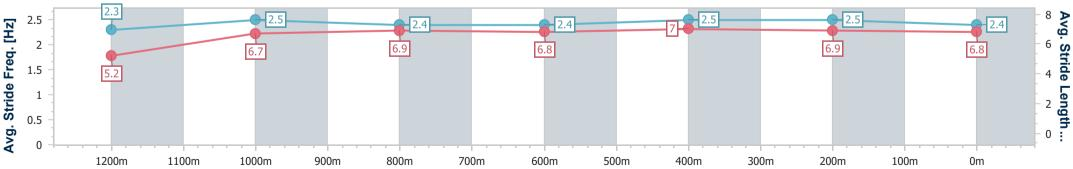


11 December 2024 - 13:38

Track Rating: Heavy 10, Weather: Overcast, Rail Position: +8m

Section	Overall	1200m	1000m	800m	600m	400m	200m				
Section Times	1:22.99 [5] (0:11.71)	1:11.28 [4] (0:11.96)	0:59.32 [4] (0:12.06)	0:47.26 [4] (0:12.00)	0:35.26 [4] (0:11.39)	0:23.87 [5] (0:11.79)	0:12.08 [5] (0:12.08)				
Average Speed [km/h]	46.2	60.1	59.7	59.4	62.8	60.9	59.5				
Top Speed [km/h]	61.9	61.9	61.1	62.1	63.9	61.6	61.1				
Avg. Dist. to Rail [m]	1.3	0.6	0.9	1.9	1.3	1.2	3.4				
Avg. Stride Freq. [Hz]	2.3	2.5	2.4	2.4	2.5	2.5	2.4				
Avg. Stride Length [m]	5.2	6.7	6.9	6.8	7.0	6.9	6.8				
0				59.7				62.8			





Report Created: Wed 11 December 2024 13:55 GMT+10

[] Ranking at each section and finish

-:--- No data available at this section

NA No data available





Horse/Jockey Name Freya's Magic Final Rank 6 Fastest Section Time (Section) 0:11.41 (600m) Top Speed [km/h] (Section) 63.9 (600m) Race State Finished



Ipswich QLD Professional

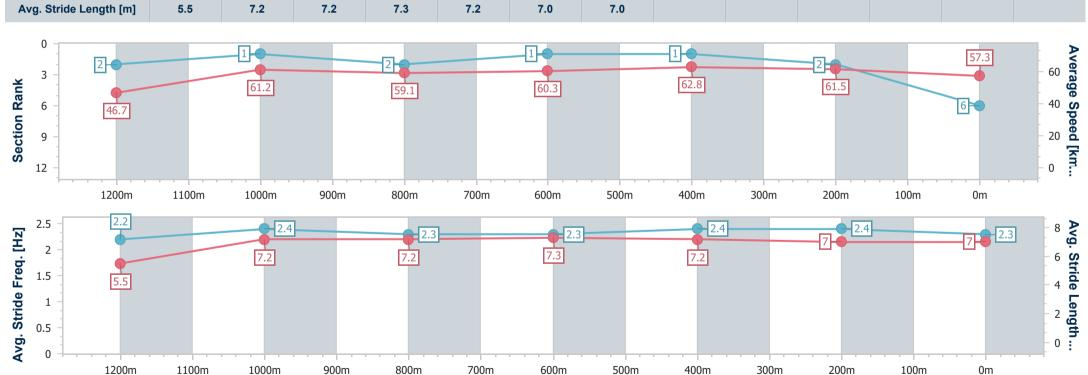
Race 1: BARRIER REEF POOLS Maiden Handicap - 1350m



11 December 2024 - 13:38

Track Rating: Heavy 10, Weather: Overcast, Rail Position: +8m Entire

Section	Overall	1200m	1000m	800m	600m	400m	200m
Section Times	1:23.04 [6] (0:11.59)	1:11.45 [2] (0:11.75)	0:59.70 [1] (0:12.16)	0:47.54 [2] (0:11.92)	0:35.62 [1] (0:11.41)	0:24.21 [1] (0:11.65)	0:12.56 [2] (0:12.56)
Average Speed [km/h]	46.7	61.2	59.1	60.3	62.8	61.5	57.3
Top Speed [km/h]	63.0	63.2	60.3	63.8	63.9	62.5	59.9
Avg. Dist. to Rail [m]	2.8	0.7	0.2	0.9	0.9	1.2	0.5
Avg. Stride Freq. [Hz]	2.2	2.4	2.3	2.3	2.4	2.4	2.3
Avg. Stride Length [m]	5.5	7.2	7.2	7.3	7.2	7.0	7.0



Report Created: Wed 11 December 2024 13:55 GMT+10

[] Ranking at each section and finish

-:--- No data available at this section

NA No data available

