

Townsville QLD Professional Race 1: TOWNSVILLE EARTH MOVING QTIS Three-Year-Old Handicap -1609m 13 December 2024 - 11:20



Track Rating: Soft 6, Weather: Overcast, Rail Position: True

Section Field Times						Overall 1:38.36 (0:14.74)	1400m 1:23.62 (0:12.32)	1200m 1:11.30 (0:12.36)	1000m 0:58.94 (0:12.39)	800m 0:46.55 (0:11.87)	600m 0:34.68 (0:11.47)	400m 0:23.21 (0:11.38)	Last 600m 0:34.68	
Rank	TAE	B Horse/Jockey	Barrier	Top Speed [km/h]	Fastest Section									Distance Travelled [m]
1	1	WELL HELD	4	64.1	0:11.38	1:38.36 [1]	1:23.51 [2]	1:11.30 [1]	0:58.94 [1]	0:46.54 [2]	0:34.64 [2]	0:23.21 [1]	0:34.64	
		Ryan Wiggins		400m	400m	(0:14.85)	(0:12.21)	(0:12.36)	(0:12.40)	(0:11.90)	(0:11.43)	(0:11.38)		
2	4	SOGOYA	2	64.6	0:11.42	1:38.86 [2]	1:23.82 [3]	1:11.30 [4]	0:59.17 [3]	0:46.73 [3]	0:34.85 [4]	0:23.32 [4]	0:34.85	+0
		Nathan Day		600m	400m	(0:15.04)	(0:12.52)	(0:12.13)	(0:12.44)	(0:11.88)	(0:11.53)	(0:11.42)		
3	6	MISHANI BURN	1	63.8	0:11.61	1:39.06 [3]	1:23.78 [4]	1:11.65 [3]	0:59.63 [2]	0:47.25 [1]	0:35.38 [1]	0:23.76 [2]	0:35.38	+0
		Chelsea Jokic		600m	400m	(0:15.28)	(0:12.13)	(0:12.02)	(0:12.38)	(0:11.87)	(0:11.62)	(0:11.61)		
4	3	UNDER THE SHADOW	5	64.6	0:11.52	1:39.25 [4]	1:23.83 [5]	1:11.45 [5]	0:59.33 [5]	0:46.95 [5]	0:35.05 [5]	0:23.39 [5]	0:35.05	+1
		Pietro Romeo		400m	400m	(0:15.42)	(0:12.38)	(0:12.12)	(0:12.38)	(0:11.90)	(0:11.66)	(0:11.52)		
5	7	TRUSTING STAR	3	63.4	0:11.53	1:39.51 [5]	1:24.77 [1]	1:12.19 [2]	0:59.76 [4]	0:47.35 [4]	0:35.52 [3]	0:23.99 [3]	0:35.52	-4
		Isabella Teh		600m	600m	(0:14.74)	(0:12.58)	(0:12.43)	(0:12.41)	(0:11.83)	(0:11.53)	(0:11.69)		

Scratched: Woodstock Rock (#2), Sunshinyday (#5)

Report Created: Fri 13 December 2024 11:36 GMT (Note: Timing is based on position data)

- [] Ranking at each section and finish
- -:--- No data available at this section

NA No data available

SCN Saddle cloth number DNF Did not finish

DNT Did not track



Page 1/7



Townsville QLD Professional Race 1: TOWNSVILLE EARTH MOVING QTIS Three-Year-Old Handicap -1609m 13 December 2024 - 11:20



Track Rating: Soft 6, Weather: Overcast, Rail Position: True

Secti Field		5				200m 0:11.83 (0:11.83)			Last 600m 0:34.68	
Rank	TAE	3 Horse/Jockey	Barrier	Top Speed [km/h]	Fastest Section		Margin			Distance Travelled [m]
1	1	WELL HELD	4	64.1	0:11.38	0:11.83 [1]	1:38.36		0:34.64	
		Ryan Wiggins		400m	400m	(0:11.83)				
2	4	SOGOYA	2	64.6	0:11.42	0:11.90 [3]	2.94L		0:34.85	+0
		Nathan Day		600m	400m	(0:11.90)				
3	6	MISHANI BURN	1	63.8	0:11.61	0:12.15 [2]	4.12L		0:35.38	+0
		Chelsea Jokic		600m	400m	(0:12.15)				
4	3	UNDER THE SHADOW	5	64.6	0:11.52	0:11.87 [5]	5.24L		0:35.05	+1
		Pietro Romeo		400m	400m	(0:11.87)				
5	7	TRUSTING STAR	3	63.4	0:11.53	0:12.30 [4]	6.8L		0:35.52	-4
		Isabella Teh		600m	600m	(0:12.30)				

Scratched: Woodstock Rock (#2), Sunshinyday (#5)

Report Created: Fri 13 December 2024 11:36 GMT (Note: Timing is based on position data)

- [] Ranking at each section and finish
- -:--- No data available at this section

NA No data available

SCN Saddle cloth number DNF Did not finish

DNT Did not track



Page 2/7

Horse/Jockey Name	Well Held
Final Rank	1
Fastest Section Time (Section)	0:11.38 (400m)
Top Speed [km/h] (Section)	64.1 (400m)
Race State	Finished



Townsville QLD Professional

Race 1: TOWNSVILLE EARTH MOVING QTIS Three-Year-Old Handicap - 1609m



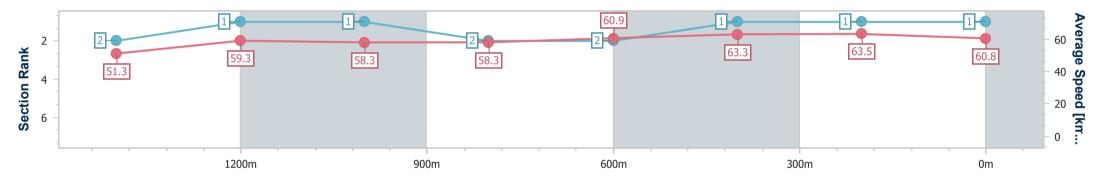
Page 3/7

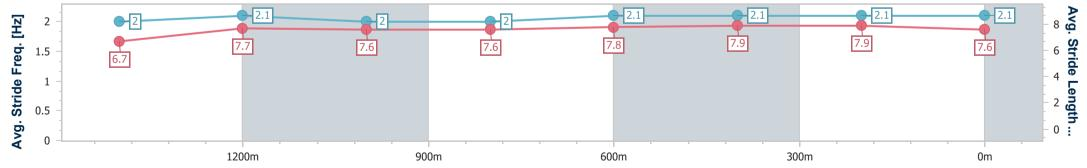
TRIPLESDATA

13 December 2024 - 11:20 Track Rating: Soft 6, Weather: Overcast, Rail Position: True

data processed by

Section	Overall	1400m	1200m	1000m	800m	600m	400m	200m		
Section Times	1:38.36 [1] (0:14.85)	1:23.51 [2] (0:12.21)	1:11.30 [1] (0:12.36)	0:58.94 [1] (0:12.40)	0:46.54 [2] (0:11.90)	0:34.64 [2] (0:11.43)	0:23.21 [1] (0:11.38)	0:11.83 [1] (0:11.83)		
Average Speed [km/h]	51.3	59.3	58.3	58.3	60.9	63.3	63.5	60.8		
Top Speed [km/h]	60.3	61.5	60.1	59.4	62.9	63.9	64.1	62.7		
Avg. Dist. to Rail [m]	6.7	1.8	0.5	1.1	0.9	1.2	2.0	2.0		
Avg. Stride Freq. [Hz]	2.0	2.1	2.0	2.0	2.1	2.1	2.1	2.1		
Avg. Stride Length [m]	6.7	7.7	7.6	7.6	7.8	7.9	7.9	7.6		





Report Created: Fri 13 December 2024 11:36 GMT+10

[] Ranking at each section and finish

-:--- No data available at this section

NA No data available

Horse/Jockey Name	Sogoya
Final Rank	2
Fastest Section Time (Section)	0:11.42 (400m)
Top Speed [km/h] (Section)	64.6 (600m)
Race State	Finished



Townsville QLD Professional Race 1: TOWNSVILLE EARTH MOVING QTIS Three-Year-Old Handicap - 1609m



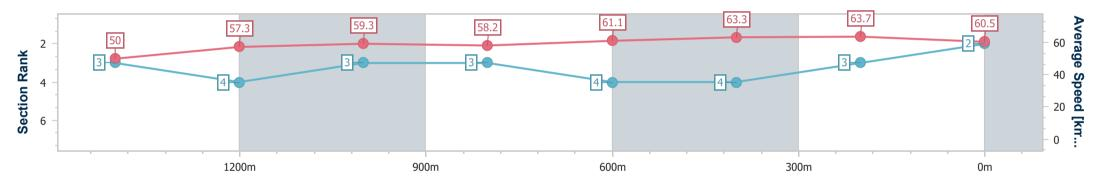
Page 4/7

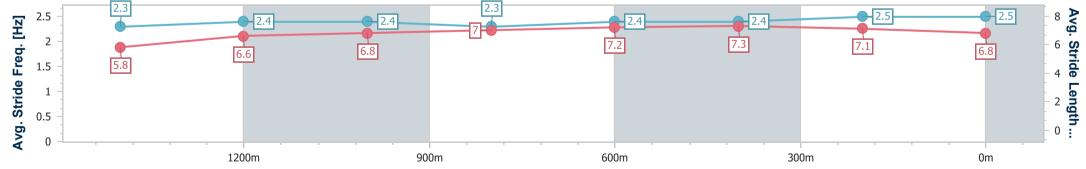
TRIPLESDATA

data processed by

13 December 2024 - 11:20 Track Rating: Soft 6, Weather: Overcast, Rail Position: True

Section	Overall	1400m	1200m	1000m	800m	600m	400m	200m			
Section Times	1:38.86 [2] (0:15.04)	1:23.82 [3] (0:12.52)	1:11.30 [4] (0:12.13)	0:59.17 [3] (0:12.44)	0:46.73 [3] (0:11.88)	0:34.85 [4] (0:11.53)	0:23.32 [4] (0:11.42)	0:11.90 [3] (0:11.90)			
Average Speed [km/h]	50.0	57.3	59.3	58.2	61.1	63.3	63.7	60.5			
Top Speed [km/h]	58.6	59.3	60.5	59.9	63.7	64.6	64.2	64.0			
Avg. Dist. to Rail [m]	2.9	1.1	0.5	1.3	1.7	3.1	5.5	5.7			
Avg. Stride Freq. [Hz]	2.3	2.4	2.4	2.3	2.4	2.4	2.5	2.5			
Avg. Stride Length [m]	5.8	6.6	6.8	7.0	7.2	7.3	7.1	6.8			





Report Created: Fri 13 December 2024 11:36 GMT+10

[] Ranking at each section and finish

-:--- No data available at this section

NA No data available

Horse/Jockey Name	Mishani Burn
Final Rank	3
Fastest Section Time (Section)	0:11.61 (400m)
Top Speed [km/h] (Section)	63.8 (600m)
Race State	Finished



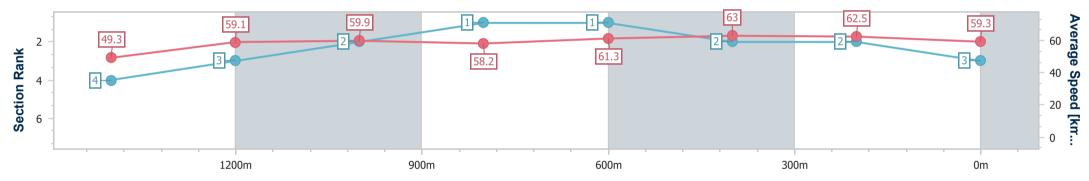
Townsville QLD Professional Race 1: TOWNSVILLE EARTH MOVING QTIS Three-Year-Old

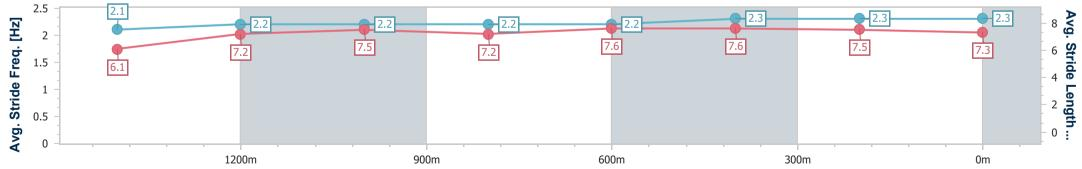
: TOWNSVILLE EARTH MOVING QTIS Three-Year-Old Handicap - 1609m



13 December 2024 - 11:20 Track Rating: Soft 6, Weather: Overcast, Rail Position: True

Section	Overall	1400m	1200m	1000m	800m	600m	400m	200m			
Section Times	1:39.06 [3] (0:15.28)	1:23.78 [4] (0:12.13)	1:11.65 [3] (0:12.02)	0:59.63 [2] (0:12.38)	0:47.25 [1] (0:11.87)	0:35.38 [1] (0:11.62)	0:23.76 [2] (0:11.61)	0:12.15 [2] (0:12.15)			
Average Speed [km/h]	49.3	59.1	59.9	58.2	61.3	63.0	62.5	59.3			
Top Speed [km/h]	60.0	60.9	62.4	58.9	62.5	63.8	63.1	62.1			
Avg. Dist. to Rail [m]	2.1	0.6	0.9	1.0	2.0	3.7	4.5	4.1			
Avg. Stride Freq. [Hz]	2.1	2.2	2.2	2.2	2.2	2.3	2.3	2.3			
Avg. Stride Length [m]	6.1	7.2	7.5	7.2	7.6	7.6	7.5	7.3			





Report Created: Fri 13 December 2024 11:36 GMT+10

[] Ranking at each section and finish

-:--- No data available at this section

NA No data available



Page 5/7

Horse/Jockey Name	Under The Shadow
Final Rank	4
Fastest Section Time (Section)	0:11.52 (400m)
Top Speed [km/h] (Section)	64.6 (400m)
Race State	Finished



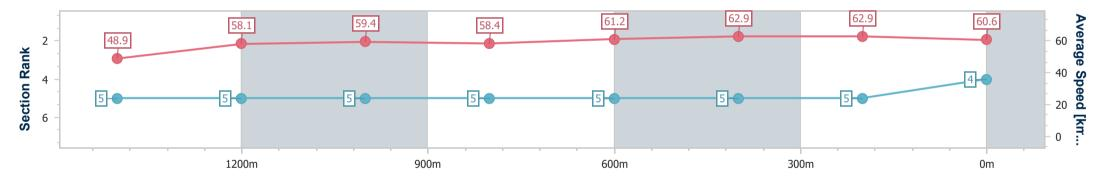
Race 1: TOWNSVILLE EARTH MOVING QTIS Three-Year-Old Handicap - 1609m

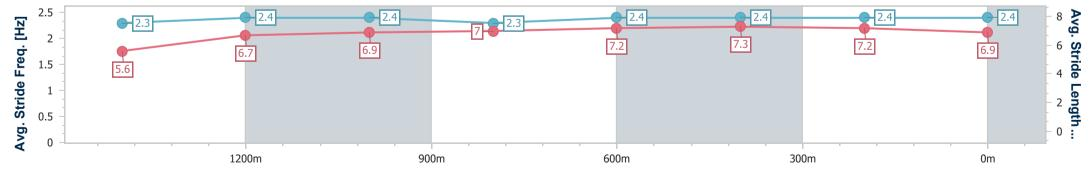


13 December 2024 - 11:20 Track Rating: Soft 6, Weather: Overcast, Rail Position: True

Section	Overall	1400m	1200m	1000m	800m	600m	400m	200m			
Section Times	1:39.25 [4] (0:15.42)	1:23.83 [5] (0:12.38)	1:11.45 [5] (0:12.12)	0:59.33 [5] (0:12.38)	0:46.95 [5] (0:11.90)	0:35.05 [5] (0:11.66)	0:23.39 [5] (0:11.52)	0:11.87 [5] (0:11.87)			
Average Speed [km/h]	48.9	58.1	59.4	58.4	61.2	62.9	62.9	60.6			
Top Speed [km/h]	60.3	60.2	62.1	61.0	64.2	64.3	64.6	63.2			
Avg. Dist. to Rail [m]	4.0	0.5	0.6	1.2	2.4	3.6	5.5	5.6			
Avg. Stride Freq. [Hz]	2.3	2.4	2.4	2.3	2.4	2.4	2.4	2.4			
Avg. Stride Length [m]	5.6	6.7	6.9	7.0	7.2	7.3	7.2	6.9			

RACING





Report Created: Fri 13 December 2024 11:36 GMT+10

[] Ranking at each section and finish

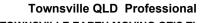
-:--- No data available at this section

NA No data available



Page 6/7

Horse/Jockey Name	Trusting Star
Final Rank	5
Fastest Section Time (Section)	0:11.53 (600m)
Top Speed [km/h] (Section)	63.4 (600m)
Race State	Finished



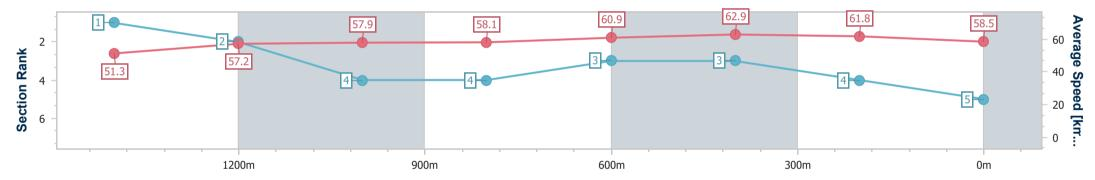
Race 1: TOWNSVILLE EARTH MOVING QTIS Three-Year-Old Handicap - 1609m

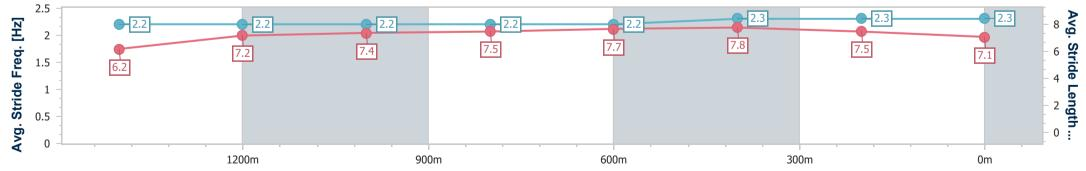


13 December 2024 - 11:20 Track Rating: Soft 6, Weather: Overcast, Rail Position: True

Section	Overall	1400m	1200m	1000m	800m	600m	400m	200m			
Section Times	1:39.51 [5] (0:14.74)	1:24.77 [1] (0:12.58)	1:12.19 [2] (0:12.43)	0:59.76 [4] (0:12.41)	0:47.35 [4] (0:11.83)	0:35.52 [3] (0:11.53)	0:23.99 [3] (0:11.69)	0:12.30 [4] (0:12.30)			
Average Speed [km/h]	51.3	57.2	57.9	58.1	60.9	62.9	61.8	58.5			
Top Speed [km/h]	61.1	58.9	59.9	59.7	62.8	63.4	62.4	60.4			
Avg. Dist. to Rail [m]	4.7	0.7	0.5	0.7	0.6	1.2	1.6	2.4			
Avg. Stride Freq. [Hz]	2.2	2.2	2.2	2.2	2.2	2.3	2.3	2.3			
Avg. Stride Length [m]	6.2	7.2	7.4	7.5	7.7	7.8	7.5	7.1			

RACING





Report Created: Fri 13 December 2024 11:36 GMT+10

[] Ranking at each section and finish

-:--- No data available at this section

NA No data available



Page 7/7