

Race 1: CHERYL GREEN SPRAY TANNING QTIS Two-Year-Old Handicap - 1050m

14 December 2024 - 13:18



Track Rating: Soft 5, Weather: Overcast, Rail Position: True

Section Field						Overall 1:01.70 (0:04.65)	1000m 0:57.05 (0:10.96)	800m 0:46.09 (0:10.85)	600m 0:35.24 (0:11.34)	400m 0:23.90 (0:11.54)	200m 0:12.36 (0:12.36)		Last 600m 0:35.24	
Rank	TAB	Horse/Jockey	Barrier	Top Speed [km/h]	Fastest Section							Margin		Distance Travelled [m]
1	1	BANG STICK	3	68.0	0:04.82	1:01.70 [1]	0:56.88 [4]	0:45.51 [4]	0:34.82 [3]	0:23.59 [3]	0:12.19 [3]	1:01.70	0:34.82	
		Ashley Butler		800m	Overall	(0:04.82)	(0:11.37)	(0:10.69)	(0:11.23)	(0:11.40)	(0:12.19)			
2	2	NOSEY NEO	8	68.5	0:04.73	1:01.92 [2]	0:57.19 [2]	0:46.31 [1]	0:35.46 [1]	0:24.06 [2]	0:12.55 [2]	1.27L	0:35.46	+3
		Nikki Olzard		800m	Overall	(0:04.73)	(0:10.88)	(0:10.85)	(0:11.40)	(0:11.51)	(0:12.55)			
3	5	BOLLA BOLLA BABE	4	68.0	0:04.65	1:01.93 [3]	0:57.28 [1]	0:46.05 [2]	0:35.17 [2]	0:24.13 [1]	0:12.59 [1]	1.32L	0:35.17	+1
		Leah Martyn		800m	Overall	(0:04.65)	(0:11.23)	(0:10.88)	(0:11.04)	(0:11.54)	(0:12.59)			
4	6	FABULEAN	2	67.3	0:04.82	1:02.95 [4]	0:58.13 [3]	0:46.77 [3]	0:35.90 [4]	0:24.66 [4]	0:13.09 [4]	7.34L	0:35.90	+2
		Raul Silvera Olivera		1000m	Overall	(0:04.82)	(0:11.36)	(0:10.87)	(0:11.24)	(0:11.57)	(0:13.09)			
5	4	NEV	7	67.9	0:05.25	1:03.22 [5]	0:57.97 [8]	0:46.48 [7]	0:35.60 [6]	0:23.92 [6]	0:12.23 [5]	8.89L	0:35.60	+7
		Zac Sprie		800m	Overall	(0:05.25)	(0:11.49)	(0:10.88)	(0:11.68)	(0:11.69)	(0:12.23)			
6	8	SUPID DATE	5	66.4	0:05.21	1:04.32 [6]	0:59.11 [7]	0:47.43 [8]	0:36.31 [8]	0:24.71 [7]	0:12.95 [7]	15.4L	0:36.31	+4
		Scott Sheargold		800m	Overall	(0:05.21)	(0:11.68)	(0:11.12)	(0:11.60)	(0:11.76)	(0:12.95)			
7	7	PRETTY PROFIT	6	67.3	0:04.96	1:04.73 [7]	0:59.77 [6]	0:48.27 [5]	0:37.13 [5]	0:25.57 [5]	0:13.43 [6]	17.81L	0:37.13	+4
		Adrian Layt		1000m	Overall	(0:04.96)	(0:11.50)	(0:11.14)	(0:11.56)	(0:12.14)	(0:13.43)			
8	3	MR SHEFFIELD	1	66.2	0:04.88	1:06.95 [8]	1:02.07 [5]	0:50.33 [6]	0:39.16 [7]	0:27.25 [8]	0:14.68 [8]	30.86L	0:39.16	+3
		Tasha Chambers		800m	Overall	(0:04.88)	(0:11.74)	(0:11.17)	(0:11.91)	(0:12.57)	(0:14.68)			

Report Created: Sat 14 December 2024 13:33 GMT (Note: Timing is based on position data)

[] Ranking at each section and finish .:-..- No data available at this section

No data available

NA

nis section

SCN Saddle cloth number
DNF Did not finish
DNT Did not track





Horse/Jockey Name Final Rank Fastest Section Time (Section) Top Speed [km/h] (Section) Race State Bang Stick 1 0:04.82 (Overall) 68.0 (800m) Finished



Mackay QLD Professional

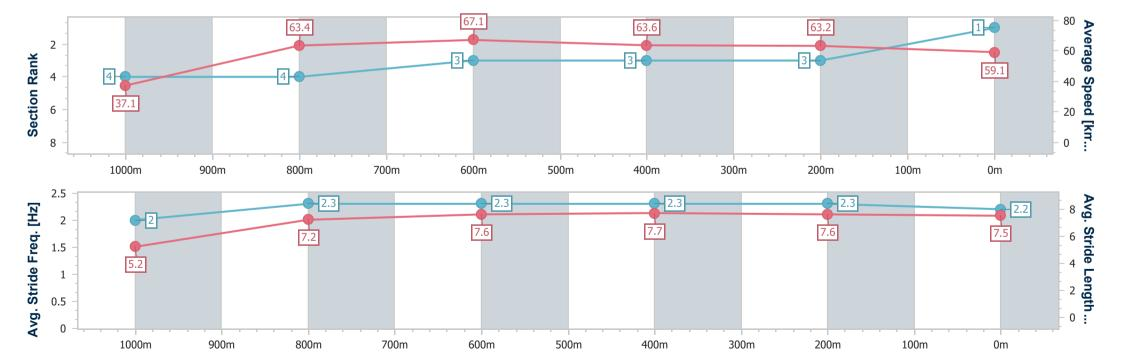
Race 1: CHERYL GREEN SPRAY TANNING QTIS Two-Year-Old Handicap - 1050m



14 December 2024 - 13:18

Track Rating: Soft 5, Weather: Overcast, Rail Position: True

Section	Overall	1000m	800m	600m	400m	200m
Section Times	1:01.70 [1] (0:04.82)	0:56.88 [4] (0:11.37)	0:45.51 [4] (0:10.69)	0:34.82 [3] (0:11.23)	0:23.59 [3] (0:11.40)	0:12.19 [3] (0:12.19)
Average Speed [km/h]	37.1	63.4	67.1	63.6	63.2	59.1
Top Speed [km/h]	53.2	67.5	68.0	64.9	64.2	62.0
Avg. Dist. to Rail [m]	2.2	1.0	0.6	1.1	1.8	4.7
Avg. Stride Freq. [Hz]	2.0	2.3	2.3	2.3	2.3	2.2
Avg. Stride Length [m]	5.2	7.2	7.6	7.7	7.6	7.5



Report Created: Sat 14 December 2024 13:33 GMT+10

[] Ranking at each section and finish

-:--- No data available at this section





Horse/Jockey Name	Nosey Neo
Final Rank	2
Fastest Section Time (Section)	0:04.73 (Overall)
Top Speed [km/h] (Section)	68.5 (800m)
Race State	Finished



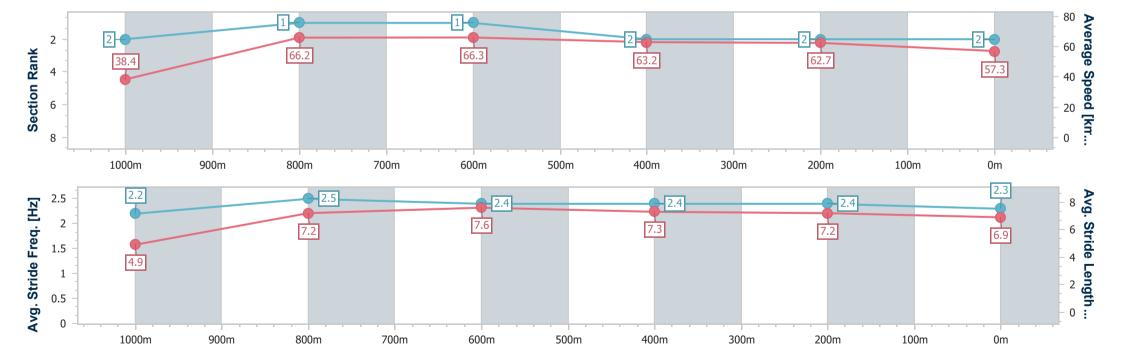
Race 1: CHERYL GREEN SPRAY TANNING QTIS Two-Year-Old Handicap - 1050m



14 December 2024 - 13:18

Track Rating: Soft 5, Weather: Overcast, Rail Position: True

Section	Overall	1000m	800m	600m	400m	200m
Jection	Overall	1000111	000111	000111	400111	200111
Section Times	1:01.92 [2] (0:04.73)	0:57.19 [2] (0:10.88)	0:46.31 [1] (0:10.85)	0:35.46 [1] (0:11.40)	0:24.06 [2] (0:11.51)	0:12.55 [2] (0:12.55)
Average Speed [km/h]	38.4	66.2	66.3	63.2	62.7	57.3
Top Speed [km/h]	56.9	68.5	68.5	64.8	63.9	61.0
Avg. Dist. to Rail [m]	2.9	1.9	0.4	0.3	0.7	0.8
Avg. Stride Freq. [Hz]	2.2	2.5	2.4	2.4	2.4	2.3
Avg. Stride Length [m]	4.9	7.2	7.6	7.3	7.2	6.9



Report Created: Sat 14 December 2024 13:33 GMT+10

[] Ranking at each section and finish

-:--- No data available at this section





Horse/Jockey Name Final Rank Fastest Section Time (Section) Top Speed [km/h] (Section) Race State Bolla Bolla Babe 0:04.65 (Overall) 68.0 (800m) Finished



Mackay QLD Professional

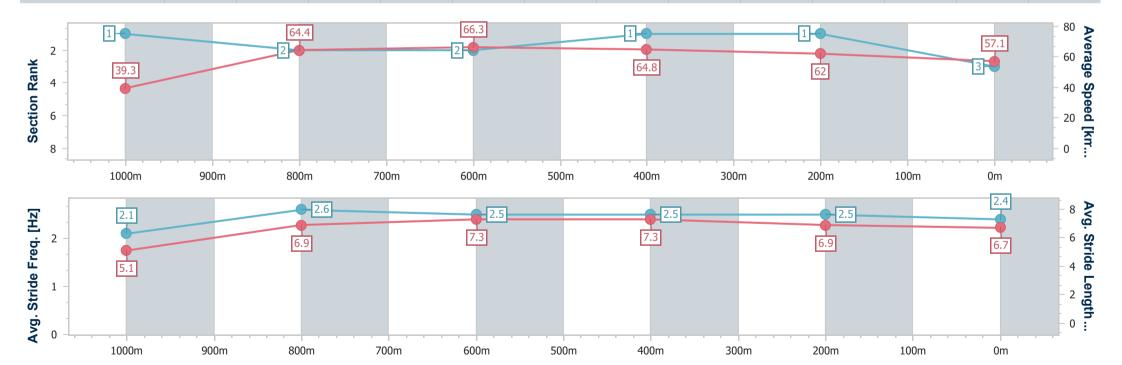
Race 1: CHERYL GREEN SPRAY TANNING QTIS Two-Year-Old Handicap - 1050m



14 December 2024 - 13:18

Track Rating: Soft 5, Weather: Overcast, Rail Position: True

Section	Overall	1000m	800m	600m	400m	200m
Section	Overall	1000111	000111	600111	400111	200111
Section Times	1:01.93 [3] (0:04.65)	0:57.28 [1] (0:11.23)	0:46.05 [2] (0:10.88)	0:35.17 [2] (0:11.04)	0:24.13 [1] (0:11.54)	0:12.59 [1] (0:12.59)
Average Speed [km/h]	39.3	64.4	66.3	64.8	62.0	57.1
Top Speed [km/h]	55.2	67.9	68.0	64.9	64.4	61.6
Avg. Dist. to Rail [m]	0.9	1.8	1.5	1.3	0.9	0.3
Avg. Stride Freq. [Hz]	2.1	2.6	2.5	2.5	2.5	2.4
Avg. Stride Length [m]	5.1	6.9	7.3	7.3	6.9	6.7



Report Created: Sat 14 December 2024 13:33 GMT+10

[] Ranking at each section and finish

-:--- No data available at this section





Horse/Jockey Name Fabulean Final Rank 4 Fastest Section Time (Section) 0:04.82 (Overall) Top Speed [km/h] (Section) 67.3 (1000m) Race State Finished



Mackay QLD Professional

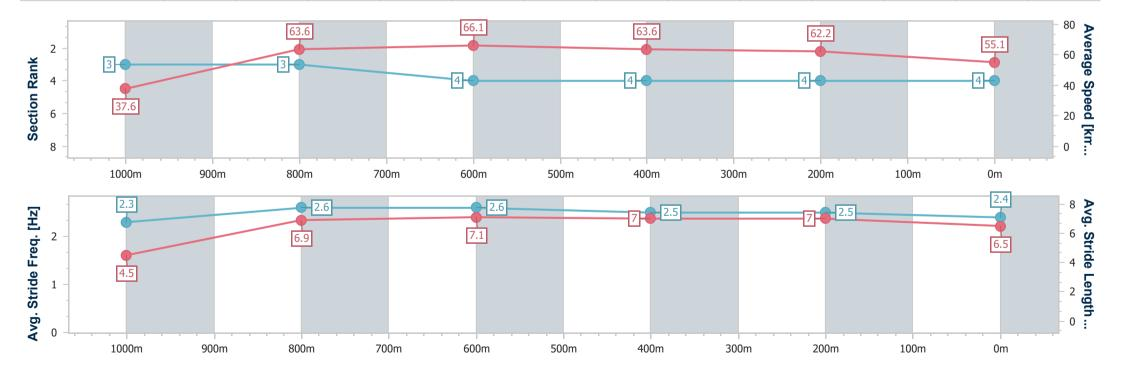
Race 1: CHERYL GREEN SPRAY TANNING QTIS Two-Year-Old Handicap - 1050m



14 December 2024 - 13:18

Track Rating: Soft 5, Weather: Overcast, Rail Position: True

Section	1	Overall	1000m	800m	600m	400m	200m		
Section Ti	mes	1:02.95 [4] (0:04.82)	0:58.13 [3] (0:11.36)	0:46.77 [3] (0:10.87)	0:35.90 [4] (0:11.24)	0:24.66 [4] (0:11.57)	0:13.09 [4] (0:13.09)		
Average Speed	d [km/h]	37.6	63.6	66.1	63.6	62.2	55.1		
Top Speed [[km/h]	55.3	67.3	67.3	64.4	63.1	60.8		
Avg. Dist. to I	Rail [m]	3.5	0.4	0.3	1.0	3.3	7.0		
Avg. Stride Fr	eq. [Hz]	2.3	2.6	2.6	2.5	2.5	2.4		
Avg. Stride Le	ngth [m]	4.5	6.9	7.1	7.0	7.0	6.5		



Report Created: Sat 14 December 2024 13:33 GMT+10

[] Ranking at each section and finish

-:--- No data available at this section

NA No data available



Page 5/9



Horse/Jockey Name	Nev
Final Rank	5
Fastest Section Time (Section)	0:05.25 (Overall)
Top Speed [km/h] (Section)	67.9 (800m)
Race State	Finished



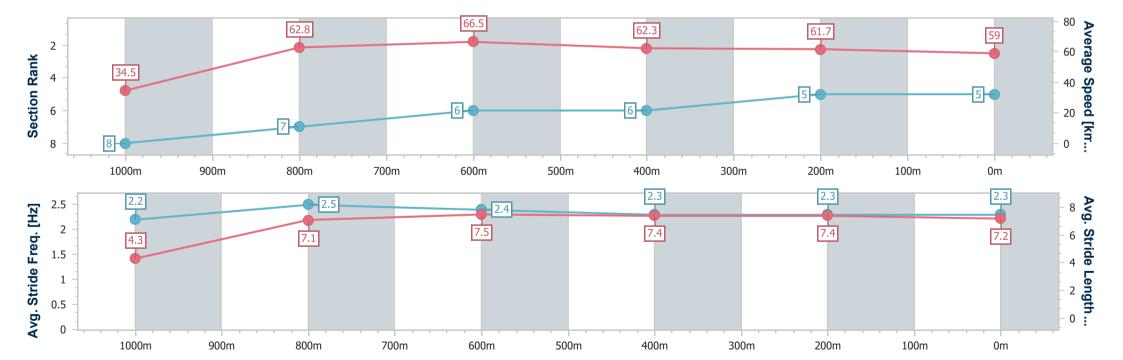
Race 1: CHERYL GREEN SPRAY TANNING QTIS Two-Year-Old Handicap - 1050m



14 December 2024 - 13:18

Track Rating: Soft 5, Weather: Overcast, Rail Position: True

Section	Overall	1000m	800m	600m	400m	200m
Section Times	1:03.22 [5] (0:05.25)	0:57.97 [8] (0:11.49)	0:46.48 [7] (0:10.88)	0:35.60 [6] (0:11.68)	0:23.92 [6] (0:11.69)	0:12.23 [5] (0:12.23)
Average Speed [km/h]	34.5	62.8	66.5	62.3	61.7	59.0
Top Speed [km/h]	53.0	66.8	67.9	64.1	63.4	60.7
Avg. Dist. to Rail [m]	2.2	2.7	1.5	1.2	2.8	3.9
Avg. Stride Freq. [Hz]	2.2	2.5	2.4	2.3	2.3	2.3
Avg. Stride Length [m]	4.3	7.1	7.5	7.4	7.4	7.2



Report Created: Sat 14 December 2024 13:33 GMT+10

[] Ranking at each section and finish

-:--- No data available at this section

NA No data available



Page 6/9



Horse/Jockey Name	Supid Date
Final Rank	6
Fastest Section Time (Section)	0:05.21 (Overall)
Top Speed [km/h] (Section)	66.4 (800m)
Race State	Finished



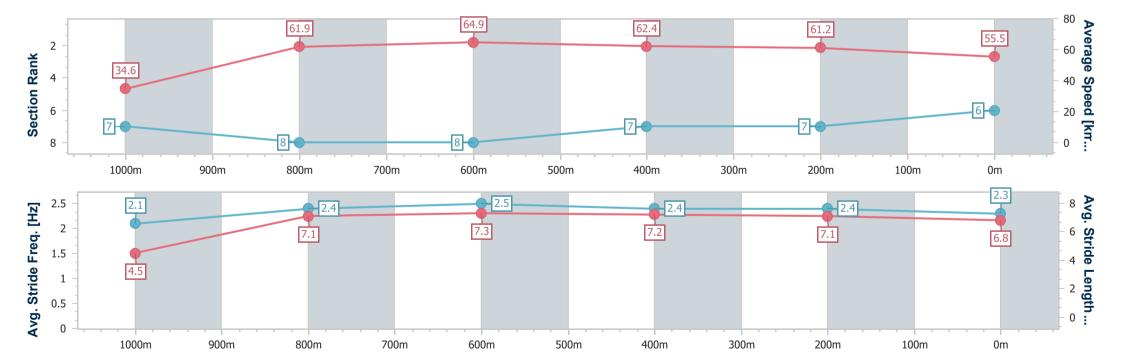
Race 1: CHERYL GREEN SPRAY TANNING QTIS Two-Year-Old Handicap - 1050m



14 December 2024 - 13:18

Track Rating: Soft 5, Weather: Overcast, Rail Position: True

Section	Overall	1000m	800m	600m	400m	200m
Section Times	1:04.32 [6] (0:05.21)	0:59.11 [7] (0:11.68)	0:47.43 [8] (0:11.12)	0:36.31 [8] (0:11.60)	0:24.71 [7] (0:11.76)	0:12.95 [7] (0:12.95)
Average Speed [km/h]	34.6	61.9	64.9	62.4	61.2	55.5
Top Speed [km/h]	53.3	65.7	66.4	64.2	63.4	59.1
Avg. Dist. to Rail [m]	1.2	0.9	1.6	0.7	0.3	0.8
Avg. Stride Freq. [Hz]	2.1	2.4	2.5	2.4	2.4	2.3
Avg. Stride Length [m]	4.5	7.1	7.3	7.2	7.1	6.8



Report Created: Sat 14 December 2024 13:33 GMT+10

[] Ranking at each section and finish

-:--- No data available at this section

NA No data available



Page 7/9



Horse/Jockey Name	Pretty Profit
Final Rank	7
Fastest Section Time (Section)	0:04.96 (Overall)
Top Speed [km/h] (Section)	67.3 (1000m)
Race State	Finished



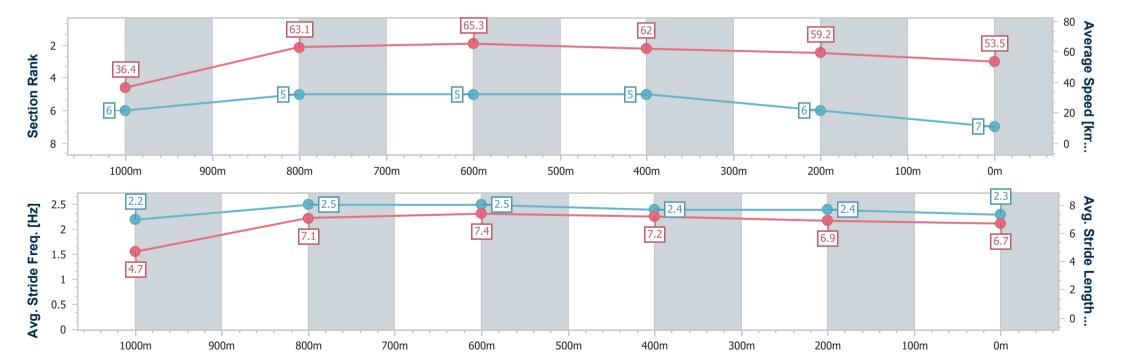
Race 1: CHERYL GREEN SPRAY TANNING QTIS Two-Year-Old Handicap - 1050m



14 December 2024 - 13:18

Track Rating: Soft 5, Weather: Overcast, Rail Position: True

Caption	Overell	4000m	900m	600m	400m	200
Section	Overall	1000m	800m	600m	400m	200m
Section Times	1:04.73 [7] (0:04.96)	0:59.77 [6] (0:11.50)	0:48.27 [5] (0:11.14)	0:37.13 [5] (0:11.56)	0:25.57 [5] (0:12.14)	0:13.43 [6] (0:13.43)
Average Speed [km/h]	36.4	63.1	65.3	62.0	59.2	53.5
Top Speed [km/h]	52.7	67.3	66.8	64.4	61.3	57.8
Avg. Dist. to Rail [m]	1.4	3.0	3.2	1.0	1.3	2.8
Avg. Stride Freq. [Hz]	2.2	2.5	2.5	2.4	2.4	2.3
Avg. Stride Length [m]	4.7	7.1	7.4	7.2	6.9	6.7



Report Created: Sat 14 December 2024 13:33 GMT+10

[] Ranking at each section and finish

-:--- No data available at this section

NA No data available



Page 8/9



Horse/Jockey Name	Mr Sheffield
Final Rank	8
Fastest Section Time (Section)	0:04.88 (Overall)
Top Speed [km/h] (Section)	66.2 (800m)
Race State	Finished



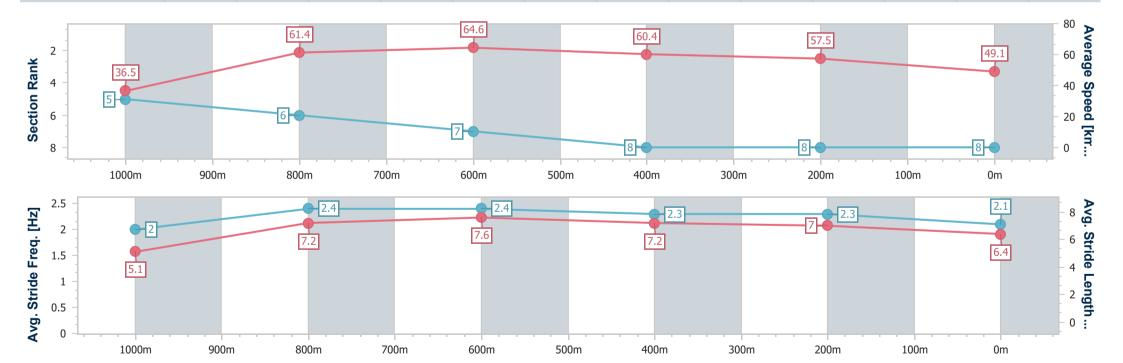
Race 1: CHERYL GREEN SPRAY TANNING QTIS Two-Year-Old Handicap - 1050m



14 December 2024 - 13:18

Track Rating: Soft 5, Weather: Overcast, Rail Position: True

Section	Overall	1000m	800m	600m	400m	200m
Section Times	1:06.95 [8]	1:02.07 [5]	0:50.33 [6]	0:39.16 [7]	0:27.25 [8]	0:14.68 [8]
Section Times	(0:04.88)	(0:11.74)	(0:11.17)	(0:11.91)	(0:12.57)	(0:14.68)
Average Speed [km/h]	36.5	61.4	64.6	60.4	57.5	49.1
Top Speed [km/h]	52.2	65.5	66.2	62.1	59.1	55.6
Avg. Dist. to Rail [m]	4.6	0.7	0.5	0.4	3.0	1.5
Avg. Stride Freq. [Hz]	2.0	2.4	2.4	2.3	2.3	2.1
Avg. Stride Length [m]	5.1	7.2	7.6	7.2	7.0	6.4



Report Created: Sat 14 December 2024 13:33 GMT+10

[] Ranking at each section and finish

-:--- No data available at this section

