

Race 1: Wedrat Chartered Accountants Class 2 Plate - 1500m

17 December 2024 - 13:33



Track Rating: Good 4, Weather: Fine, Rail Position: +1m 1050m-300m, +0m Remainder

Section Field Times						Overall 1:29.11 (0:08.57)	1400m 1:20.54 (0:11.25)	1200m 1:09.29 (0:11.33)	1000m 0:57.96 (0:11.09)	800m 0:46.87 (0:10.84)	600m 0:36.03 (0:12.16)	400m 0:23.87 (0:11.83)	Last 600m 0:36.03	
Rank	TAB	B Horse/Jockey	Barrier	Top Speed [km/h]	Fastest Section									Distance Travelled [m]
1	1	CANDLELIT	4	65.5	0:08.92	1:29.11 [1]	1:20.19 [3]	1:08.95 [4]	0:57.68 [4]	0:46.30 [4]	0:35.21 [4]	0:23.78 [3]	0:35.21	
		Jackson Murphy		1400m	Overall	(0:08.92)	(0:11.24)	(0:11.27)	(0:11.38)	(0:11.09)	(0:11.43)	(0:11.74)		
2	2	KING'S HALO	5	67.0	0:08.94	1:29.18 [2]	1:20.24 [4]	1:08.88 [6]	0:57.47 [6]	0:46.10 [6]	0:35.13 [5]	0:23.60 [5]	0:35.13	+5
		Ryan Wiggins		800m	Overall	(0:08.94)	(0:11.36)	(0:11.41)	(0:11.37)	(0:10.97)	(0:11.53)	(0:11.71)		
3	6	WONG WAY	3	65.6	0:08.57	1:30.03 [3]	1:21.46 [1]	1:10.21 [1]	0:58.85 [2]	0:47.58 [3]	0:36.46 [3]	0:24.79 [1]	0:36.46	+2
		Wanderson D'Avila		800m	Overall	(0:08.57)	(0:11.25)	(0:11.36)	(0:11.27)	(0:11.12)	(0:11.67)	(0:12.01)		
4	4	MERRY OLD SOUL	6	66.6	0:09.01	1:30.19 [4]	1:21.18 [5]	1:10.12 [3]	0:59.01 [3]	0:47.78 [2]	0:36.68 [2]	0:24.83 [4]	0:36.68	+6
		Isabella Teh		1200m	Overall	(0:09.01)	(0:11.06)	(0:11.11)	(0:11.23)	(0:11.10)	(0:11.85)	(0:12.22)		
5	3	IGNACIO	2	67.5	0:08.72	1:30.29 [5]	1:21.57 [2]	1:10.43 [2]	0:59.14 [1]	0:48.05 [1]	0:37.21 [1]	0:24.98 [2]	0:37.21	+8
		Pietro Romeo		800m	Overall	(0:08.72)	(0:11.14)	(0:11.29)	(0:11.09)	(0:10.84)	(0:12.23)	(0:12.35)		
6	5	OLD SALT	1	66.7	0:09.04	1:31.16 [6]	1:22.12 [6]	1:10.97 [5]	0:59.65 [5]	0:48.24 [5]	0:37.08 [6]	0:25.36 [6]	0:37.08	+1
		Chelsea Jokic		1400m	Overall	(0:09.04)	(0:11.15)	(0:11.32)	(0:11.41)	(0:11.16)	(0:11.72)	(0:12.26)		

Report Created: Tue 17 December 2024 13:55 GMT (Note: Timing is based on position data)

[] Ranking at each section and finish

-:--- No data available at this section

NA No data available

SCN Saddle cloth number

DNF Did not finish

DNT Did not track



Page 1/8



Race 1: Wedrat Chartered Accountants Class 2 Plate - 1500m

17 December 2024 - 13:33



Track Rating: Good 4, Weather: Fine, Rail Position: +1m 1050m-300m, +0m Remainder

Section Field		S				200m 0:12.04 (0:12.04)			Last 600m 0:36.03	
Rank	TAE	3 Horse/Jockey	Barrier	Top Speed [km/h]	Fastest Section		Margin			Distance Travelled [m]
1	1	CANDLELIT	4	65.5	0:08.92	0:12.04 [1]	1:29.11		0:35.21	
		Jackson Murphy		1400m	Overall	(0:12.04)				
2	2	KING'S HALO	5	67.0	0:08.94	0:11.89 [3]	0.38L		0:35.13	+5
		Ryan Wiggins		800m	Overall	(0:11.89)				
3	6	WONG WAY	3	65.6	0:08.57	0:12.78 [2]	5.37L		0:36.46	+2
		Wanderson D'Avila		800m	Overall	(0:12.78)				
4	4	MERRY OLD SOUL	6	66.6	0:09.01	0:12.61 [4]	6.33L		0:36.68	+6
		Isabella Teh		1200m	Overall	(0:12.61)				
5	3	IGNACIO	2	67.5	0:08.72	0:12.63 [5]	6.91L		0:37.21	+8
		Pietro Romeo		800m	Overall	(0:12.63)				
6	5	OLD SALT	1	66.7	0:09.04	0:13.10 [6]	12.02L		0:37.08	+1
		Chelsea Jokic		1400m	Overall	(0:13.10)				

Report Created: Tue 17 December 2024 13:55 GMT (Note: Timing is based on position data)

[] Ranking at each section and finish

-:--.-- No data available at this section

NA No data available

SCN Saddle cloth number DNF Did not finish

T Did not finisi

DNT Did not track



Page 2/8

Horse/Jockey Name	Candlelit
Final Rank	1
Fastest Section Time (Section)	0:08.92 (Overall)
Top Speed [km/h] (Section)	65.5 (1400m)
Race State	Finished

Race 1: Wedrat Chartered Accountants Class 2 Plate - 1500m



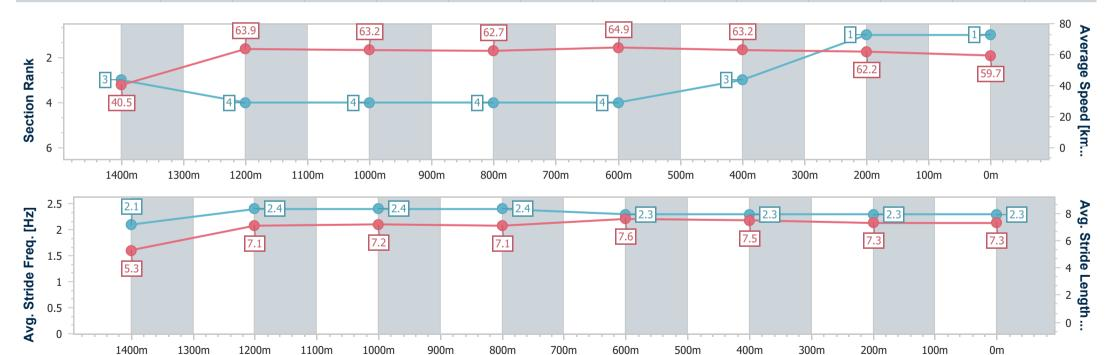
Page 3/8

17 December 2024 - 13:33 Track Rating: Good 4, Weather: Fine, Rail Position: +1m 1050m-300m, +0m Remainder

data processed by

Section	Overall	1400m	1200m	1000m	800m	600m	400m	200m	
Section Times	1:29.11 [1] (0:08.92)	1:20.19 [3] (0:11.24)	1:08.95 [4] (0:11.27)	0:57.68 [4] (0:11.38)	0:46.30 [4] (0:11.09)	0:35.21 [4] (0:11.43)	0:23.78 [3] (0:11.74)	0:12.04 [1] (0:12.04)	
Average Speed [km/h]	40.5	63.9	63.2	62.7	64.9	63.2	62.2	59.7	
Top Speed [km/h]	60.4	65.5	64.2	64.7	65.3	64.1	64.0	61.2	
Avg. Dist. to Rail [m]	3.7	1.6	2.9	1.2	0.6	1.0	6.1	7.0	
Avg. Stride Freq. [Hz]	2.1	2.4	2.4	2.4	2.3	2.3	2.3	2.3	
Avg. Stride Length [m]	5.3	7.1	7.2	7.1	7.6	7.5	7.3	7.3	

RACING



Report Created: Tue 17 December 2024 13:55 GMT+10

[] Ranking at each section and finish

-:--- No data available at this section

NA No data available

Horse/Jockey Name	King's Halo
Final Rank	2
Fastest Section Time (Section)	0:08.94 (Overall)
Top Speed [km/h] (Section)	67.0 (800m)
Race State	Finished

Ladbrokes Cannon Park QLD Professional

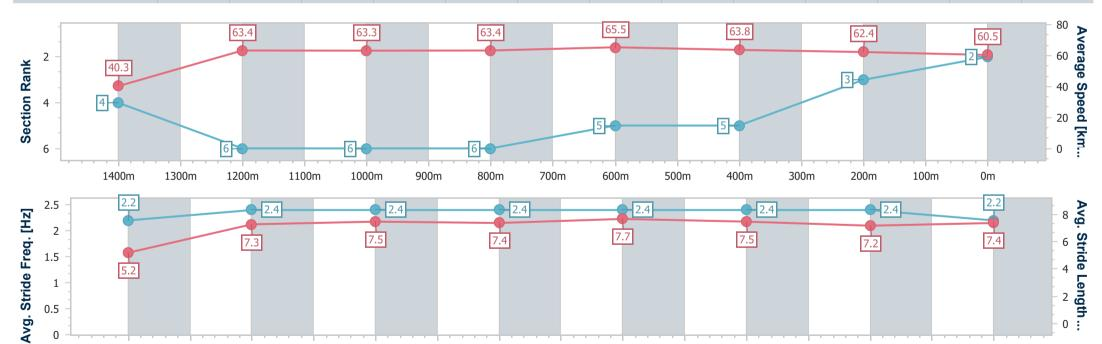
Race 1: Wedrat Chartered Accountants Class 2 Plate - 1500m



17 December 2024 - 13:33 Track Rating: Good 4, Weather: Fine, Rail Position: +1m 1050m-300m, +0m Remainder

Section	Overall	1400m	1200m	1000m	800m	600m	400m	200m			
Section Times	1:29.18 [2] (0:08.94)	1:20.24 [4] (0:11.36)	1:08.88 [6] (0:11.41)	0:57.47 [6] (0:11.37)	0:46.10 [6] (0:10.97)	0:35.13 [5] (0:11.53)	0:23.60 [5] (0:11.71)	0:11.89 [3] (0:11.89)			
Average Speed [km/h]	40.3	63.4	63.3	63.4	65.5	63.8	62.4	60.5			
Top Speed [km/h]	59.9	66.3	65.0	65.6	67.0	65.4	63.6	62.6			
Avg. Dist. to Rail [m]	3.4	0.5	1.0	1.0	1.2	3.0	6.3	6.2			
Avg. Stride Freq. [Hz]	2.2	2.4	2.4	2.4	2.4	2.4	2.4	2.2			
Avg. Stride Length [m]	5.2	7.3	7.5	7.4	7.7	7.5	7.2	7.4			

RACING



700m

600m

500m

400m

300m

200m

data processed by

100m

0m

Page 4/8

Report Created: Tue 17 December 2024 13:55 GMT+10

1300m

1200m

1100m

1000m

900m

800m

[] Ranking at each section and finish

1400m

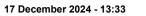
No data available at this section $\{a_i^*\}_{i=1,\dots,n-1}$

NA No data available

Horse/Jockey Name	Wong Way
Final Rank	3
Fastest Section Time (Section)	0:08.57 (Overall)
Top Speed [km/h] (Section)	65.6 (800m)
Race State	Finished

Ladbrokes Cannon Park QLD Professional

Race 1: Wedrat Chartered Accountants Class 2 Plate - 1500m



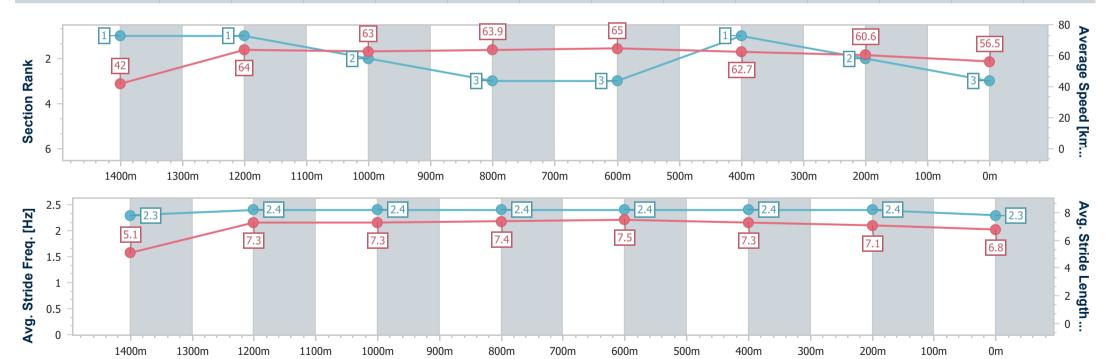
data processed by

Page 5/8

Track Rating: Good 4, Weather: Fine, Rail Position: +1m 1050m-300m, +0m Remainder

Section	Overall	1400m	1200m	1000m	800m	600m	400m	200m			
Section Times	1:30.03 [3] (0:08.57)	1:21.46 [1] (0:11.25)	1:10.21 [1] (0:11.36)	0:58.85 [2] (0:11.27)	0:47.58 [3] (0:11.12)	0:36.46 [3] (0:11.67)	0:24.79 [1] (0:12.01)	0:12.78 [2] (0:12.78)			
Average Speed [km/h]	42.0	64.0	63.0	63.9	65.0	62.7	60.6	56.5			
Top Speed [km/h]	61.2	65.5	64.3	65.6	65.6	64.5	62.4	59.1			
Avg. Dist. to Rail [m]	0.9	1.7	1.8	1.1	2.2	2.6	3.5	2.7			
Avg. Stride Freq. [Hz]	2.3	2.4	2.4	2.4	2.4	2.4	2.4	2.3			
Avg. Stride Length [m]	5.1	7.3	7.3	7.4	7.5	7.3	7.1	6.8			

RACING



Report Created: Tue 17 December 2024 13:55 GMT+10

[] Ranking at each section and finish

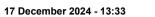
No data available at this section $\{a_i^*\}_{i=1,\dots,n-1}$

NA No data available

Horse/Jockey Name	Merry Old Soul
Final Rank	4
Fastest Section Time (Section)	0:09.01 (Overall)
Top Speed [km/h] (Section)	66.6 (1200m)
Race State	Finished

Ladbrokes Cannon Park QLD Professional

Race 1: Wedrat Chartered Accountants Class 2 Plate - 1500m



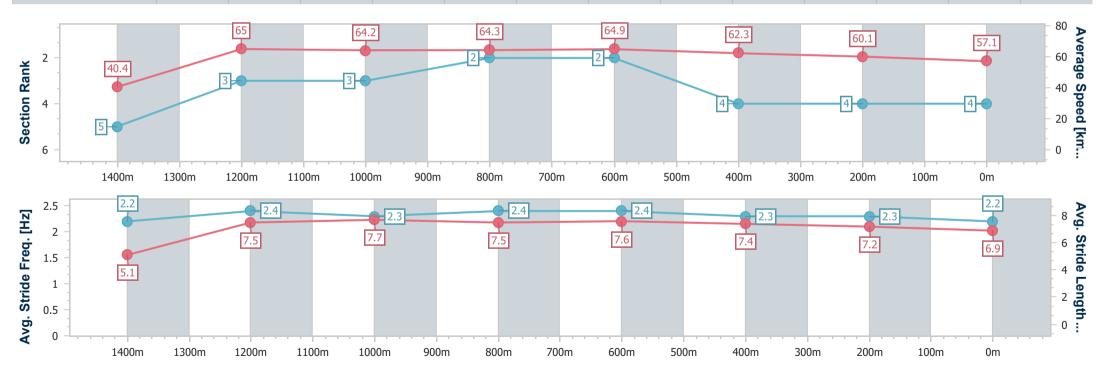
Page 6/8

Track Rating: Good 4, Weather: Fine, Rail Position: +1m 1050m-300m, +0m Remainder

data processed by

Section	Overall	1400m	1200m	1000m	800m	600m	400m	200m			
Section Times	1:30.19 [4] (0:09.01)	1:21.18 [5] (0:11.06)	1:10.12 [3] (0:11.11)	0:59.01 [3] (0:11.23)	0:47.78 [2] (0:11.10)	0:36.68 [2] (0:11.85)	0:24.83 [4] (0:12.22)	0:12.61 [4] (0:12.61)			
Average Speed [km/h]	40.4	65.0	64.2	64.3	64.9	62.3	60.1	57.1			
Top Speed [km/h]	64.1	66.3	66.6	65.2	66.0	64.4	62.4	58.1			
Avg. Dist. to Rail [m]	4.7	1.5	2.5	1.6	2.4	3.7	7.7	6.6			
Avg. Stride Freq. [Hz]	2.2	2.4	2.3	2.4	2.4	2.3	2.3	2.2			
Avg. Stride Length [m]	5.1	7.5	7.7	7.5	7.6	7.4	7.2	6.9			

RACING



Report Created: Tue 17 December 2024 13:55 GMT+10

[] Ranking at each section and finish

No data available at this section $\{a_i^*\}_{i=1,\dots,n-1}$

NA No data available

Horse/Jockey Name	Ignacio
Final Rank	5
Fastest Section Time (Section)	0:08.72 (Overall)
Top Speed [km/h] (Section)	67.5 (800m)
Race State	Finished

Race 1: Wedrat Chartered Accountants Class 2 Plate - 1500m



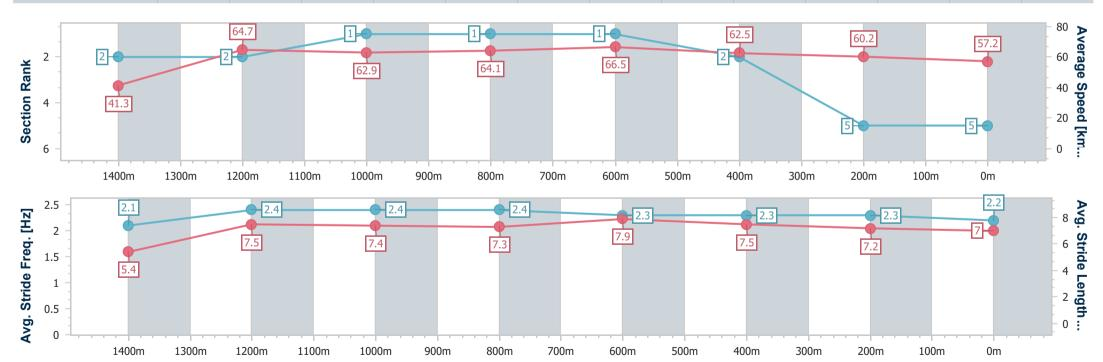
Page 7/8

17 December 2024 - 13:33 Track Rating: Good 4, Weather: Fine, Rail Position: +1m 1050m-300m, +0m Remainder

data processed by

Section	Overall	1400m	1200m	1000m	800m	600m	400m	200m			
Section Times	1:30.29 [5] (0:08.72)	1:21.57 [2] (0:11.14)	1:10.43 [2] (0:11.29)	0:59.14 [1] (0:11.09)	0:48.05 [1] (0:10.84)	0:37.21 [1] (0:12.23)	0:24.98 [2] (0:12.35)	0:12.63 [5] (0:12.63)			
Average Speed [km/h]	41.3	64.7	62.9	64.1	66.5	62.5	60.2	57.2			
Top Speed [km/h]	63.6	66.8	66.3	66.8	67.5	66.1	61.7	57.9			
Avg. Dist. to Rail [m]	1.4	3.4	3.3	2.1	2.4	8.7	8.6	5.6			
Avg. Stride Freq. [Hz]	2.1	2.4	2.4	2.4	2.3	2.3	2.3	2.2			
Avg. Stride Length [m]	5.4	7.5	7.4	7.3	7.9	7.5	7.2	7.0			

RACING



Report Created: Tue 17 December 2024 13:55 GMT+10

[] Ranking at each section and finish

-:--- No data available at this section

NA No data available

Old Salt
6
0:09.04 (Overall)
66.7 (1400m)
Finished

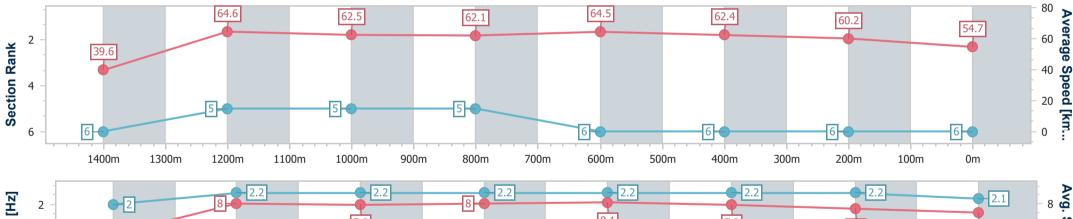
Race 1: Wedrat Chartered Accountants Class 2 Plate - 1500m

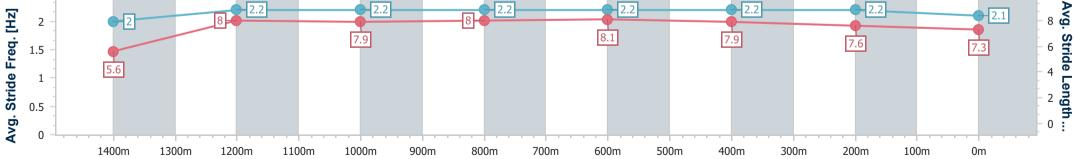


17 December 2024 - 13:33 Track Rating: Good 4, Weather: Fine, Rail Position: +1m 1050m-300m, +0m Remainder

Section	Overall	1400m	1200m	1000m	800m	600m	400m	200m		
Section Times	1:31.16 [6] (0:09.04)	1:22.12 [6] (0:11.15)	1:10.97 [5] (0:11.32)	0:59.65 [5] (0:11.41)	0:48.24 [5] (0:11.16)	0:37.08 [6] (0:11.72)	0:25.36 [6] (0:12.26)	0:13.10 [6] (0:13.10)		
Average Speed [km/h]	39.6	64.6	62.5	62.1	64.5	62.4	60.2	54.7		
Top Speed [km/h]	60.2	66.7	65.7	64.6	65.5	64.4	62.1	58.6		
Avg. Dist. to Rail [m]	4.1	5.2	5.5	2.3	0.5	2.5	7.0	8.8		
Avg. Stride Freq. [Hz]	2.0	2.2	2.2	2.2	2.2	2.2	2.2	2.1		
Avg. Stride Length [m]	5.6	8.0	7.9	8.0	8.1	7.9	7.6	7.3		

RACING





Report Created: Tue 17 December 2024 13:55 GMT+10

[] Ranking at each section and finish

-:--- No data available at this section

NA No data available



Page 8/8