

Race 6: Greenfield Energy BM75 Handicap - 1400m

17 December 2024 - 16:28



## Track Rating: Good 4, Weather: Fine, Rail Position: +1m 1050m-300m, +0m Remainder

Sectio Field 1		i				Overall 1:22.57 (0:14.03)	1200m 1:08.54 (0:10.22)	1000m 0:58.32 (0:11.14)	800m 0:47.18 (0:11.50)	600m 0:35.68 (0:11.90)	400m 0:23.78 (0:11.99)	Last 600m 0:35.68	
Rank	TAB	Horse/Jockey	Barrier	Top Speed [km/h]	Fastest Section								Distance Travelled [m]
1	4	LIDDER VALLEY	4	70.8	0:10.57	1:22.57 [1]	1:07.98 [5]	0:57.41 [7]	0:46.40 [6]	0:35.07 [6]	0:23.32 [5]	0:35.07	
		Sean Cormack		1200m	1200m	(0:14.59)	(0:10.57)	(0:11.01)	(0:11.33)	(0:11.75)	(0:11.55)		
2	7	SPIRIT MEISTER	5	70.4	0:10.27	1:22.98 [2]	1:08.62 [3]	0:58.35 [3]	0:47.27 [2]	0:35.88 [2]	0:24.00 [2]	0:35.88	-1
		Nathan Day		1200m	1200m	(0:14.36)	(0:10.27)	(0:11.08)	(0:11.39)	(0:11.88)	(0:11.88)		
3	3	INCHING CLOSER	3	70.5	0:10.27	1:23.08 [3]	1:08.59 [4]	0:58.32 [4]	0:47.27 [4]	0:35.82 [4]	0:24.08 [3]	0:35.82	-5
		Wanderson D'Avila		1200m	1200m	(0:14.49)	(0:10.27)	(0:11.05)	(0:11.45)	(0:11.74)	(0:11.78)		
4	6	MISS SEATTLE	1	70.7	0:10.35	1:23.08 [4]	1:08.80 [2]	0:58.45 [2]	0:47.27 [3]	0:35.82 [3]	0:23.99 [4]	0:35.82	-4
		Jackson Murphy		Overall	1200m	(0:14.28)	(0:10.35)	(0:11.18)	(0:11.45)	(0:11.83)	(0:11.92)		
5	2	CRYSTAL CHIEF	2	71.6	0:10.22	1:23.25 [5]	1:09.22 [1]	0:59.00 [1]	0:47.86 [1]	0:36.36 [1]	0:24.46 [1]	0:36.36	-3
		Tyler Leslight		Overall	1200m	(0:14.03)	(0:10.22)	(0:11.14)	(0:11.50)	(0:11.90)	(0:12.10)		
6	5	CASTILE	6	71.0	0:10.30	1:23.33 [6]	1:08.49 [7]	0:58.19 [6]	0:47.04 [7]	0:35.65 [7]	0:23.79 [7]	0:35.65	+1
		Chelsea Jokic		1200m	1200m	(0:14.84)	(0:10.30)	(0:11.15)	(0:11.39)	(0:11.86)	(0:11.76)		
7	1	INDICTMENT	7	71.6	0:10.21	1:24.49 [7]	1:09.67 [6]	0:59.46 [5]	0:48.50 [5]	0:37.11 [5]	0:25.20 [6]	0:37.11	-1
		Ryan Wiggins		1200m	1200m	(0:14.82)	(0:10.21)	(0:10.96)	(0:11.39)	(0:11.91)	(0:12.02)		

Report Created: Tue 17 December 2024 16:53 GMT (Note: Timing is based on position data)

[] Ranking at each section and finish

-:--- No data available at this section

NA No data available

SCN Saddle cloth number

**DNF** Did not finish

**DNT** Did not track



Page 1/9



Race 6: Greenfield Energy BM75 Handicap - 1400m

17 December 2024 - 16:28



## Track Rating: Good 4, Weather: Fine, Rail Position: +1m 1050m-300m, +0m Remainder

Sectio Field		;				200m 0:11.79 (0:11.79)			ast 600m 0:35.68	
Rank	TAB	B Horse/Jockey	Barrier	Top Speed [km/h]	Fastest Section		Margin			Distance Travelled [m]
1	4	LIDDER VALLEY	4	70.8	0:10.57	0:11.77 [2]	1:22.57		0:35.07	
		Sean Cormack		1200m	1200m	(0:11.77)				
2	7	SPIRIT MEISTER	5	70.4	0:10.27	0:12.12 [3]	2.38L		0:35.88	-1
		Nathan Day		1200m	1200m	(0:12.12)				
3	3	INCHING CLOSER	3	70.5	0:10.27	0:12.30 [1]	2.97L		0:35.82	-5
		Wanderson D'Avila		1200m	1200m	(0:12.30)				
4	6	MISS SEATTLE	1	70.7	0:10.35	0:12.07 [5]	3.02L		0:35.82	-4
		Jackson Murphy		Overall	1200m	(0:12.07)				
5	2	CRYSTAL CHIEF	2	71.6	0:10.22	0:12.36 [4]	4.01L		0:36.36	-3
		Tyler Leslight		Overall	1200m	(0:12.36)				
6	5	CASTILE	6	71.0	0:10.30	0:12.03 [6]	4.46L		0:35.65	+1
		Chelsea Jokic		1200m	1200m	(0:12.03)				
7	1	INDICTMENT	7	71.6	0:10.21	0:13.18 [7]	11.27L		0:37.11	-1
		Ryan Wiggins		1200m	1200m	(0:13.18)				

Report Created: Tue 17 December 2024 16:53 GMT (Note: Timing is based on position data)

[] Ranking at each section and finish

-:--- No data available at this section

NA No data available

SCN Saddle cloth number

**DNF** Did not finish

**DNT** Did not track



Page 2/9

Horse/Jockey Name	Lidder Valley
Final Rank	1
Fastest Section Time (Section)	0:10.57 (1200m)
Top Speed [km/h] (Section)	70.8 (1200m)
Race State	Finished

Race 6: Greenfield Energy BM75 Handicap - 1400m 17 December 2024 - 16:28

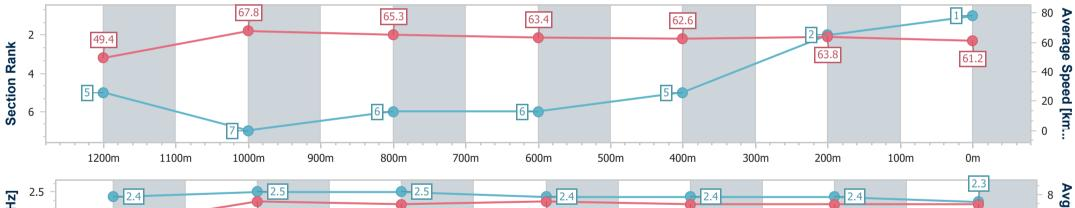


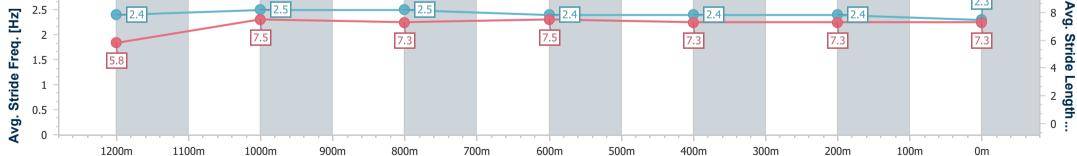
Page 3/9

Track Rating: Good 4, Weather: Fine, Rail Position: +1m 1050m-300m, +0m Remainder

data processed by

Section	Overall	1200m	1000m	800m	600m	400m	200m
Section Times	1:22.57 [1] (0:14.59)	1:07.98 [5] (0:10.57)	0:57.41 [7] (0:11.01)	0:46.40 [6] (0:11.33)	0:35.07 [6] (0:11.75)	0:23.32 [5] (0:11.55)	0:11.77 [2] (0:11.77)
Average Speed [km/h]	49.4	67.8	65.3	63.4	62.6	63.8	61.2
Top Speed [km/h]	70.7	70.8	65.8	64.7	63.5	64.6	64.0
Avg. Dist. to Rail [m]	4.3	0.8	0.8	0.2	2.7	9.3	9.7
Avg. Stride Freq. [Hz]	2.4	2.5	2.5	2.4	2.4	2.4	2.3
Avg. Stride Length [m]	5.8	7.5	7.3	7.5	7.3	7.3	7.3





Report Created: Tue 17 December 2024 16:53 GMT+10

[] Ranking at each section and finish

-:--- No data available at this section

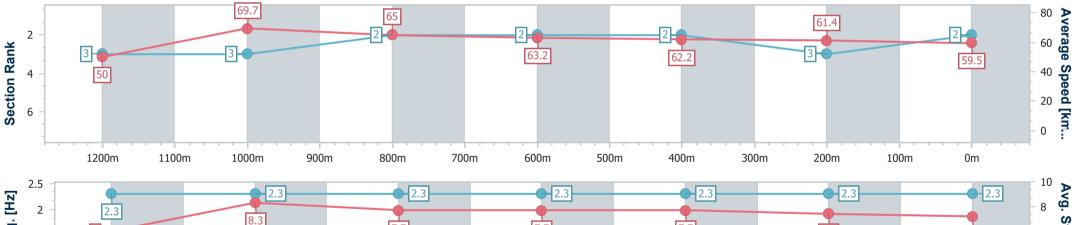
Horse/Jockey Name	Spirit Meister
Final Rank	2
Fastest Section Time (Section)	0:10.27 (1200m)
Top Speed [km/h] (Section)	70.4 (1200m)
Race State	Finished

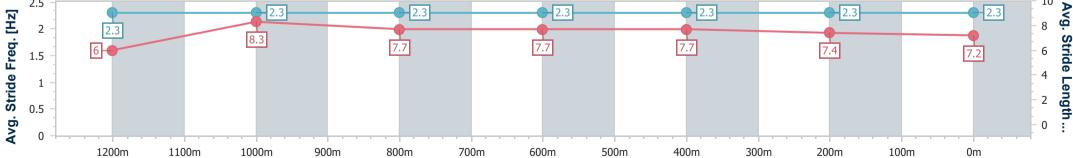
Race 6: Greenfield Energy BM75 Handicap - 1400m 17 December 2024 - 16:28



Track Rating: Good 4, Weather: Fine, Rail Position: +1m 1050m-300m, +0m Remainder

Section	Overall	1200m	1000m	800m	600m	400m	200m
Section Times	1:22.98 [2] (0:14.36)	1:08.62 [3] (0:10.27)	0:58.35 [3] (0:11.08)	0:47.27 [2] (0:11.39)	0:35.88 [2] (0:11.88)	0:24.00 [2] (0:11.88)	0:12.12 [3] (0:12.12)
Average Speed [km/h]	50.0	69.7	65.0	63.2	62.2	61.4	59.5
Top Speed [km/h]	69.7	70.4	68.6	64.3	63.3	62.8	60.7
Avg. Dist. to Rail [m]	3.8	1.4	1.2	3.5	3.9	5.9	6.7
Avg. Stride Freq. [Hz]	2.3	2.3	2.3	2.3	2.3	2.3	2.3
Avg. Stride Length [m]	6.0	8.3	7.7	7.7	7.7	7.4	7.2





Report Created: Tue 17 December 2024 16:53 GMT+10

[] Ranking at each section and finish

-:--- No data available at this section

NA No data available



Page 4/9

Horse/Jockey Name	Inching Closer
Final Rank	3
Fastest Section Time (Section)	0:10.27 (1200m)
Top Speed [km/h] (Section)	70.5 (1200m)
Race State	Finished

Race 6: Greenfield Energy BM75 Handicap - 1400m 17 December 2024 - 16:28

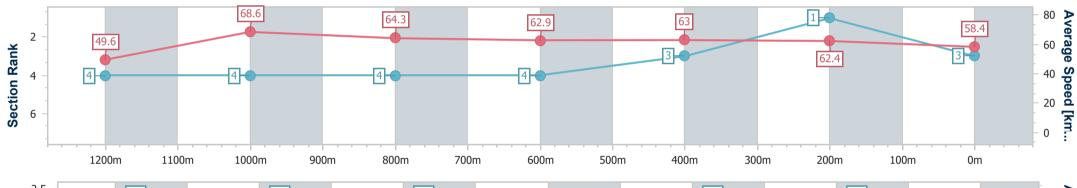


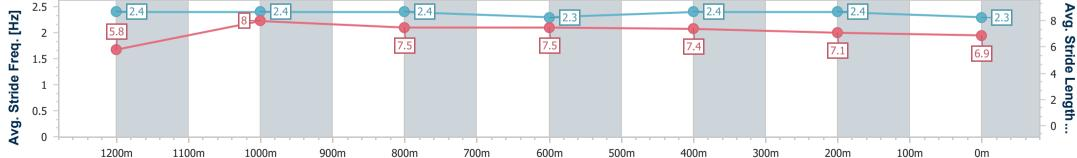
Page 5/9

Track Rating: Good 4, Weather: Fine, Rail Position: +1m 1050m-300m, +0m Remainder

data processed by

Section	Overall	1200m	1000m	800m	600m	400m	200m			
Section Times	1:23.08 [3] (0:14.49)	1:08.59 [4] (0:10.27)	0:58.32 [4] (0:11.05)	0:47.27 [4] (0:11.45)	0:35.82 [4] (0:11.74)	0:24.08 [3] (0:11.78)	0:12.30 [1] (0:12.30)			
Average Speed [km/h]	49.6	68.6	64.3	62.9	63.0	62.4	58.4			
Top Speed [km/h]	69.6	70.5	67.0	64.1	63.8	64.0	61.4			
Avg. Dist. to Rail [m]	6.0	5.2	2.5	2.5	3.9	6.9	9.2			
Avg. Stride Freq. [Hz]	2.4	2.4	2.4	2.3	2.4	2.4	2.3			
Avg. Stride Length [m]	5.8	8.0	7.5	7.5	7.4	7.1	6.9			





Report Created: Tue 17 December 2024 16:53 GMT+10

[] Ranking at each section and finish

-:--- No data available at this section

Horse/Jockey Name	Miss Seattle
Final Rank	4
Fastest Section Time (Section)	0:10.35 (1200m)
Top Speed [km/h] (Section)	70.7 (Overall)
Race State	Finished

Race 6: Greenfield Energy BM75 Handicap - 1400m 17 December 2024 - 16:28

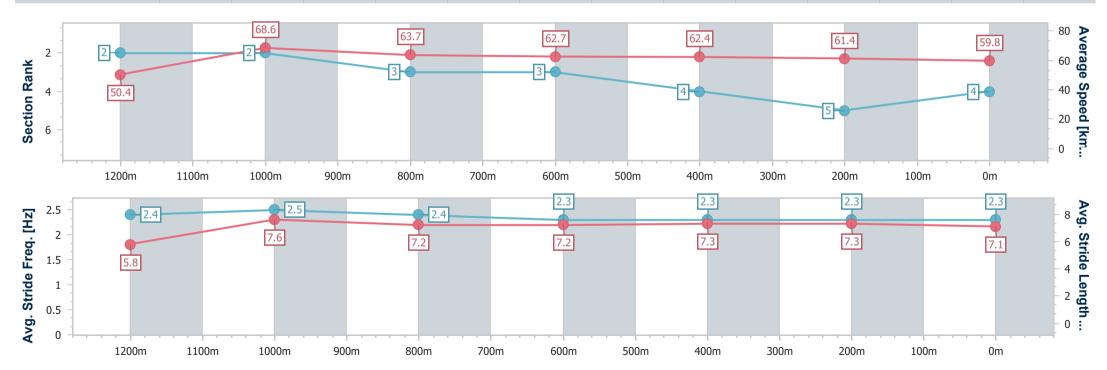


Page 6/9

Track Rating: Good 4, Weather: Fine, Rail Position: +1m 1050m-300m, +0m Remainder

data processed by

	Section	Overall	1200m	1000m	800m	600m	400m	200m				
	Section Times	1:23.08 [4] (0:14.28)	1:08.80 [2] (0:10.35)	0:58.45 [2] (0:11.18)	0:47.27 [3] (0:11.45)	0:35.82 [3] (0:11.83)	0:23.99 [4] (0:11.92)	0:12.07 [5] (0:12.07)				
4	Average Speed [km/h]	50.4	68.6	63.7	62.7	62.4	61.4	59.8				
	Top Speed [km/h]	70.7	70.5	66.8	63.2	64.1	63.2	61.7				
	Avg. Dist. to Rail [m]	5.4	3.3	1.4	0.7	3.0	6.2	5.9				
	Avg. Stride Freq. [Hz]	2.4	2.5	2.4	2.3	2.3	2.3	2.3				
-	Avg. Stride Length [m]	5.8	7.6	7.2	7.2	7.3	7.3	7.1				



Report Created: Tue 17 December 2024 16:53 GMT+10

[] Ranking at each section and finish

-:--- No data available at this section

Crystal Chief
5
0:10.22 (1200m)
71.6 (Overall)
Finished

Race 6: Greenfield Energy BM75 Handicap - 1400m 17 December 2024 - 16:28

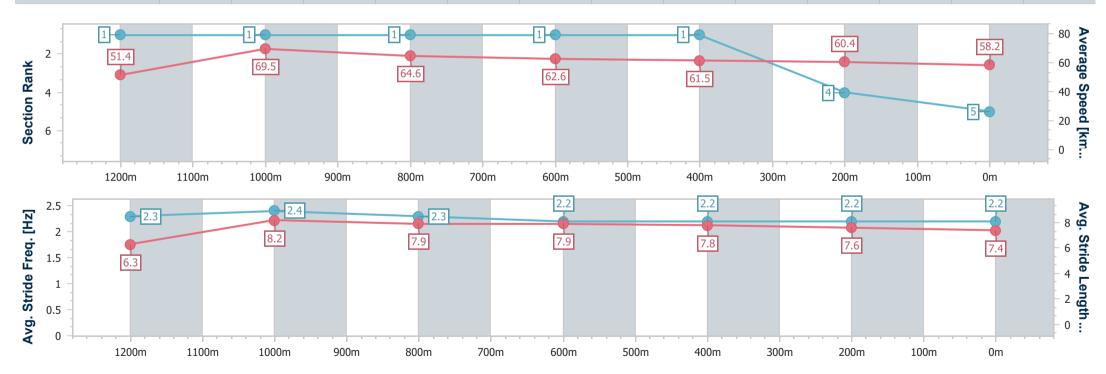


Page 7/9

Track Rating: Good 4, Weather: Fine, Rail Position: +1m 1050m-300m, +0m Remainder

data processed by

Section	Overall	1200m	1000m	800m	600m	400m	200m			
Section Times	1:23.25 [5] (0:14.03)	1:09.22 [1] (0:10.22)	0:59.00 [1] (0:11.14)	0:47.86 [1] (0:11.50)	0:36.36 [1] (0:11.90)	0:24.46 [1] (0:12.10)	0:12.36 [4] (0:12.36)			
Average Speed [km/h]	51.4	69.5	64.6	62.6	61.5	60.4	58.2			
Top Speed [km/h]	71.6	71.4	66.5	63.5	62.7	61.7	59.7			
Avg. Dist. to Rail [m]	4.7	2.7	1.3	1.2	2.5	4.1	2.2			
Avg. Stride Freq. [Hz]	2.3	2.4	2.3	2.2	2.2	2.2	2.2			
Avg. Stride Length [m]	6.3	8.2	7.9	7.9	7.8	7.6	7.4			



Report Created: Tue 17 December 2024 16:53 GMT+10

[] Ranking at each section and finish

-:--.- No data available at this section

Horse/Jockey Name	Castile
Final Rank	6
Fastest Section Time (Section)	0:10.30 (1200m)
Top Speed [km/h] (Section)	71.0 (1200m)
Race State	Finished

Race 6: Greenfield Energy BM75 Handicap - 1400m 17 December 2024 - 16:28

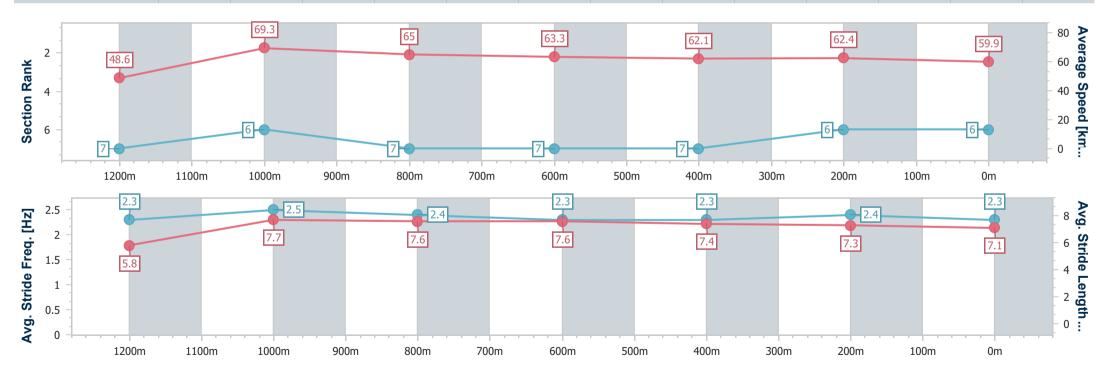


Page 8/9

Track Rating: Good 4, Weather: Fine, Rail Position: +1m 1050m-300m, +0m Remainder

data processed by

Section	Overall	1200m	1000m	800m	600m	400m	200m				
Section Times	1:23.33 [6] (0:14.84)	1:08.49 [7] (0:10.30)	0:58.19 [6] (0:11.15)	0:47.04 [7] (0:11.39)	0:35.65 [7] (0:11.86)	0:23.79 [7] (0:11.76)	0:12.03 [6] (0:12.03)				
Average Speed [km/h]	48.6	69.3	65.0	63.3	62.1	62.4	59.9				
Top Speed [km/h]	70.3	71.0	67.7	64.6	64.3	63.3	61.5				
Avg. Dist. to Rail [m]	4.0	1.7	1.7	1.7	3.2	7.9	9.3				
Avg. Stride Freq. [Hz]	2.3	2.5	2.4	2.3	2.3	2.4	2.3				
Avg. Stride Length [m]	5.8	7.7	7.6	7.6	7.4	7.3	7.1				



Report Created: Tue 17 December 2024 16:53 GMT+10

[] Ranking at each section and finish

-:--- No data available at this section

Horse/Jockey Name	Indictment
Final Rank	7
Fastest Section Time (Section)	0:10.21 (1200m)
Top Speed [km/h] (Section)	71.6 (1200m)
Race State	Finished

Race 6: Greenfield Energy BM75 Handicap - 1400m 17 December 2024 - 16:28

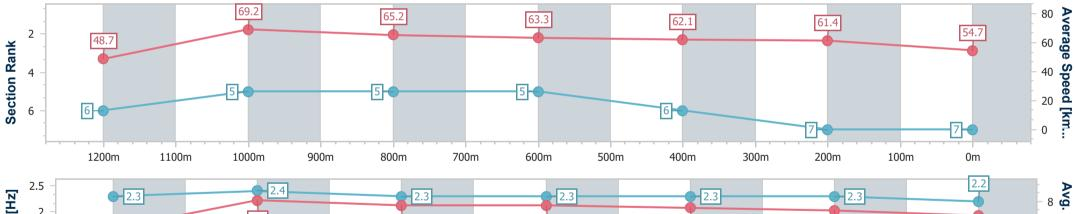


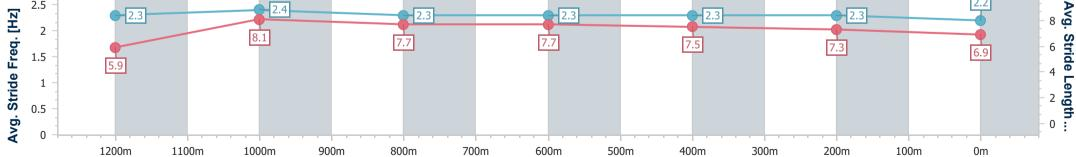
Page 9/9

Track Rating: Good 4, Weather: Fine, Rail Position: +1m 1050m-300m, +0m Remainder

data processed by

Section	Overall	1200m	1000m	800m	600m	400m	200m
Section Times	1:24.49 [7] (0:14.82)	1:09.67 [6] (0:10.21)	0:59.46 [5] (0:10.96)	0:48.50 [5] (0:11.39)	0:37.11 [5] (0:11.91)	0:25.20 [6] (0:12.02)	0:13.18 [7] (0:13.18)
Average Speed [km/h]	48.7	69.2	65.2	63.3	62.1	61.4	54.7
Top Speed [km/h]	70.9	71.6	66.5	64.1	63.8	62.7	59.9
Avg. Dist. to Rail [m]	5.9	4.9	1.4	2.6	3.9	11.3	11.9
Avg. Stride Freq. [Hz]	2.3	2.4	2.3	2.3	2.3	2.3	2.2
Avg. Stride Length [m]	5.9	8.1	7.7	7.7	7.5	7.3	6.9





Report Created: Tue 17 December 2024 16:53 GMT+10

[] Ranking at each section and finish

-:--- No data available at this section