

Race 4: GREAT NORTHERN Maiden Handicap - 1100m

18 December 2024 - 15:42



Track Rating: Heavy 8, Weather: Overcast, Rail Position: True

Section Field		5				Overall 1:06.06 (0:08.57)	1000m 0:57.49 (0:10.49)	800m 0:47.00 (0:11.14)	600m 0:35.86 (0:11.82)	400m 0:24.04 (0:12.04)	200m 0:12.00 (0:12.00)		Last 600m 0:35.86	
Rank	TAI	3 Horse/Jockey	Barrier	Top Speed [km/h]	Fastest Section							Margin		Distance Travelled [m]
1	10	AUTUMNGIRL	4	67.4	0:08.95	1:06.06 [1]	0:57.11 [10]	0:46.20 [9]	0:35.09 [9]	0:23.65 [6]	0:11.78 [4]	1:06.06	0:35.09	
		Jace McMurray		1000m	Overall	(0:08.95)	(0:10.91)	(0:11.11)	(0:11.44)	(0:11.87)	(0:11.78)			
2	13	ANDI DON'T CARE	12	69.2	0:08.57	1:06.43 [2]	0:57.86 [2]	0:47.10 [3]	0:36.01 [2]	0:24.30 [2]	0:12.34 [2]	2.13L	0:36.01	+1
		Emily Lang		1000m	Overall	(0:08.57)	(0:10.76)	(0:11.09)	(0:11.71)	(0:11.96)	(0:12.34)			
3	16	SHAQUE D'AMOUR	9	70.5	0:08.60	1:06.52 [3]	0:57.92 [3]	0:47.46 [1]	0:36.32 [1]	0:24.50 [1]	0:12.46 [1]	2.71L	0:36.32	-2
		Mark Du Plessis		1000m	Overall	(0:08.60)	(0:10.46)	(0:11.14)	(0:11.82)	(0:12.04)	(0:12.46)			
4	3	IHAVESEENTHELIGHT	2	67.7	0:08.73	1:06.60 [4]	0:57.87 [5]	0:47.02 [6]	0:35.92 [5]	0:24.23 [5]	0:12.30 [5]	3.18L	0:35.92	-1
		Ryan Maloney		1000m	Overall	(0:08.73)	(0:10.85)	(0:11.10)	(0:11.69)	(0:11.93)	(0:12.30)			
5	12	SOME STYLE	8	68.6	0:08.74	1:06.61 [5]	0:57.87 [6]	0:47.13 [4]	0:36.00 [4]	0:24.32 [3]	0:12.33 [3]	3.2L	0:36.00	+2
		Angela Jones		1000m	Overall	(0:08.74)	(0:10.74)	(0:11.13)	(0:11.68)	(0:11.99)	(0:12.33)			
6	17	SUGAR ISLAND	1	67.5	0:08.80	1:06.61 [6]	0:57.81 [7]	0:47.01 [7]	0:35.86 [6]	0:24.12 [8]	0:12.14 [7]	3.24L	0:35.86	-8
		Nathan Evans		1000m	Overall	(0:08.80)	(0:10.80)	(0:11.15)	(0:11.74)	(0:11.98)	(0:12.14)			
7	14	SEABEE	6	67.0	0:09.04	1:06.65 [7]	0:57.61 [11]	0:46.63 [10]	0:35.55 [10]	0:23.91 [9]	0:11.99 [8]	3.45L	0:35.55	-1
		Jake Bayliss		1000m	Overall	(0:09.04)	(0:10.98)	(0:11.08)	(0:11.64)	(0:11.92)	(0:11.99)			
8	6	PLATINUM GIFT	5	68.8	0:08.57	1:06.83 [8]	0:58.26 [1]	0:47.55 [2]	0:36.24 [3]	0:24.49 [4]	0:12.50 [6]	4.49L	0:36.24	-4
		Samantha Collett		1000m	Overall	(0:08.57)	(0:10.71)	(0:11.31)	(0:11.75)	(0:11.99)	(0:12.50)			
9	4	SUPREMEPERFORMANCE	10	65.9	0:09.23	1:07.22 [9]	0:57.99 [12]	0:46.84 [12]	0:35.79 [12]	0:24.22 [11]	0:12.52 [10]	6.82L	0:35.79	-3
		Boris Thornton		1000m	Overall	(0:09.23)	(0:11.15)	(0:11.05)	(0:11.57)	(0:11.70)	(0:12.52)			
10	20	PONTYPRIDD	7	68.1	0:08.85	1:07.87 [10]	0:59.02 [8]	0:48.14 [8]	0:37.01 [7]	0:25.39 [7]	0:13.17 [9]	10.62L	0:37.01	+7
		Olivia Kendal		1000m	Overall	(0:08.85)	(0:10.88)	(0:11.13)	(0:11.62)	(0:12.22)	(0:13.17)			

Scratched: Facundo (#7), Colinton (#2), Vincent (#5), Makeminemilo (#8), Daisy's Pride (#11), Siglo De Oro (#15), Careful Missile (#19), Safety Rope (#1)

Report Created: Wed 18 December 2024 16:20 GM (Note: Timing is based on position data)

- [] Ranking at each section and finish
- -:--- No data available at this section
- NA No data available

- SCN Saddle cloth number
- **DNF** Did not finish
- **DNT** Did not track



Page 1/14



Race 4: GREAT NORTHERN Maiden Handicap - 1100m

18 December 2024 - 15:42



Track Rating: Heavy 8, Weather: Overcast, Rail Position: True

Section Field		S				Overall 1:06.06 (0:08.57)	1000m 0:57.49 (0:10.49)	800m 0:47.00 (0:11.14)	600m 0:35.86 (0:11.82)	400m 0:24.04 (0:12.04)	200m 0:12.00 (0:12.00)		Last 600m 0:35.86	
Rank	TAE	3 Horse/Jockey	Barrier	Top Speed [km/h]	Fastest Section							Margin		Distance Travelled [m]
11	18	CHEMIOSMOSIS	3	67.4	0:08.71	1:08.18 [11]	0:59.47 [4]	0:48.61 [5]	0:37.25 [8]	0:25.27 [10]	0:12.65 [12]	12.44L	0:37.25	+4
		Bailey Wheeler		1000m	Overall	(0:08.71)	(0:10.86)	(0:11.36)	(0:11.98)	(0:12.62)	(0:12.65)			
12	9	PRIVET	11	66.9	0:08.91	1:08.28 [12]	0:59.37 [9]	0:48.18 [11]	0:36.93 [11]	0:25.24 [12]	0:12.84 [11]	13.07L	0:36.93	+0
		Georgina Cartwright		1000m	Overall	(0:08.91)	(0:11.19)	(0:11.25)	(0:11.69)	(0:12.40)	(0:12.84)			

Scratched: Facundo (#7), Colinton (#2), Vincent (#5), Makeminemilo (#8), Daisy's Pride (#11), Siglo De Oro (#15), Careful Missile (#19), Safety Rope (#1)

Report Created: Wed 18 December 2024 16:20 GM (Note: Timing is based on position data)

- [] Ranking at each section and finish
- -:--- No data available at this section

NA No data available

SCNSaddle cloth numberDNFDid not finish

DNT Did not track



Page 2/14

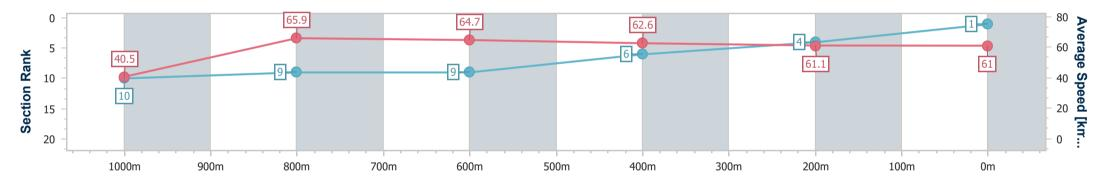
	Horse/Jockey Name	Autumngirl	
	Final Rank	1	0
	Fastest Section Time (Section)	0:08.95 (Overall)	
	Top Speed [km/h] (Section)	67.4 (1000m)	
	Race State	Finished	

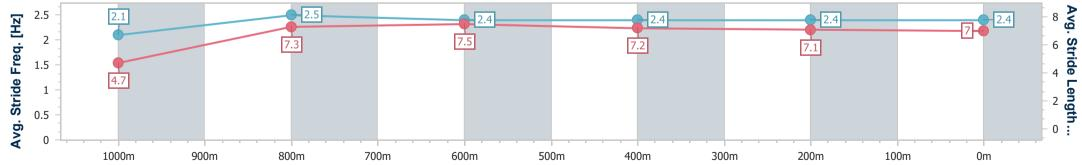
Race 4: GREAT NORTHERN Maiden Handicap - 1100m 18 December 2024 - 15:42



Track Rating: Heavy 8, Weather: Overcast, Rail Position: True

Section	Overall	1000m	800m	600m	400m	200m			
Section Times	1:06.06 [1] (0:08.95)	0:57.11 [10] (0:10.91)	0:46.20 [9] (0:11.11)	0:35.09 [9] (0:11.44)	0:23.65 [6] (0:11.87)	0:11.78 [4] (0:11.78)			
Average Speed [km/h]	40.5	65.9	64.7	62.6	61.1	61.0			
Top Speed [km/h]	61.9	67.4	65.6	64.7	62.1	62.0			
Avg. Dist. to Rail [m]	8.3	1.8	1.3	0.9	1.9	3.5			
Avg. Stride Freq. [Hz]	2.1	2.5	2.4	2.4	2.4	2.4			
Avg. Stride Length [m]	4.7	7.3	7.5	7.2	7.1	7.0			





Report Created: Wed 18 December 2024 16:20 GMT+10

[] Ranking at each section and finish

-:--- No data available at this section

NA No data available



Page 3/14

Horse/Jockey Name Final Rank Fastest Section Time (Section) Top Speed [km/h] (Section) Race State	Andi Don't Care 2 0:08.57 (Overall) 69.2 (1000m) Finished	COLIENSIAND	Ipswich QLD Professiona Race 4: GREAT NORTHERN Maiden Hand 18 December 2024 - 15:42 Track Rating: Heavy 8, Weather: Overcast, Ra
---	---	-------------	---

Professional

RN Maiden Handicap - 1100m

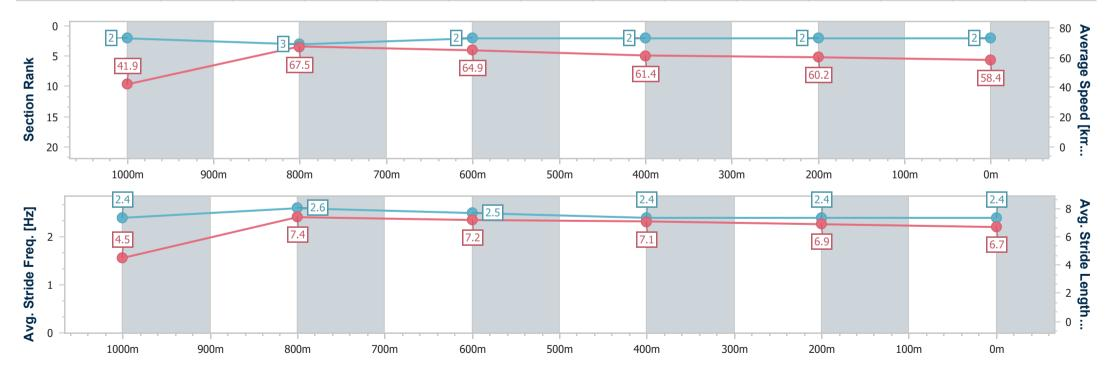


Page 4/14

er: Overcast, Rail Position: True

data processed by

Section	Overall	1000m	800m	600m	400m	200m			
Section Times	1:06.43 [2] (0:08.57)	0:57.86 [2] (0:10.76)	0:47.10 [3] (0:11.09)	0:36.01 [2] (0:11.71)	0:24.30 [2] (0:11.96)	0:12.34 [2] (0:12.34)			
Average Speed [km/h]	41.9	67.5	64.9	61.4	60.2	58.4			
Top Speed [km/h]	65.8	69.2	66.2	62.8	62.2	60.5			
Avg. Dist. to Rail [m]	16.9	5.6	0.7	0.5	1.0	2.4			
Avg. Stride Freq. [Hz]	2.4	2.6	2.5	2.4	2.4	2.4			
Avg. Stride Length [m]	4.5	7.4	7.2	7.1	6.9	6.7			



Report Created: Wed 18 December 2024 16:20 GMT+10

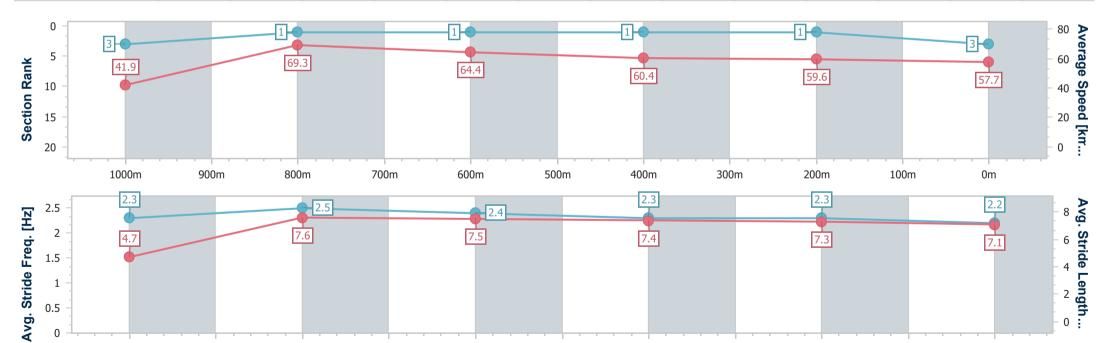
Ranking at each section and finish 11

No data available at this section -0----

NA No data available

η

Section	Overall	1000m	800m	600m	400m	200m			
Section Times	1:06.52 [3] (0:08.60)	0:57.92 [3] (0:10.46)	0:47.46 [1] (0:11.14)	0:36.32 [1] (0:11.82)	0:24.50 [1] (0:12.04)	0:12.46 [1] (0:12.46)			
Average Speed [km/h]	41.9	69.3	64.4	60.4	59.6	57.7			
Top Speed [km/h]	66.4	70.5	67.0	62.2	60.2	59.8			
Avg. Dist. to Rail [m]	13.0	4.1	1.2	1.6	0.9	0.4			
Avg. Stride Freq. [Hz]	2.3	2.5	2.4	2.3	2.3	2.2			
Avg. Stride Length [m]	4.7	7.6	7.5	7.4	7.3	7.1			



500m

400m

300m

200m

Report Created: Wed 18 December 2024 16:20 GMT+10

900m

800m

700m

600m

Ranking at each section and finish 11

1000m

No data available at this section ------

NA No data available

0



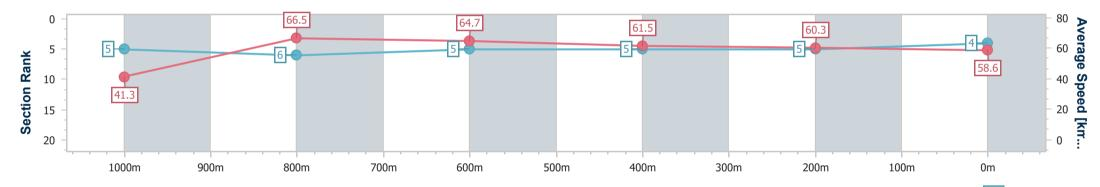
0m

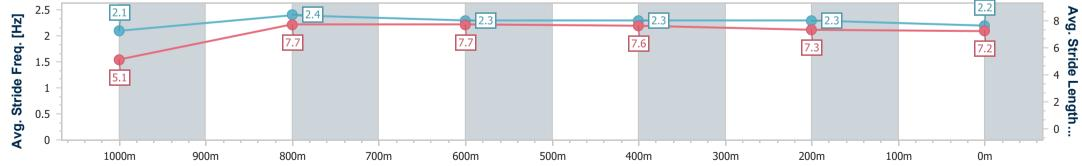
Page 5/14

100m

Final Rank Fastest Se	Section Time (Section) ed [km/h] (Section)	Ihaveseenthelight 4 0:08.73 (Overall) 67.7 (1000m) Finished	Ipswich QLD Professional Race 4: GREAT NORTHERN Maiden Handicap - 1100m 18 December 2024 - 15:42 Track Rating: Heavy 8, Weather: Overcast, Rail Position: True	lpswicl
--------------------------	---	---	---	---------

Section	Overall	1000m	800m	600m	400m	200m
Section Times	1:06.60 [4] (0:08.73)	0:57.87 [5] (0:10.85)	0:47.02 [6] (0:11.10)	0:35.92 [5] (0:11.69)	0:24.23 [5] (0:11.93)	0:12.30 [5] (0:12.30)
Average Speed [km/h]	41.3	66.5	64.7	61.5	60.3	58.6
Top Speed [km/h]	63.8	67.7	66.1	63.1	61.0	59.9
Avg. Dist. to Rail [m]	6.5	1.3	0.4	0.7	1.1	2.8
Avg. Stride Freq. [Hz]	2.1	2.4	2.3	2.3	2.3	2.2
Avg. Stride Length [m]	5.1	7.7	7.7	7.6	7.3	7.2





Report Created: Wed 18 December 2024 16:20 GMT+10

[] Ranking at each section and finish

-:--- No data available at this section

NA No data available



Page 6/14

ichturfeli

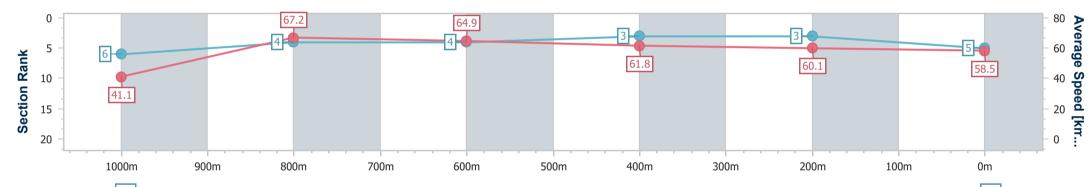
Horse/Jockey Name	Some Style	
Final Rank	5	
Fastest Section Tim	(Section) 0:08.74 (Overall)	
Top Speed [km/h] (S	ction) 68.6 (1000m)	
Race State	Finished	Tr

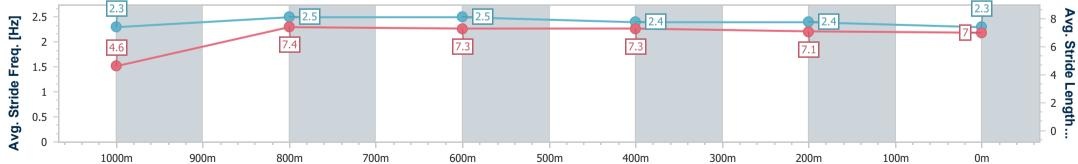
Race 4: GREAT NORTHERN Maiden Handicap - 1100m 18 December 2024 - 15:42



Track Rating: Heavy 8, Weather: Overcast, Rail Position: True

Section	Overall	1000m	800m	600m	400m	200m				
Section Times	1:06.61 [5] (0:08.74)	0:57.87 [6] (0:10.74)	0:47.13 [4] (0:11.13)	0:36.00 [4] (0:11.68)	0:24.32 [3] (0:11.99)	0:12.33 [3] (0:12.33)				
Average Speed [km/h]	41.1	67.2	64.9	61.8	60.1	58.5				
Top Speed [km/h]	63.8	68.6	67.3	63.6	61.0	61.1				
Avg. Dist. to Rail [m]	11.0	2.7	0.6	0.2	2.1	4.2				
Avg. Stride Freq. [Hz]	2.3	2.5	2.5	2.4	2.4	2.3				
Avg. Stride Length [m]	4.6	7.4	7.3	7.3	7.1	7.0				





Report Created: Wed 18 December 2024 16:20 GMT+10

[] Ranking at each section and finish

-:--- No data available at this section

NA No data available



Page 7/14

	Horse/Jockey Name Final Rank	Sugar Island 6		Ipswich QLD Professiona
	Fastest Section Time (Section)	0:08.80 (Overall)	RACING	Race 4: GREAT NORTHERN Maiden Hand
	Top Speed [km/h] (Section)	67.5 (1000m)	QUEENSLAND	18 December 2024 - 15:42
	Race State	Finished		Track Rating: Heavy 8, Weather: Overcast, Ra

IORTHERN Maiden Handicap - 1100m

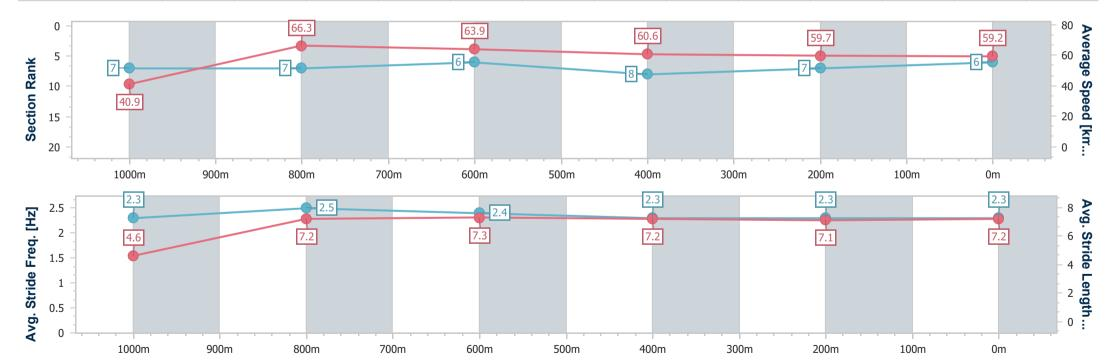


Page 8/14

data processed by

8, Weather: Overcast, Rail Position: True

Section	Overall	1000m	800m	600m	400m	200m
Section Times	1:06.61 [6] (0:08.80)	0:57.81 [7] (0:10.80)	0:47.01 [7] (0:11.15)	0:35.86 [6] (0:11.74)	0:24.12 [8] (0:11.98)	0:12.14 [7] (0:12.14)
Average Speed [km/h]	40.9	66.3	63.9	60.6	59.7	59.2
Top Speed [km/h]	63.9	67.5	66.9	62.2	61.7	60.7
Avg. Dist. to Rail [m]	3.3	1.7	2.9	2.9	1.6	4.0
Avg. Stride Freq. [Hz]	2.3	2.5	2.4	2.3	2.3	2.3
Avg. Stride Length [m]	4.6	7.2	7.3	7.2	7.1	7.2



Report Created: Wed 18 December 2024 16:20 GMT+10

Ranking at each section and finish 11

No data available at this section -0----

No data available NA

Horse/Jockey Name	Seabee
Final Rank	7
Fastest Section Time (Section)	0:09.04 (Overall)
Top Speed [km/h] (Section)	67.0 (1000m)
Race State	Finished

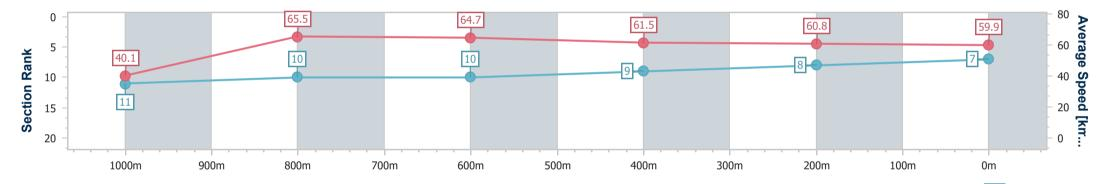
Ipswich QLD Professional

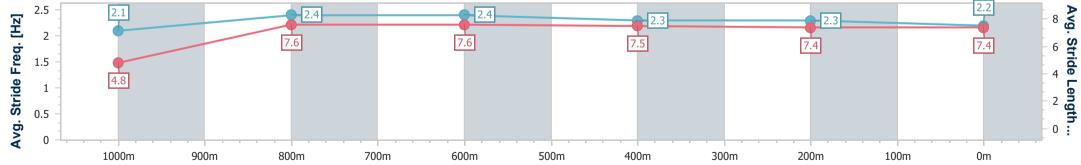
Race 4: GREAT NORTHERN Maiden Handicap - 1100m 18 December 2024 - 15:42



Track Rating: Heavy 8, Weather: Overcast, Rail Position: True

Section	Overall	1000m	800m	600m	400m	200m				
Section Times	1:06.65 [7] (0:09.04)	0:57.61 [11] (0:10.98)	0:46.63 [10] (0:11.08)	0:35.55 [10] (0:11.64)	0:23.91 [9] (0:11.92)	0:11.99 [8] (0:11.99)				
Average Speed [km/h]	40.1	65.5	64.7	61.5	60.8	59.9				
Top Speed [km/h]	61.4	67.0	66.7	62.9	61.7	61.2				
Avg. Dist. to Rail [m]	9.6	1.7	1.5	1.2	1.9	5.2				
Avg. Stride Freq. [Hz]	2.1	2.4	2.4	2.3	2.3	2.2				
Avg. Stride Length [m]	4.8	7.6	7.6	7.5	7.4	7.4				





Report Created: Wed 18 December 2024 16:20 GMT+10

11 Ranking at each section and finish

No data available at this section -0----

No data available NA



Page 9/14

Horse/Jocl	key Name	Platinum Gift		
Final Rank		8	0	
Fastest Se	ction Time (Section)	0:08.57 (Overall)		Rac
Top Speed	[km/h] (Section)	68.8 (1000m)		
Race State		Finished		Track

Race 4: GREAT NORTHERN Maiden Handicap - 1100m 18 December 2024 - 15:42

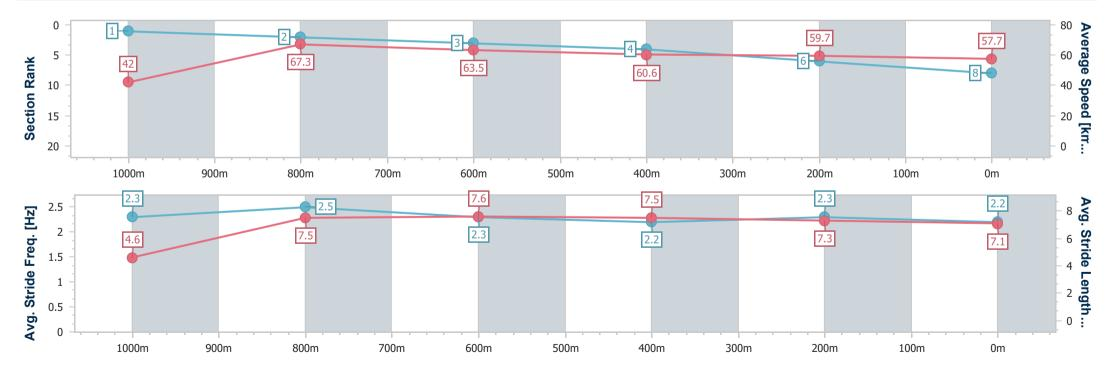


Page 10/14

data processed by

Track Rating: Heavy 8, Weather: Overcast, Rail Position: True

Section	Overall	1000m	800m	600m	400m	200m				
Section Times	1:06.83 [8] (0:08.57)	0:58.26 [1] (0:10.71)	0:47.55 [2] (0:11.31)	0:36.24 [3] (0:11.75)	0:24.49 [4] (0:11.99)	0:12.50 [6] (0:12.50)				
Average Speed [km/h]	42.0	67.3	63.5	60.6	59.7	57.7				
Top Speed [km/h]	65.3	68.8	64.8	62.7	60.6	58.9				
Avg. Dist. to Rail [m]	8.9	2.0	1.5	1.9	1.1	1.0				
Avg. Stride Freq. [Hz]	2.3	2.5	2.3	2.2	2.3	2.2				
Avg. Stride Length [m]	4.6	7.5	7.6	7.5	7.3	7.1				



Report Created: Wed 18 December 2024 16:20 GMT+10

[] Ranking at each section and finish

-:--- No data available at this section

NA No data available

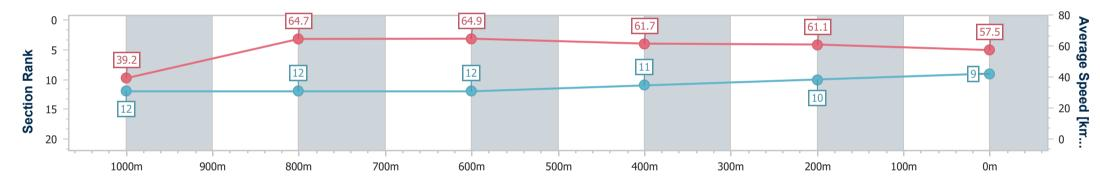
	Horse/Jockey Name	Supremeperformance		
	Final Rank	9		I
	Fastest Section Time (Section)	0:09.23 (Overall)	U	Race 4: GRE
	Top Speed [km/h] (Section)	65.9 (1000m)	RACING	
	Race State	Finished		Track Rating: H

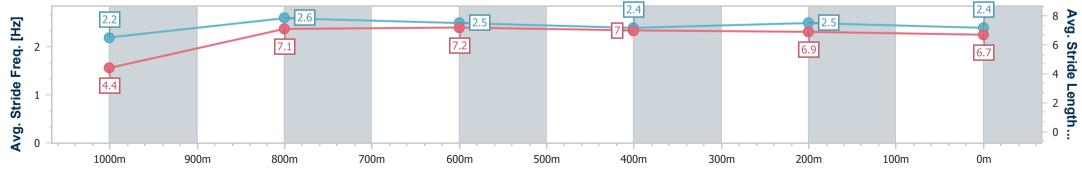
Race 4: GREAT NORTHERN Maiden Handicap - 1100m 18 December 2024 - 15:42



Track Rating: Heavy 8, Weather: Overcast, Rail Position: True

Section	Overall	1000m	800m	600m	400m	200m				
Section Times	1:07.22 [9] (0:09.23)	0:57.99 [12] (0:11.15)	0:46.84 [12] (0:11.05)	0:35.79 [12] (0:11.57)	0:24.22 [11] (0:11.70)	0:12.52 [10] (0:12.52)				
Average Speed [km/h]	39.2	64.7	64.9	61.7	61.1	57.5				
Top Speed [km/h]	61.7	65.9	65.7	64.3	62.1	60.3				
Avg. Dist. to Rail [m]	12.2	2.8	1.2	2.3	1.3	3.3				
Avg. Stride Freq. [Hz]	2.2	2.6	2.5	2.4	2.5	2.4				
Avg. Stride Length [m]	4.4	7.1	7.2	7.0	6.9	6.7				





Report Created: Wed 18 December 2024 16:20 GMT+10

[] Ranking at each section and finish

-:--- No data available at this section

NA No data available



Page 11/14

Horse/Jockey Name Final Rank Fastest Section Time (Section) Top Speed [km/h] (Section)	Pontypridd 10 0:08.85 (Overall) 68.1 (1000m)	RACING	Ipswich QLD Professiona Race 4: GREAT NORTHERN Maiden Hand 18 December 2024 - 15:42
Race State	Finished		18 December 2024 - 15:42 Track Rating: Heavy 8, Weather: Overcast, Ra

NORTHERN Maiden Handicap - 1100m

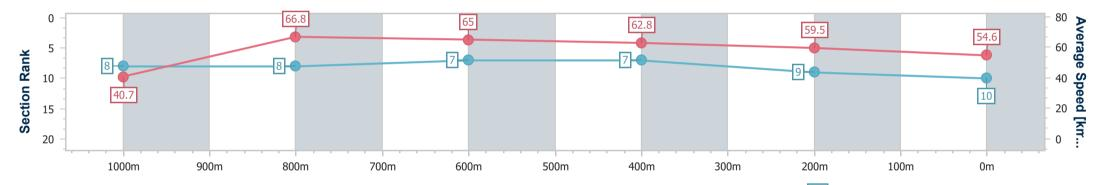


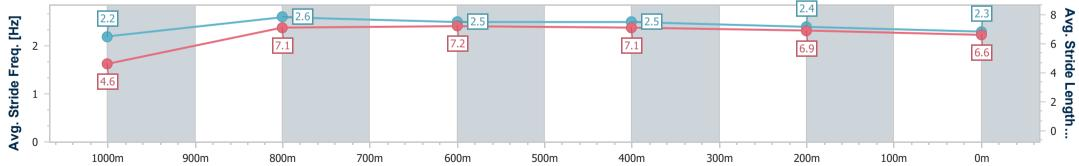
Page 12/14

data processed by

avy 8, Weather: Overcast, Rail Position: True

Section	Overall	1000m	800m	600m	400m	200m				
Section Times	1:07.87 [10] (0:08.85)	0:59.02 [8] (0:10.88)	0:48.14 [8] (0:11.13)	0:37.01 [7] (0:11.62)	0:25.39 [7] (0:12.22)	0:13.17 [9] (0:13.17)				
Average Speed [km/h]	40.7	66.8	65.0	62.8	59.5	54.6				
Top Speed [km/h]	64.1	68.1	66.7	63.6	61.5	57.9				
Avg. Dist. to Rail [m]	10.9	3.9	2.0	2.8	3.6	5.0				
Avg. Stride Freq. [Hz]	2.2	2.6	2.5	2.5	2.4	2.3				
Avg. Stride Length [m]	4.6	7.1	7.2	7.1	6.9	6.6				





Report Created: Wed 18 December 2024 16:20 GMT+10

Ranking at each section and finish 11

No data available at this section -0----

No data available NA

	Horse/Jockey Name Final Rank Fastest Section Time (Section) Top Speed [km/h] (Section) Race State	Chemiosmosis 11 0:08.71 (Overall) 67.4 (1000m) Finished	RACING	Ipswich QLD Professiona Race 4: GREAT NORTHERN Maiden Hand 18 December 2024 - 15:42 Track Rating: Heavy 8, Weather: Overcast, Rai
--	---	---	--------	--

essional

en Handicap - 1100m

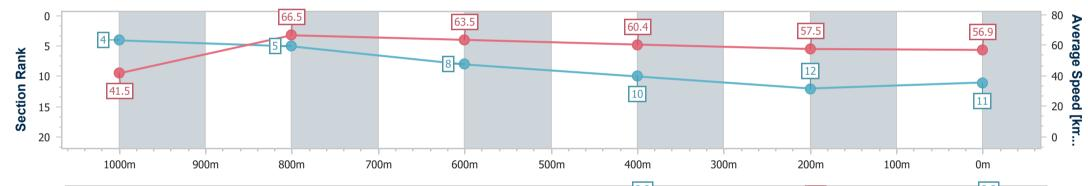


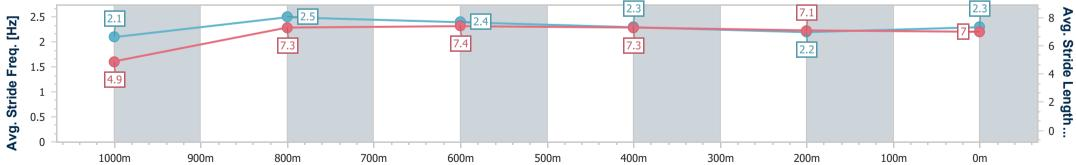
Page 13/14

cast, Rail Position: True

data processed by

Section	Overall	1000m	800m	600m	400m	200m				
Section Times	1:08.18 [11] (0:08.71)	0:59.47 [4] (0:10.86)	0:48.61 [5] (0:11.36)	0:37.25 [8] (0:11.98)	0:25.27 [10] (0:12.62)	0:12.65 [12] (0:12.65)				
Average Speed [km/h]	41.5	66.5	63.5	60.4	57.5	56.9				
Top Speed [km/h]	63.8	67.4	65.7	63.5	60.2	60.8				
Avg. Dist. to Rail [m]	7.9	2.5	1.0	1.1	3.0	4.2				
Avg. Stride Freq. [Hz]	2.1	2.5	2.4	2.3	2.2	2.3				
Avg. Stride Length [m]	4.9	7.3	7.4	7.3	7.1	7.0				





Report Created: Wed 18 December 2024 16:20 GMT+10

Ranking at each section and finish 11

No data available at this section -0----

NA No data available

	Horse/Jockey Name	Privet				
	Final Rank	12	0			
	Fastest Section Time (Section)	0:08.91 (Overall)	U			
	Top Speed [km/h] (Section)	66.9 (1000m)				
	Race State	Finished				

Race 4: GREAT NORTHERN Maiden Handicap - 1100m 18 December 2024 - 15:42

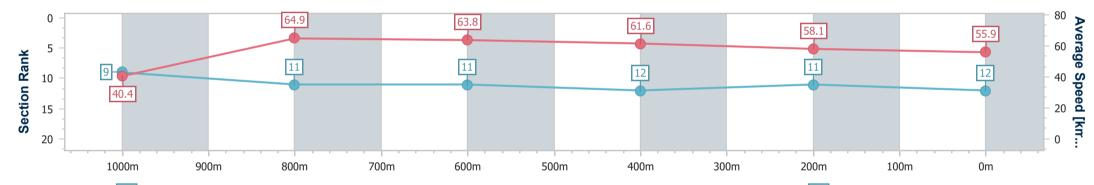


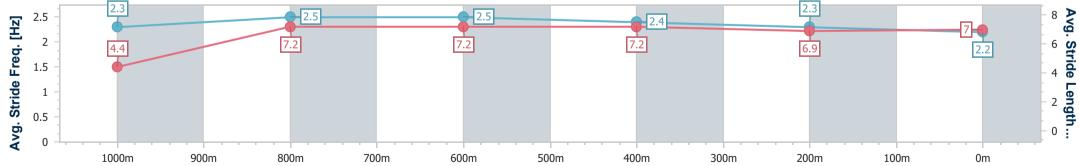
Page 14/14

data processed by

Track Rating: Heavy 8, Weather: Overcast, Rail Position: True

Section	Overall	1000m	800m	600m	400m	200m			
Section Times	1:08.28 [12] (0:08.91)	0:59.37 [9] (0:11.19)	0:48.18 [11] (0:11.25)	0:36.93 [11] (0:11.69)	0:25.24 [12] (0:12.40)	0:12.84 [11] (0:12.84)			
Average Speed [km/h]	40.4	64.9	63.8	61.6	58.1	55.9			
Top Speed [km/h]	61.0	66.9	66.2	63.6	60.4	57.6			
Avg. Dist. to Rail [m]	15.3	4.0	0.7	0.7	1.0	2.7			
Avg. Stride Freq. [Hz]	2.3	2.5	2.5	2.4	2.3	2.2			
Avg. Stride Length [m]	4.4	7.2	7.2	7.2	6.9	7.0			





Report Created: Wed 18 December 2024 16:20 GMT+10

[] Ranking at each section and finish

-:--- No data available at this section

NA No data available