

Race 5: SKY RACING QTIS Three-Year-Old Quality Handicap - 1600m



21 December 2024 - 14:37

Track Rating: Good 4, Weather: Fine, Rail Position: +4.5m Entire

Section Field		3				Overall 1:36.16 (0:13.60)	1400m 1:22.56 (0:11.00)	1200m 1:11.56 (0:11.69)	1000m 0:59.87 (0:12.57)	800m 0:47.30 (0:12.49)	600m 0:34.81 (0:11.88)	400m 0:22.93 (0:11.19)	Last 600m 0:34.81	
Rank	TAB	B Horse/Jockey	Barrier	Top Speed [km/h]	Fastest Section									Distance Travelled [m]
1	1	SAVOUR THE DREAM	5	67.4	0:10.85	1:36.16 [1]	1:22.14 [10]	1:10.89 [9]	0:58.75 [9]	0:46.22 [10]	0:34.06 [12]	0:22.29 [12]	0:34.06	
		Martin Harley		400m	400m	(0:14.02)	(0:11.25)	(0:12.14)	(0:12.53)	(0:12.16)	(0:11.77)	(0:10.85)		
2	2	RUN LUCY RUN	11	67.6	0:11.01	1:36.45 [2]	1:22.78 [3]	1:11.77 [3]	1:00.07 [2]	0:47.48 [3]	0:35.10 [1]	0:23.22 [1]	0:35.10	+0
		Damien Thornton		1400m	1400m	(0:13.67)	(0:11.01)	(0:11.70)	(0:12.59)	(0:12.38)	(0:11.88)	(0:11.19)		
3	5	SIMPLY FUN	6	67.1	0:11.03	1:36.57 [3]	1:22.96 [2]	1:11.93 [2]	1:00.13 [3]	0:47.66 [2]	0:35.12 [3]	0:23.06 [5]	0:35.12	+2
		Georgina Cartwright		1400m	1400m	(0:13.61)	(0:11.03)	(0:11.80)	(0:12.47)	(0:12.54)	(0:12.06)	(0:11.18)		
4	6	I'M HEROIC	8	66.3	0:11.13	1:36.68 [4]	1:22.08 [13]	1:10.74 [13]	0:58.76 [13]	0:46.24 [13]	0:34.76 [9]	0:23.05 [8]	0:34.76	+0
		Angela Jones		Overall	400m	(0:14.60)	(0:11.34)	(0:11.98)	(0:12.52)	(0:11.48)	(0:11.71)	(0:11.13)		
5	9	MAZIS	1	65.6	0:11.23	1:36.85 [5]	1:23.06 [5]	1:11.82 [8]	0:59.70 [8]	0:47.13 [8]	0:34.84 [10]	0:22.93 [13]	0:34.84	-1
		Ron Stewart		400m	400m	(0:13.79)	(0:11.24)	(0:12.12)	(0:12.57)	(0:12.29)	(0:11.91)	(0:11.23)		
6	13	SHERAQUAY	13	65.3	0:11.27	1:36.89 [6]	1:22.74 [11]	1:11.34 [11]	0:59.32 [11]	0:46.90 [11]	0:35.13 [8]	0:23.30 [6]	0:35.13	+4
		Cejay Graham		400m	400m	(0:14.15)	(0:11.40)	(0:12.02)	(0:12.42)	(0:11.77)	(0:11.83)	(0:11.27)		
7	10	SANCTUARY STORM	12	66.2	0:11.09	1:36.92 [7]	1:23.01 [8]	1:11.92 [6]	1:00.08 [5]	0:47.66 [5]	0:35.34 [5]	0:23.46 [4]	0:35.34	+1
		Jason Collett		1400m	1400m	(0:13.91)	(0:11.09)	(0:11.84)	(0:12.42)	(0:12.32)	(0:11.88)	(0:11.42)		
8	8	LARIDAE	4	67.3	0:11.14	1:37.04 [8]	1:23.32 [4]	1:12.18 [5]	1:00.20 [6]	0:47.64 [6]	0:35.34 [6]	0:23.30 [9]	0:35.34	-1
		Emily Lang		1400m	1400m	(0:13.72)	(0:11.14)	(0:11.98)	(0:12.56)	(0:12.30)	(0:12.04)	(0:11.31)		
9	12	JULIETA	7	67.2	0:11.04	1:37.08 [9]	1:23.26 [7]	1:12.22 [4]	1:00.41 [4]	0:47.90 [4]	0:35.56 [4]	0:23.74 [3]	0:35.56	+1
		Taylor Marshall		1400m	1400m	(0:13.82)	(0:11.04)	(0:11.81)	(0:12.51)	(0:12.34)	(0:11.82)	(0:11.34)		
10	3	CELESTIAL BLAZE	10	66.5	0:11.00	1:37.08 [10]	1:23.48 [1]	1:12.48 [1]	1:00.79 [1]	0:48.22 [1]	0:35.65 [2]	0:23.76 [2]	0:35.65	+0
		Bailey Wheeler		1400m	1400m	(0:13.60)	(0:11.00)	(0:11.69)	(0:12.57)	(0:12.57)	(0:11.89)	(0:11.43)		

Report Created: Sat 21 December 2024 14:56 GMT (Note: Timing is based on position data)

[] Ranking at each section and finish

NA

No data available at this section No data available SCN Saddle cloth number
DNF Did not finish

DNT Did not track



Page 1/17



Race 5: SKY RACING QTIS Three-Year-Old Quality Handicap - 1600m



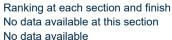
21 December 2024 - 14:37

Track Rating: Good 4, Weather: Fine, Rail Position: +4.5m Entire

Section Field		es					Overall 1:36.16 (0:13.60)	1400m 1:22.56 (0:11.00)	1200m 1:11.56 (0:11.69)	1000m 0:59.87 (0:12.57)	800m 0:47.30 (0:12.49)	600m 0:34.81 (0:11.88)	400m 0:22.93 (0:11.19)	Last 600m 0:34.81	
Rank	TA	В	Horse/Jockey	Barrier	Top Speed [km/h]	Fastest Section									Distance Travelled [m]
11	11	1	HANG OUT	9	65.4	0:11.33	1:37.60 [11]	1:23.59 [9]	1:12.26 [10]	1:00.15 [10]	0:47.71 [9]	0:35.55 [11]	0:23.81 [10]	0:35.55	+0
		,	Jag Guthmann-Chester		Overall	1400m	(0:14.01)	(0:11.33)	(0:12.11)	(0:12.44)	(0:12.16)	(0:11.74)	(0:11.39)		
12	4	1 ;	SAXINOUE	2	66.0	0:11.23	1:38.37 [12]	1:24.58 [6]	1:13.35 [7]	1:01.39 [7]	0:48.90 [7]	0:36.61 [7]	0:24.74 [7]	0:36.61	+2
		,	Andrew Mallyon		1400m	1400m	(0:13.79)	(0:11.23)	(0:11.96)	(0:12.49)	(0:12.29)	(0:11.87)	(0:11.66)		
13	7	7	WALSH BAY	3	65.8	0:11.47	1:39.27 [13]	1:25.10 [12]	1:13.62 [12]	1:01.57 [12]	0:49.06 [12]	0:37.11 [13]	0:25.42 [11]	0:37.11	+2
		ı	Kyle Wilson-Taylor		1400m	400m	(0:14.17)	(0:11.48)	(0:12.05)	(0:12.51)	(0:11.95)	(0:11.69)	(0:11.47)		

Report Created: Sat 21 December 2024 14:56 GMT (Note: Timing is based on position data)





SCN Saddle cloth number DNF Did not finish DNT

Did not track





Race 5: SKY RACING QTIS Three-Year-Old Quality Handicap - 1600m



21 December 2024 - 14:37

Track Rating: Good 4, Weather: Fine, Rail Position: +4.5m Entire

 Section
 200m
 Last 600m

 Field Times
 0:11.74 (0:11.74)
 0:34.81

						(0111111)				
Rank	TAB	B Horse/Jockey	Barrier	Top Speed [km/h]	Fastest Section		Margin			Distance Travelled [m
1	1	SAVOUR THE DREAM	5	67.4	0:10.85	0:11.44 [4]	1:36.16		0:34.06	
		Martin Harley		400m	400m	(0:11.44)				
2	2	RUN LUCY RUN	11	67.6	0:11.01	0:12.03 [1]	1.71L		0:35.10	+0
		Damien Thornton		1400m	1400m	(0:12.03)				
3	5	SIMPLY FUN	6	67.1	0:11.03	0:11.88 [3]	2.44L		0:35.12	+2
		Georgina Cartwright		1400m	1400m	(0:11.88)				
4	6	I'M HEROIC	8	66.3	0:11.13	0:11.92 [6]	3.06L		0:34.76	+0
		Angela Jones		Overall	400m	(0:11.92)				
5	9	MAZIS	1	65.6	0:11.23	0:11.70 [10]	4.09L		0:34.84	-1
		Ron Stewart		400m	400m	(0:11.70)				
6	13	SHERAQUAY	13	65.3	0:11.27	0:12.03 [7]	4.3L		0:35.13	+4
		Cejay Graham		400m	400m	(0:12.03)				
7	10	SANCTUARY STORM	12	66.2	0:11.09	0:12.04 [8]	4.49L		0:35.34	+1
		Jason Collett		1400m	1400m	(0:12.04)				
8	8	LARIDAE	4	67.3	0:11.14	0:11.99 [9]	5.22L		0:35.34	-1
		Emily Lang		1400m	1400m	(0:11.99)				
9	12	JULIETA	7	67.2	0:11.04	0:12.40 [2]	5.45L		0:35.56	+1
		Taylor Marshall		1400m	1400m	(0:12.40)				
10	3	CELESTIAL BLAZE	10	66.5	0:11.00	0:12.33 [5]	5.46L		0:35.65	+0
		Bailey Wheeler		1400m	1400m	(0:12.33)				

Report Created: Sat 21 December 2024 14:56 GMT (Note: Timing is based on position data)

[] Ranking at each section and finish
---- No data available at this section

NA

No data available at this section
No data available

SCN Saddle cloth number
DNF Did not finish
DNT Did not track





Race 5: SKY RACING QTIS Three-Year-Old Quality Handicap - 1600m



21 December 2024 - 14:37

Track Rating: Good 4, Weather: Fine, Rail Position: +4.5m Entire

Section 200m Last 600m **Field Times** 0:11.74 0:34.81 (0.1174)

						(0.11.74)			
Rank	TAB	Horse/Jockey	Barrier	Top Speed [km/h]	Fastest Section		Margin		Distance Travelled [m]
11	11	HANG OUT	9	65.4	0:11.33	0:12.42 [11]	8.5L	0:35.55	+0
		Jag Guthmann-Chester		Overall	1400m	(0:12.42)			
12	4	SAXINOUE	2	66.0	0:11.23	0:13.08 [12]	13.01L	0:36.61	+2
		Andrew Mallyon		1400m	1400m	(0:13.08)			
13	7	WALSH BAY	3	65.8	0:11.47	0:13.95 [13]	18.34L	0:37.11	+2
		Kyle Wilson-Taylor		1400m	400m	(0:13.95)			

Report Created: Sat 21 December 2024 14:56 GMT (Note: Timing is based on position data)



Ranking at each section and finish No data available at this section No data available

SCN Saddle cloth number DNF Did not finish DNT Did not track





Horse/Jockey Name	Savour The Dream
Final Rank	1
Fastest Section Time (Section)	0:10.85 (400m)
Top Speed [km/h] (Section)	67.4 (400m)
Race State	Finished



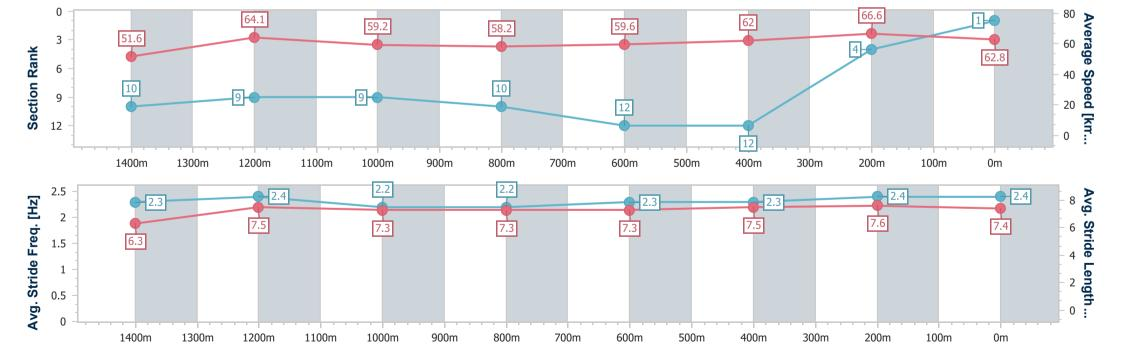
Race 5: SKY RACING QTIS Three-Year-Old Quality Handicap - 1600m



21 December 2024 - 14:37

Track Rating: Good 4, Weather: Fine, Rail Position: +4.5m Entire

Section	Overall	1400m	1200m	1000m	800m	600m	400m	200m		
Section Times	1:36.16 [1] (0:14.02)	1:22.14 [10] (0:11.25)	1:10.89 [9] (0:12.14)	0:58.75 [9] (0:12.53)	0:46.22 [10] (0:12.16)	0:34.06 [12] (0:11.77)	0:22.29 [12] (0:10.85)	0:11.44 [4] (0:11.44)		
Average Speed [km/h]	51.6	64.1	59.2	58.2	59.6	62.0	66.6	62.8		
Top Speed [km/h]	65.4	65.8	61.6	59.4	61.4	64.0	67.4	65.9		
Avg. Dist. to Rail [m]	7.8	1.9	1.7	2.1	2.0	2.7	5.5	5.8		
Avg. Stride Freq. [Hz]	2.3	2.4	2.2	2.2	2.3	2.3	2.4	2.4		
Avg. Stride Length [m]	6.3	7.5	7.3	7.3	7.3	7.5	7.6	7.4		



Report Created: Sat 21 December 2024 14:56 GMT+10

[] Ranking at each section and finish

-:--- No data available at this section

NA No data available



Page 5/17



Horse/Jockey Name	Run Lucy Run
Final Rank	2
Fastest Section Time (Section)	0:11.01 (1400m)
Top Speed [km/h] (Section)	67.6 (1400m)
Race State	Finished



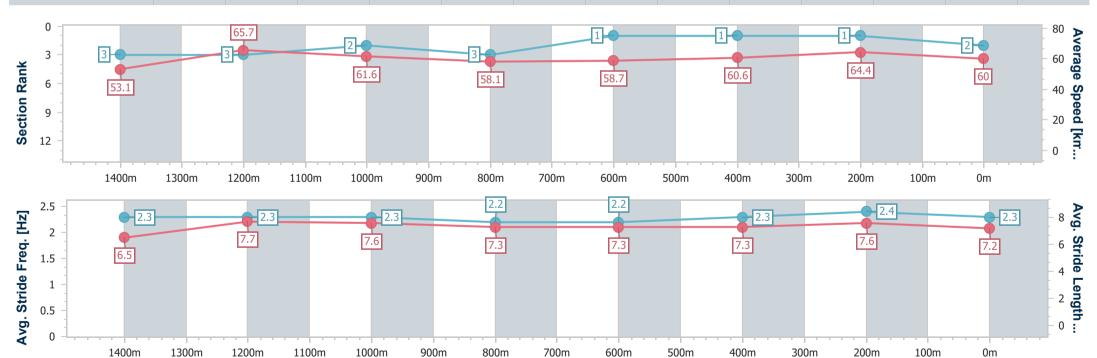
Race 5: SKY RACING QTIS Three-Year-Old Quality Handicap - 1600m



21 December 2024 - 14:37

Track Rating: Good 4, Weather: Fine, Rail Position: +4.5m Entire

Section	Overall	1400m	1200m	1000m	800m	600m	400m	200m			
Section Times	1:36.45 [2] (0:13.67)	1:22.78 [3] (0:11.01)	1:11.77 [3] (0:11.70)	1:00.07 [2] (0:12.59)	0:47.48 [3] (0:12.38)	0:35.10 [1] (0:11.88)	0:23.22 [1] (0:11.19)	0:12.03 [1] (0:12.03)			
Average Speed [km/h]	53.1	65.7	61.6	58.1	58.7	60.6	64.4	60.0			
Top Speed [km/h]	66.6	67.6	63.8	58.7	59.1	64.4	65.8	62.8			
Avg. Dist. to Rail [m]	13.3	6.4	4.0	2.9	1.6	0.9	5.0	5.8			
Avg. Stride Freq. [Hz]	2.3	2.3	2.3	2.2	2.2	2.3	2.4	2.3			
Avg. Stride Length [m]	6.5	7.7	7.6	7.3	7.3	7.3	7.6	7.2			



Report Created: Sat 21 December 2024 14:56 GMT+10

[] Ranking at each section and finish

-:--- No data available at this section

NA No data available



Page 6/17



Horse/Jockey Name Simply Fun Final Rank 3 Fastest Section Time (Section) Top Speed [km/h] (Section) 67.1 (1400m) Race State Finished



Eagle Farm QLD Professional

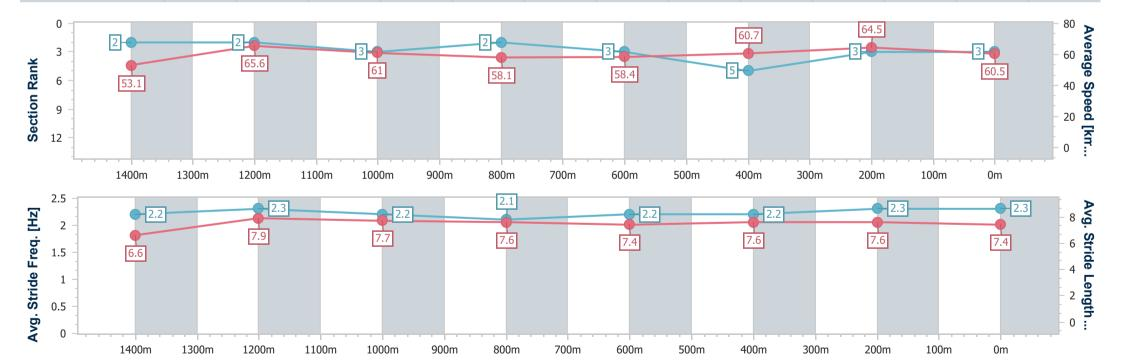
Race 5: SKY RACING QTIS Three-Year-Old Quality Handicap - 1600m



21 December 2024 - 14:37

Track Rating: Good 4, Weather: Fine, Rail Position: +4.5m Entire

Section	Overall	1400m	1200m	1000m	800m	600m	400m	200m			
Section Times	1:36.57 [3] (0:13.61)	1:22.96 [2] (0:11.03)	1:11.93 [2] (0:11.80)	1:00.13 [3] (0:12.47)	0:47.66 [2] (0:12.54)	0:35.12 [3] (0:12.06)	0:23.06 [5] (0:11.18)	0:11.88 [3] (0:11.88)			
Average Speed [km/h]	53.1	65.6	61.0	58.1	58.4	60.7	64.5	60.5			
Top Speed [km/h]	66.9	67.1	63.5	59.3	59.1	63.1	65.7	63.3			
Avg. Dist. to Rail [m]	9.5	3.6	0.7	1.9	3.6	3.2	7.5	7.5			
Avg. Stride Freq. [Hz]	2.2	2.3	2.2	2.1	2.2	2.2	2.3	2.3			
Avg. Stride Length [m]	6.6	7.9	7.7	7.6	7.4	7.6	7.6	7.4			



Report Created: Sat 21 December 2024 14:56 GMT+10

[] Ranking at each section and finish

-:--- No data available at this section

NA No data available



Page 7/17



Horse/Jockey Name I'm Heroic Final Rank 4 Fastest Section Time (Section) 0:11.13 (400m) Top Speed [km/h] (Section) 66.3 (Overall) Race State Finished



Eagle Farm QLD Professional

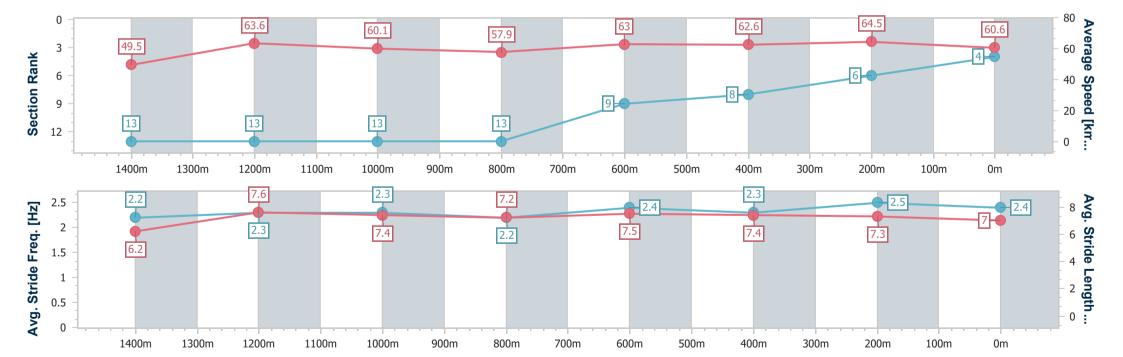
Race 5: SKY RACING QTIS Three-Year-Old Quality Handicap - 1600m



21 December 2024 - 14:37

Track Rating: Good 4, Weather: Fine, Rail Position: +4.5m Entire

Section	Overall	1400m	1200m	1000m	800m	600m	400m	200m			
Section Times	1:36.68 [4] (0:14.60)	1:22.08 [13] (0:11.34)	1:10.74 [13] (0:11.98)	0:58.76 [13] (0:12.52)	0:46.24 [13] (0:11.48)	0:34.76 [9] (0:11.71)	0:23.05 [8] (0:11.13)	0:11.92 [6] (0:11.92)			
Average Speed [km/h]	49.5	63.6	60.1	57.9	63.0	62.6	64.5	60.6			
Top Speed [km/h]	66.3	65.9	62.6	59.0	66.3	65.1	65.6	63.5			
Avg. Dist. to Rail [m]	8.5	1.9	2.6	1.6	1.4	3.3	9.9	11.0			
Avg. Stride Freq. [Hz]	2.2	2.3	2.3	2.2	2.4	2.3	2.5	2.4			
Avg. Stride Length [m]	6.2	7.6	7.4	7.2	7.5	7.4	7.3	7.0			



Report Created: Sat 21 December 2024 14:56 GMT+10

[] Ranking at each section and finish

-:--- No data available at this section

NA No data available



Page 8/17



Horse/Jockey Name	Mazis
Final Rank	5
Fastest Section Time (Section)	0:11.23 (400m)
Top Speed [km/h] (Section)	65.6 (400m)
Race State	Finished



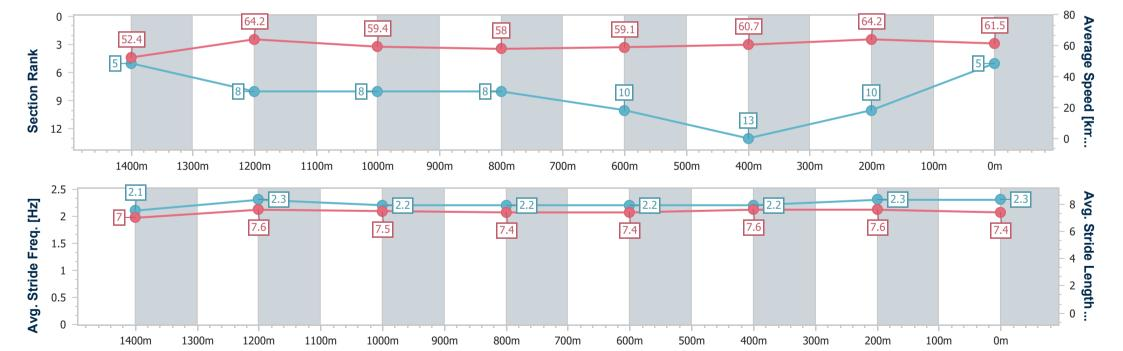
Race 5: SKY RACING QTIS Three-Year-Old Quality Handicap - 1600m



21 December 2024 - 14:37

Track Rating: Good 4, Weather: Fine, Rail Position: +4.5m Entire

Section	Overall	1400m	1200m	1000m	800m	600m	400m	200m
Section Times	1:36.85 [5] (0:13.79)	1:23.06 [5] (0:11.24)	1:11.82 [8] (0:12.12)	0:59.70 [8] (0:12.57)	0:47.13 [8] (0:12.29)	0:34.84 [10] (0:11.91)	0:22.93 [13] (0:11.23)	0:11.70 [10] (0:11.70)
Average Speed [km/h]	52.4	64.2	59.4	58.0	59.1	60.7	64.2	61.5
Top Speed [km/h]	65.2	65.2	61.1	59.5	59.7	63.1	65.6	63.3
Avg. Dist. to Rail [m]	5.7	2.3	2.5	2.5	1.8	1.0	2.2	1.3
Avg. Stride Freq. [Hz]	2.1	2.3	2.2	2.2	2.2	2.2	2.3	2.3
Avg. Stride Length [m]	7.0	7.6	7.5	7.4	7.4	7.6	7.6	7.4



Report Created: Sat 21 December 2024 14:56 GMT+10

[] Ranking at each section and finish

-:--- No data available at this section

NA No data available



Page 9/17



Horse/Jockey Name	Sheraquay
Final Rank	6
Fastest Section Time (Section)	0:11.27 (400m)
Top Speed [km/h] (Section)	65.3 (400m)
Race State	Finished



Race 5: SKY RACING QTIS Three-Year-Old Quality Handicap 1600m

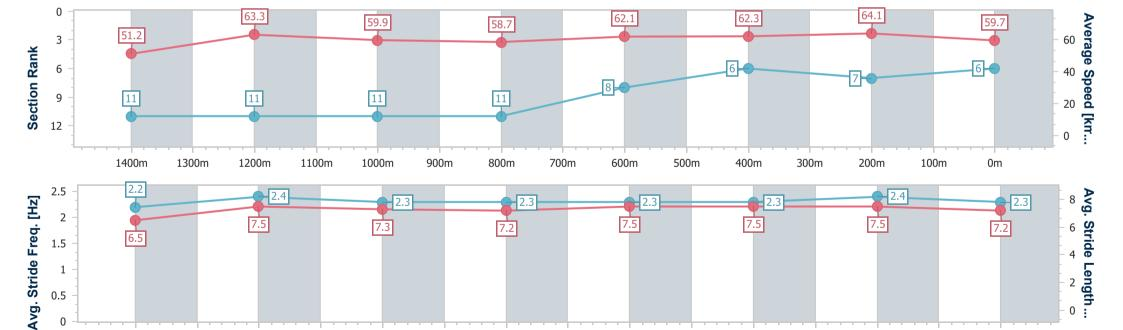


21 December 2024 - 14:37

Track Rating: Good 4, Weather: Fine, Rail Position: +4.5m Entire

400m

Section	Overall	1400m	1200m	1000m	800m	600m	400m	200m			
Section	Overall	1400111	1200111	1000111	300111	000111	400111	200111			
Section Times	1:36.89 [6] (0:14.15)	1:22.74 [11] (0:11.40)	1:11.34 [11] (0:12.02)	0:59.32 [11] (0:12.42)	0:46.90 [11] (0:11.77)	0:35.13 [8] (0:11.83)	0:23.30 [6] (0:11.27)	0:12.03 [7] (0:12.03)			
Average Speed [km/h]	51.2	63.3	59.9	58.7	62.1	62.3	64.1	59.7			
Top Speed [km/h]	64.8	65.1	62.7	60.0	63.9	63.9	65.3	62.6			
Avg. Dist. to Rail [m]	13.5	3.2	2.2	2.2	3.6	5.0	9.2	8.9			
Avg. Stride Freq. [Hz]	2.2	2.4	2.3	2.3	2.3	2.3	2.4	2.3			
Avg. Stride Length [m]	6.5	7.5	7.3	7.2	7.5	7.5	7.5	7.2			



700m

600m

500m

Report Created: Sat 21 December 2024 14:56 GMT+10

1300m

1200m

1100m

1000m

900m

800m

[] Ranking at each section and finish

No data available at this section -0----

1400m

No data available NA

0



100m

0m

Page 10/17

200m

300m



Horse/Jockey Name	Sanctuary Storm
Final Rank	7
Fastest Section Time (Section)	0:11.09 (1400m)
Top Speed [km/h] (Section)	66.2 (1400m)
Raco Stato	Finished



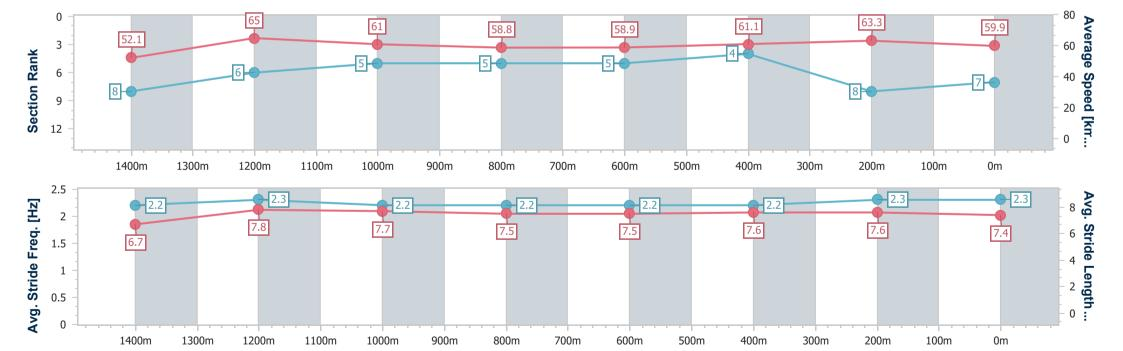
Race 5: SKY RACING QTIS Three-Year-Old Quality Handicap - 1600m



21 December 2024 - 14:37

Track Rating: Good 4, Weather: Fine, Rail Position: +4.5m Entire

											ú
Section	Overall	1400m	1200m	1000m	800m	600m	400m	200m			
Section Times	1:36.92 [7] (0:13.91)	1:23.01 [8] (0:11.09)	1:11.92 [6] (0:11.84)	1:00.08 [5] (0:12.42)	0:47.66 [5] (0:12.32)	0:35.34 [5] (0:11.88)	0:23.46 [4] (0:11.42)	0:12.04 [8] (0:12.04)			
Average Speed [km/h]	52.1	65.0	61.0	58.8	58.9	61.1	63.3	59.9			
Top Speed [km/h]	65.3	66.2	63.0	59.6	60.2	62.9	63.9	62.2			
Avg. Dist. to Rail [m]	12.6	5.1	4.0	2.6	1.4	2.6	8.9	9.8			
Avg. Stride Freq. [Hz]	2.2	2.3	2.2	2.2	2.2	2.2	2.3	2.3			
Avg. Stride Length [m]	6.7	7.8	7.7	7.5	7.5	7.6	7.6	7.4			ı



Report Created: Sat 21 December 2024 14:56 GMT+10

[] Ranking at each section and finish

-:--- No data available at this section

NA No data available



Page 11/17



Horse/Jockey Name	Laridae
Final Rank	8
Fastest Section Time (Section)	0:11.14 (1400m)
Top Speed [km/h] (Section)	67.3 (1400m)
Race State	Finished



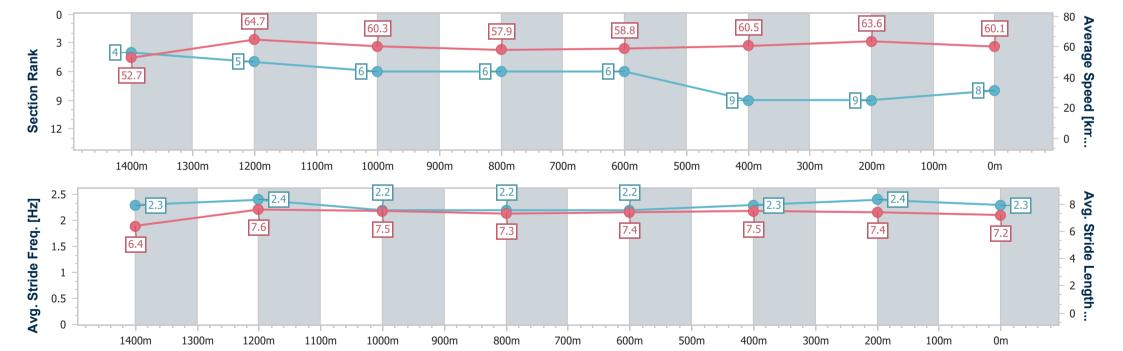
Race 5: SKY RACING QTIS Three-Year-Old Quality Handicap - 1600m



21 December 2024 - 14:37

Track Rating: Good 4, Weather: Fine, Rail Position: +4.5m Entire

Section	Overall	1400m	1200m	1000m	800m	600m	400m	200m			
Section Times	1:37.04 [8] (0:13.72)	1:23.32 [4] (0:11.14)	1:12.18 [5] (0:11.98)	1:00.20 [6] (0:12.56)	0:47.64 [6] (0:12.30)	0:35.34 [6] (0:12.04)	0:23.30 [9] (0:11.31)	0:11.99 [9] (0:11.99)			
Average Speed [km/h]	52.7	64.7	60.3	57.9	58.8	60.5	63.6	60.1			
Top Speed [km/h]	66.4	67.3	61.2	59.0	59.9	62.6	65.1	62.6			
Avg. Dist. to Rail [m]	7.4	3.3	2.3	2.4	1.3	2.2	4.3	3.2			
Avg. Stride Freq. [Hz]	2.3	2.4	2.2	2.2	2.2	2.3	2.4	2.3			
Avg. Stride Length [m]	6.4	7.6	7.5	7.3	7.4	7.5	7.4	7.2			



Report Created: Sat 21 December 2024 14:56 GMT+10

[] Ranking at each section and finish

-:--- No data available at this section

NA No data available



Page 12/17



Horse/Jockey Name	Julieta
Final Rank	9
Fastest Section Time (Section)	0:11.04 (1400m)
Top Speed [km/h] (Section)	67.2 (1400m)
Paca State	Finished



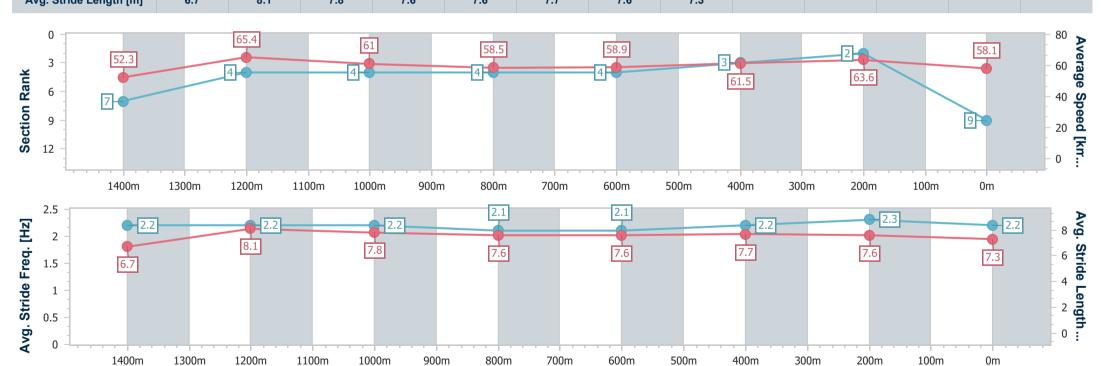
Race 5: SKY RACING QTIS Three-Year-Old Quality Handicap - 1600m



21 December 2024 - 14:37

Track Rating: Good 4, Weather: Fine, Rail Position: +4.5m Entire

Section	Overall	1400m	1200m	1000m	800m	600m	400m	200m			
Section Times	1:37.08 [9] (0:13.82)	1:23.26 [7] (0:11.04)	1:12.22 [4] (0:11.81)	1:00.41 [4] (0:12.51)	0:47.90 [4] (0:12.34)	0:35.56 [4] (0:11.82)	0:23.74 [3] (0:11.34)	0:12.40 [2] (0:12.40)			
Average Speed [km/h]	52.3	65.4	61.0	58.5	58.9	61.5	63.6	58.1			
Top Speed [km/h]	66.0	67.2	63.9	59.1	60.2	64.0	64.8	61.8			
Avg. Dist. to Rail [m]	10.3	4.2	3.0	2.9	2.0	2.4	7.3	6.8			
Avg. Stride Freq. [Hz]	2.2	2.2	2.2	2.1	2.1	2.2	2.3	2.2			
Ava Stride Length [m]	6.7	8.1	7.8	7.6	7.6	7.7	7.6	7.3			ı



Report Created: Sat 21 December 2024 14:56 GMT+10

[] Ranking at each section and finish

-:--- No data available at this section

NA No data available



Page 13/17



Horse/Jockey Name	Celestial Blaze
Final Rank	10
Fastest Section Time (Section)	0:11.00 (1400m)
Top Speed [km/h] (Section)	66.5 (1400m)
Race State	Finished



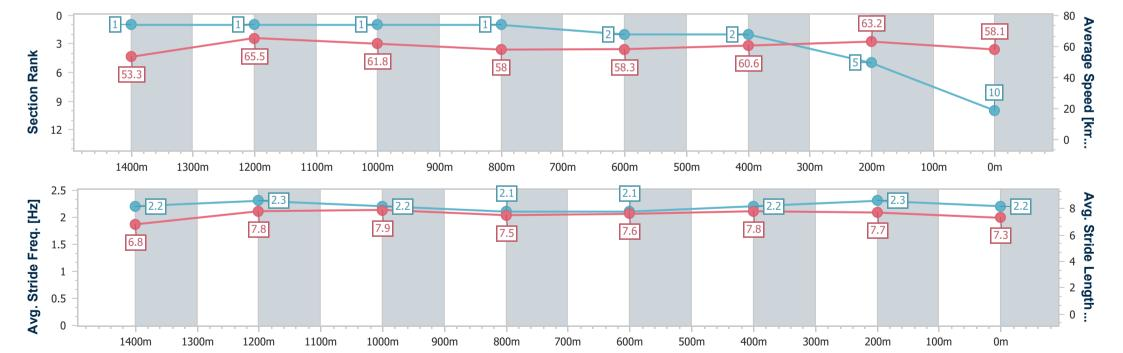
Race 5: SKY RACING QTIS Three-Year-Old Quality Handicap - 1600m



21 December 2024 - 14:37

Track Rating: Good 4, Weather: Fine, Rail Position: +4.5m Entire

Section	Overall	1400m	1200m	1000m	800m	600m	400m	200m			
Section Times	1:37.08 [10] (0:13.60)	1:23.48 [1] (0:11.00)	1:12.48 [1] (0:11.69)	1:00.79 [1] (0:12.57)	0:48.22 [1] (0:12.57)	0:35.65 [2] (0:11.89)	0:23.76 [2] (0:11.43)	0:12.33 [5] (0:12.33)			
Average Speed [km/h]	53.3	65.5	61.8	58.0	58.3	60.6	63.2	58.1			
Top Speed [km/h]	66.3	66.5	63.7	59.2	59.5	62.5	65.1	61.4			
Avg. Dist. to Rail [m]	11.5	5.0	2.2	2.8	3.5	0.9	5.2	3.6			
Avg. Stride Freq. [Hz]	2.2	2.3	2.2	2.1	2.1	2.2	2.3	2.2			
Avg. Stride Length [m]	6.8	7.8	7.9	7.5	7.6	7.8	7.7	7.3			



Report Created: Sat 21 December 2024 14:56 GMT+10

[] Ranking at each section and finish

-:--- No data available at this section

NA No data available



Page 14/17



Horse/Jockey Name Hang Out Final Rank 11 Fastest Section Time (Section) 0:11.33 (1400m) Top Speed [km/h] (Section) 65.4 (Overall) Race State Finished



Eagle Farm QLD Professional

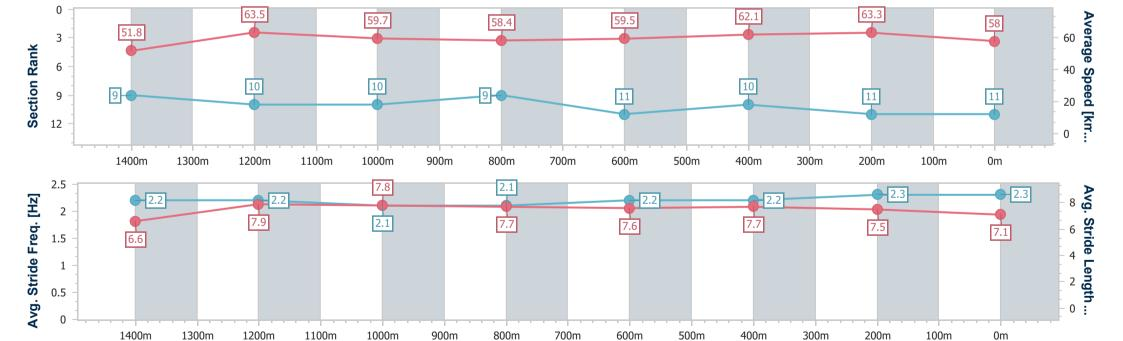
Race 5: SKY RACING QTIS Three-Year-Old Quality Handicap - 1600m



21 December 2024 - 14:37

Track Rating: Good 4, Weather: Fine, Rail Position: +4.5m Entire

Section	Overall	1400m	1200m	1000m	800m	600m	400m	200m			
Section Times	1:37.60 [11] (0:14.01)	1:23.59 [9] (0:11.33)	1:12.26 [10] (0:12.11)	1:00.15 [10] (0:12.44)	0:47.71 [9] (0:12.16)	0:35.55 [11] (0:11.74)	0:23.81 [10] (0:11.39)	0:12.42 [11] (0:12.42)			
Average Speed [km/h]	51.8	63.5	59.7	58.4	59.5	62.1	63.3	58.0			
Top Speed [km/h]	65.4	65.2	61.3	59.9	60.2	63.6	64.9	61.6			
Avg. Dist. to Rail [m]	10.2	3.3	3.0	1.6	1.4	2.8	8.2	7.7			
Avg. Stride Freq. [Hz]	2.2	2.2	2.1	2.1	2.2	2.2	2.3	2.3			
Avg. Stride Length [m]	6.6	7.9	7.8	7.7	7.6	7.7	7.5	7.1			



Report Created: Sat 21 December 2024 14:56 GMT+10

[] Ranking at each section and finish

-:--- No data available at this section

NA No data available



Page 15/17



Horse/Jockey Name	Saxinoue
Final Rank	12
Fastest Section Time (Section)	0:11.23 (1400m)
Top Speed [km/h] (Section)	66.0 (1400m)
Race State	Finished



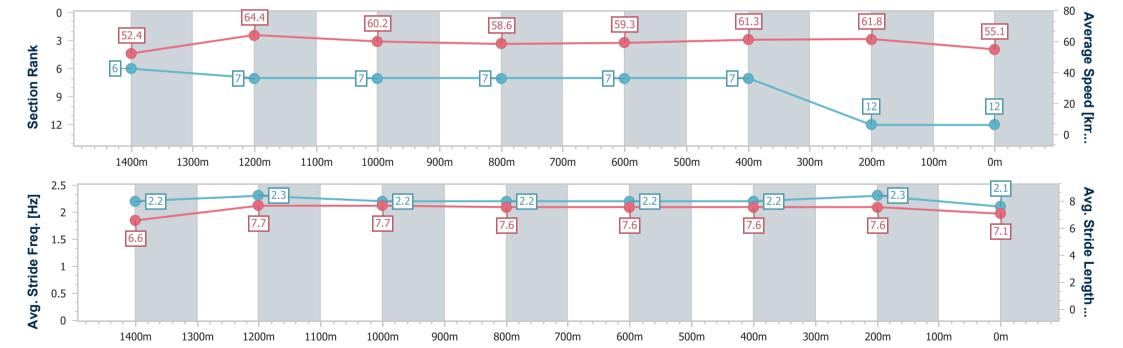
Race 5: SKY RACING QTIS Three-Year-Old Quality Handicap - 1600m



21 December 2024 - 14:37

Track Rating: Good 4, Weather: Fine, Rail Position: +4.5m Entire

Section	Overall	1400m	1200m	1000m	800m	600m	400m	200m		
Section Times	1:38.37 [12] (0:13.79)	1:24.58 [6] (0:11.23)	1:13.35 [7] (0:11.96)	1:01.39 [7] (0:12.49)	0:48.90 [7] (0:12.29)	0:36.61 [7] (0:11.87)	0:24.74 [7] (0:11.66)	0:13.08 [12] (0:13.08)		
Average Speed [km/h]	52.4	64.4	60.2	58.6	59.3	61.3	61.8	55.1		
Top Speed [km/h]	66.0	66.0	61.8	59.0	60.1	63.1	63.5	59.7		
Avg. Dist. to Rail [m]	6.6	3.0	3.1	3.2	2.6	2.6	7.1	7.7		
Avg. Stride Freq. [Hz]	2.2	2.3	2.2	2.2	2.2	2.2	2.3	2.1		
Avg. Stride Length [m]	6.6	7.7	7.7	7.6	7.6	7.6	7.6	7.1		



Report Created: Sat 21 December 2024 14:56 GMT+10

[] Ranking at each section and finish

-:--- No data available at this section

NA No data available



Page 16/17



Horse/Jockey Name Walsh Bay Final Rank 13 Fastest Section Time (Section) 0:11.47 (400m) Top Speed [km/h] (Section) 65.8 (1400m) Race State Finished



Eagle Farm QLD Professional

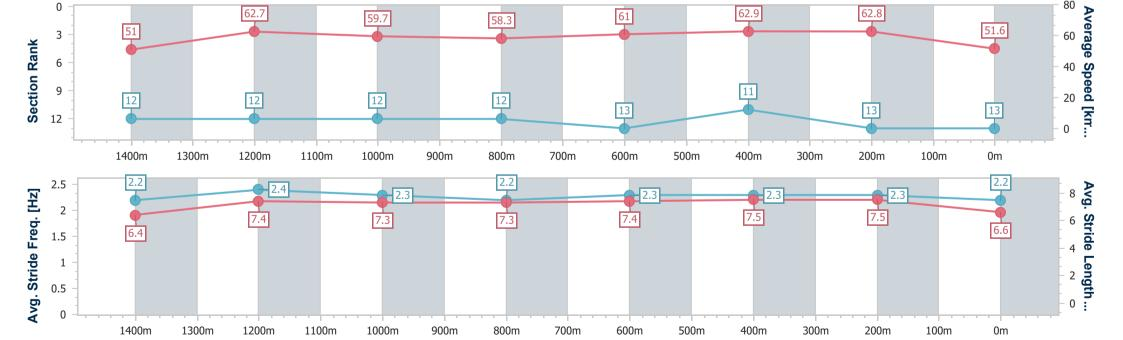
Race 5: SKY RACING QTIS Three-Year-Old Quality Handicap - 1600m



21 December 2024 - 14:37

Track Rating: Good 4, Weather: Fine, Rail Position: +4.5m Entire

Section	Overall	1400m	1200m	1000m	800m	600m	400m	200m
Section Times	1:39.27 [13] (0:14.17)	1:25.10 [12] (0:11.48)	1:13.62 [12] (0:12.05)	1:01.57 [12] (0:12.51)	0:49.06 [12] (0:11.95)	0:37.11 [13] (0:11.69)	0:25.42 [11] (0:11.47)	0:13.95 [13] (0:13.95)
Average Speed [km/h]	51.0	62.7	59.7	58.3	61.0	62.9	62.8	51.6
Top Speed [km/h]	65.3	65.8	62.8	59.1	64.5	64.5	64.8	59.5
Avg. Dist. to Rail [m]	6.7	1.8	2.4	1.9	2.7	4.4	10.3	10.3
Avg. Stride Freq. [Hz]	2.2	2.4	2.3	2.2	2.3	2.3	2.3	2.2
Avg. Stride Length [m]	6.4	7.4	7.3	7.3	7.4	7.5	7.5	6.6



Report Created: Sat 21 December 2024 14:56 GMT+10

[] Ranking at each section and finish

-:--- No data available at this section

NA No data available



Page 17/17