

Race 10: LADBROKES RACING CLUB Class 3 Plate - 1200m





Track Rating: Good 4, Weather: Fine, Rail Position: +4.5m Entire

Section Field		5				Overall 1:10.04 (0:13.12)	1000m 0:56.92 (0:10.61)	800m 0:46.31 (0:11.19)	600m 0:35.12 (0:11.33)	400m 0:23.79 (0:11.70)	200m 0:12.09 (0:12.09)		Last 600m 0:35.12	
Rank	TAE	B Horse/Jockey	Barrier	Top Speed [km/h]	Fastest Section							Margin		Distance Travelled [m]
1	1	ADDRIEL	3	67.9	0:10.89	1:10.04 [1]	0:56.39 [7]	0:45.30 [7]	0:34.10 [7]	0:22.90 [6]	0:12.01 [3]	1:10.04	0:34.10	
		Bailey Wheeler		400m	400m	(0:13.65)	(0:11.09)	(0:11.20)	(0:11.20)	(0:10.89)	(0:12.01)			
2	6	THANKYOU HENRY	11	68.8	0:10.99	1:10.30 [2]	0:56.82 [5]	0:45.62 [6]	0:34.37 [6]	0:23.09 [7]	0:12.10 [5]	1.52L	0:34.37	+6
		Ryan Maloney		Overall	400m	(0:13.48)	(0:11.20)	(0:11.25)	(0:11.28)	(0:10.99)	(0:12.10)			
3	10	MISS BAYLES	5	67.2	0:11.02	1:10.33 [3]	0:56.49 [8]	0:45.18 [9]	0:34.06 [9]	0:22.83 [9]	0:11.81 [9]	1.69L	0:34.06	+1
		Robbie Dolan		800m	400m	(0:13.84)	(0:11.31)	(0:11.12)	(0:11.23)	(0:11.02)	(0:11.81)			
4	21	TAKE A PICTURE	7	67.2	0:10.99	1:10.45 [4]	0:56.56 [9]	0:45.47 [8]	0:34.36 [8]	0:23.03 [8]	0:12.04 [6]	2.37L	0:34.36	+0
		Cody Collis		800m	400m	(0:13.89)	(0:11.09)	(0:11.11)	(0:11.33)	(0:10.99)	(0:12.04)			
5	5	TALTARNI FIELDS	8	69.3	0:10.88	1:10.45 [5]	0:57.17 [3]	0:46.29 [3]	0:34.96 [3]	0:23.56 [2]	0:12.34 [4]	2.39L	0:34.96	+2
		Cejay Graham		Overall	1000m	(0:13.28)	(0:10.88)	(0:11.33)	(0:11.40)	(0:11.22)	(0:12.34)			
6	15	CERTAINLYCAN	2	67.6	0:10.99	1:10.55 [6]	0:57.05 [6]	0:46.06 [5]	0:34.91 [4]	0:23.64 [3]	0:12.54 [2]	2.95L	0:34.91	+4
		Regan Bayliss		1000m	1000m	(0:13.50)	(0:10.99)	(0:11.15)	(0:11.27)	(0:11.10)	(0:12.54)			
7	9	TANNENBURG	9	66.9	0:11.00	1:10.85 [7]	0:56.56 [10]	0:45.56 [10]	0:34.28 [10]	0:23.11 [10]	0:12.02 [10]	4.76L	0:34.28	+1
		Jason Collett		1000m	1000m	(0:14.29)	(0:11.00)	(0:11.28)	(0:11.17)	(0:11.09)	(0:12.02)			
8	19	SHE MINE	1	69.7	0:10.99	1:10.98 [8]	0:57.53 [4]	0:46.54 [4]	0:35.29 [5]	0:23.86 [5]	0:12.47 [8]	5.5L	0:35.29	-2
		Taylor Marshall		Overall	1000m	(0:13.45)	(0:10.99)	(0:11.25)	(0:11.43)	(0:11.39)	(0:12.47)			
9	18	TARPS	10	70.9	0:10.61	1:11.03 [9]	0:57.91 [1]	0:47.30 [1]	0:36.11 [1]	0:24.78 [1]	0:13.08 [1]	5.82L	0:36.11	-1
		Jade Hampson		Overall	1000m	(0:13.12)	(0:10.61)	(0:11.19)	(0:11.33)	(0:11.70)	(0:13.08)			
10	4	RUSSIAN SUB	6	69.5	0:10.82	1:11.33 [10]	0:58.06 [2]	0:47.24 [2]	0:35.89 [2]	0:24.29 [4]	0:12.86 [7]	7.59L	0:35.89	-1
		Angela Jones		Overall	1000m	(0:13.27)	(0:10.82)	(0:11.35)	(0:11.60)	(0:11.43)	(0:12.86)			

Scratched: Liberty Steps (#7), Rose Of Shiraz (#17), Grandeur Rose (#23), Electric Arrow (#22), Epic Proportions (#2), Cressbrook (#20), Harry's Bar (#16), No Name Frank (#8), Ivan's Hero (#3), Ouroboros (#

Report Created: Sat 21 December 2024 18:02 GMT (Note: Timing is based on position data)

[] Ranking at each section and finish .:-..- No data available at this section

NA No data available

SCN Saddle cloth number
DNF Did not finish

DNT Did not track





Race 10: LADBROKES RACING CLUB Class 3 Plate - 1200m



21 December 2024 - 17:51

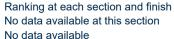
Track Rating: Good 4, Weather: Fine, Rail Position: +4.5m Entire

Section Field						Overall 1:10.04 (0:13.12)	1000m 0:56.92 (0:10.61)	800m 0:46.31 (0:11.19)	600m 0:35.12 (0:11.33)	400m 0:23.79 (0:11.70)	200m 0:12.09 (0:12.09)		Last 600m 0:35.12	
Rank	TAB	Horse/Jockey	Barrier	Top Speed [km/h]	Fastest Section							Margin		Distance Travelled [m]
11	11	HEMAN	4	66.6	0:11.13	1:11.41 [11]	0:57.09 [11]	0:45.96 [11]	0:34.80 [11]	0:23.60 [11]	0:12.32 [11]	8.05L	0:34.80	+1
		Martin Harley		800m	1000m	(0:14.32)	(0:11.13)	(0:11.16)	(0:11.20)	(0:11.28)	(0:12.32)			

Scratched: Liberty Steps (#7), Rose Of Shiraz (#17), Grandeur Rose (#23), Electric Arrow (#22), Epic Proportions (#2), Cressbrook (#20), Harry's Bar (#16), No Name Frank (#8), Ivan's Hero (#3), Ouroboros (#21), Cressbrook (#20), Harry's Bar (#16), No Name Frank (#8), Ivan's Hero (#3), Ouroboros (#21), Cressbrook (#20), Harry's Bar (#16), No Name Frank (#8), Ivan's Hero (#3), Ouroboros (#21), Cressbrook (#20), Harry's Bar (#16), No Name Frank (#8), Ivan's Hero (#3), Ouroboros (#21), Cressbrook (#22), Epic Proportions (#22), Epic Proportions (#21), Cressbrook (#20), Harry's Bar (#16), No Name Frank (#8), Ivan's Hero (#3), Ouroboros (#21), Cressbrook (#22), Epic Proportions (#22), Epic Proportions (#22), Epic Proportions (#23), Epic Proportions (#23), Epic Proportions (#24), Epic Proportions (#25), Epic Proportions (#25), Epic Proportions (#25), Epic Proportions (#26), Epic Proportions (#26), Epic Proportions (#26), Epic Proportions (#27), Epic Proportions (#27), Epic Proportions (#27), Epic Proportions (#27), Epic Proportions (#28), Epic Proportion

Report Created: Sat 21 December 2024 18:02 GMT (Note: Timing is based on position data)





SCN Saddle cloth number
DNF Did not finish

Did not track

DNT





Horse/Jockey Name	Addriel
Final Rank	1
Fastest Section Time (Section)	0:10.89 (400m)
Top Speed [km/h] (Section)	67.9 (400m)
Race State	Finished



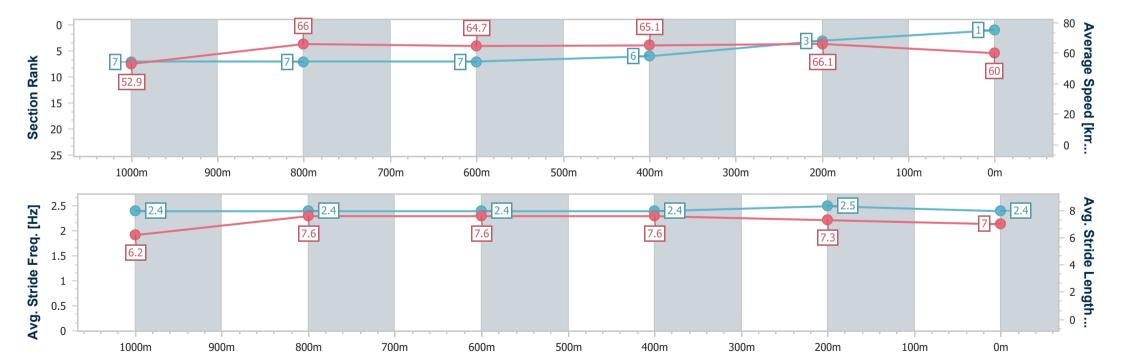
Race 10: LADBROKES RACING CLUB Class 3 Plate - 1200m



21 December 2024 - 17:51

Track Rating: Good 4, Weather: Fine, Rail Position: +4.5m Entire

Section	Overall	1000m	800m	600m	400m	200m
Section Times	1:10.04 [1] (0:13.65)	0:56.39 [7] (0:11.09)	0:45.30 [7] (0:11.20)	0:34.10 [7] (0:11.20)	0:22.90 [6] (0:10.89)	0:12.01 [3] (0:12.01)
Average Speed [km/h]	52.9	66.0	64.7	65.1	66.1	60.0
Top Speed [km/h]	67.9	67.3	65.9	66.3	67.9	63.5
Avg. Dist. to Rail [m]	3.9	3.2	1.7	2.4	7.2	8.9
Avg. Stride Freq. [Hz]	2.4	2.4	2.4	2.4	2.5	2.4
Avg. Stride Length [m]	6.2	7.6	7.6	7.6	7.3	7.0



Report Created: Sat 21 December 2024 18:02 GMT+10

No data available at this section

[] Ranking at each section and finish

NA No data available

-0----





Horse/Jockey Name	Thankyou Henry
Final Rank	2
Fastest Section Time (Section)	0:10.99 (400m)
Top Speed [km/h] (Section)	68.8 (Overall)
Race State	Finished



Race 10: LADBROKES RACING CLUB Class 3 Plate - 1200m

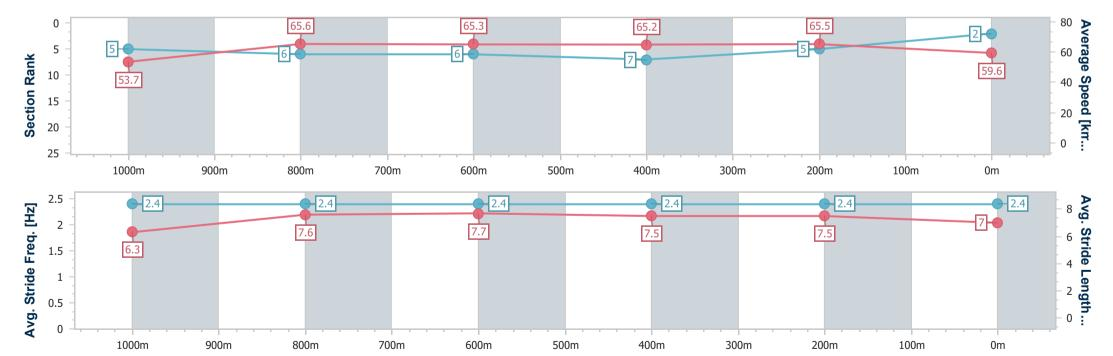


21 December 2024 - 17:51

Track Rating: Good 4, Weather: Fine, Rail Position: +4.5m Entire

В	R	I S	В	A	Ν	E
R	A C	ΙN	G	С	LU	В

Section	Overall	1000m	800m	600m	400m	200m			
Section Times	1:10.30 [2] (0:13.48)	0:56.82 [5] (0:11.20)	0:45.62 [6] (0:11.25)	0:34.37 [6] (0:11.28)	0:23.09 [7] (0:10.99)	0:12.10 [5] (0:12.10)			
Average Speed [km/h]	53.7	65.6	65.3	65.2	65.5	59.6			
Top Speed [km/h]	68.8	66.9	66.3	67.5	68.3	63.0			
Avg. Dist. to Rail [m]	8.7	4.2	4.3	4.7	10.4	11.6			
Avg. Stride Freq. [Hz]	2.4	2.4	2.4	2.4	2.4	2.4			
Avg. Stride Length [m]	6.3	7.6	7.7	7.5	7.5	7.0			



Report Created: Sat 21 December 2024 18:02 GMT+10

[] Ranking at each section and finish

No data available at this section -:----

No data available NA



Page 4/13



Horse/Jockey Name	Miss Bayles
Final Rank	3
Fastest Section Time (Section)	0:11.02 (400m)
Top Speed [km/h] (Section)	67.2 (800m)
Race State	Finished



Race 10: LADBROKES RACING CLUB Class 3 Plate - 1200m



21 December 2024 - 17:51

Track Rating: Good 4, Weather: Fine, Rail Position: +4.5m Entire

	BRISBANE
_	RACING CLUB

0 45 - 11	0"	4000	000	000	400	000						
Section	Overall	1000m	800m	600m	400m	200m						
Section Times	1:10.33 [3] (0:13.84)	0:56.49 [8] (0:11.31)	0:45.18 [9] (0:11.12)	0:34.06 [9] (0:11.23)	0:22.83 [9] (0:11.02)	0:11.81 [9] (0:11.81)						
Average Speed [km/h]	52.2	64.9	65.3	64.9	65.2	60.9						
Top Speed [km/h]	67.0	67.2	67.2	66.5	66.6	63.4						
Avg. Dist. to Rail [m]	3.8	3.8	2.4	2.2	8.6	9.1						
Avg. Stride Freq. [Hz]	2.3	2.5	2.5	2.4	2.4	2.4						
Avg. Stride Length [m	6.2	7.3	7.4	7.5	7.4	7.1						
0 5 52.2 8 1000m	900m	9		700m	65.3 9	500m	9 400m	300m	9 9 200m	100m	60.9 Om	Average Speed [km
2.5 2.3 2.4 2.5 2.3 2.5		7	2.5		7.4		7.5		7.4		7.1	Avg. Stride Length
1000n	900m	n Qr)Om	700m	600m	500m	400m	300m	200m	100m	0m	

500m

400m

300m

200m

Report Created: Sat 21 December 2024 18:02 GMT+10

900m

800m

700m

600m

[] Ranking at each section and finish

-:--- No data available at this section

1000m

NA No data available



0m

100m



Horse/Jockey Name	Take A Picture
Final Rank	4
Fastest Section Time (Section)	0:10.99 (400m)
Top Speed [km/h] (Section)	67.2 (800m)
Race State	Finished



Race 10: LADBROKES RACING CLUB Class 3 Plate - 1200m

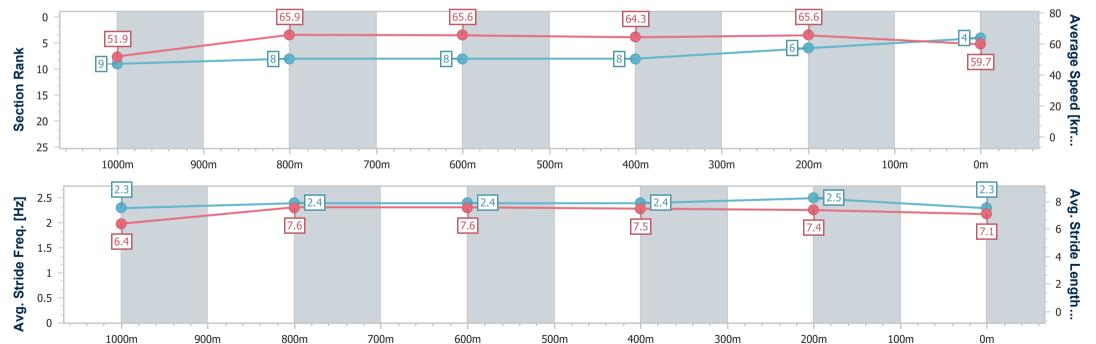


21 December 2024 - 17:51

Track Rating: Good 4, Weather: Fine, Rail Position: +4.5m Entire

BRISBANE
 RACING CLUB

Section	Overall	1000m	800m	600m	400m	200m
Section Times	1:10.45 [4] (0:13.89)	0:56.56 [9] (0:11.09)	0:45.47 [8] (0:11.11)	0:34.36 [8] (0:11.33)	0:23.03 [8] (0:10.99)	0:12.04 [6] (0:12.04)
Average Speed [km/h]	51.9	65.9	65.6	64.3	65.6	59.7
Top Speed [km/h]	64.2	67.2	67.2	66.7	66.5	63.7
Avg. Dist. to Rail [m]	5.4	3.2	2.3	2.6	8.7	11.1
Avg. Stride Freq. [Hz]	2.3	2.4	2.4	2.4	2.5	2.3
Avg. Stride Length [m]	6.4	7.6	7.6	7.5	7.4	7.1



Report Created: Sat 21 December 2024 18:02 GMT+10

[] Ranking at each section and finish

-:--- No data available at this section

NA No data available



Page 6/13



Horse/Jockey Name	Taltarni Fields
Final Rank	5
Fastest Section Time (Section)	0:10.88 (1000m)
Top Speed [km/h] (Section)	69.3 (Overall)
Race State	Finished



Race 10: LADBROKES RACING CLUB Class 3 Plate - 1200m

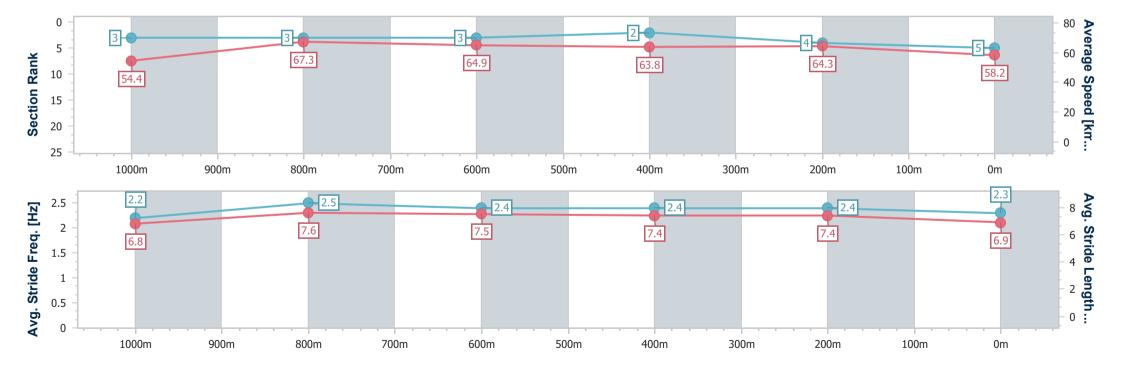


21 December 2024 - 17:51

Track Rating: Good 4, Weather: Fine, Rail Position: +4.5m Entire

77 65 11
BRISBANE
RACING CLUB

Sec	tion	Overall	1000m	800m	600m	400m	200m
Section	n Times	1:10.45 [5] (0:13.28)	0:57.17 [3] (0:10.88)	0:46.29 [3] (0:11.33)	0:34.96 [3] (0:11.40)	0:23.56 [2] (0:11.22)	0:12.34 [4] (0:12.34)
Average Sp	peed [km/h]	54.4	67.3	64.9	63.8	64.3	58.2
Top Spec	ed [km/h]	69.3	68.8	66.7	66.6	67.1	61.2
Avg. Dist.	to Rail [m]	6.7	3.4	3.9	2.5	6.8	6.3
Avg. Stride	e Freq. [Hz]	2.2	2.5	2.4	2.4	2.4	2.3
Avg. Stride	Length [m]	6.8	7.6	7.5	7.4	7.4	6.9



Report Created: Sat 21 December 2024 18:02 GMT+10

[] Ranking at each section and finish

No data available at this section -:----

No data available NA



Page 7/13



Horse/Jockey Name	Certainlycan
Final Rank	6
Fastest Section Time (Section)	0:10.99 (1000m)
Top Speed [km/h] (Section)	67.6 (1000m)
Race State	Finished



Race 10: LADBROKES RACING CLUB Class 3 Plate - 1200m

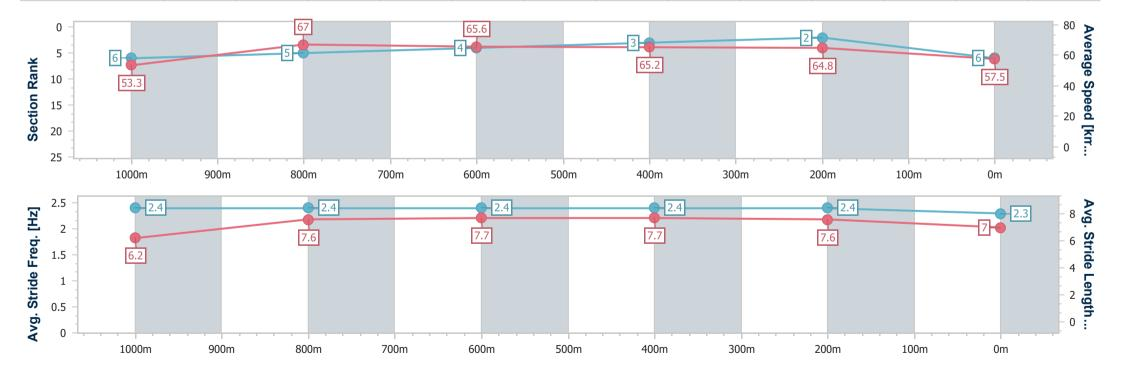


21 December 2024 - 17:51

Track Rating: Good 4, Weather: Fine, Rail Position: +4.5m Entire

В	R	I	S	В	A	Ν	E
R	A C	1	Ν	G	С	L U	В

Section	Overall	1000m	800m	600m	400m	200m
Section Times	1:10.55 [6] (0:13.50)	0:57.05 [6] (0:10.99)	0:46.06 [5] (0:11.15)	0:34.91 [4] (0:11.27)	0:23.64 [3] (0:11.10)	0:12.54 [2] (0:12.54)
Average Speed [km/h]	53.3	67.0	65.6	65.2	64.8	57.5
Top Speed [km/h]	66.5	67.6	66.9	66.9	67.1	62.1
Avg. Dist. to Rail [m]	2.7	3.8	3.9	4.1	7.0	7.0
Avg. Stride Freq. [Hz]	2.4	2.4	2.4	2.4	2.4	2.3
Avg. Stride Length [m]	6.2	7.6	7.7	7.7	7.6	7.0



Report Created: Sat 21 December 2024 18:02 GMT+10

[] Ranking at each section and finish

No data available at this section -:----

No data available NA



Page 8/13



Horse/Jockey Name	Tannenburg
Final Rank	7
Fastest Section Time (Section)	0:11.00 (1000m)
Top Speed [km/h] (Section)	66.9 (1000m)
Race State	Finished

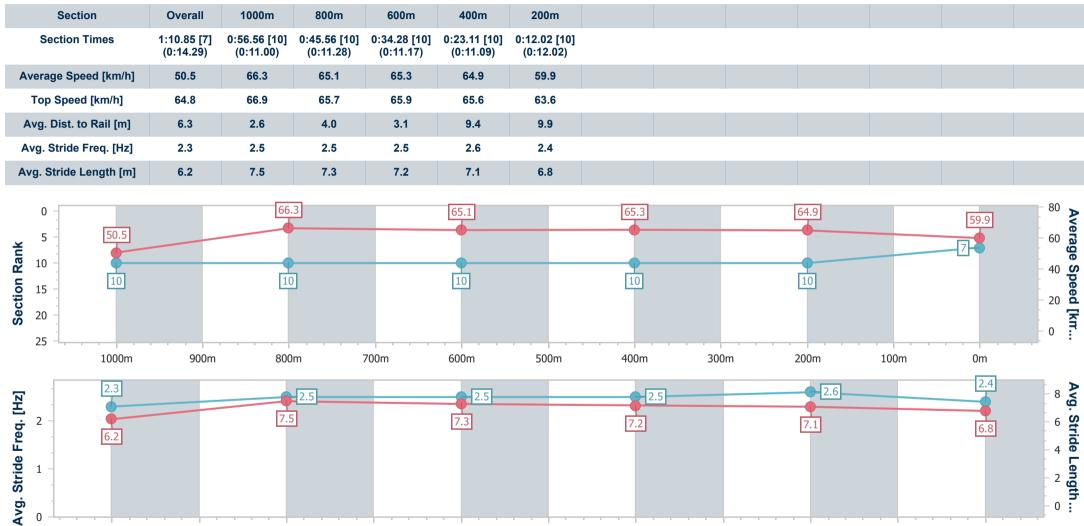


Race 10: LADBROKES RACING CLUB Class 3 Plate - 1200m



21 December 2024 - 17:51

(000000)	(-7		_		ZIDEC	CITIDET 2024 - 1	1.51	D I	KISDAINL	
	Finished				Track Ratio	ng: Good 4, Wea	ather: Fine, Rai	l Position: +4.5	m Entire \overline{R} A	CING CLUB	



500m

400m

300m

200m

Report Created: Sat 21 December 2024 18:02 GMT+10

900m

800m

700m

600m

[] Ranking at each section and finish

No data available at this section -:----No data available

NA

1000m



0m

Page 9/13

100m



Horse/Jockey Name	She Mine
Final Rank	8
Fastest Section Time (Section)	0:10.99 (1000m)
Top Speed [km/h] (Section)	69.7 (Overall)
Race State	Finished



Race 10: LADBROKES RACING CLUB Class 3 Plate - 1200m

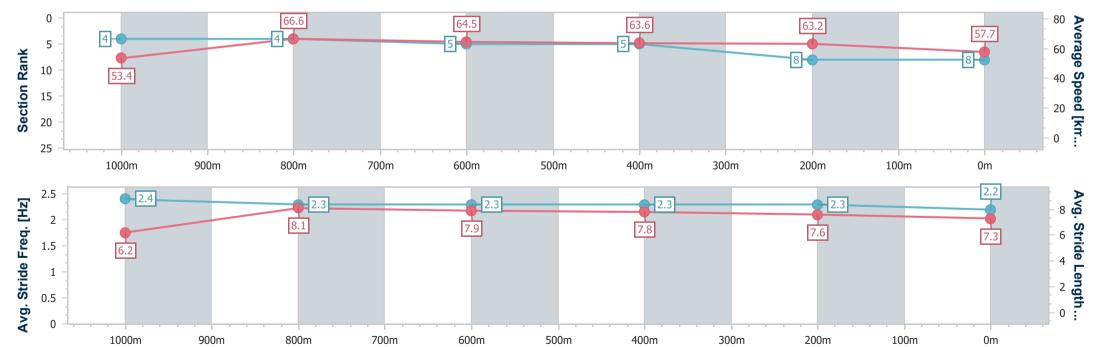


21 December 2024 - 17:51

Track Rating: Good 4, Weather: Fine, Rail Position: +4.5m Entire

BRISBANE					, ,		
	В	R I	S	В	A	Ν	E

Section	Overall	1000m	800m	600m	400m	200m
Section Times	1:10.98 [8] (0:13.45)	0:57.53 [4] (0:10.99)	0:46.54 [4] (0:11.25)	0:35.29 [5] (0:11.43)	0:23.86 [5] (0:11.39)	0:12.47 [8] (0:12.47)
Average Speed [km/h]	53.4	66.6	64.5	63.6	63.2	57.7
Top Speed [km/h]	69.7	67.3	65.3	64.6	64.4	61.2
Avg. Dist. to Rail [m]	0.7	2.5	1.9	2.2	5.9	5.6
Avg. Stride Freq. [Hz]	2.4	2.3	2.3	2.3	2.3	2.2
Avg. Stride Length [m]	6.2	8.1	7.9	7.8	7.6	7.3



Report Created: Sat 21 December 2024 18:02 GMT+10

[] Ranking at each section and finish

No data available at this section -:----

No data available NA



Page 10/13



Horse/Jockey Name	Tarps
Final Rank	9
Fastest Section Time (Section)	0:10.61 (1000m)
Top Speed [km/h] (Section)	70.9 (Overall)
Race State	Finished



Race 10: LADBROKES RACING CLUB Class 3 Plate - 1200m

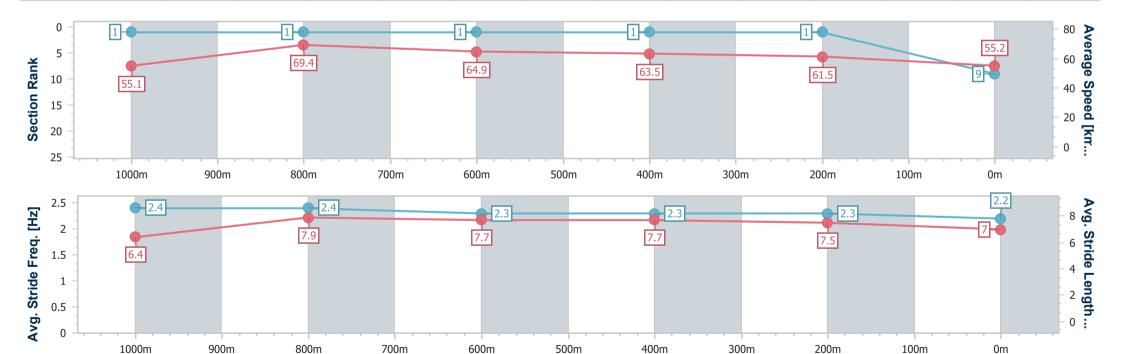


21 December 2024 - 17:51

Track Rating: Good 4, Weather: Fine, Rail Position: +4.5m Entire

							Hack Ital	iiig. Good 4 , ** *	atrici. i ilic, ital	11 03111011. 14.01	iii Eiitii e	
Section	Overall	1000m	800m	600m	400m	200m						
Section Times	1:11.03 [9] (0:13.12)	0:57.91 [1] (0:10.61)	0:47.30 [1] (0:11.19)	0:36.11 [1] (0:11.33)	0:24.78 [1] (0:11.70)	0:13.08 [1] (0:13.08)						
Average Speed [km/h]	55.1	69.4	64.9	63.5	61.5	55.2						

Top Speed [km/h] 70.9 70.3 66.7 64.3 63.8 59.1 Avg. Dist. to Rail [m] 8.3 3.9 2.3 0.4 3.9 3.8 Avg. Stride Freq. [Hz] 2.2 2.4 2.4 2.3 2.3 2.3 Avg. Stride Length [m] 6.4 7.9 7.7 7.7 7.0 7.5



Report Created: Sat 21 December 2024 18:02 GMT+10

[] Ranking at each section and finish

-:--- No data available at this section

NA No data available





Horse/Jockey Name	Russian Sub
Final Rank	10
Fastest Section Time (Section)	0:10.82 (1000m)
Top Speed [km/h] (Section)	69.5 (Overall)
Race State	Finished



Race 10: LADBROKES RACING CLUB Class 3 Plate - 1200m

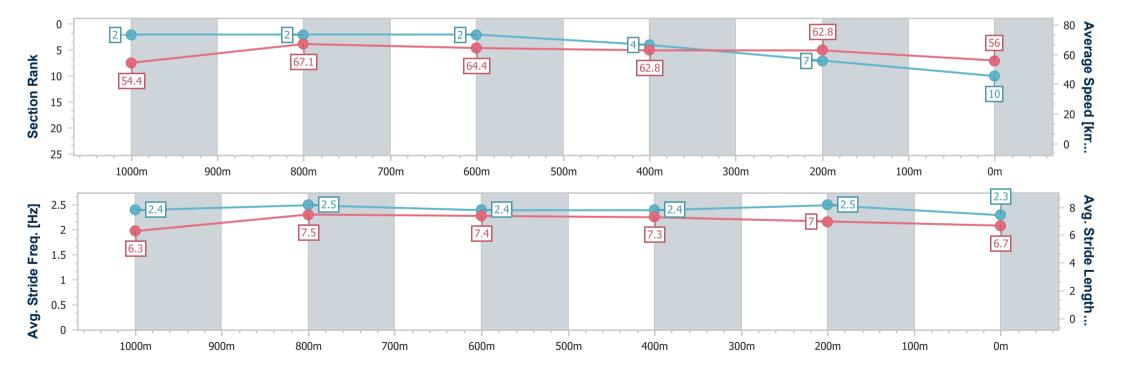


21 December 2024 - 17:51

Track Rating: Good 4, Weather: Fine, Rail Position: +4.5m Entire

	, ,		1 1		
BRI	S	В	A	Ν	E
RAC	ΙN	G	\overline{C}	ΙIJ	B

Section	Overall	1000m	800m	600m	400m	200m
Section Times	1:11.33 [10] (0:13.27)	0:58.06 [2] (0:10.82)	0:47.24 [2] (0:11.35)	0:35.89 [2] (0:11.60)	0:24.29 [4] (0:11.43)	0:12.86 [7] (0:12.86)
Average Speed [km/h]	54.4	67.1	64.4	62.8	62.8	56.0
Top Speed [km/h]	69.5	68.0	65.7	64.0	64.8	60.6
Avg. Dist. to Rail [m]	5.1	1.8	3.0	2.2	5.2	4.3
Avg. Stride Freq. [Hz]	2.4	2.5	2.4	2.4	2.5	2.3
Avg. Stride Length [m]	6.3	7.5	7.4	7.3	7.0	6.7



Report Created: Sat 21 December 2024 18:02 GMT+10

[] Ranking at each section and finish

-:--- No data available at this section

No data available

NA



Page 12/13



Horse/Jockey Name	Heman
Final Rank	11
Fastest Section Time (Section)	0:11.13 (1000m)
Top Speed [km/h] (Section)	66.6 (800m)
Race State	Finished



Race 10: LADBROKES RACING CLUB Class 3 Plate - 1200m



21 December 2024 - 17:51

Track Rating: Good 4, Weather: Fine, Rail Position: +4.5m Entire

B 1	RΙ	S	В	Α	Ν	E
R A	CI	N	G	С	L U	В

Section	Overall	1000m	800m	600m	400m	200m						
Section Times	1:11.41 [11] (0:14.32)	0:57.09 [11] (0:11.13)	0:45.96 [11] (0:11.16)	0:34.80 [11] (0:11.20)	0:23.60 [11] (0:11.28)	0:12.32 [11] (0:12.32)						
Average Speed [km/h]	50.4	65.5	65.4	65.1	64.1	58.3						
Top Speed [km/h]	64.2	66.0	66.6	66.0	65.4	61.9						
Avg. Dist. to Rail [m]	3.0	2.7	2.8	3.2	7.1	7.2						
Avg. Stride Freq. [Hz]	2.3	2.4	2.4	2.4	2.3	2.3						
Avg. Stride Length [m]	6.2	7.5	7.7	7.7	7.6	7.2						
0 - 5 - 50.4 Year 10 - 15 - 111 - 20 - 25 - 1000m	900m	65.		700m	65.4 11 600m	500m	65.1 11 400m	300m	200m	100m	58.3 111	Average Speed [km
2.5 - 2.3 -		7	.5		7.7		7.7		7.6		7.2	Avg. Stride Length
1000m	900m	80	0m	700m	600m	500m	400m	300m	200m	100m	0m	

Report Created: Sat 21 December 2024 18:02 GMT+10

[] Ranking at each section and finish

-:--- No data available at this section

NA No data available



Page 13/13