

Race 3: RAY WHITE IPSWICH Class 1 Handicap - 1690m





Track Rating: Good 4, Weather: Fine, Rail Position: +5m Entire

Section Field		3				Overall 1:43.74 (0:19.24)	1400m 1:24.50 (0:11.73)	1200m 1:12.77 (0:12.27)	1000m 1:00.50 (0:12.37)	800m 0:48.13 (0:12.11)	600m 0:36.02 (0:12.14)	400m 0:23.88 (0:11.84)	Last 600m 0:36.02	
Rank	TAB	B Horse/Jockey	Barrier	Top Speed [km/h]	Fastest Section									Distance Travelled [m]
1	14	LONERGY	10	64.2	0:11.59	1:43.74 [1]	1:24.10 [6]	1:12.14 [9]	0:59.71 [9]	0:47.31 [9]	0:35.44 [9]	0:23.85 [3]	0:35.44	
		Billie-Rose Andrew		Overall	600m	(0:19.64)	(0:11.96)	(0:12.43)	(0:12.40)	(0:11.87)	(0:11.59)	(0:11.85)		
2	12	HELLO IN THERE	12	65.4	0:11.38	1:43.75 [2]	1:24.01 [8]	1:12.63 [3]	1:00.29 [3]	0:47.91 [3]	0:35.86 [3]	0:23.89 [1]	0:35.86	-1
		Madeleine Wishart		1400m	1400m	(0:19.74)	(0:11.38)	(0:12.34)	(0:12.38)	(0:12.05)	(0:11.97)	(0:11.84)		
3	11	ADELAIDE'S LACE	13	64.5	0:11.51	1:43.76 [3]	1:23.46 [13]	1:11.53 [13]	0:59.18 [13]	0:46.72 [13]	0:35.13 [13]	0:23.62 [8]	0:35.13	-4
		Amy Graham		800m	600m	(0:20.30)	(0:11.93)	(0:12.35)	(0:12.46)	(0:11.59)	(0:11.51)	(0:11.80)		
4	1	AUTORA	4	63.6	0:11.38	1:43.76 [4]	1:23.73 [11]	1:11.73 [12]	0:59.41 [12]	0:47.03 [12]	0:35.16 [12]	0:23.22 [12]	0:35.16	-10
		Michael Cahill		200m	200m	(0:20.03)	(0:12.00)	(0:12.32)	(0:12.38)	(0:11.87)	(0:11.94)	(0:11.84)		
5	3	GENERAL BARCA	1	66.2	0:11.23	1:43.80 [5]	1:24.03 [9]	1:12.00 [10]	0:59.70 [10]	0:47.24 [10]	0:35.28 [11]	0:23.16 [13]	0:35.28	-12
		Justin Huxtable		200m	200m	(0:19.77)	(0:12.03)	(0:12.30)	(0:12.46)	(0:11.96)	(0:12.12)	(0:11.93)		
6	2	MOONSHINE RUN	11	65.7	0:11.73	1:43.85 [6]	1:24.61 [1]	1:12.88 [1]	1:00.55 [2]	0:48.21 [2]	0:36.09 [2]	0:23.96 [2]	0:36.09	-6
		Jake Molloy		Overall	1400m	(0:19.24)	(0:11.73)	(0:12.33)	(0:12.34)	(0:12.12)	(0:12.13)	(0:11.91)		
7	13	WANDILLA	2	63.7	0:11.73	1:44.06 [7]	1:24.28 [10]	1:12.55 [8]	1:00.32 [6]	0:47.90 [7]	0:35.86 [7]	0:23.75 [9]	0:35.86	-8
		Rob Thorburn		Overall	1400m	(0:19.78)	(0:11.73)	(0:12.23)	(0:12.42)	(0:12.04)	(0:12.11)	(0:11.89)		
8	5	LUMIERE	5	63.5	0:11.66	1:44.25 [8]	1:24.65 [5]	1:12.99 [4]	1:00.71 [4]	0:48.32 [4]	0:36.25 [5]	0:24.13 [7]	0:36.25	-8
		Karl Zechner		1400m	1400m	(0:19.60)	(0:11.66)	(0:12.28)	(0:12.39)	(0:12.07)	(0:12.12)	(0:11.95)		
9	10	ROSEFINCH	3	64.0	0:11.92	1:44.48 [9]	1:24.98 [4]	1:13.05 [6]	1:00.72 [8]	0:48.26 [8]	0:36.22 [8]	0:24.15 [10]	0:36.22	-9
		Micheal Hellyer		Overall	400m	(0:19.50)	(0:11.93)	(0:12.33)	(0:12.46)	(0:12.04)	(0:12.07)	(0:11.92)		
10	7	TYPHOON TIP	6	66.5	0:11.95	1:44.51 [10]	1:25.14 [3]	1:13.19 [5]	1:00.96 [5]	0:48.54 [5]	0:36.53 [4]	0:24.46 [6]	0:36.53	-12
		Jai Williams		Overall	1400m	(0:19.37)	(0:11.95)	(0:12.23)	(0:12.42)	(0:12.01)	(0:12.07)	(0:11.98)		

Scratched: King Of Swing (#8), Ready For Vegas (#9)

Report Created: Sat 21 December 2024 14:50 GMT (Note: Timing is based on position data)

[] Ranking at each section and finish .:-..- No data available at this section

NA No data available

SCN Saddle cloth number
DNF Did not finish
DNT Did not track





Race 3: RAY WHITE IPSWICH Class 1 Handicap - 1690m



21 December 2024 - 14:15

Track Rating: Good 4, Weather: Fine, Rail Position: +5m Entire

Section Field		s				Overall 1:43.74 (0:19.24)	1400m 1:24.50 (0:11.73)	1200m 1:12.77 (0:12.27)	1000m 1:00.50 (0:12.37)	800m 0:48.13 (0:12.11)	600m 0:36.02 (0:12.14)	400m 0:23.88 (0:11.84)	Last 600m 0:36.02	
Rank	TAI	B Horse/Jockey	Barrier	Top Speed [km/h]	Fastest Section									Distance Travelled [m]
11	4	JEDIAH	7	64.1	0:11.60	1:44.99 [11]	1:24.96 [12]	1:13.12 [11]	1:00.71 [11]	0:48.32 [11]	0:36.67 [10]	0:25.07 [4]	0:36.67	-2
		Darren Evans		600m	600m	(0:20.03)	(0:11.84)	(0:12.41)	(0:12.39)	(0:11.65)	(0:11.60)	(0:12.55)		
12	6	NO DOUBLE DIPPING	8	64.3	0:11.82	1:45.01 [12]	1:25.36 [7]	1:13.54 [7]	1:01.26 [7]	0:48.87 [6]	0:36.83 [6]	0:24.64 [11]	0:36.83	-3
		Brooke Ainsworth		Overall	1400m	(0:19.65)	(0:11.82)	(0:12.28)	(0:12.39)	(0:12.04)	(0:12.19)	(0:12.23)		
13	15	GIRRAMAY	9	65.2	0:11.75	1:46.20 [13]	1:26.93 [2]	1:15.18 [2]	1:02.96 [1]	0:50.59 [1]	0:38.48 [1]	0:26.18 [5]	0:38.48	-11
		Hannah Richardson		Overall	1400m	(0:19.27)	(0:11.75)	(0:12.22)	(0:12.37)	(0:12.11)	(0:12.30)	(0:12.81)		

Scratched: King Of Swing (#8), Ready For Vegas (#9)

Report Created: Sat 21 December 2024 14:50 GMT (Note: Timing is based on position data)

[] Ranking at each section and finish .:-.- No data available at this section

No data available

NA

SCN Saddle cloth number
DNF Did not finish
DNT Did not track





Race 3: RAY WHITE IPSWICH Class 1 Handicap - 1690m



21 December 2024 - 14:15

Track Rating: Good 4, Weather: Fine, Rail Position: +5m Entire

Section	200m	Last 600m
Field Times	0:12.04 (0:12.04)	0:36.02
	(0.12.04)	

						(0:12.04)				
Rank	TAB	Horse/Jockey	Barrier	Top Speed [km/h]	Fastest Section		Margin			Distance Travelled [m]
1	14	LONERGY	10	64.2	0:11.59	0:12.00 [2]	1:43.74		0:35.44	
		Billie-Rose Andrew		Overall	600m	(0:12.00)				
2	12	HELLO IN THERE	12	65.4	0:11.38	0:12.05 [1]	0.03L		0:35.86	-1
		Madeleine Wishart		1400m	1400m	(0:12.05)				
3	11	ADELAIDE'S LACE	13	64.5	0:11.51	0:11.82 [4]	0.1L		0:35.13	-4
		Amy Graham		800m	600m	(0:11.82)				
4	1	AUTORA	4	63.6	0:11.38	0:11.38 [9]	0.12L		0:35.16	-10
		Michael Cahill		200m	200m	(0:11.38)				
5	3	GENERAL BARCA	1	66.2	0:11.23	0:11.23 [11]	0.36L		0:35.28	-12
		Justin Huxtable		200m	200m	(0:11.23)				
6	2	MOONSHINE RUN	11	65.7	0:11.73	0:12.05 [3]	0.65L		0:36.09	-6
		Jake Molloy		Overall	1400m	(0:12.05)				
7	13	WANDILLA	2	63.7	0:11.73	0:11.86 [7]	1.89L		0:35.86	-8
		Rob Thorburn		Overall	1400m	(0:11.86)				
8	5	LUMIERE	5	63.5	0:11.66	0:12.18 [6]	2.99L		0:36.25	-8
		Karl Zechner		1400m	1400m	(0:12.18)				
9	10	ROSEFINCH	3	64.0	0:11.92	0:12.23 [8]	4.34L		0:36.22	-9
		Micheal Hellyer		Overall	400m	(0:12.23)				
10	7	TYPHOON TIP	6	66.5	0:11.95	0:12.48 [5]	4.53L		0:36.53	-12
		Jai Williams		Overall	1400m	(0:12.48)				

Scratched: King Of Swing (#8), Ready For Vegas (#9)

Report Created: Sat 21 December 2024 14:50 GMT (Note: Timing is based on position data)

[] Ranking at each section and finish .:-.- No data available at this section

NA

No data available at this se No data available SCN Saddle cloth number
DNF Did not finish
DNT Did not track





Race 3: RAY WHITE IPSWICH Class 1 Handicap - 1690m



21 December 2024 - 14:15

Track Rating: Good 4, Weather: Fine, Rail Position: +5m Entire

Sectio Field 1		5				200m 0:12.04 (0:12.04)		Last 600n 0:36.02	1
Rank	TAB	B Horse/Jockey	Barrier	Top Speed [km/h]	Fastest Section		Margin		Distance Travelled [m]
11	4	JEDIAH	7	64.1	0:11.60	0:12.52 [10]	7.33L	0:36.67	-2
		Darren Evans		600m	600m	(0:12.52)			
12	6	NO DOUBLE DIPPING	8	64.3	0:11.82	0:12.41 [12]	7.47L	0:36.83	-3
		Brooke Ainsworth		Overall	1400m	(0:12.41)			
13	15	GIRRAMAY Hannah Richardson	9	65.2 Overall	0:11.75 1400m	0:13.37 [13] (0:13.37)	14.48L	0:38.48	-11

Scratched: King Of Swing (#8), Ready For Vegas (#9)



Ranking at each section and finish

Report Created: Sat 21 December 2024 14:50 GMT (Note: Timing is based on position data)

SCN Saddle cloth number



Page 4/17



Horse/Jockey Name Lonergy Final Rank 1 Fastest Section Time (Section) Top Speed [km/h] (Section) Race State Lonergy 64.2 (Overall) Finished



Ipswich QLD Professional

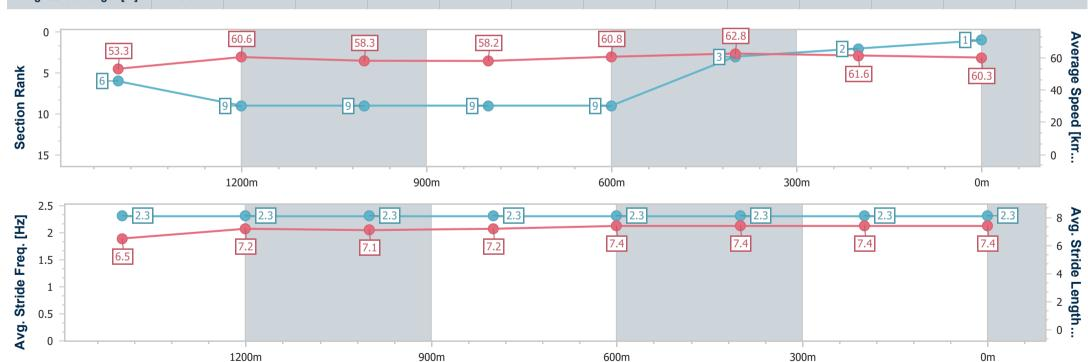
Race 3: RAY WHITE IPSWICH Class 1 Handicap - 1690m



21 December 2024 - 14:15

Track Rating: Good 4, Weather: Fine, Rail Position: +5m Entire

Section	Overall	1400m	1200m	1000m	800m	600m	400m	200m			
Section Times	1:43.74 [1] (0:19.64)	1:24.10 [6] (0:11.96)	1:12.14 [9] (0:12.43)	0:59.71 [9] (0:12.40)	0:47.31 [9] (0:11.87)	0:35.44 [9] (0:11.59)	0:23.85 [3] (0:11.85)	0:12.00 [2] (0:12.00)			
Average Speed [km/h]	53.3	60.6	58.3	58.2	60.8	62.8	61.6	60.3			
Top Speed [km/h]	64.2	63.3	59.5	60.1	61.5	63.8	62.4	61.0			
Avg. Dist. to Rail [m]	6.0	2.1	1.4	0.9	0.9	2.3	3.9	5.9			
Avg. Stride Freq. [Hz]	2.3	2.3	2.3	2.3	2.3	2.3	2.3	2.3			
Avg. Stride Length [m]	6.5	7.2	7.1	7.2	7.4	7.4	7.4	7.4			



Report Created: Sat 21 December 2024 14:50 GMT+10

[] Ranking at each section and finish

-:--- No data available at this section





Horse/Jockey Name Final Rank 2 Fastest Section Time (Section) Top Speed [km/h] (Section) Race State Hello In There 0:11.38 (1400m) 65.4 (1400m) Finished



Ipswich QLD Professional

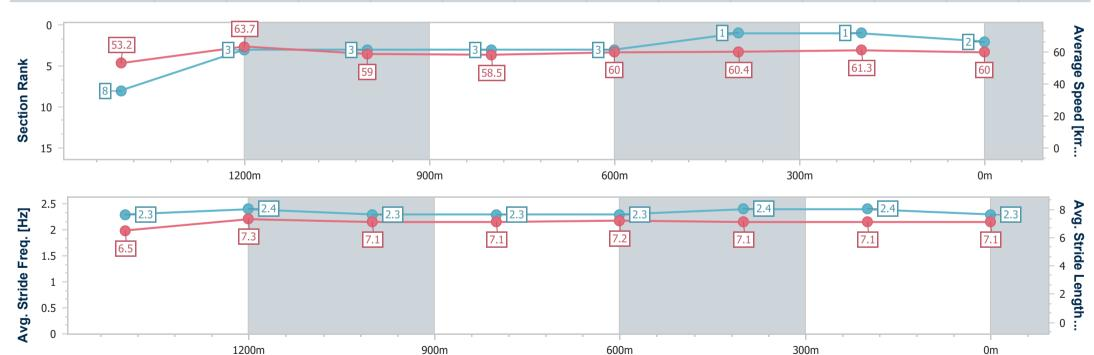
Race 3: RAY WHITE IPSWICH Class 1 Handicap - 1690m



21 December 2024 - 14:15

Track Rating: Good 4, Weather: Fine, Rail Position: +5m Entire

Section	Overall	1400m	1200m	1000m	800m	600m	400m	200m			
Section Times	1:43.75 [2] (0:19.74)	1:24.01 [8] (0:11.38)	1:12.63 [3] (0:12.34)	1:00.29 [3] (0:12.38)	0:47.91 [3] (0:12.05)	0:35.86 [3] (0:11.97)	0:23.89 [1] (0:11.84)	0:12.05 [1] (0:12.05)			
Average Speed [km/h]	53.2	63.7	59.0	58.5	60.0	60.4	61.3	60.0			
Top Speed [km/h]	64.8	65.4	60.2	59.7	60.6	61.9	61.9	60.9			
Avg. Dist. to Rail [m]	8.1	2.2	2.1	1.7	1.0	1.3	2.5	3.4			
Avg. Stride Freq. [Hz]	2.3	2.4	2.3	2.3	2.3	2.4	2.4	2.3			
Avg. Stride Length [m]	6.5	7.3	7.1	7.1	7.2	7.1	7.1	7.1			



Report Created: Sat 21 December 2024 14:50 GMT+10

[] Ranking at each section and finish

-:--- No data available at this section

NA No data available



Page 6/17





Ipswich QLD Professional

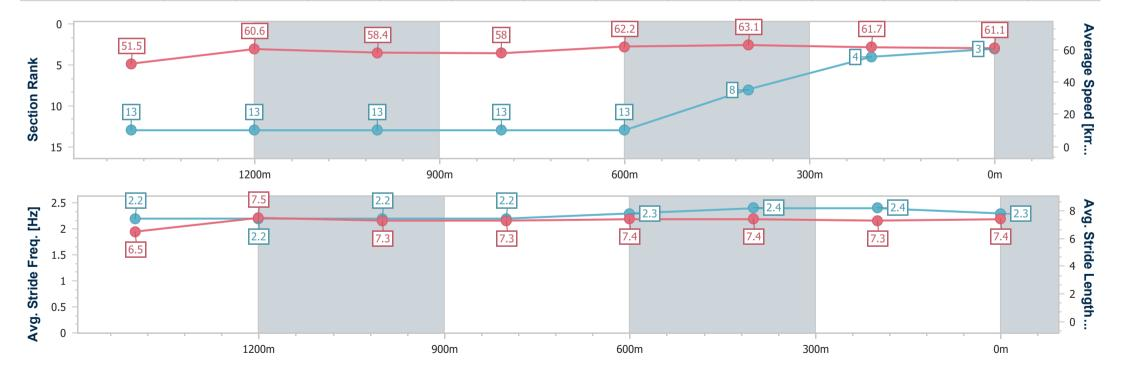
Race 3: RAY WHITE IPSWICH Class 1 Handicap - 1690m



21 December 2024 - 14:15

Track Rating: Good 4, Weather: Fine, Rail Position: +5m Entire

Section	Overall	1400m	1200m	1000m	800m	600m	400m	200m	
Section Times	1:43.76 [3] (0:20.30)	1:23.46 [13] (0:11.93)	1:11.53 [13] (0:12.35)	0:59.18 [13] (0:12.46)	0:46.72 [13] (0:11.59)	0:35.13 [13] (0:11.51)	0:23.62 [8] (0:11.80)	0:11.82 [4] (0:11.82)	
Average Speed [km/h]	51.5	60.6	58.4	58.0	62.2	63.1	61.7	61.1	
Top Speed [km/h]	63.0	63.1	60.5	59.3	64.5	64.0	62.8	62.0	
Avg. Dist. to Rail [m]	6.3	0.7	1.0	0.8	0.6	2.1	3.3	4.5	
Avg. Stride Freq. [Hz]	2.2	2.2	2.2	2.2	2.3	2.4	2.4	2.3	
Avg. Stride Length [m]	6.5	7.5	7.3	7.3	7.4	7.4	7.3	7.4	



Report Created: Sat 21 December 2024 14:50 GMT+10

[] Ranking at each section and finish

-:--- No data available at this section







Ipswich QLD Professional

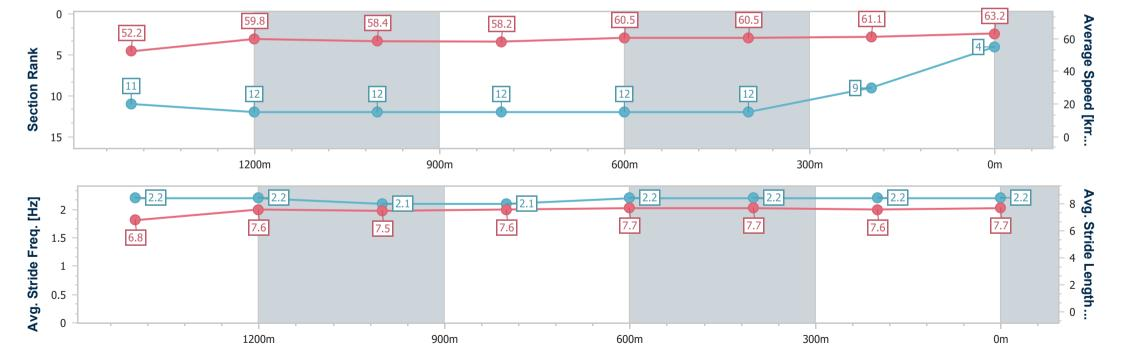
Race 3: RAY WHITE IPSWICH Class 1 Handicap - 1690m



21 December 2024 - 14:15

Track Rating: Good 4, Weather: Fine, Rail Position: +5m Entire

Section	Overall	1400m	1200m	1000m	800m	600m	400m	200m			
Section Times	1:43.76 [4] (0:20.03)	1:23.73 [11] (0:12.00)	1:11.73 [12] (0:12.32)	0:59.41 [12] (0:12.38)	0:47.03 [12] (0:11.87)	0:35.16 [12] (0:11.94)	0:23.22 [12] (0:11.84)	0:11.38 [9] (0:11.38)			
Average Speed [km/h]	52.2	59.8	58.4	58.2	60.5	60.5	61.1	63.2			
Top Speed [km/h]	63.4	62.7	59.5	59.4	61.2	61.3	62.9	63.6			
Avg. Dist. to Rail [m]	2.4	0.5	0.1	0.2	0.4	0.7	2.2	6.1			
Avg. Stride Freq. [Hz]	2.2	2.2	2.1	2.1	2.2	2.2	2.2	2.2			
Avg. Stride Length [m]	6.8	7.6	7.5	7.6	7.7	7.7	7.6	7.7			



Report Created: Sat 21 December 2024 14:50 GMT+10

[] Ranking at each section and finish

-:--- No data available at this section

NA No data available



Page 8/17



Horse/Jockey Name Final Rank Fastest Section Time (Section) Top Speed [km/h] (Section) Race State General Barca 5 0:11.23 (200m) 66.2 (200m) Finished



Ipswich QLD Professional

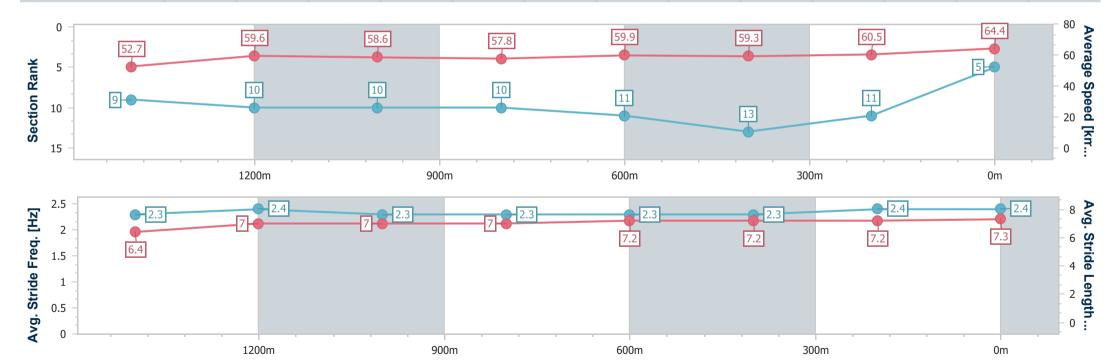
Race 3: RAY WHITE IPSWICH Class 1 Handicap - 1690m



21 December 2024 - 14:15

Track Rating: Good 4, Weather: Fine, Rail Position: +5m Entire

Section	Overall	1400m	1200m	1000m	800m	600m	400m	200m			
Section Times	1:43.80 [5] (0:19.77)	1:24.03 [9] (0:12.03)	1:12.00 [10] (0:12.30)	0:59.70 [10] (0:12.46)	0:47.24 [10] (0:11.96)	0:35.28 [11] (0:12.12)	0:23.16 [13] (0:11.93)	0:11.23 [11] (0:11.23)			
Average Speed [km/h]	52.7	59.6	58.6	57.8	59.9	59.3	60.5	64.4			
Top Speed [km/h]	63.7	61.5	59.5	59.3	60.9	59.9	64.1	66.2			
Avg. Dist. to Rail [m]	1.0	0.7	0.2	0.4	0.7	0.7	1.4	5.8			
Avg. Stride Freq. [Hz]	2.3	2.4	2.3	2.3	2.3	2.3	2.4	2.4			
Avg. Stride Length [m]	6.4	7.0	7.0	7.0	7.2	7.2	7.2	7.3			



Report Created: Sat 21 December 2024 14:50 GMT+10

[] Ranking at each section and finish

-:--- No data available at this section

NA No data available



Page 9/17



Horse/Jockey Name Final Rank Fastest Section Time (Section) Top Speed [km/h] (Section) Race State Moonshine Run 6 0:11.73 (1400m) 65.7 (Overall) Finished



Ipswich QLD Professional

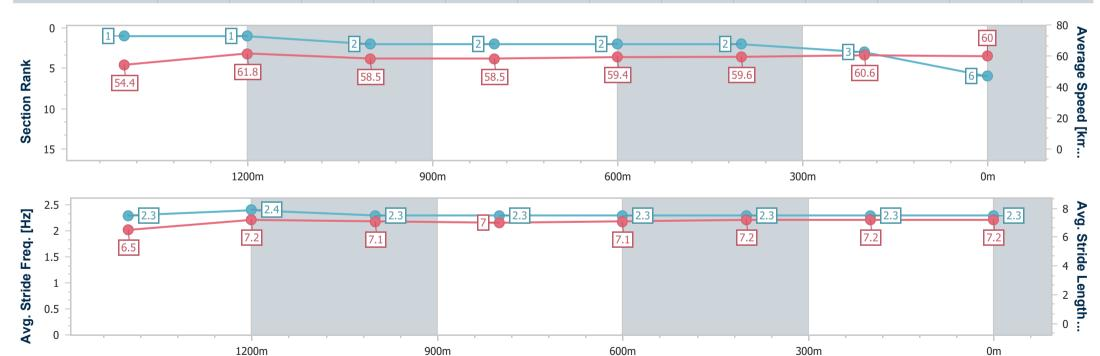
Race 3: RAY WHITE IPSWICH Class 1 Handicap - 1690m



21 December 2024 - 14:15

Track Rating: Good 4, Weather: Fine, Rail Position: +5m Entire

Section	Overall	1400m	1200m	1000m	800m	600m	400m	200m			
Section Times	1:43.85 [6] (0:19.24)	1:24.61 [1] (0:11.73)	1:12.88 [1] (0:12.33)	1:00.55 [2] (0:12.34)	0:48.21 [2] (0:12.12)	0:36.09 [2] (0:12.13)	0:23.96 [2] (0:11.91)	0:12.05 [3] (0:12.05)			
Average Speed [km/h]	54.4	61.8	58.5	58.5	59.4	59.6	60.6	60.0			
Top Speed [km/h]	65.7	65.3	60.2	59.5	60.1	60.3	61.1	60.8			
Avg. Dist. to Rail [m]	6.7	1.1	1.0	0.8	0.3	0.6	1.1	1.4			
Avg. Stride Freq. [Hz]	2.3	2.4	2.3	2.3	2.3	2.3	2.3	2.3			
Avg. Stride Length [m]	6.5	7.2	7.1	7.0	7.1	7.2	7.2	7.2			



Report Created: Sat 21 December 2024 14:50 GMT+10

[] Ranking at each section and finish

-:--- No data available at this section

NA No data available



Page 10/17



Horse/Jockey Name Wandilla Final Rank 7 Fastest Section Time (Section) 0:11.73 (1400m) Top Speed [km/h] (Section) 63.7 (Overall) Race State Finished



Ipswich QLD Professional

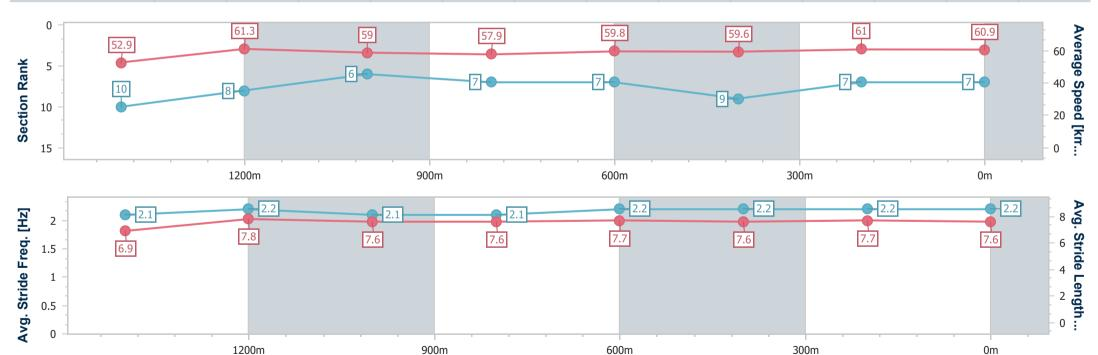
Race 3: RAY WHITE IPSWICH Class 1 Handicap - 1690m



21 December 2024 - 14:15

Track Rating: Good 4, Weather: Fine, Rail Position: +5m Entire

Section	Overall	1400m	1200m	1000m	800m	600m	400m	200m			
Section Times	1:44.06 [7] (0:19.78)	1:24.28 [10] (0:11.73)	1:12.55 [8] (0:12.23)	1:00.32 [6] (0:12.42)	0:47.90 [7] (0:12.04)	0:35.86 [7] (0:12.11)	0:23.75 [9] (0:11.89)	0:11.86 [7] (0:11.86)			
Average Speed [km/h]	52.9	61.3	59.0	57.9	59.8	59.6	61.0	60.9			
Top Speed [km/h]	63.7	62.3	60.2	59.1	61.0	61.3	62.0	61.9			
Avg. Dist. to Rail [m]	0.8	0.3	0.2	0.4	0.3	0.6	2.2	2.8			
Avg. Stride Freq. [Hz]	2.1	2.2	2.1	2.1	2.2	2.2	2.2	2.2			
Avg. Stride Length [m]	6.9	7.8	7.6	7.6	7.7	7.6	7.7	7.6			



Report Created: Sat 21 December 2024 14:50 GMT+10

[] Ranking at each section and finish

-:--- No data available at this section

NA No data available



Page 11/17



Horse/Jockey Name Final Rank Fastest Section Time (Section) Top Speed [km/h] (Section) Race State Lumiere 8 0:11.66 (1400m) 63.5 (1400m) Finished



Ipswich QLD Professional

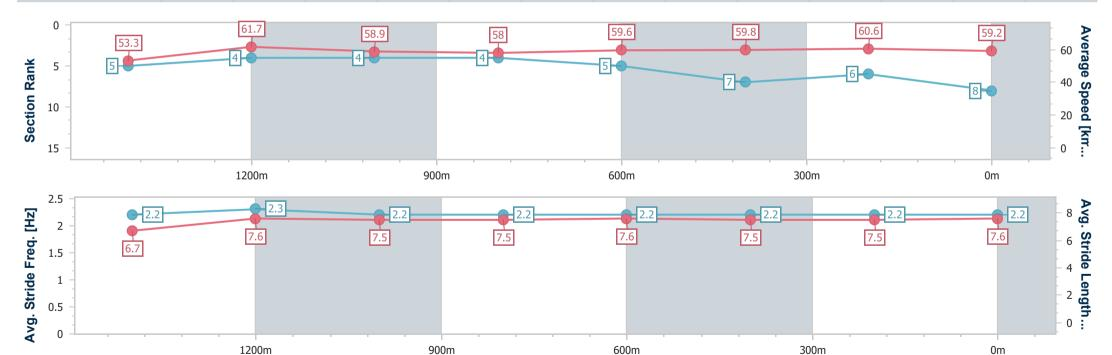
Race 3: RAY WHITE IPSWICH Class 1 Handicap - 1690m



21 December 2024 - 14:15

Track Rating: Good 4, Weather: Fine, Rail Position: +5m Entire

Section	Overall	1400m	1200m	1000m	800m	600m	400m	200m			
Section Times	1:44.25 [8] (0:19.60)	1:24.65 [5] (0:11.66)	1:12.99 [4] (0:12.28)	1:00.71 [4] (0:12.39)	0:48.32 [4] (0:12.07)	0:36.25 [5] (0:12.12)	0:24.13 [7] (0:11.95)	0:12.18 [6] (0:12.18)			
Average Speed [km/h]	53.3	61.7	58.9	58.0	59.6	59.8	60.6	59.2			
Top Speed [km/h]	62.9	63.5	59.9	59.6	60.3	60.4	61.3	59.6			
Avg. Dist. to Rail [m]	2.4	0.2	0.7	0.8	0.3	0.8	1.8	1.5			
Avg. Stride Freq. [Hz]	2.2	2.3	2.2	2.2	2.2	2.2	2.2	2.2			
Avg. Stride Length [m]	6.7	7.6	7.5	7.5	7.6	7.5	7.5	7.6			



Report Created: Sat 21 December 2024 14:50 GMT+10

[] Ranking at each section and finish

-:--- No data available at this section





Horse/Jockey Name Final Rank 9 Fastest Section Time (Section) Top Speed [km/h] (Section) Race State Rosefinch 9 64.0 (Overall) Finished



Ipswich QLD Professional

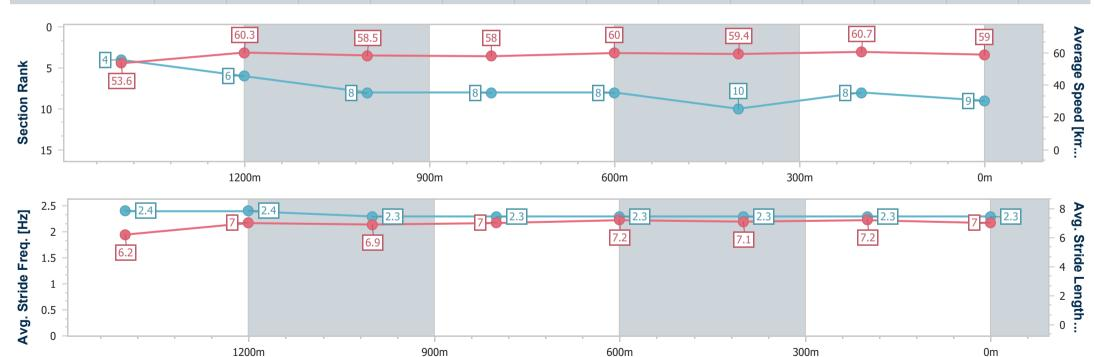
Race 3: RAY WHITE IPSWICH Class 1 Handicap - 1690m



21 December 2024 - 14:15

Track Rating: Good 4, Weather: Fine, Rail Position: +5m Entire

Section	Overall	1400m	1200m	1000m	800m	600m	400m	200m	
Section Times	1:44.48 [9] (0:19.50)	1:24.98 [4] (0:11.93)	1:13.05 [6] (0:12.33)	1:00.72 [8] (0:12.46)	0:48.26 [8] (0:12.04)	0:36.22 [8] (0:12.07)	0:24.15 [10] (0:11.92)	0:12.23 [8] (0:12.23)	
Average Speed [km/h]	53.6	60.3	58.5	58.0	60.0	59.4	60.7	59.0	
Top Speed [km/h]	64.0	62.2	59.9	59.2	60.5	60.4	62.3	61.1	
Avg. Dist. to Rail [m]	1.8	0.5	0.9	1.6	0.6	0.5	0.9	0.6	
Avg. Stride Freq. [Hz]	2.4	2.4	2.3	2.3	2.3	2.3	2.3	2.3	
Avg. Stride Length [m]	6.2	7.0	6.9	7.0	7.2	7.1	7.2	7.0	



Report Created: Sat 21 December 2024 14:50 GMT+10

[] Ranking at each section and finish

-:--- No data available at this section

NA No data available



Page 13/17



Horse/Jockey Name Typhoon Tip Final Rank 10 Fastest Section Time (Section) Top Speed [km/h] (Section) Race State Typhoon Tip 0:11.95 (1400m) Finished



Ipswich QLD Professional

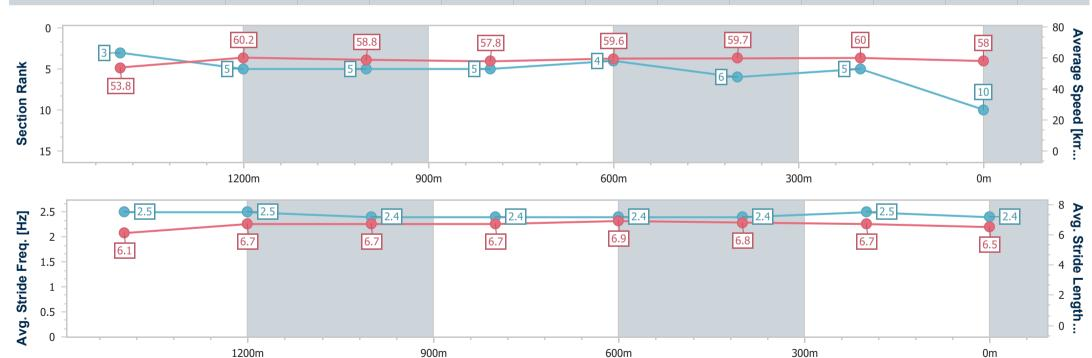
Race 3: RAY WHITE IPSWICH Class 1 Handicap - 1690m



21 December 2024 - 14:15

Track Rating: Good 4, Weather: Fine, Rail Position: +5m Entire

Section	Overall	1400m	1200m	1000m	800m	600m	400m	200m			
Section Times	1:44.51 [10] (0:19.37)	1:25.14 [3] (0:11.95)	1:13.19 [5] (0:12.23)	1:00.96 [5] (0:12.42)	0:48.54 [5] (0:12.01)	0:36.53 [4] (0:12.07)	0:24.46 [6] (0:11.98)	0:12.48 [5] (0:12.48)			
Average Speed [km/h]	53.8	60.2	58.8	57.8	59.6	59.7	60.0	58.0			
Top Speed [km/h]	66.5	61.7	60.2	59.1	60.7	60.1	61.3	60.0			
Avg. Dist. to Rail [m]	3.5	0.4	0.3	0.7	1.5	1.1	0.4	0.4			
Avg. Stride Freq. [Hz]	2.5	2.5	2.4	2.4	2.4	2.4	2.5	2.4			
Avg. Stride Length [m]	6.1	6.7	6.7	6.7	6.9	6.8	6.7	6.5			



Report Created: Sat 21 December 2024 14:50 GMT+10

[] Ranking at each section and finish

-:--- No data available at this section

NA No data available



Page 14/17



Horse/Jockey Name Final Rank 11 Fastest Section Time (Section) Top Speed [km/h] (Section) Race State Jediah 0:11.60 (600m) 64.1 (600m) Finished



Ipswich QLD Professional

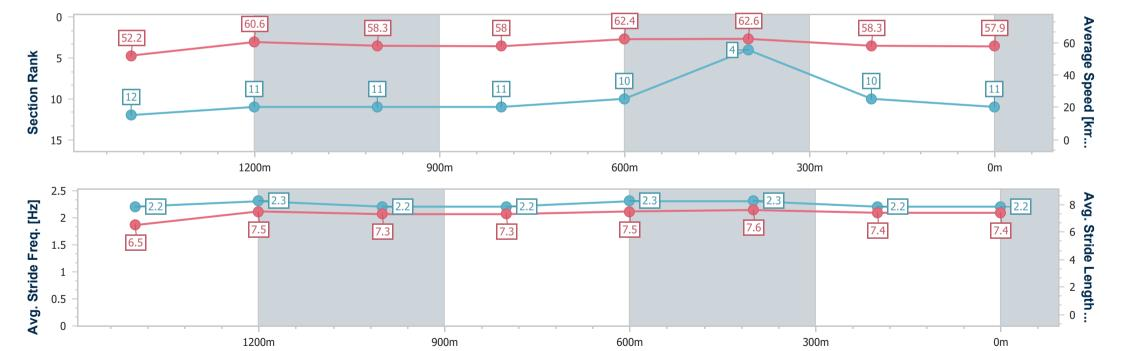
Race 3: RAY WHITE IPSWICH Class 1 Handicap - 1690m



21 December 2024 - 14:15

Track Rating: Good 4, Weather: Fine, Rail Position: +5m Entire

Section	Overall	1400m	1200m	1000m	800m	600m	400m	200m			
Section Times	1:44.99 [11] (0:20.03)	1:24.96 [12] (0:11.84)	1:13.12 [11] (0:12.41)	1:00.71 [11] (0:12.39)	0:48.32 [11] (0:11.65)	0:36.67 [10] (0:11.60)	0:25.07 [4] (0:12.55)	0:12.52 [10] (0:12.52)			
Average Speed [km/h]	52.2	60.6	58.3	58.0	62.4	62.6	58.3	57.9			
Top Speed [km/h]	63.8	63.3	60.1	59.9	63.9	64.1	60.9	58.7			
Avg. Dist. to Rail [m]	3.7	0.3	0.2	1.0	1.5	3.2	4.4	4.6			
Avg. Stride Freq. [Hz]	2.2	2.3	2.2	2.2	2.3	2.3	2.2	2.2			
Avg. Stride Length [m]	6.5	7.5	7.3	7.3	7.5	7.6	7.4	7.4			



Report Created: Sat 21 December 2024 14:50 GMT+10

[] Ranking at each section and finish

-:--- No data available at this section





Horse/Jockey Name No Double Dipping Final Rank 12 Fastest Section Time (Section) 0:11.82 (1400m) Top Speed [km/h] (Section) 64.3 (Overall) Race State Finished



Ipswich QLD Professional

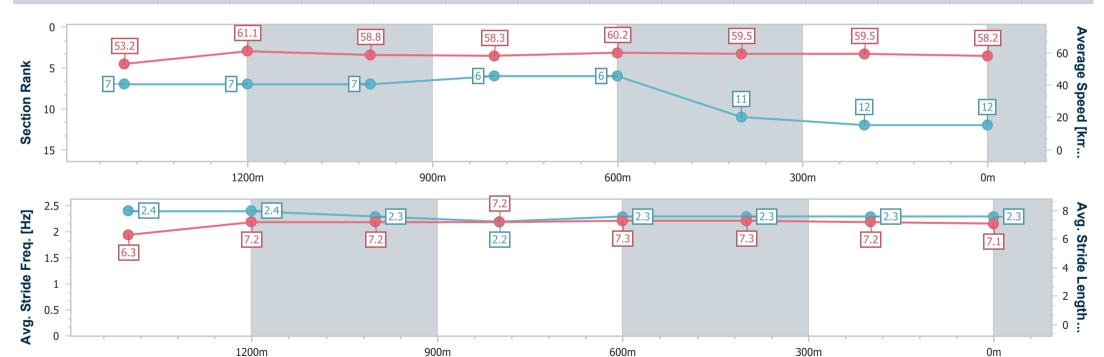
Race 3: RAY WHITE IPSWICH Class 1 Handicap - 1690m



21 December 2024 - 14:15

Track Rating: Good 4, Weather: Fine, Rail Position: +5m Entire

Section	Overall	1400m	1200m	1000m	800m	600m	400m	200m		
Section Times	1:45.01 [12] (0:19.65)	1:25.36 [7] (0:11.82)	1:13.54 [7] (0:12.28)	1:01.26 [7] (0:12.39)	0:48.87 [6] (0:12.04)	0:36.83 [6] (0:12.19)	0:24.64 [11] (0:12.23)	0:12.41 [12] (0:12.41)		
Average Speed [km/h]	53.2	61.1	58.8	58.3	60.2	59.5	59.5	58.2		
Top Speed [km/h]	64.3	63.4	59.9	59.6	61.0	59.9	61.1	59.5		
Avg. Dist. to Rail [m]	4.7	1.1	1.0	1.3	1.0	1.5	4.6	6.6		
Avg. Stride Freq. [Hz]	2.4	2.4	2.3	2.2	2.3	2.3	2.3	2.3		
Avg. Stride Length [m]	6.3	7.2	7.2	7.2	7.3	7.3	7.2	7.1		



Report Created: Sat 21 December 2024 14:50 GMT+10

[] Ranking at each section and finish

-:--- No data available at this section





Horse/Jockey Name Final Rank Fastest Section Time (Section) Top Speed [km/h] (Section) Race State Girramay 0:11.75 (1400m) 65.2 (Overall) Finished



Ipswich QLD Professional

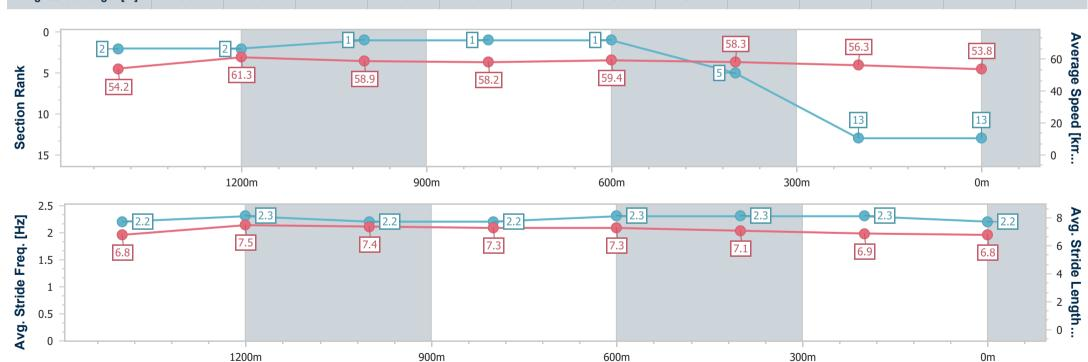
Race 3: RAY WHITE IPSWICH Class 1 Handicap - 1690m



21 December 2024 - 14:15

Track Rating: Good 4, Weather: Fine, Rail Position: +5m Entire

Section	Overall	1400m	1200m	1000m	800m	600m	400m	200m	
Section Times	1:46.20 [13] (0:19.27)	1:26.93 [2] (0:11.75)	1:15.18 [2] (0:12.22)	1:02.96 [1] (0:12.37)	0:50.59 [1] (0:12.11)	0:38.48 [1] (0:12.30)	0:26.18 [5] (0:12.81)	0:13.37 [13] (0:13.37)	
Average Speed [km/h]	54.2	61.3	58.9	58.2	59.4	58.3	56.3	53.8	
Top Speed [km/h]	65.2	62.8	59.8	59.0	59.6	59.2	57.4	55.4	
Avg. Dist. to Rail [m]	5.5	0.4	0.2	0.3	0.7	0.7	0.5	1.2	
Avg. Stride Freq. [Hz]	2.2	2.3	2.2	2.2	2.3	2.3	2.3	2.2	
Avg. Stride Length [m]	6.8	7.5	7.4	7.3	7.3	7.1	6.9	6.8	



Report Created: Sat 21 December 2024 14:50 GMT+10

[] Ranking at each section and finish

-:--- No data available at this section

