

### Race 3: CLAYTON'S TOWING SERVICE PTY LTD QTIS Three-Year-Old Maiden Plate - 1600m

22 December 2024 - 14:01



Track Rating: Soft 6, Weather: Fine, Rail Position: +12m Entire

Rath   TAB   Horse/Jockey   Barrier   Top Speed   Fastest   Travelled [m]	Section Field		s				Overall 1:38.76 (0:13.16)	1400m 1:25.60 (0:11.38)	1200m 1:14.22 (0:12.43)	1000m 1:01.79 (0:12.76)	800m 0:49.03 (0:12.37)	600m 0:36.66 (0:12.02)	400m 0:24.64 (0:11.90)	Last 600m 0:36.66	
Robbie Dolan   Overall   1400m   (0:13.16)   (0:11.55)   (0:12.26)   (0:12.76)   (0:12.37)   (0:12.02)   (0:11.90)	Rank	TAE	3 Horse/Jockey	Barrier											
2 7 NOBLE DECREE 3 66.9 0:11.33 1:38.91 [2] 1:25.70 [2] 1:14.37 [2] 1:01.59 [2] 0:48.94 [2] 0:36.46 [2] 0:24.47 [2] 0:36.46 -2 Angela Jones 1400m 1400m (0:13.21) (0:11.33) (0:12.78) (0:12.65) (0:12.65) (0:12.48) (0:11.99) (0:11.83) (0:11.99) (0:11.83) (0:11.99) (0:11.83) (0:12.78) (0:12.65) (0:12.48) (0:11.99) (0:11.83) (0:11.99) (0:11.83) (0:11.99) (0:11.83) (0:12.65) (0:12.65) (0:12.65) (0:12.65) (0:12.89 [5] 0:36.26 [5] 0:23.89 [5] 0:36.26 +2 Cejay Graham Overall 1400m (0:13.35) (0:11.44) (0:12.85) (0:12.64) (0:12.65) (0:12.37) (0:11.69) (0:12.67) (0:12.67) (0:12.67) (0:12.67) (0:12.67) (0:12.67) (0:12.67) (0:12.67) (0:12.67) (0:12.67) (0:12.67) (0:12.67) (0:12.67) (0:12.67) (0:12.67) (0:12.67) (0:12.67) (0:12.67) (0:12.67) (0:12.67) (0:12.67) (0:12.67) (0:12.67) (0:12.67) (0:12.67) (0:12.67) (0:12.67) (0:12.67) (0:12.67) (0:12.67) (0:12.67) (0:12.67) (0:12.67) (0:12.67) (0:12.67) (0:12.67) (0:12.67) (0:12.67) (0:12.67) (0:12.67) (0:12.67) (0:12.67) (0:12.67) (0:12.67) (0:12.67) (0:12.67) (0:12.67) (0:12.67) (0:12.67) (0:12.67) (0:12.67) (0:12.67) (0:12.67) (0:12.67) (0:12.67) (0:12.67) (0:12.67) (0:12.67) (0:12.67) (0:12.67) (0:12.67) (0:12.67) (0:12.67) (0:12.67) (0:12.67) (0:12.67) (0:12.67) (0:12.67) (0:12.67) (0:12.67) (0:12.67) (0:12.67) (0:12.67) (0:12.67) (0:12.67) (0:12.67) (0:12.67) (0:12.67) (0:12.67) (0:12.67) (0:12.67) (0:12.67) (0:12.67) (0:12.67) (0:12.67) (0:12.67) (0:12.67) (0:12.67) (0:12.67) (0:12.67) (0:12.67) (0:12.67) (0:12.67) (0:12.67) (0:12.67) (0:12.67) (0:12.67) (0:12.67) (0:12.67) (0:12.67) (0:12.67) (0:12.67) (0:12.67) (0:12.67) (0:12.67) (0:12.67) (0:12.67) (0:12.67) (0:12.67) (0:12.67) (0:12.67) (0:12.67) (0:12.67) (0:12.67) (0:12.67) (0:12.67) (0:12.67) (0:12.67) (0:12.67) (0:12.67) (0:12.67) (0:12.67) (0:12.67) (0:12.67) (0:12.67) (0:12.67) (0:12.67) (0:12.67) (0:12.67) (0:12.67) (0:12.67) (0:12.67) (0:12.67) (0:12.67) (0:12.67) (0:12.67) (0:12.67) (0:12.67) (0:12.67) (0:12.67) (0:12.67) (0:12.67) (0:12.67) (0:12.67) (0:12.67) (0:12.67) (0:12.67) (0:12.67) (0:12.67) (0:12.67)	1	4	LET'SGO HUGO	9	67.2	0:11.55	1:38.76 [1]	1:25.60 [1]	1:14.05 [4]	1:01.79 [1]	0:49.03 [1]	0:36.66 [1]	0:24.64 [1]	0:36.66	
Angela Jones 1400m 1400m (0:13.21) (0:11.33) (0:12.78) (0:12.65) (0:12.48) (0:11.99) (0:11.83)  3 9 ALECIA 6 66.5 0:11.44 1:39.19 [3] 1:25.84 [5] 1:14.40 [5] 1:01.55 [5] 0:48.91 [5] 0:36.26 [5] 0:23.89 [5] 0:36.26 +2  Cejay Graham Overall 1400m (0:13.35) (0:11.44) (0:12.85) (0:12.64) (0:12.65) (0:12.37) (0:11.69)  4 8 TRUSTY BANDIT 4 65.3 0:11.50 1:39.89 [4] 1:25.99 [8] 1:14.49 [8] 1:01.55 [9] 0:48.92 [9] 0:36.59 [9] 0:24.18 [9] 0:36.59 [9] 0:24.18 [9] 0:36.59 [9] 0:24.18 [9] 0:36.59 [9] 0:24.18 [9] 0:36.59 [9] 0:24.18 [9] 0:36.59 [9] 0:48.92 [9] 0:48.92 [9] 0:48.92 [9] 0:48.92 [9] 0:48.92 [9] 0:48.92 [9] 0:48.92 [9] 0:48.92 [9] 0:48.92 [9] 0:48.92 [9] 0:48.92 [9] 0:48.92 [9] 0:48.92 [9] 0:48.92 [9] 0:48.92 [9] 0:48.92 [9] 0:48.92 [9] 0:48.92 [9] 0:48.92 [9] 0:48.92 [9] 0:48.92 [9] 0:48.92 [9] 0:48.92 [9] 0:48.92 [9] 0:48.92 [9] 0:48.92 [9] 0:48.92 [9] 0:48.92 [9] 0:48.92 [9] 0:48.92 [9] 0:48.92 [9] 0:48.92 [9] 0:48.92 [9] 0:48.92 [9] 0:48.92 [9] 0:48.92 [9] 0:48.92 [9] 0:48.92 [9] 0:48.92 [9] 0:48.92 [9] 0:48.92 [9] 0:48.92 [9] 0:48.92 [9] 0:48.92 [9] 0:48.92 [9] 0:48.92 [9] 0:48.92 [9] 0:48.92 [9] 0:48.92 [9] 0:48.92 [9] 0:48.92 [9] 0:48.92 [9] 0:48.92 [9] 0:48.92 [9] 0:48.92 [9] 0:48.92 [9] 0:48.92 [9] 0:48.92 [9] 0:48.92 [9] 0:48.92 [9] 0:48.92 [9] 0:48.92 [9] 0:48.92 [9] 0:48.92 [9] 0:48.92 [9] 0:48.92 [9] 0:48.92 [9] 0:48.92 [9] 0:48.92 [9] 0:48.92 [9] 0:48.92 [9] 0:48.92 [9] 0:48.92 [9] 0:48.92 [9] 0:48.92 [9] 0:48.92 [9] 0:48.92 [9] 0:48.92 [9] 0:48.92 [9] 0:48.92 [9] 0:48.92 [9] 0:48.92 [9] 0:48.92 [9] 0:48.92 [9] 0:48.92 [9] 0:48.92 [9] 0:48.92 [9] 0:48.92 [9] 0:48.92 [9] 0:48.92 [9] 0:48.92 [9] 0:48.92 [9] 0:48.92 [9] 0:48.92 [9] 0:48.92 [9] 0:48.92 [9] 0:48.92 [9] 0:48.92 [9] 0:48.92 [9] 0:48.92 [9] 0:48.92 [9] 0:48.92 [9] 0:48.92 [9] 0:48.92 [9] 0:48.92 [9] 0:48.92 [9] 0:48.92 [9] 0:48.92 [9] 0:48.92 [9] 0:48.92 [9] 0:48.92 [9] 0:48.92 [9] 0:48.92 [9] 0:48.92 [9] 0:48.92 [9] 0:48.92 [9] 0:48.92 [9] 0:48.92 [9] 0:48.92 [9] 0:48.92 [9] 0:48.92 [9] 0:48.92 [9] 0:48.92 [9] 0:48.92 [9] 0:48.92 [9] 0:48.			Robbie Dolan		Overall	1400m	(0:13.16)	(0:11.55)	(0:12.26)	(0:12.76)	(0:12.37)	(0:12.02)	(0:11.90)		
3         9         ALECIA         6         66.5         0:11.44         1:39.19 [3]         1:25.84 [5]         1:01.55 [5]         0:48.91 [5]         0:23.89 [5]         0:36.26         +2           Cejay Graham         Overall         1400m         (0:13.35)         (0:11.44)         (0:12.85)         (0:12.64)         (0:12.65)         (0:12.37)         (0:11.69)           4         8         TRUSTY BANDIT         4         65.3         0:11.50         1:39.89 [4]         1:25.99 [8]         1:14.49 [8]         1:01.55 [9]         0:48.92 [9]         0:36.59 [9]         0:24.18 [9]         0:36.59         -2           Taylor Marshall         1400m         1400m         (0:13.90)         (0:11.50)         (0:12.94)         (0:12.63)         (0:12.33)         (0:12.41)         (0:11.83)           5         10         LADY BOSSA NOVA         8         66.5         0:11.31         1:39.98 [5]         1:26.39 [6]         1:15.08 [6]         1:02.06 [7]         0:49.43 [7]         0:36.95 [6]         0:24.61 [6]         0:36.95         -4           Kenji Yoshida         1400m         1400m         (0:13.59)         (0:11.31)         (0:13.02)         (0:12.63)         (0:12.48)         (0:12.49)         (0:12.19)           6         1<	2	7	NOBLE DECREE	3	66.9	0:11.33	1:38.91 [2]	1:25.70 [2]	1:14.37 [2]	1:01.59 [2]	0:48.94 [2]	0:36.46 [2]	0:24.47 [2]	0:36.46	-2
Cejay Graham Overall 1400m (0:13.35) (0:11.44) (0:12.85) (0:12.64) (0:12.65) (0:12.37) (0:11.69)  4 8 TRUSTY BANDIT 4 65.3 0:11.50 1:39.89 [4] 1:25.99 [8] 1:14.49 [8] 1:01.55 [9] 0:48.92 [9] 0:36.59 [9] 0:24.18 [9] 0:36.59 -2  Taylor Marshall 1400m 1400m (0:13.90) (0:11.50) (0:12.94) (0:12.63) (0:12.33) (0:12.41) (0:11.83)  5 10 LADY BOSSA NOVA 8 66.5 0:11.31 1:39.98 [5] 1:26.39 [6] 1:15.08 [6] 1:02.06 [7] 0:49.43 [7] 0:36.95 [6] 0:24.61 [6] 0:36.95 -4  Kenji Yoshida 1400m 1400m (0:13.59) (0:11.31) (0:13.02) (0:12.63) (0:12.48) (0:12.34) (0:12.34) (0:12.19)  6 1 CAPTAIN GOOD VIBES 2 65.6 0:11.47 1:40.89 [6] 1:27.29 [7] 1:15.82 [7]  Dan McGillivray Overall 1400m (0:13.60) (0:11.47) (0:12.83) (0:12.63) (0:12.60) (0:12.57) (0:12.49) (0:12.17)  7 2 JAMCART 7 64.4 0:11.58 1:41.04 [7] 1:27.03 [9] 1:15.45 [9] 1:03.08 [8] 0:50.40 [8] 0:37.95 [8] 0:25.33 [8] 0:37.95 +3  Siobhan Rutledge 1400m 1400m (0:14.01) (0:11.58) (0:12.37) (0:12.68) (0:12.63) (0:12.63) (0:12.63) (0:12.63) (0:12.63) (0:12.63) (0:12.65) (0:12.68)  8 5 MAJESTIC LOUVRE 1 67.0 0:11.39 1:41.38 [8] 1:28.14 [4] 1:16.75 [3] 1:03.77 [4] 0:51.14 [4] 0:38.61 [3] 0:26.28 [3] 0:38.61 -3  Brandon Lerena 1400m 1400m (0:13.24) (0:11.39) (0:12.98) (0:12.63) (0:12.63) (0:12.53) (0:12.58)			Angela Jones		1400m	1400m	(0:13.21)	(0:11.33)	(0:12.78)	(0:12.65)	(0:12.48)	(0:11.99)	(0:11.83)		
4 8 TRUSTY BANDIT Taylor Marshall 1400m 1400m 1400m (0:13.90) (0:11.50) (0:12.94) (0:12.63) (0:12.63) (0:12.33) (0:12.41) (0:11.83)  5 10 LADY BOSSA NOVA 8 66.5 0:11.31 1:39.98 [5] 1:26.39 [6] 1:126.39 [6] 1:15.08 [6] 1:02.06 [7] 0:49.43 [7] 0:36.59 [9] 0:24.18 [9] 0:36.59 -2  Taylor Marshall 1400m 1400m (0:13.90) (0:11.50) (0:11.94) (0:12.63) (0:12.63) (0:12.33) (0:12.41) (0:11.83)  5 10 LADY BOSSA NOVA 8 66.5 0:11.31 1:39.98 [5] 1:26.39 [6] 1:15.08 [6] 1:02.06 [7] 0:49.43 [7] 0:36.95 [6] 0:24.61 [6] 0:36.95 -4  Kenji Yoshida 1400m 1400m 1400m (0:13.59) (0:11.31) (0:13.02) (0:12.63) (0:12.63) (0:12.63) (0:12.34) (0:12.34) (0:12.34) (0:12.34) (0:12.37) 0:37.82 -1  Dan McGillivray Overall 1400m (0:13.60) (0:11.47) 1:27.03 [9] 1:15.45 [9] 1:03.08 [8] 0:50.40 [8] 0:37.95 [8] 0:25.33 [8] 0:37.95 +3  Siobhan Rutledge 1400m 1400m (0:14.01) (0:11.38) 1:28.14 [4] 1:16.75 [3] 1:03.77 [4] 0:51.14 [4] 0:38.61 [3] 0:26.28 [3] 0:38.61 -3  Brandon Lerena 1400m 1400m (0:13.24) (0:11.39) (0:12.98) (0:12.98) (0:12.63) (0:12.63) (0:12.53) (0:12.33) (0:12.33) (0:12.33) (0:12.33) (0:12.33) (0:12.33) (0:12.33) (0:12.33) (0:12.33) (0:12.33) (0:12.33) (0:12.33) (0:12.33) (0:12.33) (0:12.33) (0:12.33) (0:12.33) (0:12.68) (0:12.35) (0:12.65) (0:12.65) (0:12.65) (0:12.65) (0:12.65) (0:12.65) (0:12.65) (0:12.65) (0:12.65) (0:12.65) (0:12.65) (0:12.65) (0:12.65) (0:12.65) (0:12.65) (0:12.65) (0:12.65) (0:12.65) (0:12.65) (0:12.65) (0:12.65) (0:12.65) (0:12.65) (0:12.65) (0:12.65) (0:12.65) (0:12.65) (0:12.65) (0:12.65) (0:12.65) (0:12.65) (0:12.65) (0:12.65) (0:12.65) (0:12.65) (0:12.65) (0:12.65) (0:12.65) (0:12.65) (0:12.65) (0:12.65) (0:12.65) (0:12.65) (0:12.65) (0:12.65) (0:12.65) (0:12.65) (0:12.65) (0:12.65) (0:12.65) (0:12.65) (0:12.65) (0:12.65) (0:12.65) (0:12.65) (0:12.65) (0:12.65) (0:12.65) (0:12.65) (0:12.65) (0:12.65) (0:12.65) (0:12.65) (0:12.65) (0:12.65) (0:12.65) (0:12.65) (0:12.65) (0:12.65) (0:12.65) (0:12.65) (0:12.65) (0:12.65) (0:12.65) (0:12.65) (0:12.65) (0:12.65) (0:12.65) (0:12.65) (0:12.65) (0:12.65) (0:12.65)	3	9	ALECIA	6	66.5	0:11.44	1:39.19 [3]	1:25.84 [5]	1:14.40 [5]	1:01.55 [5]	0:48.91 [5]	0:36.26 [5]	0:23.89 [5]	0:36.26	+2
Taylor Marshall 1400m 1400m (0:13.90) (0:11.50) (0:12.94) (0:12.63) (0:12.33) (0:12.41) (0:11.83)  5 10 LADY BOSSA NOVA 8 66.5 0:11.31 1:39.98 [5] 1:26.39 [6] 1:15.08 [6] 1:02.06 [7] 0:49.43 [7] 0:36.95 [6] 0:24.61 [6] 0:36.95 -4  Kenji Yoshida 1400m 1400m (0:13.59) (0:11.31) (0:13.02) (0:12.63) (0:12.48) (0:12.34) (0:12.34) (0:12.19)  6 1 CAPTAIN GOOD VIBES 2 65.6 0:11.47 1:40.89 [6] 1:27.29 [7] 1:15.82 [7] 1:02.99 [6] 0:50.39 [6] 0:37.82 [7] 0:25.33 [7] 0:37.82 -1  Dan McGillivray Overall 1400m (0:13.60) (0:11.47) (0:12.83) (0:12.60) (0:12.57) (0:12.49) (0:12.17)  7 2 JAMCART 7 64.4 0:11.58 1:41.04 [7] 1:27.03 [9] 1:15.45 [9] 1:03.08 [8] 0:50.40 [8] 0:37.95 [8] 0:25.33 [8] 0:37.95 +3  Siobhan Rutledge 1400m 1400m (0:14.01) (0:11.58) (0:12.37) (0:12.68) (0:12.45) (0:12.62) (0:12.60)  8 5 MAJESTIC LOUVRE 1 67.0 0:11.39 1:41.38 [8] 1:28.14 [4] 1:16.75 [3] 1:03.77 [4] 0:51.14 [4] 0:38.61 [3] 0:26.28 [3] 0:38.61 -3  Brandon Lerena 1400m 1400m (0:13.24) (0:11.39) (0:12.98) (0:12.63) (0:12.53) (0:12.53) (0:12.58)			Cejay Graham		Overall	1400m	(0:13.35)	(0:11.44)	(0:12.85)	(0:12.64)	(0:12.65)	(0:12.37)	(0:11.69)		
5         10         LADY BOSSA NOVA         8         66.5         0:11.31         1:39.98 [5]         1:26.39 [6]         1:15.08 [6]         1:02.06 [7]         0:49.43 [7]         0:36.95 [6]         0:24.61 [6]         0:36.95         -4           Kenji Yoshida         1400m         1400m         (0:13.59)         (0:11.31)         (0:13.02)         (0:12.63)         (0:12.48)         (0:12.34)         (0:12.19)           6         1         CAPTAIN GOOD VIBES Dan McGillivray         2         65.6         0:11.47         1:40.89 [6]         1:27.29 [7]         1:15.82 [7]         1:02.99 [6]         0:50.39 [6]         0:37.82 [7]         0:37.82         -1           Dan McGillivray         Overall         1400m         (0:13.60)         (0:11.47)         (0:12.83)         (0:12.60)         (0:12.57)         (0:12.49)         (0:12.17)           7         2         JAMCART         7         64.4         0:11.58         1:41.04 [7]         1:27.03 [9]         1:15.45 [9]         1:03.08 [8]         0:50.40 [8]         0:37.95 [8]         0:25.33 [8]         0:37.95         +3           Siobhan Rutledge         1400m         1400m         (0:11.58)         (0:12.37)         (0:12.68)         (0:12.62)         (0:12.62)         (0:12.62)         (0:12.62) <th>4</th> <th>8</th> <th>TRUSTY BANDIT</th> <th>4</th> <th>65.3</th> <th>0:11.50</th> <th>1:39.89 [4]</th> <th>1:25.99 [8]</th> <th>1:14.49 [8]</th> <th>1:01.55 [9]</th> <th>0:48.92 [9]</th> <th>0:36.59 [9]</th> <th>0:24.18 [9]</th> <th>0:36.59</th> <th>-2</th>	4	8	TRUSTY BANDIT	4	65.3	0:11.50	1:39.89 [4]	1:25.99 [8]	1:14.49 [8]	1:01.55 [9]	0:48.92 [9]	0:36.59 [9]	0:24.18 [9]	0:36.59	-2
Kenji Yoshida       1400m       1400m       (0:13.59)       (0:11.31)       (0:13.02)       (0:12.63)       (0:12.48)       (0:12.34)       (0:12.34)       (0:12.19)         6       1 CAPTAIN GOOD VIBES       2       65.6       0:11.47       1:40.89 [6]       1:27.29 [7]       1:15.82 [7]       1:102.99 [6]       0:50.39 [6]       0:37.82 [7]       0:25.33 [7]       0:37.82       -1         Dan McGillivray       Overall       1400m       (0:13.60)       (0:11.47)       (0:12.83)       (0:12.60)       (0:12.57)       (0:12.49)       (0:12.17)         7       2 JAMCART       7       64.4       0:11.58       1:41.04 [7]       1:27.03 [9]       1:15.45 [9]       1:03.08 [8]       0:50.40 [8]       0:37.95 [8]       0:25.33 [8]       0:37.95       +3         Siobhan Rutledge       1400m       1400m       (0:14.01)       (0:11.58)       (0:12.37)       (0:12.68)       (0:12.45)       (0:12.62)       (0:12.16)         8       5 MAJESTIC LOUVRE       1       67.0       0:11.39       1:28.14 [4]       1:16.75 [3]       1:03.77 [4]       0:51.14 [4]       0:38.61 [3]       0:26.28 [3]       0:38.61       -3         Brandon Lerena       1400m       1400m       (0:13.24)       (0:11.39)       (0:12.98)			Taylor Marshall		1400m	1400m	(0:13.90)	(0:11.50)	(0:12.94)	(0:12.63)	(0:12.33)	(0:12.41)	(0:11.83)		
6 1 CAPTAIN GOOD VIBES 2 65.6 0:11.47 1:40.89 [6] 1:27.29 [7] 1:15.82 [7] 1:02.99 [6] 0:50.39 [6] 0:37.82 [7] 0:25.33 [7] 0:37.82 -1 Dan McGillivray Overall 1400m (0:13.60) (0:11.47) (0:12.83) (0:12.60) (0:12.57) (0:12.49) (0:12.17)  7 2 JAMCART 7 64.4 0:11.58 1:41.04 [7] 1:27.03 [9] 1:15.45 [9] 1:03.08 [8] 0:50.40 [8] 0:37.95 [8] 0:25.33 [8] 0:37.95 +3 Siobhan Rutledge 1400m 1400m (0:14.01) (0:11.58) (0:12.37) (0:12.68) (0:12.45) (0:12.62) (0:12.16)  8 5 MAJESTIC LOUVRE 1 67.0 0:11.39 1:41.38 [8] 1:28.14 [4] 1:16.75 [3] 1:03.77 [4] 0:51.14 [4] 0:38.61 [3] 0:26.28 [3] 0:38.61 -3 Brandon Lerena 1400m 1400m (0:13.24) (0:11.39) (0:12.98) (0:12.98) (0:12.63) (0:12.53) (0:12.33) (0:12.58)  9 3 KING'S WARRIOR 5 67.8 0:11.32 1:42.29 [9] 1:29.07 [3] 1:17.75 [1] 1:04.90 [3] 0:52.05 [3] 0:39.51 [4] 0:27.11 [4] 0:39.51 +3	5	10	LADY BOSSA NOVA	8	66.5	0:11.31	1:39.98 [5]	1:26.39 [6]	1:15.08 [6]	1:02.06 [7]	0:49.43 [7]	0:36.95 [6]	0:24.61 [6]	0:36.95	-4
Dan McGillivray         Overall         1400m         (0:13.60)         (0:11.47)         (0:12.83)         (0:12.60)         (0:12.57)         (0:12.49)         (0:12.17)           7         2 JAMCART         7         64.4         0:11.58         1:41.04 [7]         1:27.03 [9]         1:15.45 [9]         1:03.08 [8]         0:50.40 [8]         0:37.95 [8]         0:25.33 [8]         0:37.95         +3           Siobhan Rutledge         1400m         1400m         (0:11.58)         (0:12.37)         (0:12.68)         (0:12.45)         (0:12.62)         (0:12.16)           8         5 MAJESTIC LOUVRE         1         67.0         0:11.39         1:41.38 [8]         1:28.14 [4]         1:16.75 [3]         1:03.77 [4]         0:51.14 [4]         0:38.61 [3]         0:26.28 [3]         0:38.61         -3           Brandon Lerena         1400m         (0:13.24)         (0:11.39)         (0:12.98)         (0:12.63)         (0:12.53)         (0:12.33)         (0:12.58)           9         3 KING'S WARRIOR         5         67.8         0:11.32         1:42.29 [9]         1:29.07 [3]         1:17.75 [1]         1:04.90 [3]         0:52.05 [3]         0:39.51 [4]         0:27.11 [4]         0:39.51         +3			Kenji Yoshida		1400m	1400m	(0:13.59)	(0:11.31)	(0:13.02)	(0:12.63)	(0:12.48)	(0:12.34)	(0:12.19)		
7 2 JAMCART 7 64.4 0:11.58 1:41.04 [7] 1:27.03 [9] 1:15.45 [9] 1:03.08 [8] 0:50.40 [8] 0:37.95 [8] 0:25.33 [8] 0:37.95 +3  Siobhan Rutledge 1400m 1400m (0:14.01) (0:11.58) (0:12.37) (0:12.68) (0:12.45) (0:12.62) (0:12.16)  8 5 MAJESTIC LOUVRE 1 67.0 0:11.39 1:41.38 [8] 1:28.14 [4] 1:16.75 [3] 1:03.77 [4] 0:51.14 [4] 0:38.61 [3] 0:26.28 [3] 0:38.61 -3  Brandon Lerena 1400m 1400m (0:13.24) (0:11.39) (0:12.98) (0:12.63) (0:12.53) (0:12.53) (0:12.58)  9 3 KING'S WARRIOR 5 67.8 0:11.32 1:42.29 [9] 1:29.07 [3] 1:17.75 [1] 1:04.90 [3] 0:52.05 [3] 0:39.51 [4] 0:27.11 [4] 0:39.51 +3	6	1	CAPTAIN GOOD VIBES	2	65.6	0:11.47	1:40.89 [6]	1:27.29 [7]	1:15.82 [7]	1:02.99 [6]	0:50.39 [6]	0:37.82 [7]	0:25.33 [7]	0:37.82	-1
Siobhan Rutledge 1400m 1400m (0:14.01) (0:11.58) (0:12.37) (0:12.68) (0:12.45) (0:12.62) (0:12.60)  8 5 MAJESTIC LOUVRE 1 67.0 0:11.39 1:41.38 [8] 1:28.14 [4] 1:16.75 [3] 1:03.77 [4] 0:51.14 [4] 0:38.61 [3] 0:26.28 [3] 0:38.61 -3  Brandon Lerena 1400m 1400m (0:13.24) (0:11.39) (0:12.98) (0:12.63) (0:12.53) (0:12.53) (0:12.58)  9 3 KING'S WARRIOR 5 67.8 0:11.32 1:42.29 [9] 1:29.07 [3] 1:17.75 [1] 1:04.90 [3] 0:52.05 [3] 0:39.51 [4] 0:27.11 [4] 0:39.51 +3			Dan McGillivray		Overall	1400m	(0:13.60)	(0:11.47)	(0:12.83)	(0:12.60)	(0:12.57)	(0:12.49)	(0:12.17)		
8 5 MAJESTIC LOUVRE 1 67.0 0:11.39 1:41.38 [8] 1:28.14 [4] 1:16.75 [3] 1:03.77 [4] 0:51.14 [4] 0:38.61 [3] 0:26.28 [3] 0:38.61 -3  Brandon Lerena 1400m 1400m (0:13.24) (0:11.39) (0:12.98) (0:12.63) (0:12.53) (0:12.53) (0:12.58)  9 3 KING'S WARRIOR 5 67.8 0:11.32 1:42.29 [9] 1:29.07 [3] 1:17.75 [1] 1:04.90 [3] 0:52.05 [3] 0:39.51 [4] 0:27.11 [4] 0:39.51 +3	7	2	JAMCART	7	64.4	0:11.58	1:41.04 [7]	1:27.03 [9]	1:15.45 [9]	1:03.08 [8]	0:50.40 [8]	0:37.95 [8]	0:25.33 [8]	0:37.95	+3
Brandon Lerena 1400m 1400m (0:13.24) (0:11.39) (0:12.98) (0:12.63) (0:12.53) (0:12.33) (0:12.58)  9 3 KING'S WARRIOR 5 67.8 0:11.32 1:42.29 [9] 1:29.07 [3] 1:17.75 [1] 1:04.90 [3] 0:52.05 [3] 0:39.51 [4] 0:27.11 [4] 0:39.51 +3			Siobhan Rutledge		1400m	1400m	(0:14.01)	(0:11.58)	(0:12.37)	(0:12.68)	(0:12.45)	(0:12.62)	(0:12.16)		
9 3 KING'S WARRIOR 5 67.8 0:11.32 1:42.29 [9] 1:29.07 [3] 1:17.75 [1] 1:04.90 [3] 0:52.05 [3] 0:39.51 [4] 0:27.11 [4] 0:39.51 +3	8	5	MAJESTIC LOUVRE	1	67.0	0:11.39	1:41.38 [8]	1:28.14 [4]	1:16.75 [3]	1:03.77 [4]	0:51.14 [4]	0:38.61 [3]	0:26.28 [3]	0:38.61	-3
			Brandon Lerena		1400m	1400m	(0:13.24)	(0:11.39)	(0:12.98)	(0:12.63)	(0:12.53)	(0:12.33)	(0:12.58)		
Anthony Allen Overall 1400m (0:13.22) (0:11.32) (0:12.85) (0:12.85) (0:12.54) (0:12.40) (0:12.75)	9	3	KING'S WARRIOR	5	67.8	0:11.32	1:42.29 [9]	1:29.07 [3]	1:17.75 [1]	1:04.90 [3]	0:52.05 [3]	0:39.51 [4]	0:27.11 [4]	0:39.51	+3
			Anthony Allen		Overall	1400m	(0:13.22)	(0:11.32)	(0:12.85)	(0:12.85)	(0:12.54)	(0:12.40)	(0:12.75)		

Scratched: Mazis (#6)

NA

Report Created: Sun 22 December 2024 14:17 GM (Note: Timing is based on position data)

[] Ranking at each section and finish .:-.- No data available at this section

No data available at this sec No data available SCN Saddle cloth number
DNF Did not finish
DNT Did not track





### Race 3: CLAYTON'S TOWING SERVICE PTY LTD QTIS Three-Year-Old Maiden Plate - 1600m



SCT SUNSHINE COAST TURF CLUB

22 December 2024 - 14:01

Track Rating: Soft 6, Weather: Fine, Rail Position: +12m Entire

Section	200m	Last 600m
Field Times	0:12.74	0:36.66
	(0:12.74)	

						(0.12.17)			
Rank	TAB	Horse/Jockey	Barrier	Top Speed [km/h]	Fastest Section		Margin		Distance Travelled [m]
1	4	LET'SGO HUGO	9	67.2	0:11.55	0:12.74 [1]	1:38.76	0:36.66	
		Robbie Dolan		Overall	1400m	(0:12.74)			
2	7	NOBLE DECREE	3	66.9	0:11.33	0:12.64 [2]	0.8L	0:36.46	-2
		Angela Jones		1400m	1400m	(0:12.64)			
3	9	ALECIA	6	66.5	0:11.44	0:12.20 [3]	2.3L	0:36.26	+2
		Cejay Graham		Overall	1400m	(0:12.20)			
4	8	TRUSTY BANDIT	4	65.3	0:11.50	0:12.35 [4]	6.3L	0:36.59	-2
		Taylor Marshall		1400m	1400m	(0:12.35)			
5	10	LADY BOSSA NOVA	8	66.5	0:11.31	0:12.42 [5]	6.7L	0:36.95	-4
		Kenji Yoshida		1400m	1400m	(0:12.42)			
6	1	CAPTAIN GOOD VIBES	2	65.6	0:11.47	0:13.16 [7]	12L	0:37.82	-1
		Dan McGillivray		Overall	1400m	(0:13.16)			
7	2	JAMCART	7	64.4	0:11.58	0:13.17 [8]	12.8L	0:37.95	+3
		Siobhan Rutledge		1400m	1400m	(0:13.17)			
8	5	MAJESTIC LOUVRE	1	67.0	0:11.39	0:13.70 [6]	14.6L	0:38.61	-3
		Brandon Lerena		1400m	1400m	(0:13.70)			
9	3	KING'S WARRIOR	5	67.8	0:11.32	0:14.36 [9]	19.9L	0:39.51	+3
		Anthony Allen		Overall	1400m	(0:14.36)			

Scratched: Mazis (#6)

NA

Report Created: Sun 22 December 2024 14:17 GM (Note: Timing is based on position data)

[] Ranking at each section and finish No data available at this section

No data available

SCN Saddle cloth number DNF Did not finish DNT Did not track





# Horse/Jockey Name Let'sgo Hugo Final Rank 1 Fastest Section Time (Section) Top Speed [km/h] (Section) Race State Let'sgo Hugo 0:11.55 (1400m) Finished



#### **Sunshine Coast QLD Professional**

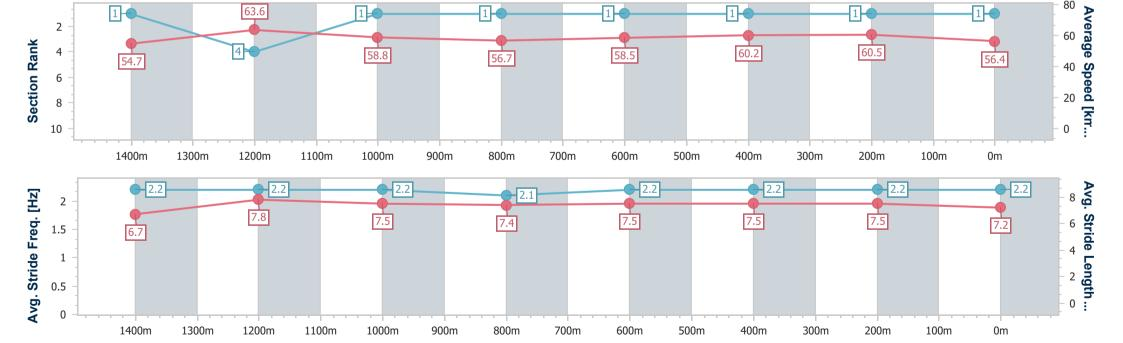
#### Race 3: CLAYTON'S TOWING SERVICE PTY LTD QTIS Three-Year-Old Maiden Plate - 1600m



22 December 2024 - 14:01

Track Rating: Soft 6, Weather: Fine, Rail Position: +12m Entire

Section	Overall	1400m	1200m	1000m	800m	600m	400m	200m			
Section Times	1:38.76 [1] (0:13.16)	1:25.60 [1] (0:11.55)	1:14.05 [4] (0:12.26)	1:01.79 [1] (0:12.76)	0:49.03 [1] (0:12.37)	0:36.66 [1] (0:12.02)	0:24.64 [1] (0:11.90)	0:12.74 [1] (0:12.74)			
Average Speed [km/h]	54.7	63.6	58.8	56.7	58.5	60.2	60.5	56.4			
Top Speed [km/h]	67.2	67.2	60.1	57.9	60.0	60.4	61.4	58.7			
Avg. Dist. to Rail [m]	8.9	5.4	4.2	2.2	1.3	0.4	0.2	0.6			
Avg. Stride Freq. [Hz]	2.2	2.2	2.2	2.1	2.2	2.2	2.2	2.2			
Avg. Stride Length [m]	6.7	7.8	7.5	7.4	7.5	7.5	7.5	7.2			



Report Created: Sun 22 December 2024 14:17 GMT+10

[] Ranking at each section and finish

-:--- No data available at this section

NA No data available



Page 3/11



# Horse/Jockey Name Final Rank 2 Fastest Section Time (Section) Top Speed [km/h] (Section) Race State Noble Decree 0:11.33 (1400m) 66.9 (1400m) Finished



#### **Sunshine Coast QLD Professional**

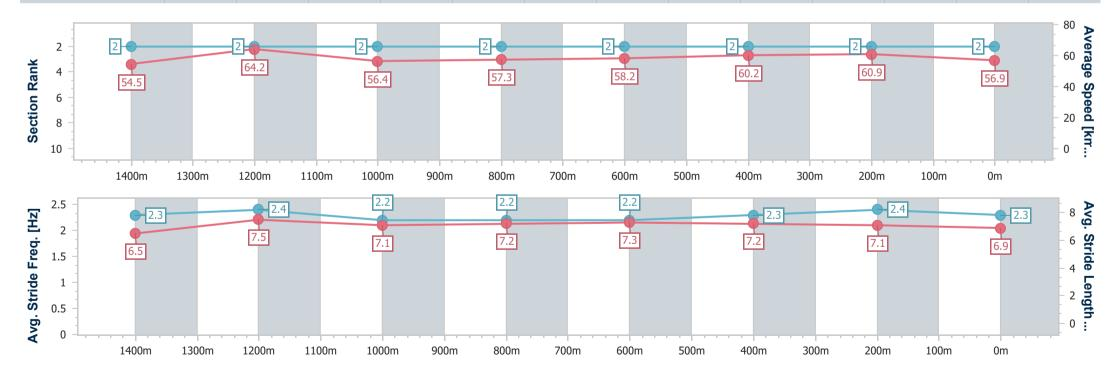
#### Race 3: CLAYTON'S TOWING SERVICE PTY LTD QTIS Three-Year-Old Maiden Plate - 1600m



22 December 2024 - 14:01

Track Rating: Soft 6, Weather: Fine, Rail Position: +12m Entire

										į
Section	Overall	1400m	1200m	1000m	800m	600m	400m	200m		
Section Times	1:38.91 [2] (0:13.21)	1:25.70 [2] (0:11.33)	1:14.37 [2] (0:12.78)	1:01.59 [2] (0:12.65)	0:48.94 [2] (0:12.48)	0:36.46 [2] (0:11.99)	0:24.47 [2] (0:11.83)	0:12.64 [2] (0:12.64)		
Average Speed [km/h]	54.5	64.2	56.4	57.3	58.2	60.2	60.9	56.9		
Top Speed [km/h]	66.7	66.9	59.2	58.3	59.9	62.2	62.6	60.8		
Avg. Dist. to Rail [m]	3.9	3.3	2.6	2.6	1.3	0.3	1.3	2.9		
Avg. Stride Freq. [Hz]	2.3	2.4	2.2	2.2	2.2	2.3	2.4	2.3		
Avg. Stride Length [m]	6.5	7.5	7.1	7.2	7.3	7.2	7.1	6.9		



Report Created: Sun 22 December 2024 14:17 GMT+10

[] Ranking at each section and finish

-:--- No data available at this section

NA No data available



Page 4/11



# Horse/Jockey Name Alecia Final Rank 3 Fastest Section Time (Section) Top Speed [km/h] (Section) Race State Alecia 0:11.44 (1400m) Finished



#### **Sunshine Coast QLD Professional**

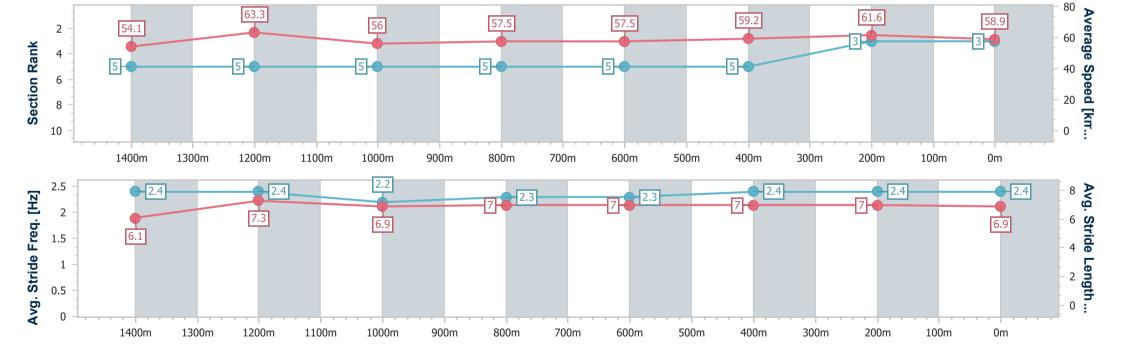
#### Race 3: CLAYTON'S TOWING SERVICE PTY LTD QTIS Three-Year-Old Maiden Plate - 1600m



22 December 2024 - 14:01

Track Rating: Soft 6, Weather: Fine, Rail Position: +12m Entire

• 4		4.400	4000	4000							
Section	Overall	1400m	1200m	1000m	800m	600m	400m	200m			
Section Times	1:39.19 [3] (0:13.35)	1:25.84 [5] (0:11.44)	1:14.40 [5] (0:12.85)	1:01.55 [5] (0:12.64)	0:48.91 [5] (0:12.65)	0:36.26 [5] (0:12.37)	0:23.89 [5] (0:11.69)	0:12.20 [3] (0:12.20)			
Average Speed [km/h]	54.1	63.3	56.0	57.5	57.5	59.2	61.6	58.9			
Top Speed [km/h]	66.5	65.5	60.3	58.3	59.4	60.6	62.2	62.1			
Avg. Dist. to Rail [m]	6.2	2.7	2.0	3.0	2.2	2.6	2.7	0.8			
Avg. Stride Freq. [Hz]	2.4	2.4	2.2	2.3	2.3	2.4	2.4	2.4			
Avg. Stride Length [m]	6.1	7.3	6.9	7.0	7.0	7.0	7.0	6.9			



Report Created: Sun 22 December 2024 14:17 GMT+10

[] Ranking at each section and finish

-:--- No data available at this section

NA No data available



Page 5/11



Horse/Jockey Name	Trusty Bandit
Final Rank	4
Fastest Section Time (Section)	0:11.50 (1400m)
Top Speed [km/h] (Section)	65.3 (1400m)
Race State	Finished



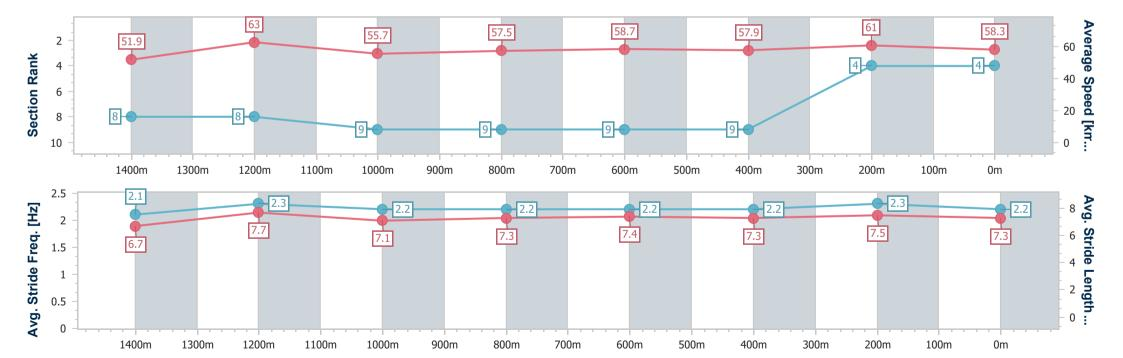
#### Race 3: CLAYTON'S TOWING SERVICE PTY LTD QTIS Three-Year-Old Maiden Plate - 1600m



22 December 2024 - 14:01

Track Rating: Soft 6, Weather: Fine, Rail Position: +12m Entire

Section	Overall	1400m	1200m	1000m	800m	600m	400m	200m	
Section Times	1:39.89 [4] (0:13.90)	1:25.99 [8] (0:11.50)	1:14.49 [8] (0:12.94)	1:01.55 [9] (0:12.63)	0:48.92 [9] (0:12.33)	0:36.59 [9] (0:12.41)	0:24.18 [9] (0:11.83)	0:12.35 [4] (0:12.35)	
Average Speed [km/h]	51.9	63.0	55.7	57.5	58.7	57.9	61.0	58.3	
Top Speed [km/h]	64.8	65.3	60.7	58.7	59.6	60.2	62.2	61.9	
Avg. Dist. to Rail [m]	4.0	3.1	2.9	2.5	0.7	0.2	2.5	3.1	
Avg. Stride Freq. [Hz]	2.1	2.3	2.2	2.2	2.2	2.2	2.3	2.2	
Avg. Stride Length [m]	6.7	7.7	7.1	7.3	7.4	7.3	7.5	7.3	



Report Created: Sun 22 December 2024 14:17 GMT+10

[] Ranking at each section and finish

-:--- No data available at this section

NA No data available



Page 6/11



Horse/Jockey Name	Lady Bossa Nova
Final Rank	5
Fastest Section Time (Section)	0:11.31 (1400m)
Top Speed [km/h] (Section)	66.5 (1400m)
Race State	Finished



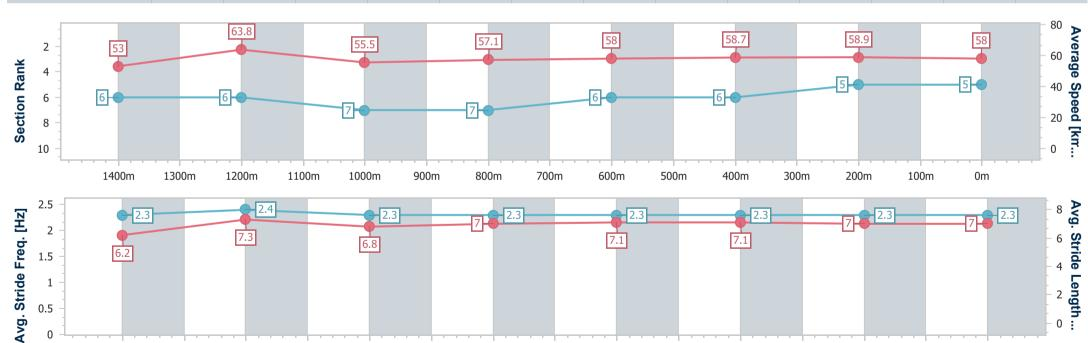
#### Race 3: CLAYTON'S TOWING SERVICE PTY LTD QTIS Three-Year-Old Maiden Plate - 1600m



22 December 2024 - 14:01

Track Rating: Soft 6, Weather: Fine, Rail Position: +12m Entire

Section	Overall	1400m	1200m	1000m	800m	600m	400m	200m			
Section Times	1:39.98 [5] (0:13.59)	1:26.39 [6] (0:11.31)	1:15.08 [6] (0:13.02)	1:02.06 [7] (0:12.63)	0:49.43 [7] (0:12.48)	0:36.95 [6] (0:12.34)	0:24.61 [6] (0:12.19)	0:12.42 [5] (0:12.42)			
Average Speed [km/h]	53.0	63.8	55.5	57.1	58.0	58.7	58.9	58.0			
Top Speed [km/h]	65.9	66.5	59.5	58.6	59.3	60.0	60.4	60.3			
Avg. Dist. to Rail [m]	7.4	1.7	1.2	1.2	0.8	0.8	0.4	0.8			
Avg. Stride Freq. [Hz]	2.3	2.4	2.3	2.3	2.3	2.3	2.3	2.3			
Avg. Stride Length [m]	6.2	7.3	6.8	7.0	7.1	7.1	7.0	7.0			



700m

600m

500m

400m

Report Created: Sun 22 December 2024 14:17 GMT+10

1300m

1200m

1100m

1000m

900m

800m

[] Ranking at each section and finish

-:--- No data available at this section

1400m

NA No data available



100m

0m

Page 7/11

200m

300m



Horse/Jockey Name	Captain Good Vibes
Final Rank	6
Fastest Section Time (Section)	0:11.47 (1400m)
Top Speed [km/h] (Section)	65.6 (Overall)
Race State	Finished



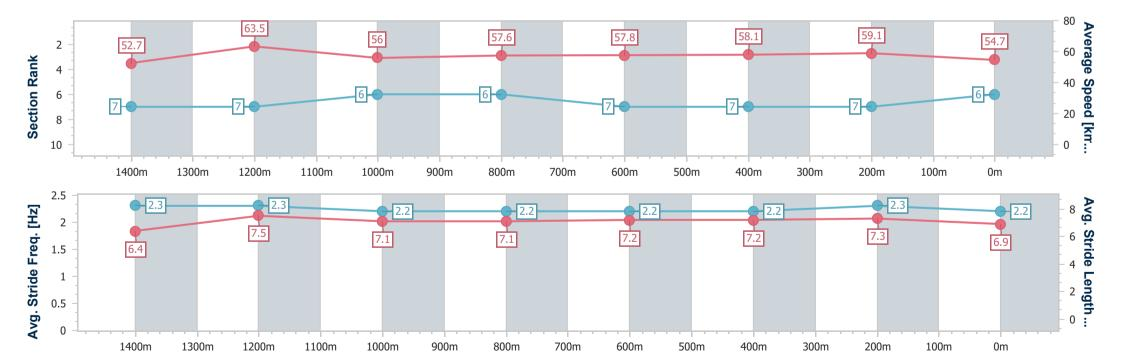
#### Race 3: CLAYTON'S TOWING SERVICE PTY LTD QTIS Three-Year-Old Maiden Plate - 1600m



22 December 2024 - 14:01

Track Rating: Soft 6, Weather: Fine, Rail Position: +12m Entire

Section	Overall	1400m	1200m	1000m	800m	600m	400m	200m			
Section Times	1:40.89 [6] (0:13.60)	1:27.29 [7] (0:11.47)	1:15.82 [7] (0:12.83)	1:02.99 [6] (0:12.60)	0:50.39 [6] (0:12.57)	0:37.82 [7] (0:12.49)	0:25.33 [7] (0:12.17)	0:13.16 [7] (0:13.16)			
Average Speed [km/h]	52.7	63.5	56.0	57.6	57.8	58.1	59.1	54.7			
Top Speed [km/h]	65.6	65.4	60.3	58.8	58.1	59.2	60.0	57.2			
Avg. Dist. to Rail [m]	3.8	2.1	3.1	2.9	1.2	1.2	4.0	4.6			
Avg. Stride Freq. [Hz]	2.3	2.3	2.2	2.2	2.2	2.2	2.3	2.2			
Avg. Stride Length [m]	6.4	7.5	7.1	7.1	7.2	7.2	7.3	6.9			



Report Created: Sun 22 December 2024 14:17 GMT+10

[] Ranking at each section and finish

-:--- No data available at this section

NA No data available



Page 8/11



# Horse/Jockey Name Final Rank 7 Fastest Section Time (Section) Top Speed [km/h] (Section) Race State Jamcart 7 6:11.58 (1400m) 64.4 (1400m) Finished



#### **Sunshine Coast QLD Professional**

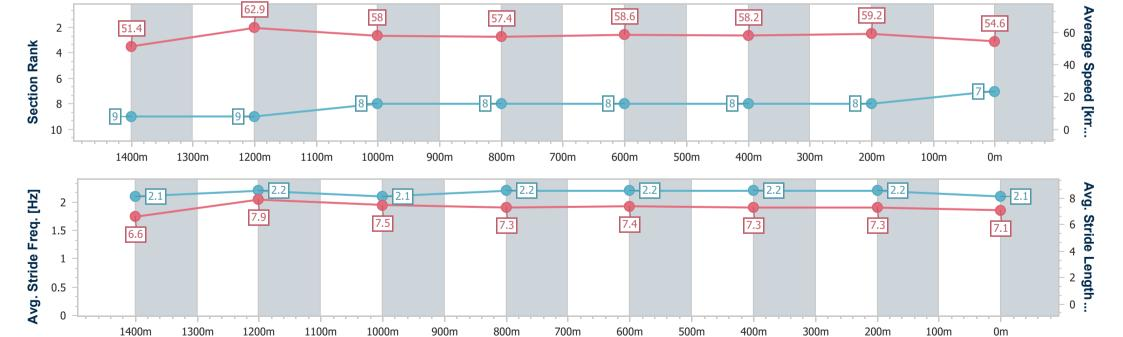
#### Race 3: CLAYTON'S TOWING SERVICE PTY LTD QTIS Three-Year-Old Maiden Plate - 1600m



22 December 2024 - 14:01

Track Rating: Soft 6, Weather: Fine, Rail Position: +12m Entire

Section	Overall	1400m	1200m	1000m	800m	600m	400m	200m			
Section Times	1:41.04 [7] (0:14.01)	1:27.03 [9] (0:11.58)	1:15.45 [9] (0:12.37)	1:03.08 [8] (0:12.68)	0:50.40 [8] (0:12.45)	0:37.95 [8] (0:12.62)	0:25.33 [8] (0:12.16)	0:13.17 [8] (0:13.17)			
Average Speed [km/h]	51.4	62.9	58.0	57.4	58.6	58.2	59.2	54.6			
Top Speed [km/h]	64.1	64.4	60.8	59.0	59.6	59.5	60.3	57.5			
Avg. Dist. to Rail [m]	6.5	3.5	3.3	3.1	2.4	3.3	4.8	4.7			
Avg. Stride Freq. [Hz]	2.1	2.2	2.1	2.2	2.2	2.2	2.2	2.1			
Avg. Stride Length [m]	6.6	7.9	7.5	7.3	7.4	7.3	7.3	7.1			



Report Created: Sun 22 December 2024 14:17 GMT+10

[] Ranking at each section and finish

-:--- No data available at this section

NA No data available



Page 9/11



# Horse/Jockey Name Majestic Louvre Final Rank 8 Fastest Section Time (Section) 0:11.39 (1400m) Top Speed [km/h] (Section) 67.0 (1400m) Race State Finished



#### **Sunshine Coast QLD Professional**

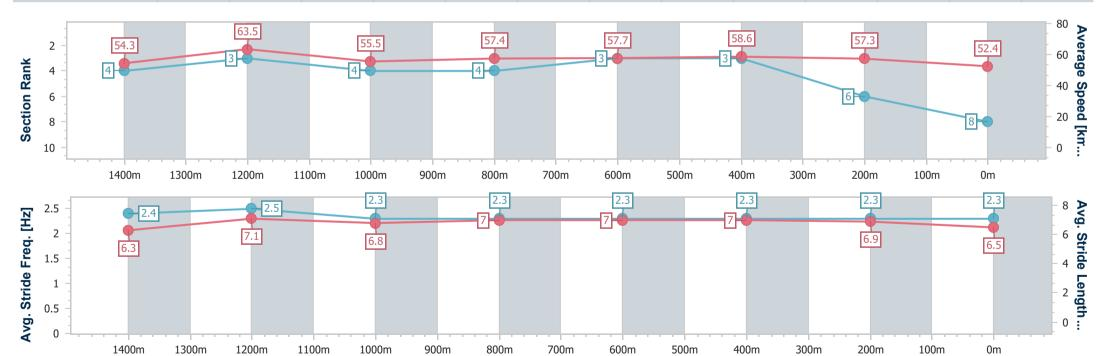
#### Race 3: CLAYTON'S TOWING SERVICE PTY LTD QTIS Three-Year-Old Maiden Plate - 1600m



22 December 2024 - 14:01

Track Rating: Soft 6, Weather: Fine, Rail Position: +12m Entire

Section	Overall	1400m	1200m	1000m	800m	600m	400m	200m	
Section Times	1:41.38 [8] (0:13.24)	1:28.14 [4] (0:11.39)	1:16.75 [3] (0:12.98)	1:03.77 [4] (0:12.63)	0:51.14 [4] (0:12.53)	0:38.61 [3] (0:12.33)	0:26.28 [3] (0:12.58)	0:13.70 [6] (0:13.70)	
Average Speed [km/h]	54.3	63.5	55.5	57.4	57.7	58.6	57.3	52.4	
Top Speed [km/h]	66.8	67.0	59.2	58.6	58.7	59.4	59.1	56.3	
Avg. Dist. to Rail [m]	2.1	1.6	1.8	2.1	1.2	0.3	1.3	1.4	
Avg. Stride Freq. [Hz]	2.4	2.5	2.3	2.3	2.3	2.3	2.3	2.3	
Avg. Stride Length [m]	6.3	7.1	6.8	7.0	7.0	7.0	6.9	6.5	



Report Created: Sun 22 December 2024 14:17 GMT+10

[] Ranking at each section and finish

-:--- No data available at this section

NA No data available



Page 10/11



# Horse/Jockey Name King's Warrior Final Rank 9 Fastest Section Time (Section) Top Speed [km/h] (Section) Race State King's Warrior 67.8 (Overall) Finished



#### **Sunshine Coast QLD Professional**

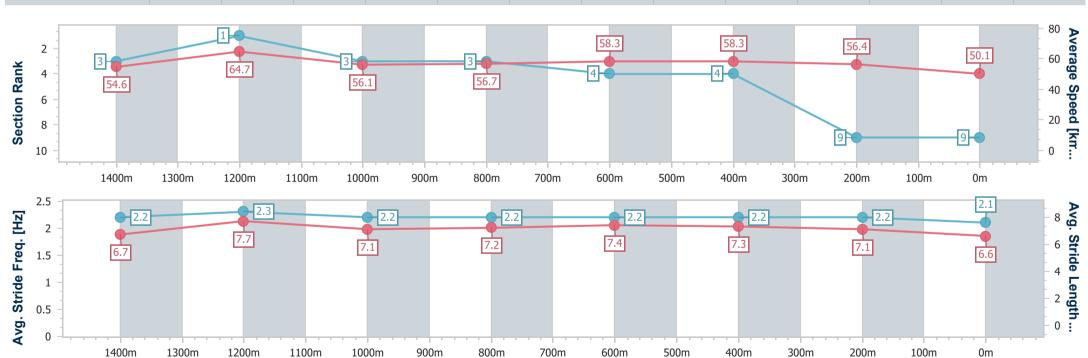
#### Race 3: CLAYTON'S TOWING SERVICE PTY LTD QTIS Three-Year-Old Maiden Plate - 1600m



22 December 2024 - 14:01

Track Rating: Soft 6, Weather: Fine, Rail Position: +12m Entire

Section	Overall	1400m	1200m	1000m	800m	600m	400m	200m	
Section Times	1:42.29 [9] (0:13.22)	1:29.07 [3] (0:11.32)	1:17.75 [1] (0:12.85)	1:04.90 [3] (0:12.85)	0:52.05 [3] (0:12.54)	0:39.51 [4] (0:12.40)	0:27.11 [4] (0:12.75)	0:14.36 [9] (0:14.36)	
Average Speed [km/h]	54.6	64.7	56.1	56.7	58.3	58.3	56.4	50.1	
Top Speed [km/h]	67.8	67.7	60.3	58.6	59.3	58.8	58.3	54.1	
Avg. Dist. to Rail [m]	5.8	4.8	4.3	4.2	2.5	0.8	2.1	1.2	
Avg. Stride Freq. [Hz]	2.2	2.3	2.2	2.2	2.2	2.2	2.2	2.1	
Avg. Stride Length [m]	6.7	7.7	7.1	7.2	7.4	7.3	7.1	6.6	



Report Created: Sun 22 December 2024 14:17 GMT+10

[] Ranking at each section and finish

-:--- No data available at this section

NA No data available



Page 11/11