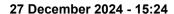


### **Ipswich QLD Professional**

### Race 4: IMPERIAL RACING Class 4 Handicap - 1200m





Track Rating: Good 4, Weather: Fine, Rail Position: +7m Entire

Section Field						Overall 1:10.14 (0:13.76)	1000m 0:56.38 (0:11.11)	800m 0:45.27 (0:11.32)	600m 0:33.95 (0:11.28)	400m 0:22.67 (0:11.18)	200m 0:11.49 (0:11.49)		Last 600m 0:33.95	
Rank	TAB	Horse/Jockey	Barrier	Top Speed [km/h]	Fastest Section							Margin		Distance Travelled [m]
1	4	THE FIXER	1	66.0	0:11.11	1:10.14 [1]	0:56.38 [1]	0:45.27 [1]	0:33.95 [1]	0:22.67 [1]	0:11.49 [1]	1:10.14	0:33.95	
		Jake Bayliss		Overall	1000m	(0:13.76)	(0:11.11)	(0:11.32)	(0:11.28)	(0:11.18)	(0:11.49)			
2	2	I SEE YOU COMING	4	66.5	0:11.05	1:10.29 [2]	0:56.26 [3]	0:45.10 [4]	0:33.76 [4]	0:22.56 [3]	0:11.51 [3]	0.89L	0:33.76	+3
		Michael Rodd		400m	400m	(0:14.03)	(0:11.16)	(0:11.34)	(0:11.20)	(0:11.05)	(0:11.51)			
3	5	COMMAND APPROVED	2	66.6	0:11.18	1:10.36 [3]	0:56.58 [2]	0:45.40 [2]	0:34.05 [2]	0:22.83 [2]	0:11.61 [2]	1.28L	0:34.05	+1
		Chelsea Baker		400m	1000m	(0:13.78)	(0:11.18)	(0:11.35)	(0:11.22)	(0:11.22)	(0:11.61)			
4	6	JUKEBOX GLOW	3	66.7	0:10.95	1:10.90 [4]	0:56.76 [4]	0:45.81 [3]	0:34.38 [3]	0:23.09 [4]	0:11.76 [4]	4.46L	0:34.38	+0
		Georgina Cartwright		1000m	1000m	(0:14.14)	(0:10.95)	(0:11.43)	(0:11.29)	(0:11.33)	(0:11.76)			

Scratched: Zelgaria (#1), Maid To Fit (#3), Worthy Essgee (#7), Almighty Rising (#8)







## Horse/Jockey Name The Fixer Final Rank 1 Fastest Section Time (Section) Top Speed [km/h] (Section) Race State The Fixer 66.0 (Overall) Finished



### **Ipswich QLD Professional**

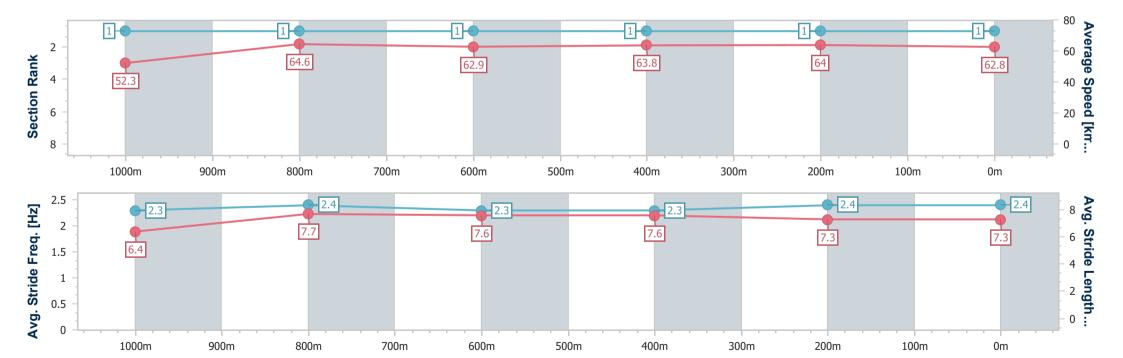
### Race 4: IMPERIAL RACING Class 4 Handicap - 1200m



27 December 2024 - 15:24

Track Rating: Good 4, Weather: Fine, Rail Position: +7m Entire

Section	Overall	1000m	800m	600m	400m	200m
Section Times	1:10.14 [1] (0:13.76)	0:56.38 [1] (0:11.11)	0:45.27 [1] (0:11.32)	0:33.95 [1] (0:11.28)	0:22.67 [1] (0:11.18)	0:11.49 [1] (0:11.49)
Average Speed [km/h]	52.3	64.6	62.9	63.8	64.0	62.8
Top Speed [km/h]	66.0	65.9	63.9	64.8	65.6	64.1
Avg. Dist. to Rail [m]	0.5	1.9	2.6	0.8	1.3	1.1
Avg. Stride Freq. [Hz]	2.3	2.4	2.3	2.3	2.4	2.4
Avg. Stride Length [m]	6.4	7.7	7.6	7.6	7.3	7.3



Report Created: Fri 27 December 2024 15:47 GMT+10

[] Ranking at each section and finish

-:--- No data available at this section





# Horse/Jockey Name Final Rank Fastest Section Time (Section) Top Speed [km/h] (Section) Race State I See You Coming 0:11.05 (400m) Finished



### **Ipswich QLD Professional**

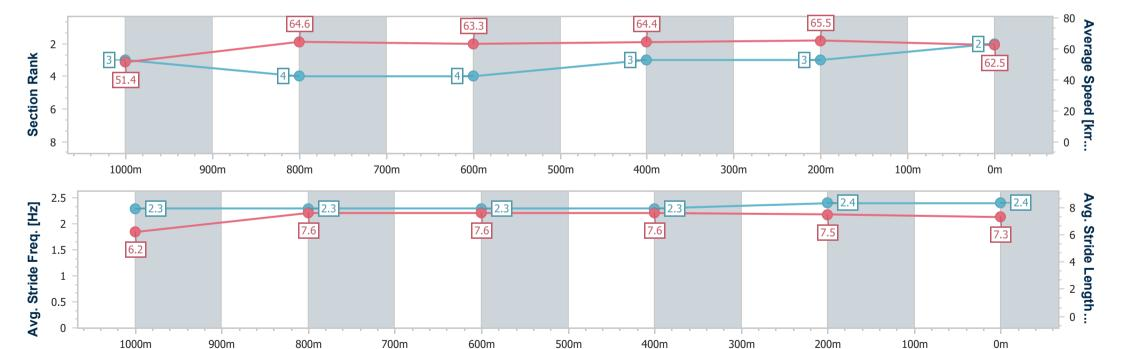
### Race 4: IMPERIAL RACING Class 4 Handicap - 1200m



27 December 2024 - 15:24

Track Rating: Good 4, Weather: Fine, Rail Position: +7m Entire

Section	Overall	1000m	800m	600m	400m	200m
Section Times	1:10.29 [2] (0:14.03)	0:56.26 [3] (0:11.16)	0:45.10 [4] (0:11.34)	0:33.76 [4] (0:11.20)	0:22.56 [3] (0:11.05)	0:11.51 [3] (0:11.51)
Average Speed [km/h]	51.4	64.6	63.3	64.4	65.5	62.5
Top Speed [km/h]	66.2	66.0	64.2	65.5	66.5	66.0
Avg. Dist. to Rail [m]	3.9	0.4	0.5	0.4	2.2	4.2
Avg. Stride Freq. [Hz]	2.3	2.3	2.3	2.3	2.4	2.4
Avg. Stride Length [m]	6.2	7.6	7.6	7.6	7.5	7.3



Report Created: Fri 27 December 2024 15:47 GMT+10

[] Ranking at each section and finish

-:--- No data available at this section





## Horse/Jockey Name Command Approved Final Rank 3 Fastest Section Time (Section) Top Speed [km/h] (Section) Race State Command Approved 6:11.18 (1000m) Finished



### **Ipswich QLD Professional**

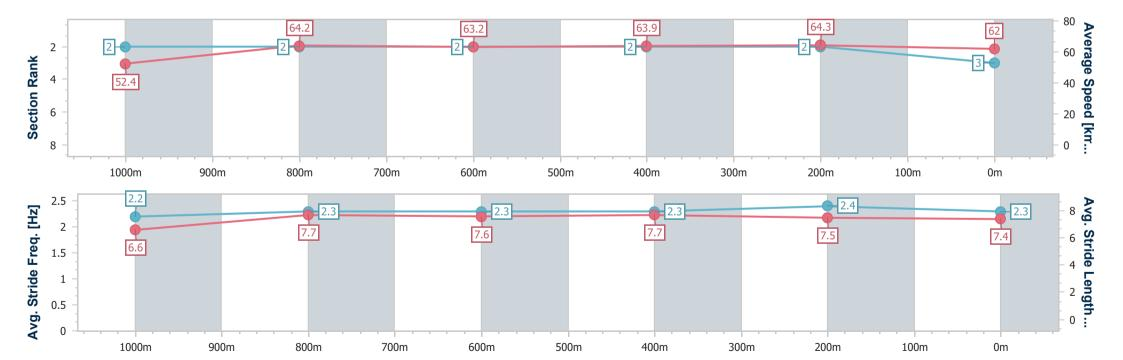
Race 4: IMPERIAL RACING Class 4 Handicap - 1200m



27 December 2024 - 15:24

Track Rating: Good 4, Weather: Fine, Rail Position: +7m Entire

Section	Overall	1000m	800m	600m	400m	200m			
Section Times	1:10.36 [3] (0:13.78)	0:56.58 [2] (0:11.18)	0:45.40 [2] (0:11.35)	0:34.05 [2] (0:11.22)	0:22.83 [2] (0:11.22)	0:11.61 [2] (0:11.61)			
Average Speed [km/h]	52.4	64.2	63.2	63.9	64.3	62.0			
Top Speed [km/h]	66.0	66.0	64.1	65.4	66.6	64.2			
Avg. Dist. to Rail [m]	2.9	0.5	1.3	0.9	1.5	3.8			
Avg. Stride Freq. [Hz]	2.2	2.3	2.3	2.3	2.4	2.3			
Avg. Stride Length [m]	6.6	7.7	7.6	7.7	7.5	7.4			



Report Created: Fri 27 December 2024 15:47 GMT+10

[] Ranking at each section and finish

-:--- No data available at this section





## Horse/Jockey Name Final Rank Fastest Section Time (Section) Top Speed [km/h] (Section) Race State Jukebox Glow 6.7 (1000m) Finished



### **Ipswich QLD Professional**

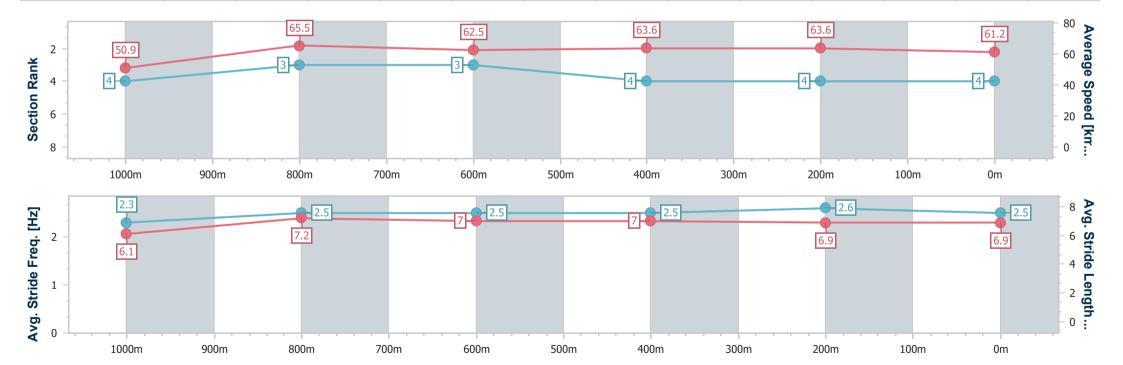
### Race 4: IMPERIAL RACING Class 4 Handicap - 1200m



27 December 2024 - 15:24

Track Rating: Good 4, Weather: Fine, Rail Position: +7m Entire

Section	Overall	1000m	800m	600m	400m	200m			
Section Times	1:10.90 [4] (0:14.14)	0:56.76 [4] (0:10.95)	0:45.81 [3] (0:11.43)	0:34.38 [3] (0:11.29)	0:23.09 [4] (0:11.33)	0:11.76 [4] (0:11.76)			
Average Speed [km/h]	50.9	65.5	62.5	63.6	63.6	61.2			
Top Speed [km/h]	66.7	66.7	64.5	65.7	65.9	63.4			
Avg. Dist. to Rail [m]	1.9	1.3	1.2	1.6	0.9	2.5			
Avg. Stride Freq. [Hz]	2.3	2.5	2.5	2.5	2.6	2.5			
Avg. Stride Length [m]	6.1	7.2	7.0	7.0	6.9	6.9			



Report Created: Fri 27 December 2024 15:47 GMT+10

[] Ranking at each section and finish

-:--- No data available at this section

