

Race 8: MAGIC MILLIONS BUFFERING - 1400m





Track Rating: Good 3, Weather: Fine, Rail Position: +6.5m 1000m-400m; +6m Remainder

Section Field		5				Overall 1:21.09 (0:13.58)	1200m 1:07.51 (0:10.83)	1000m 0:56.68 (0:11.37)	800m 0:45.31 (0:11.49)	600m 0:33.82 (0:11.18)	400m 0:22.64 (0:11.00)	Last 600m 0:33.82	
Rank	TAE	B Horse/Jockey	Barrier	Top Speed [km/h]	Fastest Section								Distance Travelled [m]
1	12	TRANSATLANTIC	9	68.1	0:10.75	1:21.09 [1]	1:07.39 [4]	0:56.44 [4]	0:45.09 [4]	0:33.56 [4]	0:22.39 [3]	0:33.56	
		Ryan Maloney		400m	400m	(0:13.70)	(0:10.95)	(0:11.35)	(0:11.53)	(0:11.17)	(0:10.75)		
2	1	ROBUSTO	12	67.2	0:10.86	1:21.28 [2]	1:07.64 [2]	0:56.78 [2]	0:45.36 [2]	0:33.85 [2]	0:22.74 [2]	0:33.85	-8
		Joshua Parr		1200m	1200m	(0:13.64)	(0:10.86)	(0:11.42)	(0:11.51)	(0:11.11)	(0:10.91)		
3	2	CIFRADO	2	67.2	0:10.88	1:21.36 [3]	1:07.41 [6]	0:56.33 [6]	0:44.94 [6]	0:33.53 [5]	0:22.44 [5]	0:33.53	-10
		Boris Thornton		600m	400m	(0:13.95)	(0:11.08)	(0:11.39)	(0:11.41)	(0:11.09)	(0:10.88)		
4	4	ROTHFIRE	5	67.6	0:10.83	1:21.76 [4]	1:08.18 [1]	0:57.35 [1]	0:45.98 [1]	0:34.49 [1]	0:23.31 [1]	0:34.49	-8
		Bailey Wheeler		Overall	1200m	(0:13.58)	(0:10.83)	(0:11.37)	(0:11.49)	(0:11.18)	(0:11.09)		
5	5	STRAIT ACER	3	66.8	0:10.91	1:21.84 [5]	1:07.72 [7]	0:56.64 [9]	0:45.35 [9]	0:33.91 [9]	0:22.61 [9]	0:33.91	-8
		Michael Rodd		400m	400m	(0:14.12)	(0:11.08)	(0:11.29)	(0:11.44)	(0:11.30)	(0:10.91)		
6	7	CONTEMPORARY	11	68.4	0:10.87	1:21.86 [6]	1:07.71 [9]	0:56.77 [8]	0:45.43 [7]	0:34.02 [6]	0:22.88 [6]	0:34.02	-4
		Angela Jones		400m	400m	(0:14.15)	(0:10.94)	(0:11.34)	(0:11.41)	(0:11.14)	(0:10.87)		
7	3	TAMERLANE	1	66.8	0:10.96	1:21.96 [7]	1:08.29 [3]	0:57.33 [3]	0:46.00 [3]	0:34.48 [3]	0:23.18 [4]	0:34.48	-6
		Jason Collett		1200m	1200m	(0:13.67)	(0:10.96)	(0:11.33)	(0:11.52)	(0:11.30)	(0:11.17)		
8	8	MILLANE	6	67.4	0:10.84	1:22.07 [8]	1:07.44 [12]	0:56.51 [12]	0:45.33 [11]	0:33.87 [12]	0:22.63 [12]	0:33.87	-5
		Vlad Duric		400m	400m	(0:14.63)	(0:10.93)	(0:11.18)	(0:11.46)	(0:11.24)	(0:10.84)		
9	10	THE DROVER	4	67.6	0:10.95	1:22.09 [9]	1:07.95 [8]	0:57.00 [7]	0:45.64 [8]	0:34.25 [7]	0:22.90 [8]	0:34.25	-4
		Nikita Beriman		Overall	1200m	(0:14.14)	(0:10.95)	(0:11.36)	(0:11.39)	(0:11.35)	(0:11.06)		
10	9	ZOOLOGY	8	67.1	0:10.97	1:22.20 [10]	1:07.88 [10]	0:56.91 [10]	0:45.67 [10]	0:34.31 [8]	0:22.96 [10]	0:34.31	-2
		Chad Schofield		1200m	1200m	(0:14.32)	(0:10.97)	(0:11.24)	(0:11.36)	(0:11.35)	(0:11.00)		

Scratched: Ovidius (#11)

Report Created: Sat 28 December 2024 16:59 GMT (Note: Timing is based on position data)

[] Ranking at each section and finish .:-..- No data available at this section

NA No data available

SCN Saddle cloth number
DNF Did not finish

DNT Did not track





Race 8: MAGIC MILLIONS BUFFERING - 1400m



28 December 2024 - 16:33

Track Rating: Good 3, Weather: Fine, Rail Position: +6.5m 1000m-400m; +6m Remainder

Section Field		es				Overall 1:21.09 (0:13.58)	1200m 1:07.51 (0:10.83)	1000m 0:56.68 (0:11.37)	800m 0:45.31 (0:11.49)	600m 0:33.82 (0:11.18)	400m 0:22.64 (0:11.00)	Last 600m 0:33.82	
Rank	TA	B Horse/Jockey	Barrier	Top Speed [km/h]	Fastest Section								Distance Travelled [m]
11	1:	3 TRIFLING	7	66.9	0:11.04	1:22.75 [11]	1:08.87 [5]	0:57.83 [5]	0:46.39 [5]	0:34.78 [10]	0:23.61 [7]	0:34.78	+0
		Robbie Dolan		1200m	1200m	(0:13.88)	(0:11.04)	(0:11.44)	(0:11.61)	(0:11.17)	(0:11.23)		
12	6	UCALLEDIT	10	67.1	0:10.97	1:22.78 [12]	1:08.21 [11]	0:57.24 [11]	0:45.98 [12]	0:34.72 [11]	0:23.40 [11]	0:34.72	-1
		Andrew Mallyon		400m	1200m	(0:14.57)	(0:10.97)	(0:11.26)	(0:11.26)	(0:11.32)	(0:11.11)		

Scratched: Ovidius (#11)

Report Created: Sat 28 December 2024 16:59 GMT (Note: Timing is based on position data)



SCN Saddle cloth number
DNF Did not finish
DNT Did not track





Race 8: MAGIC MILLIONS BUFFERING - 1400m



28 December 2024 - 16:33

Track Rating: Good 3, Weather: Fine, Rail Position: +6.5m 1000m-400m; +6m Remainder

Section		200m	Last 600m
Field Times		0:11.64	0:33.82
		(0:11.64)	
Rank TAB Horse/Jockey	Barrier Top Speed Faste [km/h] Section	•	

Rank	IAB	6 Horse/Jockey	Barrier	[km/h]	Section Section		Margin		Travelled [m]
1	12	TRANSATLANTIC	9	68.1	0:10.75	0:11.64 [2]	1:21.09	0:33.56	
		Ryan Maloney		400m	400m	(0:11.64)			
2	1	ROBUSTO	12	67.2	0:10.86	0:11.83 [1]	1.08L	0:33.85	-8
		Joshua Parr		1200m	1200m	(0:11.83)			
3	2	CIFRADO	2	67.2	0:10.88	0:11.56 [4]	1.57L	0:33.53	-10
		Boris Thornton		600m	400m	(0:11.56)			
4	4	ROTHFIRE	5	67.6	0:10.83	0:12.22 [3]	3.91L	0:34.49	-8
		Bailey Wheeler		Overall	1200m	(0:12.22)			
5	5	STRAIT ACER	3	66.8	0:10.91	0:11.70 [7]	4.4L	0:33.91	-8
		Michael Rodd		400m	400m	(0:11.70)			
6	7	CONTEMPORARY	11	68.4	0:10.87	0:12.01 [5]	4.49L	0:34.02	-4
		Angela Jones		400m	400m	(0:12.01)			
7	3	TAMERLANE	1	66.8	0:10.96	0:12.01 [6]	5.11L	0:34.48	-6
		Jason Collett		1200m	1200m	(0:12.01)			
8	8	MILLANE	6	67.4	0:10.84	0:11.79 [10]	5.76L	0:33.87	-5
		Vlad Duric		400m	400m	(0:11.79)			
9	10	THE DROVER	4	67.6	0:10.95	0:11.84 [9]	5.87L	0:34.25	-4
		Nikita Beriman		Overall	1200m	(0:11.84)			
10	9	ZOOLOGY	8	67.1	0:10.97	0:11.96 [8]	6.49L	0:34.31	-2
		Chad Schofield		1200m	1200m	(0:11.96)			

Scratched: Ovidius (#11)

NA

Report Created: Sat 28 December 2024 16:59 GMT (Note: Timing is based on position data)

[] Ranking at each section and finish

No data available at this section No data available SCN Saddle cloth number
DNF Did not finish
DNT Did not track



Page 3/16

Distance



Race 8: MAGIC MILLIONS BUFFERING - 1400m



28 December 2024 - 16:33

Track Rating: Good 3, Weather: Fine, Rail Position: +6.5m 1000m-400m; +6m Remainder

 Section
 200m
 Last 600m

 Field Times
 0:11.64
 0:33.82

 (0:11.64)
 0:40.82

						(**************************************				
Rank	TAE	3 Horse/Jockey	Barrier	Top Speed [km/h]	Fastest Section		Margin			Distance Travelled [m]
11	13	TRIFLING	7	66.9	0:11.04	0:12.38 [11]	9.76L		0:34.78	+0
		Robbie Dolan		1200m	1200m	(0:12.38)				
12	6	UCALLEDIT	10	67.1	0:10.97	0:12.29 [12]	9.94L		0:34.72	-1
		Andrew Mallyon		400m	1200m	(0:12.29)				

Scratched: Ovidius (#11)

Report Created: Sat 28 December 2024 16:59 GMT (Note: Timing is based on position data)



SCN Saddle cloth number
DNF Did not finish
DNT Did not track





Horse/Jockey Name	Transatlantic
Final Rank	1
Fastest Section Time (Section)	0:10.75 (400m)
Top Speed [km/h] (Section)	68.1 (400m)
Race State	Finished





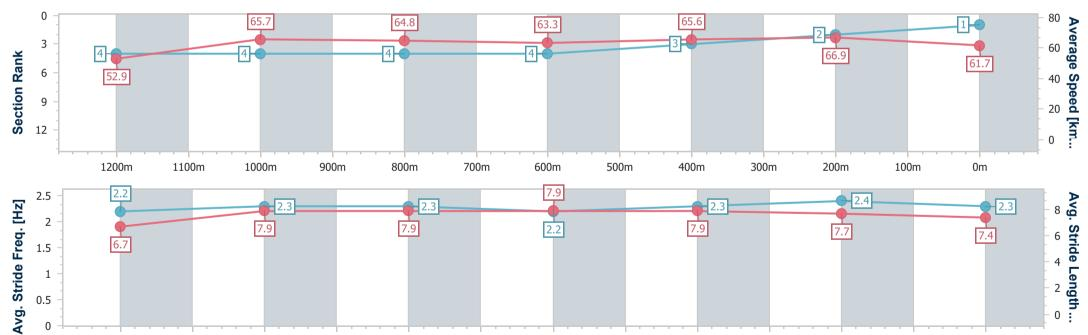
Race 8: MAGIC MILLIONS BUFFERING - 1400m

28 December 2024 - 16:33

BRISBANE

Track Rating: Good 3, Weather: Fine, Rail Position: +6.5m 1000m- RACING CLUB 400m: +6m Remainder

Se	ection	Overall	1200m	1000m	800m	600m	400m	200m
Section	on Times	1:21.09 [1] (0:13.70)	1:07.39 [4] (0:10.95)	0:56.44 [4] (0:11.35)	0:45.09 [4] (0:11.53)	0:33.56 [4] (0:11.17)	0:22.39 [3] (0:10.75)	0:11.64 [2] (0:11.64)
Average S	Speed [km/h]	52.9	65.7	64.8	63.3	65.6	66.9	61.7
Top Sp	eed [km/h]	65.7	67.1	65.5	64.1	68.1	68.1	65.2
Avg. Dist	t. to Rail [m]	7.2	2.9	3.9	3.8	2.9	6.0	6.9
Avg. Stric	de Freq. [Hz]	2.2	2.3	2.3	2.2	2.3	2.4	2.3
Avg. Strid	le Length [m]	6.7	7.9	7.9	7.9	7.9	7.7	7.4



600m

500m

400m

300m

200m

700m

Report Created: Sat 28 December 2024 16:59 GMT+10

1100m

1000m

900m

800m

[] Ranking at each section and finish

-:--- No data available at this section

1200m

NA No data available



0m

Page 5/16



Horse/Jockey Name	Robusto
Final Rank	2
Fastest Section Time (Section)	0:10.86 (1200m)
Top Speed [km/h] (Section)	67.2 (1200m)
Race State	Finished





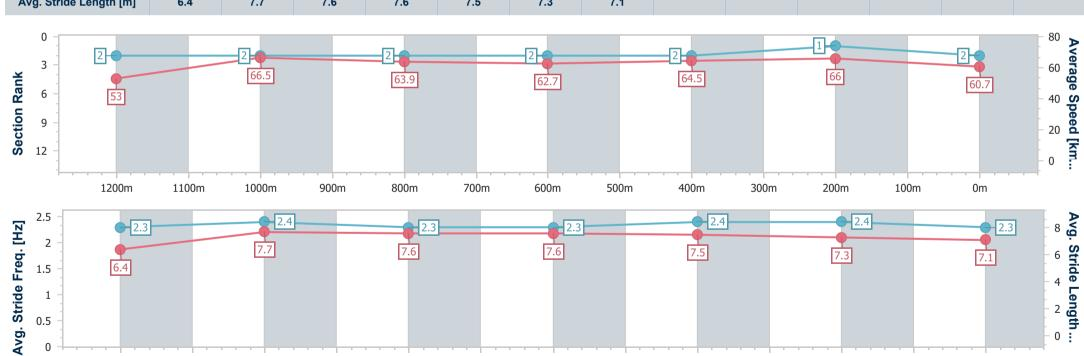
Race 8: MAGIC MILLIONS BUFFERING - 1400m

28 December 2024 - 16:33

BRISBANE

Track Rating: Good 3, Weather: Fine, Rail Position: +6.5m 1000m- RACING CLUB 400m; +6m Remainder

Section	Overall	1200m	1000m	800m	600m	400m	200m
Section Times	1:21.28 [2] (0:13.64)	1:07.64 [2] (0:10.86)	0:56.78 [2] (0:11.42)	0:45.36 [2] (0:11.51)	0:33.85 [2] (0:11.11)	0:22.74 [2] (0:10.91)	0:11.83 [1] (0:11.83)
Average Speed [km/h]	53.0	66.5	63.9	62.7	64.5	66.0	60.7
Top Speed [km/h]	67.0	67.2	65.0	63.6	66.9	67.0	64.2
Avg. Dist. to Rail [m]	10.1	4.0	2.3	0.7	0.9	2.6	4.7
Avg. Stride Freq. [Hz]	2.3	2.4	2.3	2.3	2.4	2.4	2.3
Avg. Stride Length [m]	6.4	7.7	7.6	7.6	7.5	7.3	7.1



600m

500m

400m

300m

200m

700m

Report Created: Sat 28 December 2024 16:59 GMT+10

1100m

1000m

900m

800m

[] Ranking at each section and finish

-:--- No data available at this section

1200m

NA No data available



0m

Page 6/16



Horse/Jockey Name	Cifrado
Final Rank	3
Fastest Section Time (Section)	0:10.88 (400m)
Top Speed [km/h] (Section)	67.2 (600m)
Race State	Finished





Race 8: MAGIC MILLIONS BUFFERING - 1400m

28 December 2024 - 16:33

BRISBANE

Track Rating: Good 3, Weather: Fine, Rail Position: +6.5m 1000m- RACINGCLUB 400m; +6m Remainder

Sec	ction	Overall	1200m	1000m	800m	600m	400m	200m						
Sectio	on Times	1:21.36 [3] (0:13.95)	1:07.41 [6] (0:11.08)	0:56.33 [6] (0:11.39)	0:44.94 [6] (0:11.41)	0:33.53 [5] (0:11.09)	0:22.44 [5] (0:10.88)	0:11.56 [4] (0:11.56)						
Average S	Speed [km/h]	51.7	65.1	63.7	63.4	64.3	66.1	62.3						
Top Spe	eed [km/h]	64.8	65.8	64.3	63.9	67.2	67.1	64.8						
Avg. Dist.	t. to Rail [m]	4.5	2.0	1.6	0.7	1.6	0.7	0.7						
Avg. Strid	de Freq. [Hz]	2.2	2.3	2.3	2.3	2.3	2.5	2.4						
Avg. Stride	e Length [m]	6.5	7.8	7.8	7.8	7.7	7.4	7.3						
3 - 6 - 9 - 12 - 12 - 12 - 12 - 12 - 12 - 12	51.7		65.1		63.7		5		5		4		3	80 Average Speed [km
	1200m	1100m	1000m	900m	800m	700m	600m	500m	400m	300m	200m	100m	0m	
2.5 - 1.5 - 1.5 - 1.5 - 0.5 -	6.5		7.8		7.8		7.8		7.7		7.4		7.3	8 6 4 2 0

600m

500m

400m

300m

200m

Report Created: Sat 28 December 2024 16:59 GMT+10

1100m

1000m

900m

800m

700m

[] Ranking at each section and finish

-:--- No data available at this section

1200m

NA No data available



0m

Page 7/16



Horse/Jockey Name	Rothfire
Final Rank	4
Fastest Section Time (Section)	0:10.83 (1200m)
Top Speed [km/h] (Section)	67.6 (Overall)
Race State	Finished





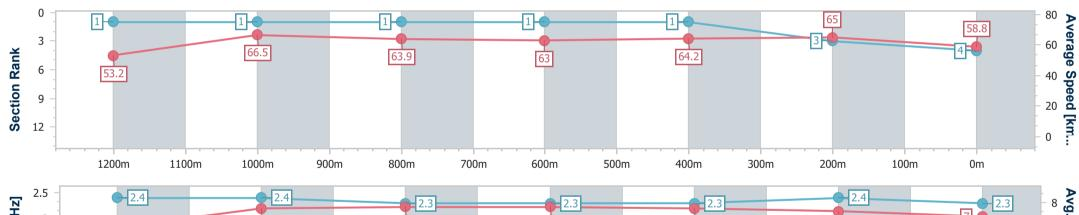
Race 8: MAGIC MILLIONS BUFFERING - 1400m

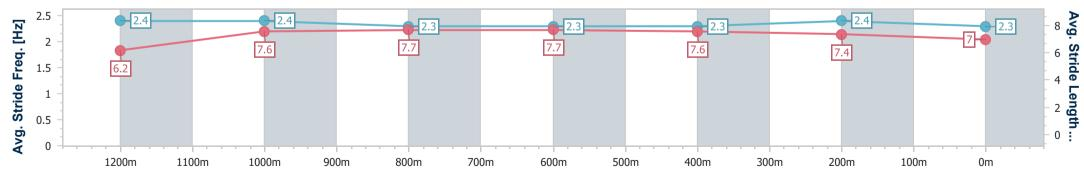
28 December 2024 - 16:33

BRISBANE

Track Rating: Good 3, Weather: Fine, Rail Position: +6.5m 1000m- RACING CLUB 400m; +6m Remainder

Section	Overall	1200m	1000m	800m	600m	400m	200m
Section Times	1:21.76 [4] (0:13.58)	1:08.18 [1] (0:10.83)	0:57.35 [1] (0:11.37)	0:45.98 [1] (0:11.49)	0:34.49 [1] (0:11.18)	0:23.31 [1] (0:11.09)	0:12.22 [3] (0:12.22)
Average Speed [km/h]	53.2	66.5	63.9	63.0	64.2	65.0	58.8
Top Speed [km/h]	67.6	67.5	65.8	63.8	66.1	65.9	63.0
Avg. Dist. to Rail [m]	4.9	2.3	1.6	0.9	0.4	1.0	0.8
Avg. Stride Freq. [Hz]	2.4	2.4	2.3	2.3	2.3	2.4	2.3
Avg. Stride Length [m]	6.2	7.6	7.7	7.7	7.6	7.4	7.0





Report Created: Sat 28 December 2024 16:59 GMT+10

[] Ranking at each section and finish

-:--- No data available at this section

NA No data available



Page 8/16



Horse/Jockey Name	Strait Acer
Final Rank	5
Fastest Section Time (Section)	0:10.91 (400m)
Top Speed [km/h] (Section)	66.8 (400m)
Race State	Finished





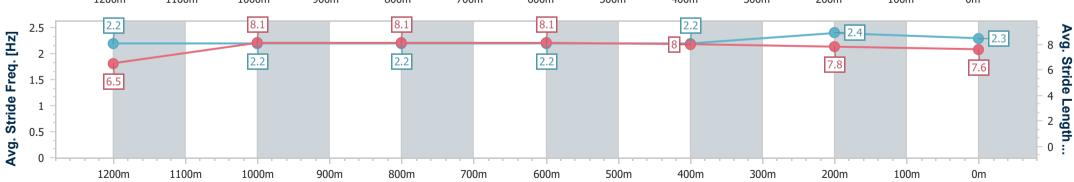
Race 8: MAGIC MILLIONS BUFFERING - 1400m

28 December 2024 - 16:33

BRISBANE

Track Rating: Good 3, Weather: Fine, Rail Position: +6.5m 1000m- RACING CLUB
400m: +6m Remainder

									400	m; +6m Remaind	ler		
Section	Overall	1200m	1000m	800m	600m	400m	200m						
Section Times	1:21.84 [5] (0:14.12)	1:07.72 [7] (0:11.08)	0:56.64 [9] (0:11.29)	0:45.35 [9] (0:11.44)	0:33.91 [9] (0:11.30)	0:22.61 [9] (0:10.91)	0:11.70 [7] (0:11.70)						
Average Speed [km/h]	51.0	65.3	63.9	63.4	63.9	65.9	61.6						
Top Speed [km/h]	65.6	66.0	64.8	65.1	65.7	66.8	64.7						
Avg. Dist. to Rail [m]	3.4	1.2	1.3	1.4	0.6	2.9	5.3						
Avg. Stride Freq. [Hz]	2.2	2.2	2.2	2.2	2.2	2.4	2.3						
Avg. Stride Length [m]	6.5	8.1	8.1	8.1	8.0	7.8	7.6						
0		9		63.9		63.4		63.9		65.9		5	80 Average Speed [km
1200m	1100m	1000m	900m	800m	700m	600m	500m	400m	300m	200m	100m	0m	



Report Created: Sat 28 December 2024 16:59 GMT+10

[] Ranking at each section and finish

-:--- No data available at this section

NA No data available



Page 9/16



Avg. Stride Length [m]

6.4

7.9

Horse/Jockey Name	Contemporary
Final Rank	6
Fastest Section Time (Section)	0:10.87 (400m)
Top Speed [km/h] (Section)	68.4 (400m)
Race State	Finished

8.0

8.0

7.9



7.5

Eagle Farm QLD Professional

Race 8: MAGIC MILLIONS BUFFERING - 1400m



28 December 2024 - 16:33

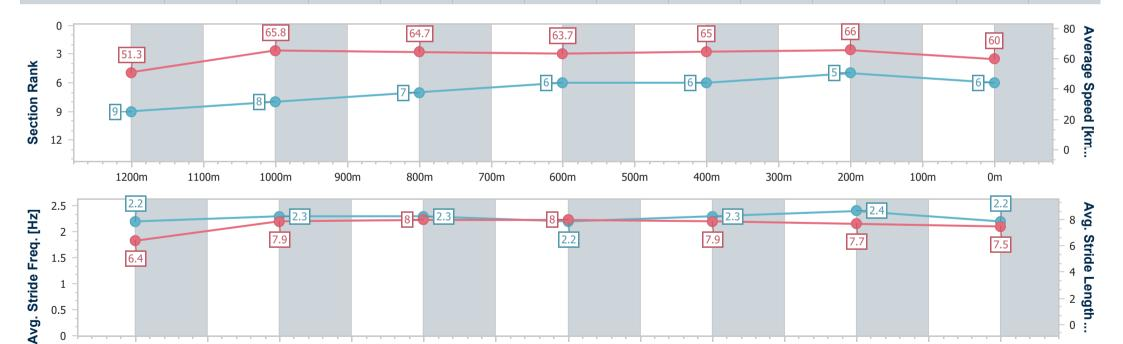
300m

200m

BRISBANE Track Rating: Good 3, Weather: Fine, Rail Position: +6.5m 1000m- RACING CLUB 400m; +6m Remainder

Section	Overall	1200m	1000m	800m	600m	400m	200m
Section Times	1:21.86 [6] (0:14.15)	1:07.71 [9] (0:10.94)	0:56.77 [8] (0:11.34)	0:45.43 [7] (0:11.41)	0:34.02 [6] (0:11.14)	0:22.88 [6] (0:10.87)	0:12.01 [5] (0:12.01)
Average Speed [km/h]	51.3	65.8	64.7	63.7	65.0	66.0	60.0
Top Speed [km/h]	67.1	68.0	65.2	64.5	67.5	68.4	63.7
Avg. Dist. to Rail [m]	8.0	4.0	3.6	2.0	0.7	4.5	5.1
Avg. Stride Freq. [Hz]	2.2	2.3	2.3	2.2	2.3	2.4	2.2

7.7



600m

500m

400m

Report Created: Sat 28 December 2024 16:59 GMT+10

1100m

1000m

900m

800m

700m

[] Ranking at each section and finish

No data available at this section -0----

1200m

No data available NA

0



0m

Page 10/16



Horse/Jockey Name	Tamerlane
Final Rank	7
Fastest Section Time (Section)	0:10.96 (1200m)
Top Speed [km/h] (Section)	66.8 (1200m)
Race State	Finished



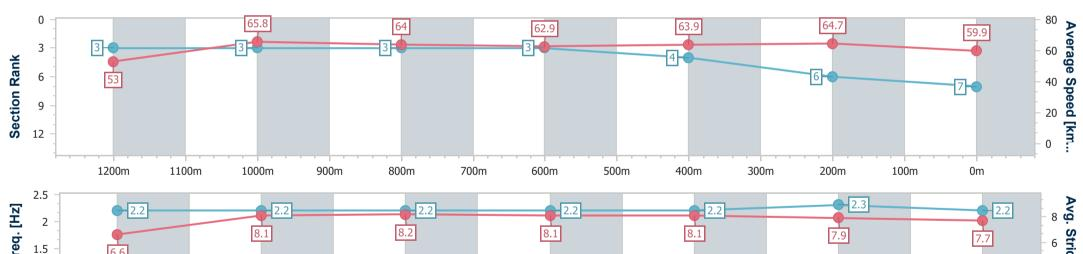
Race 8: MAGIC MILLIONS BUFFERING - 1400m

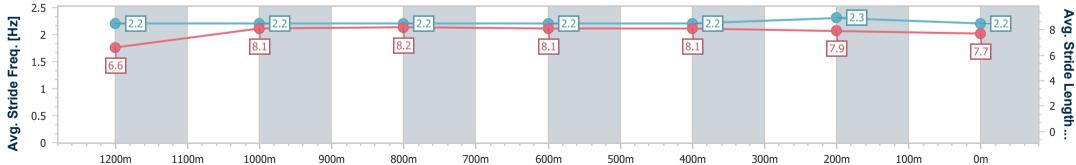
28 December 2024 - 16:33

BRISBANE

Track Rating: Good 3, Weather: Fine, Rail Position: +6.5m 1000m- RACING CLUB 400m: +6m Remainder

Section	Overall	1200m	1000m	800m	600m	400m	200m
Section Times	1:21.96 [7] (0:13.67)	1:08.29 [3] (0:10.96)	0:57.33 [3] (0:11.33)	0:46.00 [3] (0:11.52)	0:34.48 [3] (0:11.30)	0:23.18 [4] (0:11.17)	0:12.01 [6] (0:12.01)
Average Speed [km/h]	53.0	65.8	64.0	62.9	63.9	64.7	59.9
Top Speed [km/h]	65.8	66.8	64.6	63.8	65.4	65.4	63.0
Avg. Dist. to Rail [m]	3.4	2.0	2.0	1.4	0.8	2.8	3.1
Avg. Stride Freq. [Hz]	2.2	2.2	2.2	2.2	2.2	2.3	2.2
Avg. Stride Length [m]	6.6	8.1	8.2	8.1	8.1	7.9	7.7





Report Created: Sat 28 December 2024 16:59 GMT+10

[] Ranking at each section and finish

-:--- No data available at this section

NA No data available



Page 11/16



Horse/Jockey Name	Millane
Final Rank	8
Fastest Section Time (Section)	0:10.84 (400m)
Top Speed [km/h] (Section)	67.4 (400m)
Race State	Finished





Race 8: MAGIC MILLIONS BUFFERING - 1400m

28 December 2024 - 16:33

BRISBANE

Track Rating: Good 3, Weather: Fine, Rail Position: +6.5m 1000m- RACING CLUB 400m; +6m Remainder



Report Created: Sat 28 December 2024 16:59 GMT+10

[] Ranking at each section and finish

-:--- No data available at this section

NA No data available



Page 12/16



Horse/Jockey Name	The Drover
Final Rank	9
Fastest Section Time (Section)	0:10.95 (1200m)
Top Speed [km/h] (Section)	67.6 (Overall)
Paca State	Finished



1400---

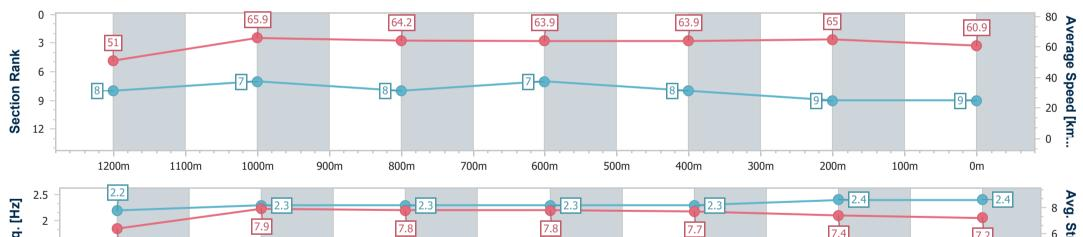
Race 8: MAGIC MILLIONS BUFFERING - 1400m

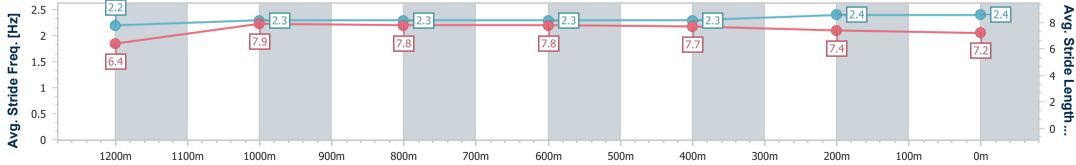
28 December 2024 - 16:33

BRISBANE

Track Rating: Good 3, Weather: Fine, Rail Position: +6.5m 1000m- RACING CLUB 400m: +6m Remainder

Section	Overall	1200m	1000m	800m	600m	400m	200m
Section	Overall	1200111	1000111	000111	000111	400111	200111
Section Times	1:22.09 [9] (0:14.14)	1:07.95 [8] (0:10.95)	0:57.00 [7] (0:11.36)	0:45.64 [8] (0:11.39)	0:34.25 [7] (0:11.35)	0:22.90 [8] (0:11.06)	0:11.84 [9] (0:11.84)
Average Speed [km/h]	51.0	65.9	64.2	63.9	63.9	65.0	60.9
Top Speed [km/h]	67.6	67.6	65.0	65.0	66.3	67.0	63.5
Avg. Dist. to Rail [m]	4.9	2.8	2.6	2.3	1.3	4.6	6.3
Avg. Stride Freq. [Hz]	2.2	2.3	2.3	2.3	2.3	2.4	2.4
Avg. Stride Length [m]	6.4	7.9	7.8	7.8	7.7	7.4	7.2





Report Created: Sat 28 December 2024 16:59 GMT+10

[] Ranking at each section and finish

-:--- No data available at this section

NA No data available



Page 13/16



Horse/Jockey Name	Zoology
Final Rank	10
Fastest Section Time (Section)	0:10.97 (1200m)
Top Speed [km/h] (Section)	67.1 (1200m)
Race State	Finished





Race 8: MAGIC MILLIONS BUFFERING - 1400m

28 December 2024 - 16:33

BRISBANE

Track Rating: Good 3, Weather: Fine, Rail Position: +6.5m 1000m- \overline{R} A C \overline{I} N \overline{G} C \overline{L} U \overline{B} 400m; +6m Remainder

	Section	Overall	1200m	1000m	800m	600m	400m	200m						
Sec	tion Times	1:22.20 [10] (0:14.32)	1:07.88 [10] (0:10.97)	0:56.91 [10] (0:11.24)	0:45.67 [10] (0:11.36)	0:34.31 [8] (0:11.35)	0:22.96 [10] (0:11.00)	0:11.96 [8] (0:11.96)						
Average	e Speed [km/h]	50.4	66.0	65.1	64.4	64.0	65.4	60.2						
Top S	Speed [km/h]	65.6	67.1	65.8	65.1	65.2	66.7	63.7						
Avg. Di	ist. to Rail [m]	6.9	3.4	3.4	3.2	1.7	6.0	8.1						
Avg. St	ride Freq. [Hz]	2.1	2.3	2.3	2.2	2.3	2.4	2.3						
Avg. Str	ride Length [m]	6.5	8.0	8.0	7.8	7.8	7.7	7.4						
Section Rank 3 - 6 - 9 - 9 - 12 - 9 - 12 - 9 - 12 - 9 - 12 - 9 - 12 - 12	50.4		10		10		64.4		10		8		10	80 Average Speed [km
	1200m	1100m	1000m	900m	800m	700m	600m	500m	400m	300m	200m	100m	0m	
2.5 - 2.5 - 1.5 - 2.5 -	2.1		8 2.3		8 2.3		7.8		7.8		7.7		7.4	Avg. Stride Length

600m

500m

400m

300m

200m

Report Created: Sat 28 December 2024 16:59 GMT+10

1100m

1000m

900m

800m

700m

[] Ranking at each section and finish

-:--- No data available at this section

1200m

NA No data available



0m

Page 14/16



Horse/Jockey Name	Trifling
Final Rank	11
Fastest Section Time (Section)	0:11.04 (1200m)
Top Speed [km/h] (Section)	66.9 (1200m)
Race State	Finished



Eagle Farm QLD Professional



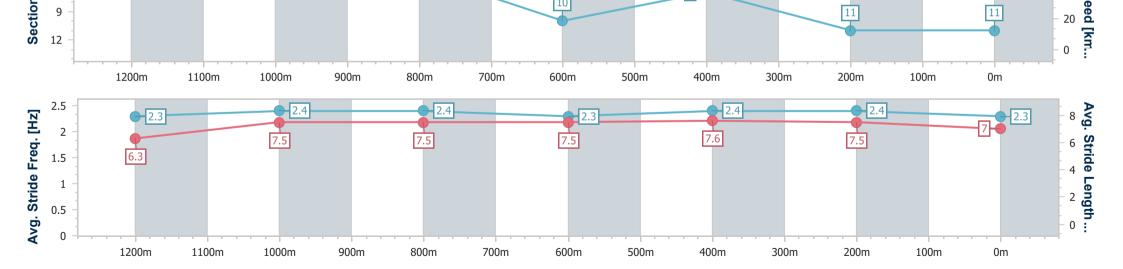
Race 8: MAGIC MILLIONS BUFFERING - 1400m

28 December 2024 - 16:33

BRISBANE

Track Rating: Good 3, Weather: Fine, Rail Position: +6.5m 1000m- $\overline{R\ A\ C\ I\ N\ G}$ $C\ L\ U\ B$

								400m; +6m Remainder
Section	Overall	1200m	1000m	800m	600m	400m	200m	
Section Times	1:22.75 [11] (0:13.88)	1:08.87 [5] (0:11.04)	0:57.83 [5] (0:11.44)	0:46.39 [5] (0:11.61)	0:34.78 [10] (0:11.17)	0:23.61 [7] (0:11.23)	0:12.38 [11] (0:12.38)	1
Average Speed [km/h]	52.2	65.2	64.4	63.5	64.8	64.2	58.0	
Top Speed [km/h]	65.8	66.9	65.6	65.0	66.4	66.3	62.0	
Avg. Dist. to Rail [m]	4.9	2.1	4.4	5.0	1.2	3.9	4.4	
Avg. Stride Freq. [Hz]	2.3	2.4	2.4	2.3	2.4	2.4	2.3	
Avg. Stride Length [m]	6.3	7.5	7.5	7.5	7.6	7.5	7.0	
0 - Sank 6 - 52.2 5 - 5 - 5 - 5 - 5 - 5 - 5 - 5 - 5 - 5		5		64.4		63.5		64.8 64.2 58 60 40 20 20 20 40 40 40 40 40 40 40 40 40 40 40 40 40



Report Created: Sat 28 December 2024 16:59 GMT+10

[] Ranking at each section and finish

No data available at this section -:----

No data available NA



Page 15/16



Horse/Jockey Name	Ucalledit
Final Rank	12
Fastest Section Time (Section)	0:10.97 (1200m)
Top Speed [km/h] (Section)	67.1 (400m)
Race State	Finished





Race 8: MAGIC MILLIONS BUFFERING - 1400m

28 December 2024 - 16:33

BRISBANE

Track Rating: Good 3, Weather: Fine, Rail Position: +6.5m 1000m- RACING CLUB 400m; +6m Remainder



Report Created: Sat 28 December 2024 16:59 GMT+10

[] Ranking at each section and finish

No data available at this section -:----

No data available NA



Page 16/16