

Eagle Farm QLD Professional

Race 10: SKY RACING BENCHMARK 90 Handicap - 1000m

28 December 2024 - 17:44



Track Rating: Good 3, Weather: Fine, Rail Position: +6.5m 1000m-400m; +6m Remainder

Section Field		5				Overall 0:55.89 (0:13.12)	800m 0:42.77 (0:10.37)	600m 0:32.40 (0:10.47)	400m 0:21.93 (0:10.55)	200m 0:11.38 (0:11.38)		Last 600m 0:32.40	
Rank	TAE	B Horse/Jockey	Barrier	Top Speed [km/h]	Fastest Section						Margin		Distance Travelled [m]
1	2	STEADY READY	9	71.6	0:10.37	0:55.89 [1]	0:42.77 [1]	0:32.40 [1]	0:21.93 [1]	0:11.38 [1]	0:55.89	0:32.40	
		Cody Collis		800m	800m	(0:13.12)	(0:10.37)	(0:10.47)	(0:10.55)	(0:11.38)			
2	3	TIGER SHARK	10	70.2	0:10.44	0:56.32 [2]	0:43.11 [3]	0:32.58 [3]	0:22.00 [3]	0:11.56 [2]	2.55L	0:32.58	+0
		Bailey Wheeler		400m	400m	(0:13.21)	(0:10.53)	(0:10.58)	(0:10.44)	(0:11.56)			
3	5	BRING ME KASH	7	70.3	0:10.45	0:56.59 [3]	0:43.20 [4]	0:32.75 [4]	0:22.18 [4]	0:11.65 [3]	4.16L	0:32.75	+4
		Dale Smith		800m	800m	(0:13.39)	(0:10.45)	(0:10.57)	(0:10.53)	(0:11.65)			
4	6	TECTONIC PLATE	2	70.7	0:10.37	0:56.65 [4]	0:42.89 [8]	0:32.52 [7]	0:22.09 [7]	0:11.55 [5]	4.48L	0:32.52	-1
		Samantha Collett		800m	800m	(0:13.76)	(0:10.37)	(0:10.43)	(0:10.54)	(0:11.55)			
5	8	SALTAIRE	4	71.4	0:10.34	0:56.80 [5]	0:42.83 [9]	0:32.38 [9]	0:21.91 [10]	0:11.57 [8]	5.4L	0:32.38	+1
		Jason Collett		400m	400m	(0:13.97)	(0:10.45)	(0:10.47)	(0:10.34)	(0:11.57)			
6	13	GOLDSBOROUGH	11	71.1	0:10.40	0:56.81 [6]	0:43.29 [6]	0:32.89 [5]	0:22.31 [5]	0:11.66 [6]	5.41L	0:32.89	+4
		Nikita Beriman		800m	800m	(0:13.52)	(0:10.40)	(0:10.58)	(0:10.65)	(0:11.66)			
7	11	RELIABLE RUBY	6	70.7	0:10.44	0:56.97 [7]	0:43.27 [7]	0:32.83 [8]	0:22.26 [8]	0:11.57 [9]	6.38L	0:32.83	+2
		Cejay Graham		800m	800m	(0:13.70)	(0:10.44)	(0:10.57)	(0:10.69)	(0:11.57)			
8	4	RICHON	1	70.4	0:10.33	0:57.03 [8]	0:43.86 [2]	0:33.53 [2]	0:23.00 [2]	0:11.93 [4]	6.72L	0:33.53	-3
		Jag Guthmann-Chester		800m	800m	(0:13.17)	(0:10.33)	(0:10.53)	(0:11.07)	(0:11.93)			
9	12	QUEEN ASSASSIN	5	69.9	0:10.49	0:57.18 [9]	0:43.67 [5]	0:33.15 [6]	0:22.66 [6]	0:11.95 [7]	7.62L	0:33.15	+1
		Angela Jones		800m	600m	(0:13.51)	(0:10.52)	(0:10.49)	(0:10.71)	(0:11.95)			
10	7	BATTLEFIELD	8	70.9	0:10.44	0:57.22 [10]	0:43.00 [11]	0:32.56 [11]	0:22.09 [11]	0:11.57 [11]	7.84L	0:32.56	-1
		Robbie Dolan		800m	800m	(0:14.22)	(0:10.44)	(0:10.47)	(0:10.52)	(0:11.57)			

Scratched: Economics (#9), Kote (#10)

Report Created: Sat 28 December 2024 18:02 GMT (Note: Timing is based on position data)

- [] Ranking at each section and finish
- -:--.-- No data available at this section

NA No data available

SCN Saddle cloth number

DNF Did not finish

DNT Did not track



Page 1/13



Eagle Farm QLD Professional

Race 10: SKY RACING BENCHMARK 90 Handicap - 1000m

28 December 2024 - 17:44



Track Rating: Good 3, Weather: Fine, Rail Position: +6.5m 1000m-400m; +6m Remainder

Secti Field		5				Overall 0:55.89 (0:13.12)	800m 0:42.77 (0:10.37)	600m 0:32.40 (0:10.47)	400m 0:21.93 (0:10.55)	200m 0:11.38 (0:11.38)		Last 600m 0:32.40	
Rank	TAE	3 Horse/Jockey	Barrier	Top Speed [km/h]	Fastest Section						Margin		Distance Travelled [m]
11	1	MISHANI SNIPER	3	70.2	0:10.38	0:57.32 [11]	0:43.25 [10]	0:32.87 [10]	0:22.45 [9]	0:11.79 [10]	8.42L	0:32.87	-3
		Vlad Duric		800m	800m	(0:14.07)	(0:10.38)	(0:10.42)	(0:10.66)	(0:11.79)			

Scratched: Economics (#9), Kote (#10)

Report Created: Sat 28 December 2024 18:02 GMT (Note: Timing is based on position data)

- [] Ranking at each section and finish
- -:--- No data available at this section

NA No data available

SCN Saddle cloth number DNF Did not finish

DNT Did not track



Page 2/13

Horse/Jockey Name	Steady Ready
Final Rank	1
Fastest Section Time (Section)	0:10.37 (800m)
Top Speed [km/h] (Section)	71.6 (800m)
Race State	Finished

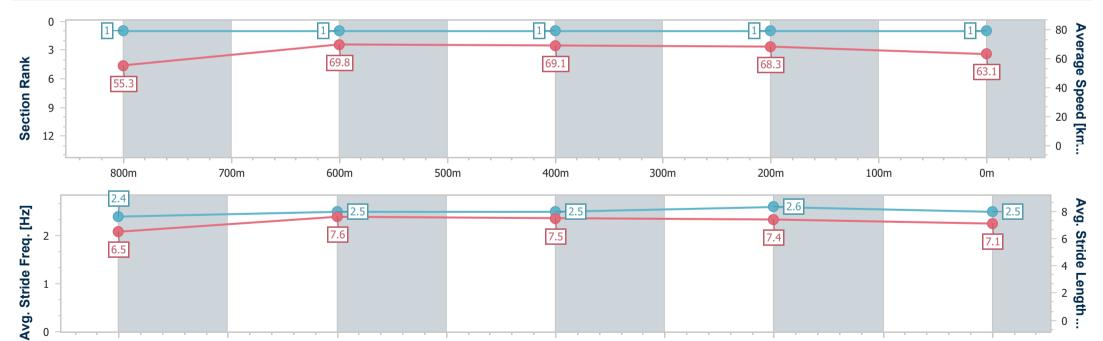




BRISBANE Track Rating: Good 3, Weather: Fine, Rail Position: +6.5m 1000m- RACING CLUB 400m; +6m Remainder

Section	Overall	800m	600m	400m	200m				
Section Times	0:55.89 [1] (0:13.12)	0:42.77 [1] (0:10.37)	0:32.40 [1] (0:10.47)	0:21.93 [1] (0:10.55)	0:11.38 [1] (0:11.38)				
Average Speed [km/h]	55.3	69.8	69.1	68.3	63.1				
Top Speed [km/h]	71.1	71.6	69.6	68.9	66.3				
Avg. Dist. to Rail [m]	6.3	1.7	0.6	1.7	0.3				
Avg. Stride Freq. [Hz]	2.4	2.5	2.5	2.6	2.5				
Avg. Stride Length [m]	6.5	7.6	7.5	7.4	7.1				

TAB



400m

300m

200m

100m

data processed by

0m

TRIPLESDATA

Page 3/13

500m

600m

Report Created: Sat 28 December 2024 18:02 GMT+10

700m

[] Ranking at each section and finish

No data available at this section (-1) =

No data available NA

800m

0

Horse/Jockey Name	Tiger Shark
Final Rank	2
Fastest Section Time (Section)	0:10.44 (400m)
Top Speed [km/h] (Section)	70.2 (400m)
Race State	Finished



data processed by

Race 10: SKY RACING BENCHMARK 90 Handicap - 1000m 28 December 2024 - 17:44



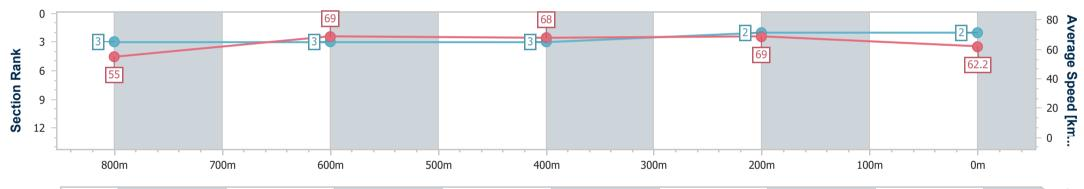
Page 4/13

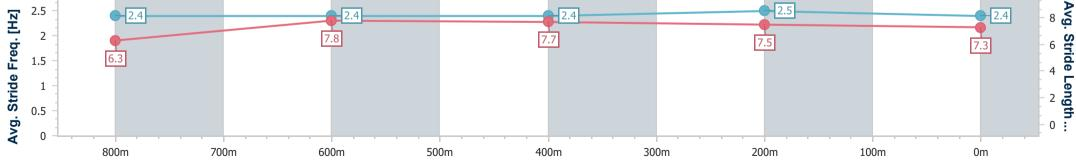
TRIPLESDATA

28 December 2024 - 17:44 Track Rating: Good 3, Weather: Fine, Rail Position: +6.5m 1000m-400m; +6m Remainder

	Section	Overall	800m	600m	400m	200m				
	Section Times	0:56.32 [2] (0:13.21)	0:43.11 [3] (0:10.53)	0:32.58 [3] (0:10.58)	0:22.00 [3] (0:10.44)	0:11.56 [2] (0:11.56)				
A	verage Speed [km/h]	55.0	69.0	68.0	69.0	62.2				
	Top Speed [km/h]	68.7	69.1	69.0	70.2	67.4				
4	Avg. Dist. to Rail [m]	6.6	1.2	0.4	1.9	0.4				
ŀ	vg. Stride Freq. [Hz]	2.4	2.4	2.4	2.5	2.4				
A	vg. Stride Length [m]	6.3	7.8	7.7	7.5	7.3				

TAB





Report Created: Sat 28 December 2024 18:02 GMT+10

[] Ranking at each section and finish

-:--- No data available at this section

NA No data available

Т

Bring Me Kash
3
0:10.45 (800m)
70.3 (800m)
Finished



Race 10: SKY RACING BENCHMARK 90 Handicap - 1000m 28 December 2024 - 17:44

data processed by



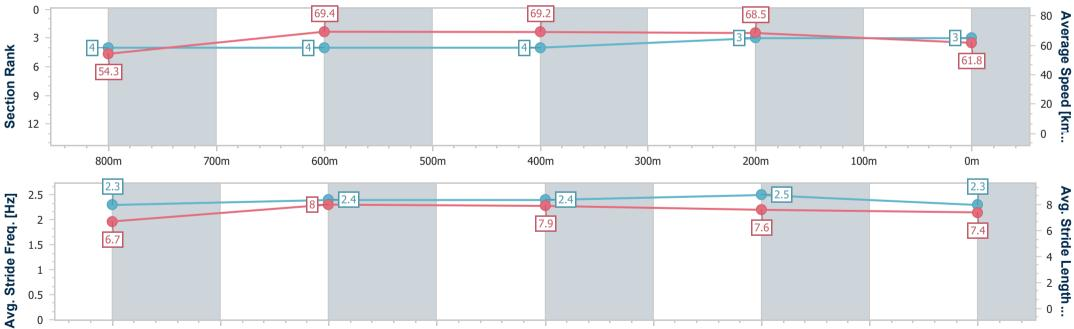
Page 5/13

TRIPLESDATA

BRISBANE Track Rating: Good 3, Weather: Fine, Rail Position: +6.5m 1000m- RACING CLUB 400m; +6m Remainder

Section	Overall	800m	600m	400m	200m				
Section Times	0:56.59 [3] (0:13.39)	0:43.20 [4] (0:10.45)	0:32.75 [4] (0:10.57)	0:22.18 [4] (0:10.53)	0:11.65 [3] (0:11.65)				
Average Speed [km/h]	54.3	69.4	69.2	68.5	61.8				
Top Speed [km/h]	68.5	70.3	70.0	69.7	65.4				
Avg. Dist. to Rail [m]	5.6	2.4	2.9	4.8	4.2				
Avg. Stride Freq. [Hz]	2.3	2.4	2.4	2.5	2.3				
Avg. Stride Length [m]	6.7	8.0	7.9	7.6	7.4				

TAB



0.5 0 800m 700m 600m 500m 400m 300m 200m 100m 0m

Report Created: Sat 28 December 2024 18:02 GMT+10

[] Ranking at each section and finish

No data available at this section (-1) =

No data available NA

Horse/Jockey Name	Tectonic Plate
Final Rank	4
Fastest Section Time (Section)	0:10.37 (800m)
Top Speed [km/h] (Section)	70.7 (800m)
Race State	Finished
Top Speed [km/h] (Section)	70.7 (800m)



data processed by



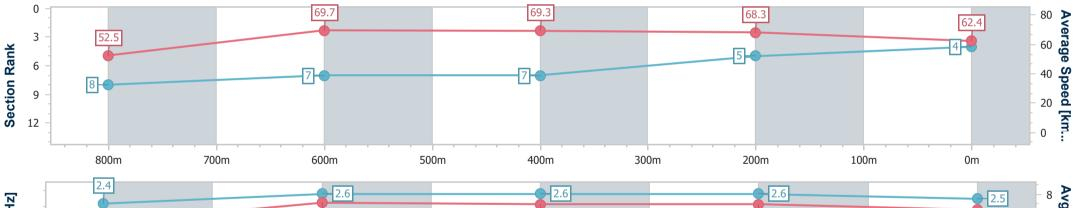
Page 6/13

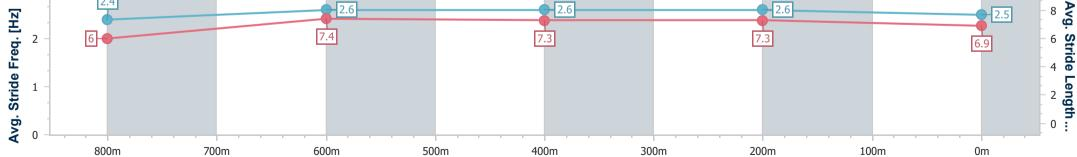
TRIPLESDATA

28 December 2024 - 17:44 Track Rating: Good 3, Weather: Fine, Rail Position: +6.5m 1000m-400m; +6m Remainder

Section	Overall	800m	600m	400m	200m
Section Times	0:56.65 [4] (0:13.76)	0:42.89 [8] (0:10.37)	0:32.52 [7] (0:10.43)	0:22.09 [7] (0:10.54)	0:11.55 [5] (0:11.55)
Average Speed [km/h]	52.5	69.7	69.3	68.3	62.4
Top Speed [km/h]	69.3	70.7	70.2	69.6	66.5
Avg. Dist. to Rail [m]	2.3	1.0	0.5	2.7	2.3
Avg. Stride Freq. [Hz]	2.4	2.6	2.6	2.6	2.5
Avg. Stride Length [m]	6.0	7.4	7.3	7.3	6.9

TAB





Report Created: Sat 28 December 2024 18:02 GMT+10

[] Ranking at each section and finish

-:--- No data available at this section

NA No data available

Horse/Jockey Name	Saltaire
Final Rank	5
Fastest Section Time (Section)	0:10.34 (400m)
Top Speed [km/h] (Section)	71.4 (400m)
Race State	Finished



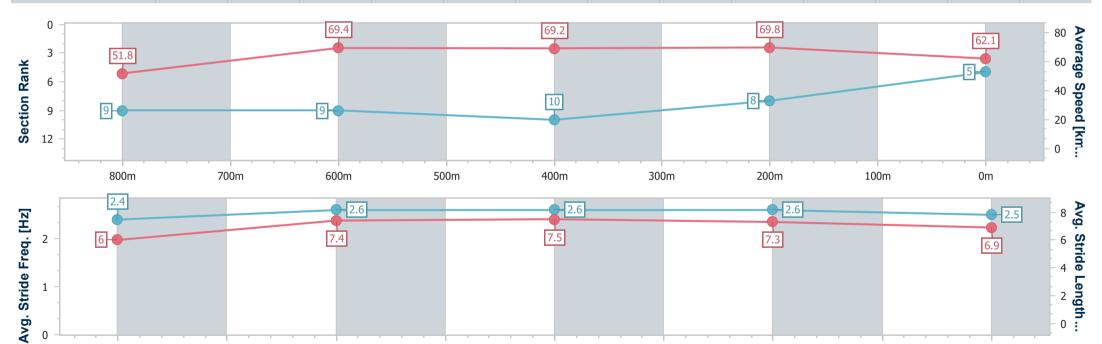
200m



BRISBANE Track Rating: Good 3, Weather: Fine, Rail Position: +6.5m 1000m- RACING CLUB 400m; +6m Remainder

Section	Overall	800m	600m	400m	200m				
Section Times	0:56.80 [5] (0:13.97)	0:42.83 [9] (0:10.45)	0:32.38 [9] (0:10.47)	0:21.91 [10] (0:10.34)	0:11.57 [8] (0:11.57)				
Average Speed [km/h]	51.8	69.4	69.2	69.8	62.1				
Top Speed [km/h]	69.3	70.3	70.2	71.4	67.3				
Avg. Dist. to Rail [m]	3.6	1.8	1.0	5.1	5.9				
Avg. Stride Freq. [Hz]	2.4	2.6	2.6	2.6	2.5				
Avg. Stride Length [m]	6.0	7.4	7.5	7.3	6.9				

TAB



400m

300m

500m

600m

Report Created: Sat 28 December 2024 18:02 GMT+10

700m

[] Ranking at each section and finish

No data available at this section (-1) =

No data available NA

800m

0



0m

100m

Page 7/13

Eagle Farm QLD Professional

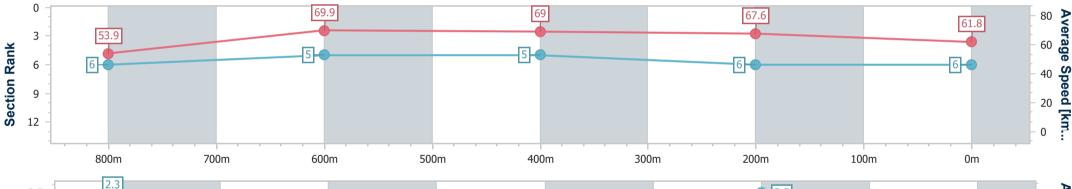
Race 10: SKY RACING BENCHMARK 90 Handicap - 1000m 28 December 2024 - 17:44

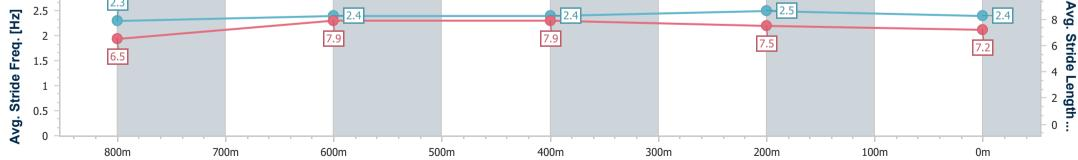


28 December 2024 - 17:44 Track Rating: Good 3, Weather: Fine, Rail Position: +6.5m 1000m-400m; +6m Remainder

Section	Overall	800m	600m	400m	200m				
Section Times	0:56.81 [6] (0:13.52)	0:43.29 [6] (0:10.40)	0:32.89 [5] (0:10.58)	0:22.31 [5] (0:10.65)	0:11.66 [6] (0:11.66)				
Average Speed [km/h]	53.9	69.9	69.0	67.6	61.8				
Top Speed [km/h]	69.3	71.1	70.7	69.1	65.7				
Avg. Dist. to Rail [m]	7.7	2.7	2.9	5.2	5.0				
Avg. Stride Freq. [Hz]	2.3	2.4	2.4	2.5	2.4				
Avg. Stride Length [m]	6.5	7.9	7.9	7.5	7.2				

TAB





Report Created: Sat 28 December 2024 18:02 GMT+10

[] Ranking at each section and finish

-:--- No data available at this section

NA No data available



Page 8/13

Horse/Jockey Name	Reliable Ruby
Final Rank	7
Fastest Section Time (Section)	0:10.44 (800m)
Top Speed [km/h] (Section)	70.7 (800m)
Race State	Finished



data processed by

Race 10: SKY RACING BENCHMARK 90 Handicap - 1000m 28 December 2024 - 17:44



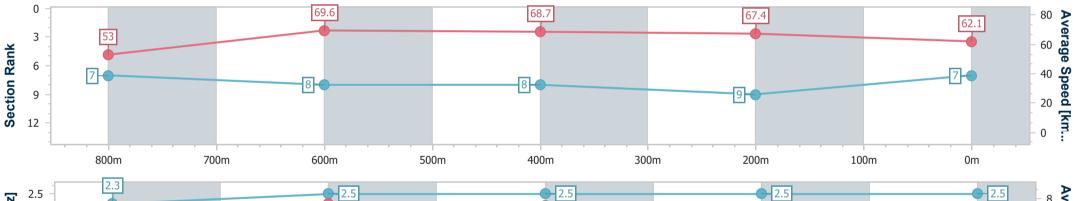
Page 9/13

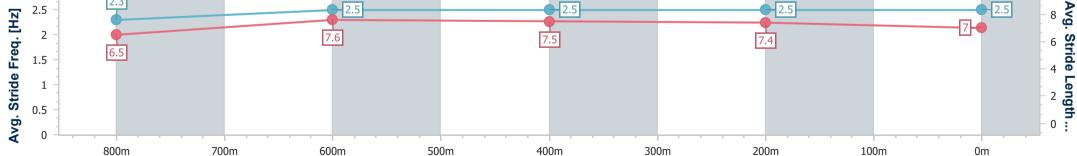
TRIPLESDATA

28 December 2024 - 17:44 Track Rating: Good 3, Weather: Fine, Rail Position: +6.5m 1000m-400m; +6m Remainder

Section	Overall	800m	600m	400m	200m
Section Times	0:56.97 [7] (0:13.70)	0:43.27 [7] (0:10.44)	0:32.83 [8] (0:10.57)	0:22.26 [8] (0:10.69)	0:11.57 [9] (0:11.57)
Average Speed [km/h]	53.0	69.6	68.7	67.4	62.1
Top Speed [km/h]	68.3	70.7	68.9	68.8	65.1
Avg. Dist. to Rail [m]	4.8	2.4	0.8	1.6	1.3
Avg. Stride Freq. [Hz]	2.3	2.5	2.5	2.5	2.5
Avg. Stride Length [m]	6.5	7.6	7.5	7.4	7.0

TAB





Report Created: Sat 28 December 2024 18:02 GMT+10

[] Ranking at each section and finish

-:--- No data available at this section

NA No data available

Horse/Jockey Name	Richon
Final Rank	8
Fastest Section Time (Section)	0:10.33 (800m)
Top Speed [km/h] (Section)	70.4 (800m)
Race State	Finished



data processed by



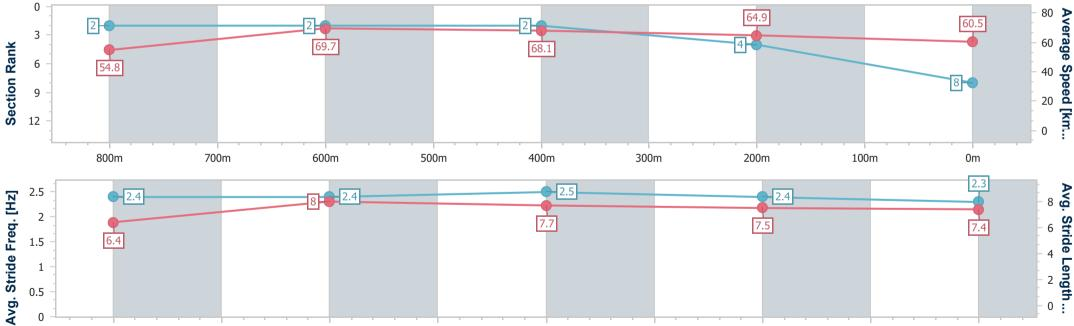
Page 10/13

TRIPLESDATA

BRISBANE Track Rating: Good 3, Weather: Fine, Rail Position: +6.5m 1000m- RACING CLUB 400m; +6m Remainder

Section	Overall	800m	600m	400m	200m
Section Times	0:57.03 [8] (0:13.17)	0:43.86 [2] (0:10.33)	0:33.53 [2] (0:10.53)	0:23.00 [2] (0:11.07)	0:11.93 [4] (0:11.93)
Average Speed [km/h]	54.8	69.7	68.1	64.9	60.5
Top Speed [km/h]	69.9	70.4	69.7	67.0	62.9
Avg. Dist. to Rail [m]	3.0	0.5	1.0	0.9	0.4
Avg. Stride Freq. [Hz]	2.4	2.4	2.5	2.4	2.3
Avg. Stride Length [m]	6.4	8.0	7.7	7.5	7.4

TAB



1 0.5 0 800m 700m 600m 500m 400m 300m 200m 100m 0m

Report Created: Sat 28 December 2024 18:02 GMT+10

[] Ranking at each section and finish

No data available at this section (-1) =

No data available NA

Horse/Jockey Name	Queen Assassin
Final Rank	9
Fastest Section Time (Section)	0:10.49 (600m)
Top Speed [km/h] (Section)	69.9 (800m)
Race State	Finished



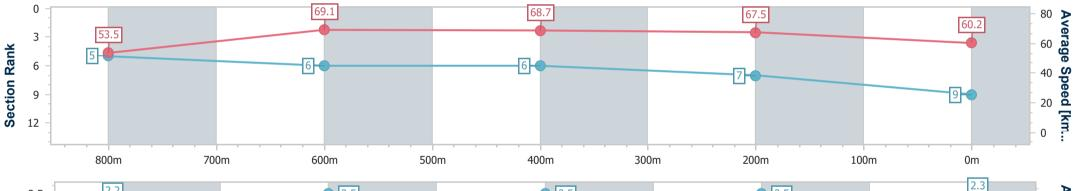
Race 10: SKY RACING BENCHMARK 90 Handicap - 1000m 28 December 2024 - 17:44

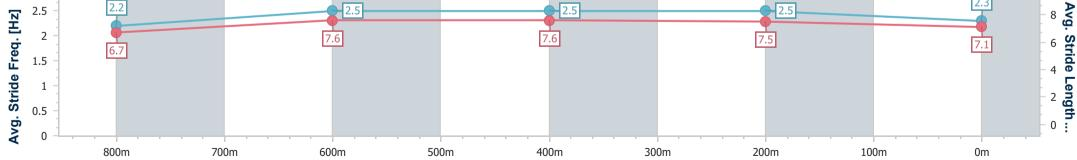


BRISBANE Track Rating: Good 3, Weather: Fine, Rail Position: +6.5m 1000m- RACING CLUB 400m; +6m Remainder

Section	Overall	800m	600m	400m	200m
Section Times	0:57.18 [9] (0:13.51)	0:43.67 [5] (0:10.52)	0:33.15 [6] (0:10.49)	0:22.66 [6] (0:10.71)	0:11.95 [7] (0:11.95)
Average Speed [km/h]	53.5	69.1	68.7	67.5	60.2
Top Speed [km/h]	68.4	69.9	69.7	69.3	63.9
Avg. Dist. to Rail [m]	3.7	2.0	0.8	0.3	0.4
Avg. Stride Freq. [Hz]	2.2	2.5	2.5	2.5	2.3
Avg. Stride Length [m]	6.7	7.6	7.6	7.5	7.1

TAB





Report Created: Sat 28 December 2024 18:02 GMT+10

[] Ranking at each section and finish

No data available at this section (-1) =

No data available NA



Page 11/13

Horse/Jockey Name	Battlefield
Final Rank	10
Fastest Section Time (Section)	0:10.44 (800m)
Top Speed [km/h] (Section)	70.9 (800m)
Race State	Finished

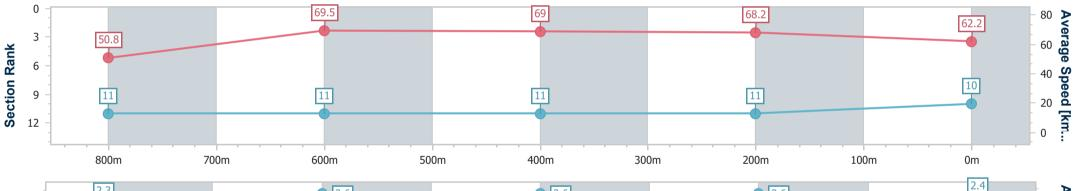


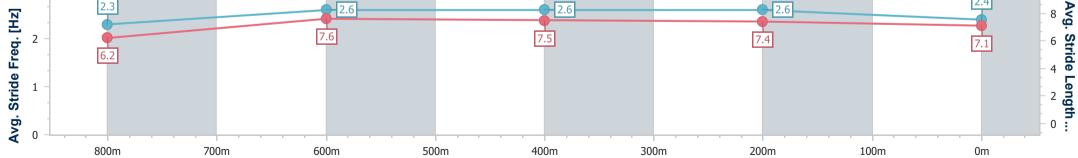


28 December 2024 - 17:44 Track Rating: Good 3, Weather: Fine, Rail Position: +6.5m 1000m 400m; +6m Remainder

Section	Overall	800m	600m	400m	200m				
Section Times	0:57.22 [10] (0:14.22)	0:43.00 [11] (0:10.44)	0:32.56 [11] (0:10.47)	0:22.09 [11] (0:10.52)	0:11.57 [11] (0:11.57)				
Average Speed [km/h]	50.8	69.5	69.0	68.2	62.2				
Top Speed [km/h]	68.5	70.9	69.8	70.0	66.2				
Avg. Dist. to Rail [m]	5.0	1.0	0.6	4.4	4.6				
Avg. Stride Freq. [Hz]	2.3	2.6	2.6	2.6	2.4				
Avg. Stride Length [m]	6.2	7.6	7.5	7.4	7.1				

TAB





Report Created: Sat 28 December 2024 18:02 GMT+10

[] Ranking at each section and finish

-:--- No data available at this section

NA No data available



Page 12/13

Horse/Jockey Name	Mishani Sniper
Final Rank	11
Fastest Section Time (Section)	0:10.38 (800m)
Top Speed [km/h] (Section)	70.2 (800m)
Race State	Finished

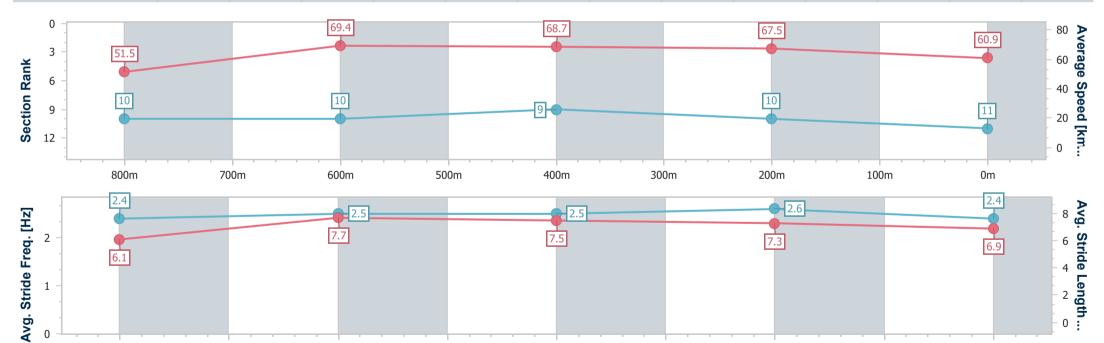




BRISBANE Track Rating: Good 3, Weather: Fine, Rail Position: +6.5m 1000m- RACING CLUB 400m; +6m Remainder

Section	Overall	800m	600m	400m	200m				
Section Times	0:57.32 [11] (0:14.07)	0:43.25 [10] (0:10.38)	0:32.87 [10] (0:10.42)	0:22.45 [9] (0:10.66)	0:11.79 [10] (0:11.79)				
Average Speed [km/h]	51.5	69.4	68.7	67.5	60.9				
Top Speed [km/h]	68.6	70.2	69.7	69.1	65.6				
Avg. Dist. to Rail [m]	2.3	0.4	0.8	0.9	1.6				
Avg. Stride Freq. [Hz]	2.4	2.5	2.5	2.6	2.4				
Avg. Stride Length [m]	6.1	7.7	7.5	7.3	6.9				

TAB



400m

300m

200m

500m

600m

Report Created: Sat 28 December 2024 18:02 GMT+10

700m

[] Ranking at each section and finish

No data available at this section (-1) =

No data available NA

800m

0



0m

100m

Page 13/13