

Ipswich QLD Professional

Race 1: TAB QTIS Two-Year-Old Maiden Plate - 800m



04 January 2025 - 11:59

Track Rating: Soft 5, Weather: Fine, Rail Position: True

Section Field		s				Overall 0:46.92 (0:13.70)	600m 0:33.22 (0:11.00)	400m 0:22.22 (0:11.02)	200m 0:11.20 (0:11.20)		Last 600m 0:33.22	
Rank	TAE	3 Horse/Jockey	Barrier	Top Speed [km/h]	Fastest Section					Margin		Distance Travelled [m]
1	3	LONESOME SOUL	2	69.8	0:10.78	0:46.92 [1]	0:32.61 [4]	0:21.63 [4]	0:10.78 [4]	0:46.92	0:32.61	
		Chelsea Baker		400m	200m	(0:14.31)	(0:10.98)	(0:10.85)	(0:10.78)			
2	4	MISHANI TREASURE	1	67.8	0:11.00	0:46.94 [2]	0:33.24 [1]	0:22.24 [1]	0:11.22 [1]	0.09L	0:33.24	-2
		Rob Thorburn		600m	600m	(0:13.70)	(0:11.00)	(0:11.02)	(0:11.22)			
3	5	TAYLOR'S RAGE	3	67.4	0:11.00	0:47.27 [3]	0:33.28 [3]	0:22.28 [3]	0:11.24 [2]	2.01L	0:33.28	-4
		Les Tilley		600m	600m	(0:13.99)	(0:11.00)	(0:11.04)	(0:11.24)			
4	1	OMPHALOS	4	68.1	0:10.98	0:47.28 [4]	0:33.33 [2]	0:22.35 [2]	0:11.22 [3]	2.1L	0:33.33	-2
		Adin Thompson		600m	600m	(0:13.95)	(0:10.98)	(0:11.13)	(0:11.22)			

Scratched: Stylish Joker (#2), Tinkerbella (#6)







Horse/Jockey Name Lonesome Soul Final Rank 1 Fastest Section Time (Section) Top Speed [km/h] (Section) Race State Lonesome Soul 610.78 (200m) 69.8 (400m) Finished



Ipswich QLD Professional

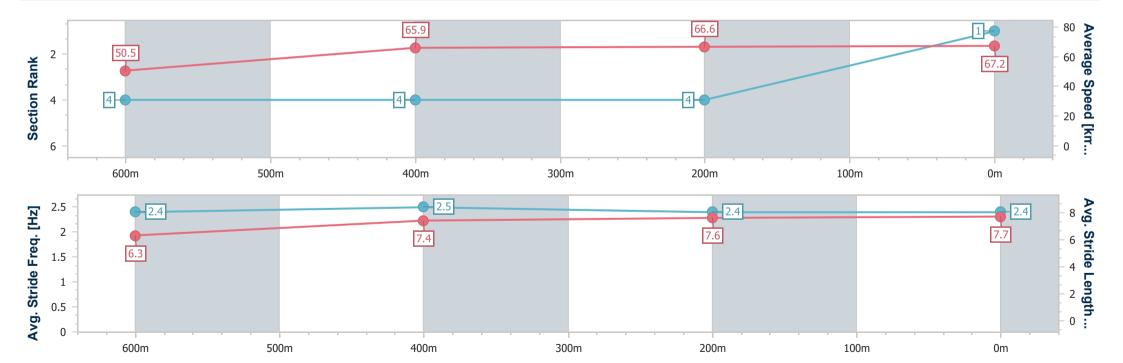
Race 1: TAB QTIS Two-Year-Old Maiden Plate - 800m



04 January 2025 - 11:59

Track Rating: Soft 5, Weather: Fine, Rail Position: True

Section	Overall	600m	400m	200m	
Section Times	0:46.92 [1] (0:14.31)	0:32.61 [4] (0:10.98)	0:21.63 [4] (0:10.85)	0:10.78 [4] (0:10.78)	
Average Speed [km/h]	50.5	65.9	66.6	67.2	
Top Speed [km/h]	65.5	67.7	69.8	69.2	
Avg. Dist. to Rail [m]	5.1	2.8	1.4	6.5	
Avg. Stride Freq. [Hz]	2.4	2.5	2.4	2.4	
Avg. Stride Length [m]	6.3	7.4	7.6	7.7	



Report Created: Sat 4 January 2025 12:52 GMT+10

[] Ranking at each section and finish

-:--- No data available at this section

NA No data available





Horse/Jockey Name Mishani Treasure Final Rank 2 Fastest Section Time (Section) 0:11.00 (600m) Top Speed [km/h] (Section) 67.8 (600m) Race State Finished



Ipswich QLD Professional

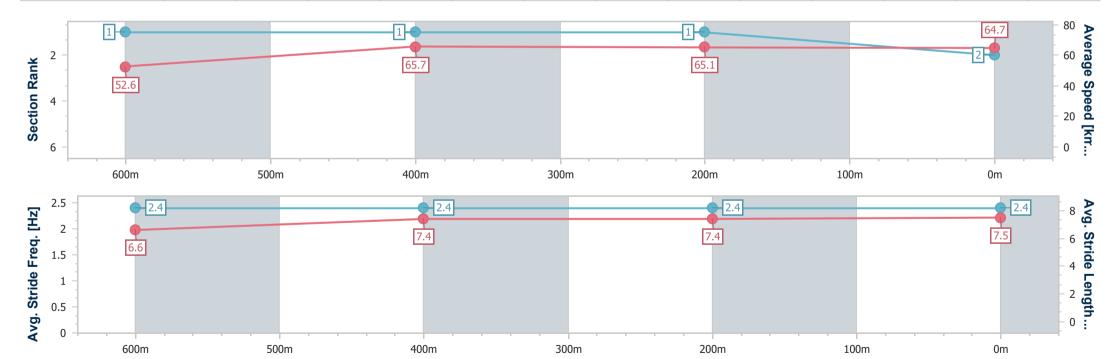
Race 1: TAB QTIS Two-Year-Old Maiden Plate - 800m



04 January 2025 - 11:59

Track Rating: Soft 5, Weather: Fine, Rail Position: True

Section	Overall	600m	400m	200m	
Section Times	0:46.94 [2] (0:13.70)	0:33.24 [1] (0:11.00)	0:22.24 [1] (0:11.02)	0:11.22 [1] (0:11.22)	
Average Speed [km/h]	52.6	65.7	65.1	64.7	
Top Speed [km/h]	67.4	67.8	66.7	66.0	
Avg. Dist. to Rail [m]	4.8	2.1	0.4	0.6	
Avg. Stride Freq. [Hz]	2.4	2.4	2.4	2.4	
Avg. Stride Length [m]	6.6	7.4	7.4	7.5	



Report Created: Sat 4 January 2025 12:52 GMT+10

[] Ranking at each section and finish

-:--- No data available at this section

NA No data available





Horse/Jockey Name Final Rank Fastest Section Time (Section) Top Speed [km/h] (Section) Race State Taylor's Rage 0:11.00 (600m) 67.4 (600m) Finished



Ipswich QLD Professional

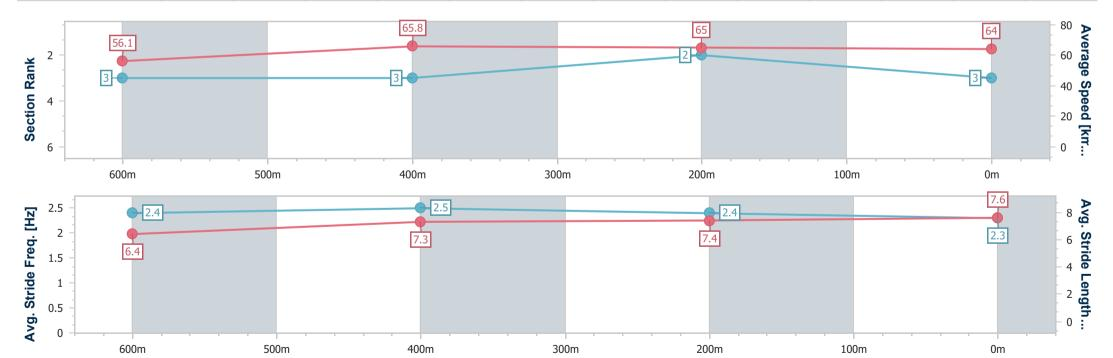
Race 1: TAB QTIS Two-Year-Old Maiden Plate - 800m



04 January 2025 - 11:59

Track Rating: Soft 5, Weather: Fine, Rail Position: True

Section	Overall	600m	400m	200m	
Section Times	0:47.27 [3] (0:13.99)	0:33.28 [3] (0:11.00)	0:22.28 [3] (0:11.04)	0:11.24 [2] (0:11.24)	
Average Speed [km/h]	56.1	65.8	65.0	64.0	
Top Speed [km/h]	62.0	67.4	66.2	66.5	
Avg. Dist. to Rail [m]	5.6	1.1	1.0	1.1	
Avg. Stride Freq. [Hz]	2.4	2.5	2.4	2.3	
Avg. Stride Length [m]	6.4	7.3	7.4	7.6	



Report Created: Sat 4 January 2025 12:52 GMT+10

No data available at this section

[] Ranking at each section and finish

NA No data available

-:----





Horse/Jockey Name	Omphalos
Final Rank	4
Fastest Section Time (Section)	0:10.98 (600m)
Top Speed [km/h] (Section)	68.1 (600m)
Pace State	Finished



Ipswich QLD Professional

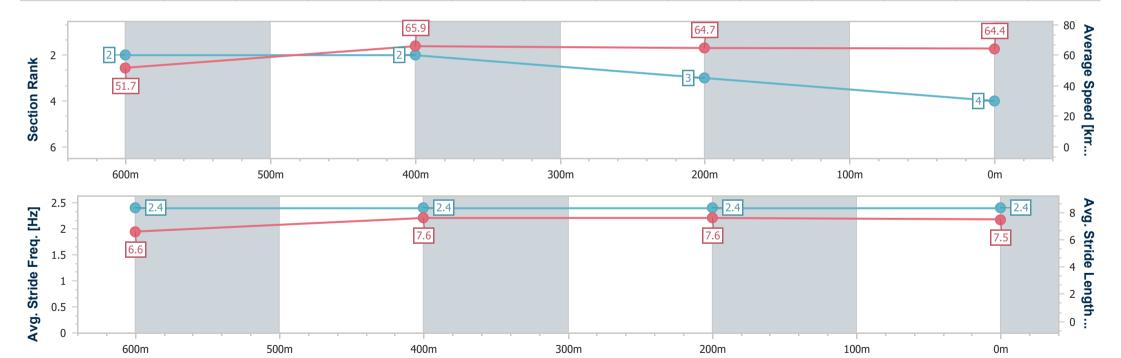
Race 1: TAB QTIS Two-Year-Old Maiden Plate - 800m



04 January 2025 - 11:59

Track Rating: Soft 5, Weather: Fine, Rail Position: True

Section	Overall	600m	400m	200m				
Section Times	0:47.28 [4] (0:13.95)	0:33.33 [2] (0:10.98)	0:22.35 [2] (0:11.13)	0:11.22 [3] (0:11.22)				
Average Speed [km/h]	51.7	65.9	64.7	64.4				
Top Speed [km/h]	66.6	68.1	66.0	66.3				
Avg. Dist. to Rail [m]	6.8	2.1	0.7	2.7				
Avg. Stride Freq. [Hz]	2.4	2.4	2.4	2.4				
Avg. Stride Length [m]	6.6	7.6	7.6	7.5				



Report Created: Sat 4 January 2025 12:52 GMT+10

[] Ranking at each section and finish

-:--- No data available at this section

NA No data available

