

# Race 5: MAGIC MILLIONS RISING STARS 3YO & 4YO Colts, Geldings & Entires Class 4 Plate - 1300m

04 January 2025 - 16:49



Track Rating: Soft 6, Weather: Fine, Rail Position: +6m Entire

Section Field		ş				Overall 1:17.67 (0:08.11)	1200m 1:09.56 (0:11.01)	1000m 0:58.55 (0:11.51)	800m 0:47.04 (0:11.97)	600m 0:35.07 (0:11.83)	400m 0:23.24 (0:11.49)	Last 600m 0:35.07	
Rank	TAB	Horse/Jockey	Barrier	Top Speed [km/h]	Fastest Section								Distance Travelled [m]
1	4	REDFORD	13	66.6	0:08.70	1:17.67 [1]	1:08.97 [12]	0:57.65 [9]	0:45.97 [8]	0:34.05 [8]	0:22.65 [7]	0:34.05	
		Kyle Wilson-Taylor		400m	Overall	(0:08.70)	(0:11.32)	(0:11.68)	(0:11.92)	(0:11.40)	(0:10.98)		
2	9	MORAVIA	2	65.1	0:08.11	1:17.74 [2]	1:09.63 [1]	0:58.35 [4]	0:46.81 [4]	0:34.86 [2]	0:23.18 [2]	0:34.86	+2
		Blake Shinn		1200m	Overall	(0:08.11)	(0:11.28)	(0:11.54)	(0:11.95)	(0:11.68)	(0:11.36)		
3	17	BOOMTOWN BOSS	11	66.9	0:08.45	1:18.37 [3]	1:09.92 [9]	0:57.88 [12]	0:45.97 [12]	0:34.16 [12]	0:22.72 [12]	0:34.16	+4
		Tyler Schiller		400m	Overall	(0:08.45)	(0:12.04)	(0:11.91)	(0:11.81)	(0:11.44)	(0:10.97)		
4	15	HEMAN	6	65.2	0:08.37	1:18.42 [4]	1:10.05 [7]	0:58.49 [8]	0:46.71 [9]	0:34.73 [9]	0:23.14 [9]	0:34.73	+4
		Nikita Beriman		400m	Overall	(0:08.37)	(0:11.56)	(0:11.78)	(0:11.98)	(0:11.59)	(0:11.19)		
5	16	KEENAN	3	66.9	0:08.13	1:18.42 [5]	1:10.29 [2]	0:59.30 [1]	0:47.79 [1]	0:35.82 [1]	0:23.99 [1]	0:35.82	+1
		Tim Clark		1200m	Overall	(0:08.13)	(0:10.99)	(0:11.51)	(0:11.97)	(0:11.83)	(0:11.69)		
6	3	DEEP RESPECT	9	65.0	0:08.68	1:18.44 [6]	1:09.76 [11]	0:58.16 [11]	0:46.42 [11]	0:34.57 [10]	0:23.14 [10]	0:34.57	+1
		Regan Bayliss		400m	Overall	(0:08.68)	(0:11.60)	(0:11.74)	(0:11.85)	(0:11.43)	(0:11.20)		
7	11	TANNENBURG	1	65.3	0:08.47	1:18.51 [7]	1:10.04 [10]	0:58.78 [6]	0:47.06 [6]	0:35.06 [6]	0:23.62 [5]	0:35.06	+1
		Jason Collett		1200m	Overall	(0:08.47)	(0:11.26)	(0:11.72)	(0:12.00)	(0:11.44)	(0:11.41)		
8	1	CUNNAMULLA FELLA	7	64.3	0:08.35	1:18.70 [8]	1:10.35 [6]	0:58.56 [10]	0:46.75 [10]	0:34.79 [11]	0:23.20 [11]	0:34.79	+4
		Mark Du Plessis		400m	Overall	(0:08.35)	(0:11.79)	(0:11.81)	(0:11.96)	(0:11.59)	(0:11.32)		
9	13	ASTRA STAR	10	65.3	0:08.30	1:18.84 [9]	1:10.54 [5]	0:59.28 [5]	0:47.42 [5]	0:35.49 [5]	0:23.91 [6]	0:35.49	+3
		Vlad Duric		1200m	Overall	(0:08.30)	(0:11.26)	(0:11.86)	(0:11.93)	(0:11.58)	(0:11.53)		
10	7	MICKEY'S MEDAL	5	65.7	0:08.41	1:19.08 [10]	1:10.67 [8]	0:59.33 [7]	0:47.52 [7]	0:35.58 [7]	0:23.97 [8]	0:35.58	+6
		Chad Schofield		600m	Overall	(0:08.41)	(0:11.34)	(0:11.81)	(0:11.94)	(0:11.61)	(0:11.51)		

Scratched: Metaphorically (#18), Blitzum (#19), Taltarni Fields (#5), Bandasha (#8), Getafix (#14), Tuff Tu Mus (#6), Addriel (#2)

Report Created: Sat 4 January 2025 17:12 GMT+10 (Note: Timing is based on position data)

[] Ranking at each section and finish .:-..- No data available at this section

NA No data available

SCN Saddle cloth number
DNF Did not finish
DNT Did not track

data processed by TRIPLESDATA



# Race 5: MAGIC MILLIONS RISING STARS 3YO & 4YO Colts, Geldings & Entires Class 4 Plate - 1300m

SCT SUNSHINE COAST TURF CLUB

04 January 2025 - 16:49

Track Rating: Soft 6, Weather: Fine, Rail Position: +6m Entire

Section Field		s				Overall 1:17.67 (0:08.11)	1200m 1:09.56 (0:11.01)	1000m 0:58.55 (0:11.51)	800m 0:47.04 (0:11.97)	600m 0:35.07 (0:11.83)	400m 0:23.24 (0:11.49)	Last 600m 0:35.07	
Rank	TAI	B Horse/Jockey	Barrier	Top Speed [km/h]	Fastest Section								Distance Travelled [m]
11	12	LIETUVA	4	65.6	0:08.13	1:19.30 [11]	1:11.17 [3]	1:00.05 [2]	0:48.37 [3]	0:36.34 [4]	0:24.54 [4]	0:36.34	+5
		Damien Thornton		1200m	Overall	(0:08.13)	(0:11.12)	(0:11.68)	(0:12.03)	(0:11.80)	(0:11.57)		
12	10	RAVENCLAW	8	66.3	0:08.17	1:20.02 [12]	1:11.85 [4]	1:00.76 [3]	0:49.17 [2]	0:37.14 [3]	0:25.31 [3]	0:37.14	+5
		Damian Lane		1200m	Overall	(0:08.17)	(0:11.09)	(0:11.59)	(0:12.03)	(0:11.83)	(0:11.81)		

Scratched: Metaphorically (#18), Blitzum (#19), Taltarni Fields (#5), Bandasha (#8), Getafix (#14), Tuff Tu Mus (#6), Addriel (#2)

Report Created: Sat 4 January 2025 17:12 GMT+10 (Note: Timing is based on position data)

[] Ranking at each section and finish .:-..- No data available at this section

No data available

NA

SCN Saddle cloth number
DNF Did not finish
DNT Did not track



Page 2/16



# Race 5: MAGIC MILLIONS RISING STARS 3YO & 4YO Colts, Geldings & Entires Class 4 Plate - 1300m



04 January 2025 - 16:49

Track Rating: Soft 6, Weather: Fine, Rail Position: +6m Entire

 
 Section
 200m
 Last 600m

 Field Times
 0:11.75 (0:11.75)
 0:35.07

						(0:11.75)			
Rank	TAB	B Horse/Jockey	Barrier	Top Speed [km/h]	Fastest Section		Margin		Distance Travelled [m]
1	4	REDFORD	13	66.6	0:08.70	0:11.67 [2]	1:17.67	0:34.05	
		Kyle Wilson-Taylor		400m	Overall	(0:11.67)			
2	9	MORAVIA	2	65.1	0:08.11	0:11.82 [1]	0.38L	0:34.86	+2
		Blake Shinn		1200m	Overall	(0:11.82)			
3	17	BOOMTOWN BOSS	11	66.9	0:08.45	0:11.75 [11]	4.06L	0:34.16	+4
		Tyler Schiller		400m	Overall	(0:11.75)			
4	15	HEMAN	6	65.2	0:08.37	0:11.95 [7]	4.39L	0:34.73	+4
		Nikita Beriman		400m	Overall	(0:11.95)			
5	16	KEENAN	3	66.9	0:08.13	0:12.30 [3]	4.4L	0:35.82	+1
		Tim Clark		1200m	Overall	(0:12.30)			
6	3	DEEP RESPECT	9	65.0	0:08.68	0:11.94 [8]	4.53L	0:34.57	+1
		Regan Bayliss		400m	Overall	(0:11.94)			
7	11	TANNENBURG	1	65.3	0:08.47	0:12.21 [4]	4.9L	0:35.06	+1
		Jason Collett		1200m	Overall	(0:12.21)			
8	1	CUNNAMULLA FELLA	7	64.3	0:08.35	0:11.88 [12]	6.04L	0:34.79	+4
		Mark Du Plessis		400m	Overall	(0:11.88)			
9	13	ASTRA STAR	10	65.3	0:08.30	0:12.38 [6]	6.84L	0:35.49	+3
		Vlad Duric		1200m	Overall	(0:12.38)			
10	7	MICKEY'S MEDAL	5	65.7	0:08.41	0:12.46 [10]	8.28L	0:35.58	+6
		Chad Schofield		600m	Overall	(0:12.46)			

Scratched: Metaphorically (#18), Blitzum (#19), Taltarni Fields (#5), Bandasha (#8), Getafix (#14), Tuff Tu Mus (#6), Addriel (#2)

Report Created: Sat 4 January 2025 17:12 GMT+10 (Note: Timing is based on position data)

[] Ranking at each section and finish .:-..- No data available at this section

NA No data available

SCN Saddle cloth number
DNF Did not finish
DNT Did not track





# Race 5: MAGIC MILLIONS RISING STARS 3YO & 4YO Colts, Geldings & Entires Class 4 Plate - 1300m



04 January 2025 - 16:49

Track Rating: Soft 6, Weather: Fine, Rail Position: +6m Entire

Secti	on					200m		Last 600m	
Field	Times	S				0:11.75 (0:11.75)		0:35.07	
Rank	TAE	3 Horse/Jockey	Barrier	Top Speed [km/h]	Fastest Section		Margin		Distance Travelled [m]
11	12	LIETUVA	4	65.6	0:08.13	0:12.97 [5]	9.59L	0:36.34	+5
		Damien Thornton		1200m	Overall	(0:12.97)			
12	10	RAVENCLAW	8	66.3	0:08.17	0:13.50 [9]	13.79L	0:37.14	+5
		Damian Lane		1200m	Overall	(0:13.50)			

Scratched: Metaphorically (#18), Blitzum (#19), Taltarni Fields (#5), Bandasha (#8), Getafix (#14), Tuff Tu Mus (#6), Addriel (#2)

Report Created: Sat 4 January 2025 17:12 GMT+10 (Note: Timing is based on position data)

[] Ranking at each section and finish:---- No data available at this sectionNo data available

SCN Saddle cloth number
DNF Did not finish
DNT Did not track





Horse/Jockey Name	Redford
Final Rank	1
Fastest Section Time (Section)	0:08.70 (Overall)
Top Speed [km/h] (Section)	66.6 (400m)
Race State	Finished



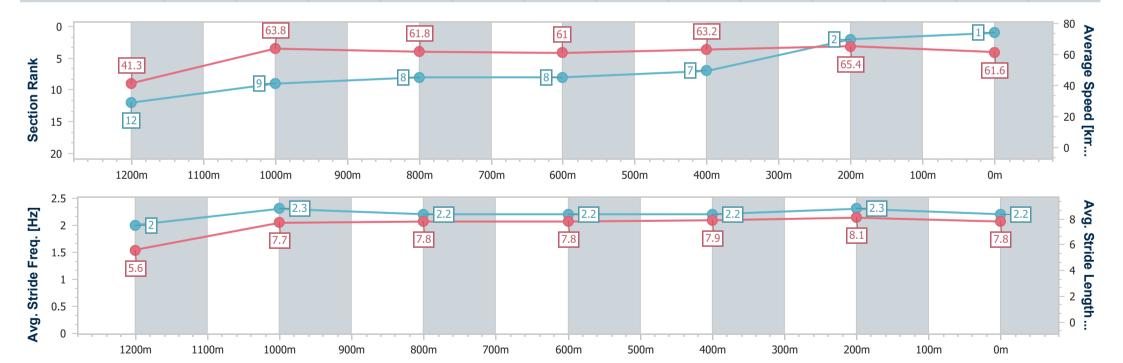
Race 5: MAGIC MILLIONS RISING STARS 3YO & 4YO Colts, Geldings & Entires Class 4 Plate - 1300m



04 January 2025 - 16:49

Track Rating: Soft 6, Weather: Fine, Rail Position: +6m Entire

Section	Overall	1200m	1000m	800m	600m	400m	200m
Section Times	1:17.67 [1] (0:08.70)	1:08.97 [12] (0:11.32)	0:57.65 [9] (0:11.68)	0:45.97 [8] (0:11.92)	0:34.05 [8] (0:11.40)	0:22.65 [7] (0:10.98)	0:11.67 [2] (0:11.67)
Average Speed [km/h]	41.3	63.8	61.8	61.0	63.2	65.4	61.6
Top Speed [km/h]	58.4	65.7	63.3	62.5	65.1	66.6	63.7
Avg. Dist. to Rail [m]	12.9	4.8	2.2	1.1	0.3	2.3	1.8
Avg. Stride Freq. [Hz]	2.0	2.3	2.2	2.2	2.2	2.3	2.2
Avg. Stride Length [m]	5.6	7.7	7.8	7.8	7.9	8.1	7.8



Report Created: Sat 4 January 2025 17:12 GMT+10

[] Ranking at each section and finish

-:--- No data available at this section

NA No data available



Page 5/16



Horse/Jockey Name	Moravia
Final Rank	2
Fastest Section Time (Section)	0:08.11 (Overall)
Top Speed [km/h] (Section)	65.1 (1200m)
Race State	Finished



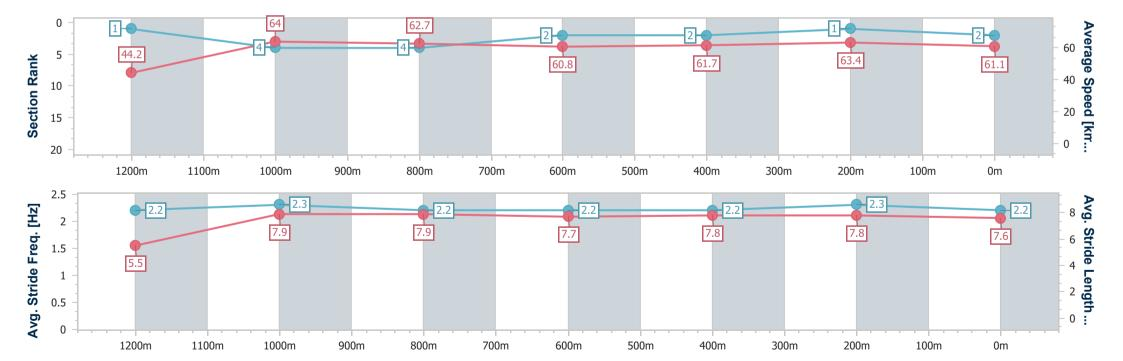
Race 5: MAGIC MILLIONS RISING STARS 3YO & 4YO Colts, Geldings & Entires Class 4 Plate - 1300m



04 January 2025 - 16:49

Track Rating: Soft 6, Weather: Fine, Rail Position: +6m Entire

Section	Overall	1200m	1000m	800m	600m	400m	200m
Section Times	1:17.74 [2] (0:08.11)	1:09.63 [1] (0:11.28)	0:58.35 [4] (0:11.54)	0:46.81 [4] (0:11.95)	0:34.86 [2] (0:11.68)	0:23.18 [2] (0:11.36)	0:11.82 [1] (0:11.82)
Average Speed [km/h]	44.2	64.0	62.7	60.8	61.7	63.4	61.1
Top Speed [km/h]	60.8	65.1	64.7	61.5	63.6	63.9	62.7
Avg. Dist. to Rail [m]	4.5	3.7	2.3	1.3	0.7	2.1	0.6
Avg. Stride Freq. [Hz]	2.2	2.3	2.2	2.2	2.2	2.3	2.2
Avg. Stride Length [m]	5.5	7.9	7.9	7.7	7.8	7.8	7.6



Report Created: Sat 4 January 2025 17:12 GMT+10

[] Ranking at each section and finish

-:--- No data available at this section

NA No data available



Page 6/16



Horse/Jockey Name	Boomtown Boss
Final Rank	3
Fastest Section Time (Section)	0:08.45 (Overall)
Top Speed [km/h] (Section)	66.9 (400m)
Race State	Finished



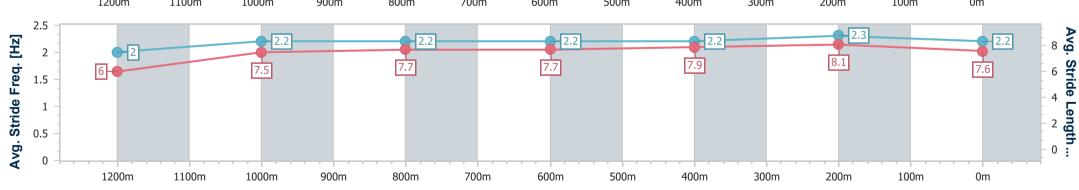
Race 5: MAGIC MILLIONS RISING STARS 3YO & 4YO Colts, Geldings & Entires Class 4 Plate - 1300m



04 January 2025 - 16:49

Track Rating: Soft 6, Weather: Fine, Rail Position: +6m Entire

								Hack Ra	iting: Soft 6, we	eauner: Fine, Ka	ii Position: +on	i Entire	
Section	Overall	1200m	1000m	800m	600m	400m	200m						
Section Times	1:18.37 [3] (0:08.45)	1:09.92 [9] (0:12.04)	0:57.88 [12] (0:11.91)	0:45.97 [12] (0:11.81)	0:34.16 [12] (0:11.44)	0:22.72 [12] (0:10.97)	0:11.75 [11] (0:11.75)						
Average Speed [km/h]	42.6	59.9	61.1	61.5	63.8	65.4	61.4						
Top Speed [km/h]	58.4	60.6	62.1	63.7	65.1	66.9	63.7						
Avg. Dist. to Rail [m]	12.5	7.5	3.3	1.5	2.3	6.4	6.9						
Avg. Stride Freq. [Hz]	2.0	2.2	2.2	2.2	2.2	2.3	2.2						
vg. Stride Length [m]	6.0	7.5	7.7	7.7	7.9	8.1	7.6						
0 - 42.6 10 - 9 15 - 20 -		59.9		12		12		63.8		65.4		61.4	80 - 60 - 40 - 20
1200m	1100m	1000m	900m	800m	700m	600m	500m	400m	300m	200m	100m	0m	



Report Created: Sat 4 January 2025 17:12 GMT+10

[] Ranking at each section and finish

-:--- No data available at this section

NA No data available



Page 7/16



Horse/Jockey Name	Heman
Final Rank	4
Fastest Section Time (Section)	0:08.37 (Overall)
Top Speed [km/h] (Section)	65.2 (400m)
Race State	Finished



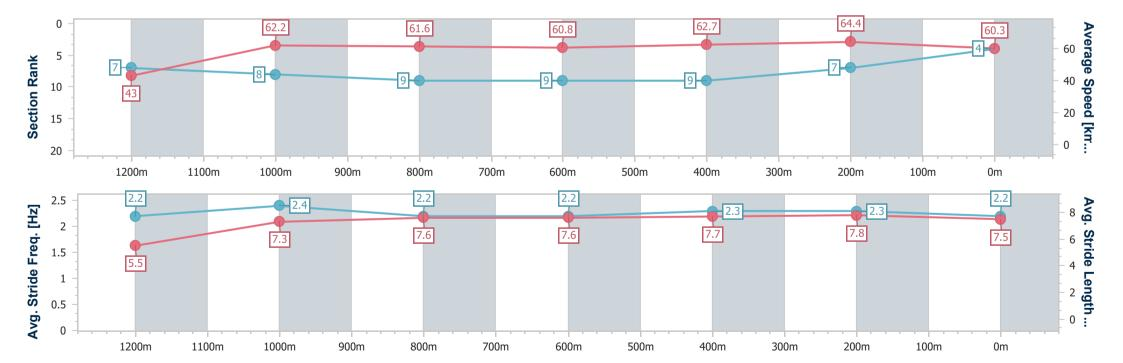
Race 5: MAGIC MILLIONS RISING STARS 3YO & 4YO Colts, Geldings & Entires Class 4 Plate - 1300m



04 January 2025 - 16:49

Track Rating: Soft 6, Weather: Fine, Rail Position: +6m Entire

Section	Overall	1200m	1000m	800m	600m	400m	200m
Section Times	1:18.42 [4] (0:08.37)	1:10.05 [7] (0:11.56)	0:58.49 [8] (0:11.78)	0:46.71 [9] (0:11.98)	0:34.73 [9] (0:11.59)	0:23.14 [9] (0:11.19)	0:11.95 [7] (0:11.95)
Average Speed [km/h]	43.0	62.2	61.6	60.8	62.7	64.4	60.3
Top Speed [km/h]	59.0	63.1	62.8	62.8	65.0	65.2	62.3
Avg. Dist. to Rail [m]	8.2	5.6	3.3	2.2	1.5	2.6	3.3
Avg. Stride Freq. [Hz]	2.2	2.4	2.2	2.2	2.3	2.3	2.2
Avg. Stride Length [m]	5.5	7.3	7.6	7.6	7.7	7.8	7.5



Report Created: Sat 4 January 2025 17:12 GMT+10

[] Ranking at each section and finish

-:--- No data available at this section

NA No data available



Page 8/16



Horse/Jockey Name	Keenan
Final Rank	5
Fastest Section Time (Section)	0:08.13 (Overall)
Top Speed [km/h] (Section)	66.9 (1200m)
Race State	Finished



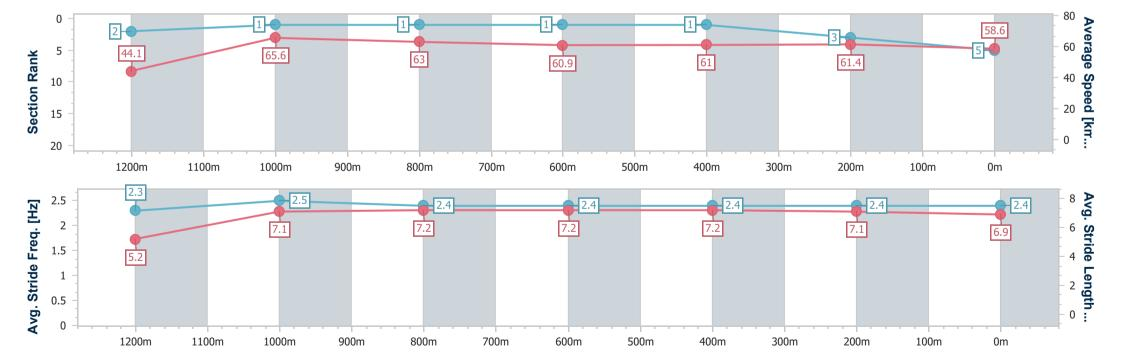
Race 5: MAGIC MILLIONS RISING STARS 3YO & 4YO Colts, Geldings & Entires Class 4 Plate - 1300m



04 January 2025 - 16:49

Track Rating: Soft 6, Weather: Fine, Rail Position: +6m Entire

Section	Overall	1200m	1000m	800m	600m	400m	200m
Section Times	1:18.42 [5] (0:08.13)	1:10.29 [2] (0:10.99)	0:59.30 [1] (0:11.51)	0:47.79 [1] (0:11.97)	0:35.82 [1] (0:11.83)	0:23.99 [1] (0:11.69)	0:12.30 [3] (0:12.30)
Average Speed [km/h]	44.1	65.6	63.0	60.9	61.0	61.4	58.6
Top Speed [km/h]	62.2	66.9	65.7	61.7	61.8	62.1	60.7
Avg. Dist. to Rail [m]	5.9	5.2	3.3	1.6	0.4	0.9	1.4
Avg. Stride Freq. [Hz]	2.3	2.5	2.4	2.4	2.4	2.4	2.4
Avg. Stride Length [m]	5.2	7.1	7.2	7.2	7.2	7.1	6.9



Report Created: Sat 4 January 2025 17:12 GMT+10

[] Ranking at each section and finish

-:--- No data available at this section

NA No data available



Page 9/16



Horse/Jockey Name	Deep Respect
Final Rank	6
Fastest Section Time (Section)	0:08.68 (Overall)
Top Speed [km/h] (Section)	65.0 (400m)
Race State	Finished



Race 5: MAGIC MILLIONS RISING STARS 3YO & 4YO Colts, Geldings & Entires Class 4 Plate - 1300m



04 January 2025 - 16:49

Track Rating: Soft 6, Weather: Fine, Rail Position: +6m Entire

Section	Overall	1200m	1000m	800m	600m	400m	200m						
Section Times	1:18.44 [6] (0:08.68)	1:09.76 [11] (0:11.60)	0:58.16 [11] (0:11.74)	0:46.42 [11] (0:11.85)	0:34.57 [10] (0:11.43)	0:23.14 [10] (0:11.20)	0:11.94 [8] (0:11.94)						
Average Speed [km/h]	41.6	62.1	61.7	61.2	63.2	64.3	60.2						
Top Speed [km/h]	57.9	64.2	62.3	62.6	64.5	65.0	62.8						
Avg. Dist. to Rail [m]	10.2	3.7	2.1	1.3	0.4	1.1	0.6						
Avg. Stride Freq. [Hz]	2.1	2.3	2.3	2.3	2.3	2.4	2.3						
Avg. Stride Length [m]	5.5	7.5	7.5	7.5	7.6	7.6	7.3						
0 - 41.6 10 - 15 - 11 20 - 1200m	1100m	1000m	900m	61.7 111 800m	700m	61.2 10 600m	500m	63.2 10 400m	300m	200m	100m	60.2 6	- 60 - 40 - 20 - 0
2.5 - 2.1 2.1 2 - 2.5 - 2.1 2 - 2.5		7.5		7.5		7.5		7.6		7.6		7.3	- 8 - 6 - 4 - 2

600m

500m

400m

300m

200m

Report Created: Sat 4 January 2025 17:12 GMT+10

1100m

1000m

800m

900m

700m

[] Ranking at each section and finish

-:--- No data available at this section

1200m

NA No data available



0m

Page 10/16

100m



Horse/Jockey Name	Tannenburg
Final Rank	7
Fastest Section Time (Section)	0:08.47 (Overall)
Top Speed [km/h] (Section)	65.3 (1200m)
Race State	Finished



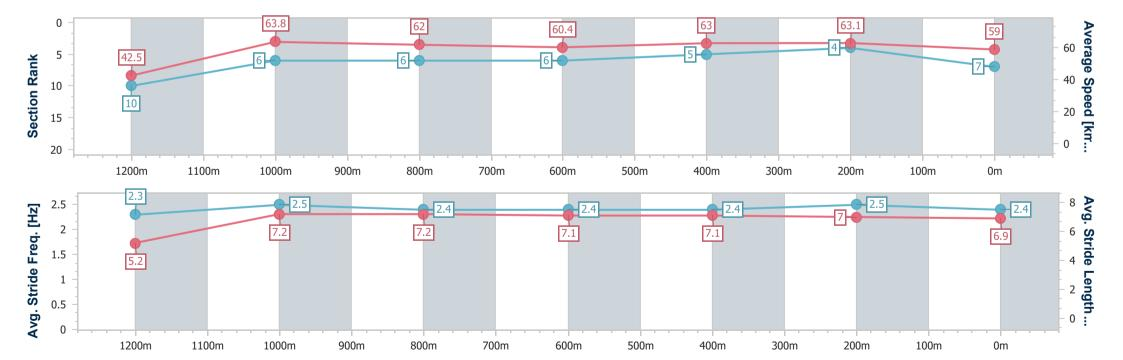
Race 5: MAGIC MILLIONS RISING STARS 3YO & 4YO Colts, Geldings & Entires Class 4 Plate - 1300m



04 January 2025 - 16:49

Track Rating: Soft 6, Weather: Fine, Rail Position: +6m Entire

Section	Overall	1200m	1000m	800m	600m	400m	200m
Section Times	1:18.51 [7] (0:08.47)	1:10.04 [10] (0:11.26)	0:58.78 [6] (0:11.72)	0:47.06 [6] (0:12.00)	0:35.06 [6] (0:11.44)	0:23.62 [5] (0:11.41)	0:12.21 [4] (0:12.21)
Average Speed [km/h]	42.5	63.8	62.0	60.4	63.0	63.1	59.0
Top Speed [km/h]	60.4	65.3	64.8	61.6	63.9	64.6	61.2
Avg. Dist. to Rail [m]	4.0	3.8	2.6	1.3	0.3	1.3	1.5
Avg. Stride Freq. [Hz]	2.3	2.5	2.4	2.4	2.4	2.5	2.4
Avg. Stride Length [m]	5.2	7.2	7.2	7.1	7.1	7.0	6.9



Report Created: Sat 4 January 2025 17:12 GMT+10

[] Ranking at each section and finish

-:--- No data available at this section

NA No data available



Page 11/16



Horse/Jockey Name	Cunnamulia Fella
Final Rank	8
Fastest Section Time (Section)	0:08.35 (Overall)
Top Speed [km/h] (Section)	64.3 (400m)
Race State	Finished



500m

400m

### **Sunshine Coast QLD Professional**

Race 5: MAGIC MILLIONS RISING STARS 3YO & 4YO Colts, Geldings & Entires Class 4 Plate - 1300m



04 January 2025 - 16:49

Track Rating: Soft 6, Weather: Fine, Rail Position: +6m Entire

Section Section Times	Overall 1:18.70 [8]	1200m 1:10.35 [6]	1000m 0:58.56 [10]	800m 0:46.75 [10]	600m 0:34.79 [11]	400m 0:23.20 [11]	200m 0:11.88 [12]						
Coulon Times	(0:08.35)	(0:11.79)	(0:11.81)	(0:11.96)	(0:11.59)	(0:11.32)	(0:11.88)						
verage Speed [km/h]	43.1	61.2	61.6	60.8	62.7	63.5	60.7						
Top Speed [km/h]	58.4	62.7	62.5	62.7	63.8	64.3	62.9						
Avg. Dist. to Rail [m]	8.7	5.9	3.0	2.1	1.5	1.8	1.1						
Avg. Stride Freq. [Hz]	2.2	2.3	2.2	2.2	2.3	2.3	2.2						
vg. Stride Length [m]	5.5	7.4	7.6	7.6	7.6	7.7	7.6						
5 - 6 10 - 43.1 15 - 20 -		10		10		60.8		11		12		60.7	- 60 - 40 - 20 - 0
1200m	1100m	1000m	900m	800m	700m	600m	500m	400m	300m	200m	100m	0m	
2.5 2 - 1.5 - 1 -		7.4		7.6		7.6		7.6		7.7		7.6	- 8 - 6 - 4

600m

Report Created: Sat 4 January 2025 17:12 GMT+10

1100m

1000m

800m

900m

700m

[] Ranking at each section and finish

-:--- No data available at this section

1200m

NA No data available



0m

Page 12/16

100m

200m

300m



Horse/Jockey Name	Astra Star
Final Rank	9
Fastest Section Time (Section)	0:08.30 (Overall)
Top Speed [km/h] (Section)	65.3 (1200m)
Race State	Finished



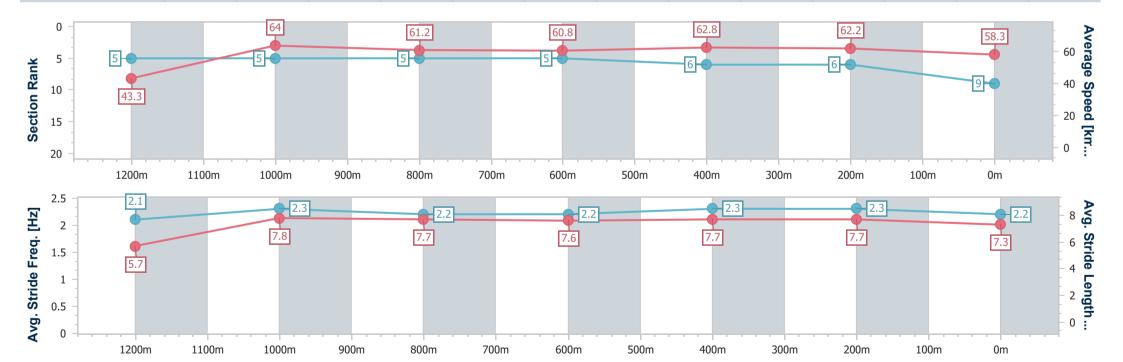
Race 5: MAGIC MILLIONS RISING STARS 3YO & 4YO Colts, Geldings & Entires Class 4 Plate - 1300m



04 January 2025 - 16:49

Track Rating: Soft 6, Weather: Fine, Rail Position: +6m Entire

Section	Overall	1200m	1000m	800m	600m	400m	200m
Section Times	1:18.84 [9] (0:08.30)	1:10.54 [5] (0:11.26)	0:59.28 [5] (0:11.86)	0:47.42 [5] (0:11.93)	0:35.49 [5] (0:11.58)	0:23.91 [6] (0:11.53)	0:12.38 [6] (0:12.38)
Average Speed [km/h]	43.3	64.0	61.2	60.8	62.8	62.2	58.3
Top Speed [km/h]	63.5	65.3	63.8	61.5	65.2	65.2	60.4
Avg. Dist. to Rail [m]	11.6	8.3	3.4	1.4	1.0	5.4	4.7
Avg. Stride Freq. [Hz]	2.1	2.3	2.2	2.2	2.3	2.3	2.2
Avg. Stride Length [m]	5.7	7.8	7.7	7.6	7.7	7.7	7.3



Report Created: Sat 4 January 2025 17:12 GMT+10

[] Ranking at each section and finish

-:--- No data available at this section **NA** No data available





Horse/Jockey Name	Mickey's Medal
Final Rank	10
Fastest Section Time (Section)	0:08.41 (Overall)
Top Speed [km/h] (Section)	65.7 (600m)
Race State	Finished



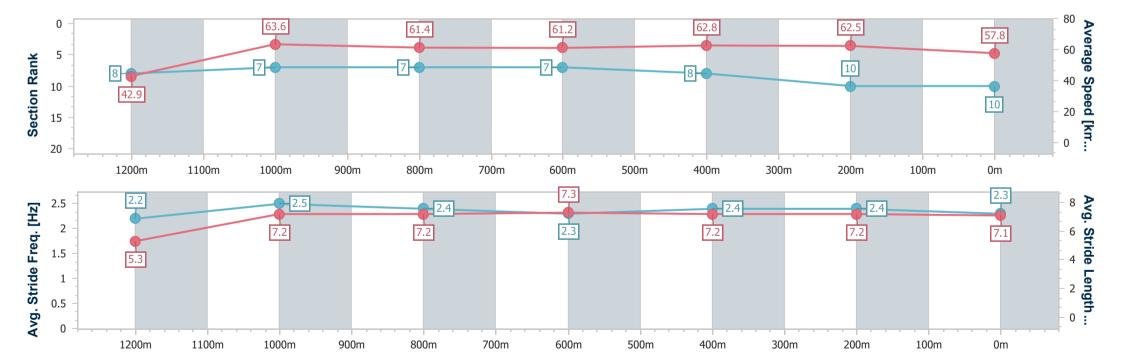
Race 5: MAGIC MILLIONS RISING STARS 3YO & 4YO Colts, Geldings & Entires Class 4 Plate - 1300m



04 January 2025 - 16:49

Track Rating: Soft 6, Weather: Fine, Rail Position: +6m Entire

Section	Overall	1200m	1000m	800m	600m	400m	200m
Section Times	1:19.08 [10] (0:08.41)	1:10.67 [8] (0:11.34)	0:59.33 [7] (0:11.81)	0:47.52 [7] (0:11.94)	0:35.58 [7] (0:11.61)	0:23.97 [8] (0:11.51)	0:12.46 [10] (0:12.46)
Average Speed [km/h]	42.9	63.6	61.4	61.2	62.8	62.5	57.8
Top Speed [km/h]	59.8	64.8	62.9	62.9	65.7	65.3	59.4
Avg. Dist. to Rail [m]	7.4	4.9	3.4	2.3	2.5	4.5	3.7
Avg. Stride Freq. [Hz]	2.2	2.5	2.4	2.3	2.4	2.4	2.3
Avg. Stride Length [m]	5.3	7.2	7.2	7.3	7.2	7.2	7.1



Report Created: Sat 4 January 2025 17:12 GMT+10

[] Ranking at each section and finish

-:--- No data available at this section

NA No data available



Page 14/16



Horse/Jockey Name	Lietuva
Final Rank	11
Fastest Section Time (Section)	0:08.13 (Overall)
Top Speed [km/h] (Section)	65.6 (1200m)
Race State	Finished



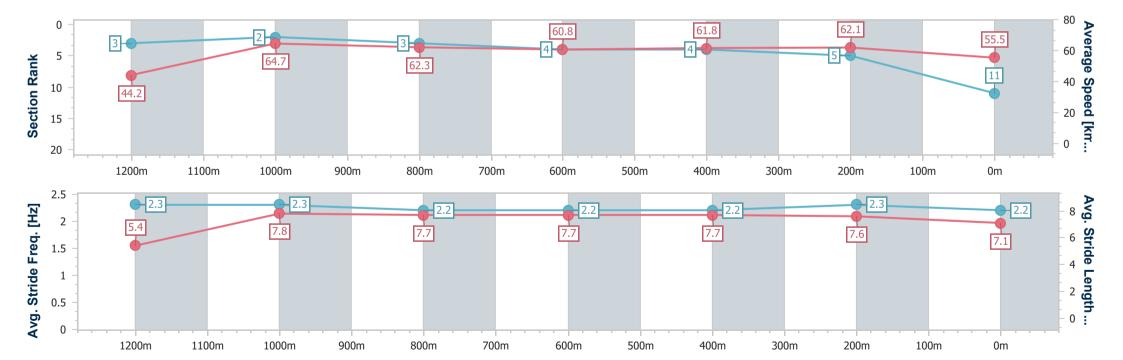
Race 5: MAGIC MILLIONS RISING STARS 3YO & 4YO Colts, Geldings & Entires Class 4 Plate - 1300m



04 January 2025 - 16:49

Track Rating: Soft 6, Weather: Fine, Rail Position: +6m Entire

Section	Overall	1200m	1000m	800m	600m	400m	200m
Section Times	1:19.30 [11] (0:08.13)	1:11.17 [3] (0:11.12)	1:00.05 [2] (0:11.68)	0:48.37 [3] (0:12.03)	0:36.34 [4] (0:11.80)	0:24.54 [4] (0:11.57)	0:12.97 [5] (0:12.97)
Average Speed [km/h]	44.2	64.7	62.3	60.8	61.8	62.1	55.5
Top Speed [km/h]	62.8	65.6	65.0	61.4	63.1	63.8	59.8
Avg. Dist. to Rail [m]	6.3	5.4	3.5	2.5	2.5	5.5	5.5
Avg. Stride Freq. [Hz]	2.3	2.3	2.2	2.2	2.2	2.3	2.2
Avg. Stride Length [m]	5.4	7.8	7.7	7.7	7.7	7.6	7.1



Report Created: Sat 4 January 2025 17:12 GMT+10

[] Ranking at each section and finish

-:--- No data available at this section

NA No data available



Page 15/16



Horse/Jockey Name	Ravenclaw
Final Rank	12
Fastest Section Time (Section)	0:08.17 (Overall)
Top Speed [km/h] (Section)	66.3 (1200m)
Race State	Finished



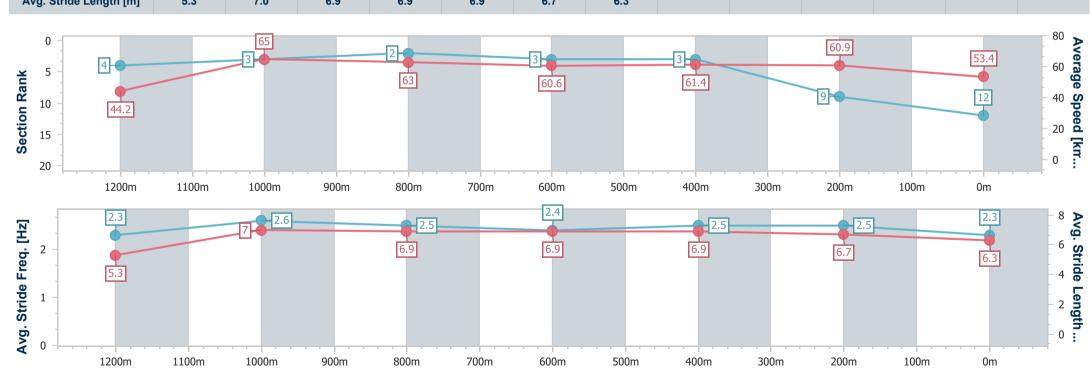
Race 5: MAGIC MILLIONS RISING STARS 3YO & 4YO Colts, Geldings & Entires Class 4 Plate - 1300m



04 January 2025 - 16:49

Track Rating: Soft 6, Weather: Fine, Rail Position: +6m Entire

Section	Overall	1200m	1000m	800m	600m	400m	200m
Section Times	1:20.02 [12] (0:08.17)	1:11.85 [4] (0:11.09)	1:00.76 [3] (0:11.59)	0:49.17 [2] (0:12.03)	0:37.14 [3] (0:11.83)	0:25.31 [3] (0:11.81)	0:13.50 [9] (0:13.50)
Average Speed [km/h]	44.2	65.0	63.0	60.6	61.4	60.9	53.4
Top Speed [km/h]	62.2	66.3	64.4	62.3	62.6	62.4	57.7
Avg. Dist. to Rail [m]	10.1	7.3	5.2	2.4	1.3	3.2	4.6
Avg. Stride Freq. [Hz]	2.3	2.6	2.5	2.4	2.5	2.5	2.3
Avg. Stride Length [m]	5.3	7.0	6.9	6.9	6.9	6.7	6.3



Report Created: Sat 4 January 2025 17:12 GMT+10

[] Ranking at each section and finish

-:--- No data available at this section

NA No data available



Page 16/16