

Ipswich QLD Professional

Race 1: RAY WHITE IPSWICH QTIS Two-Years-Old Maiden Plate - 1200m



07 January 2025 - 13:48

Track Rating: Soft 5, Weather: Fine, Rail Position: +3m Entire

Section Field		s				Overall 1:10.92 (0:13.80)	1000m 0:57.12 (0:10.92)	800m 0:46.20 (0:11.24)	600m 0:34.96 (0:11.51)	400m 0:23.45 (0:11.56)	200m 0:11.89 (0:11.89)		Last 600m 0:34.96	
Rank	TAE	B Horse/Jockey	Barrier	Top Speed [km/h]	Fastest Section							Margin		Distance Travelled [m]
1	8	WOLLZEILE	4	66.8	0:10.92	1:10.92 [1]	0:57.12 [1]	0:46.20 [1]	0:34.96 [1]	0:23.45 [1]	0:11.89 [1]	1:10.92	0:34.96	
		Damien Thornton		1000m	1000m	(0:13.80)	(0:10.92)	(0:11.24)	(0:11.51)	(0:11.56)	(0:11.89)			
2	5	DECEITFUL MISS	1	66.1	0:10.97	1:11.69 [2]	0:57.56 [4]	0:46.59 [3]	0:35.48 [3]	0:23.98 [3]	0:12.39 [2]	4.52L	0:35.48	+0
		Georgina Cartwright		1000m	1000m	(0:14.13)	(0:10.97)	(0:11.11)	(0:11.50)	(0:11.59)	(0:12.39)			
3	7	REDMISS	6	67.9	0:10.88	1:12.31 [3]	0:58.35 [2]	0:47.47 [2]	0:36.30 [2]	0:24.78 [2]	0:12.78 [3]	8.19L	0:36.30	+4
		Les Tilley		1000m	1000m	(0:13.96)	(0:10.88)	(0:11.17)	(0:11.52)	(0:12.00)	(0:12.78)			
4	3	TORQUE SO RARE	3	65.7	0:11.03	1:12.35 [4]	0:58.24 [3]	0:47.21 [4]	0:36.00 [4]	0:24.48 [4]	0:12.35 [4]	8.39L	0:36.00	+3
		Jake Bayliss		1000m	1000m	(0:14.11)	(0:11.03)	(0:11.21)	(0:11.52)	(0:12.13)	(0:12.35)			
5	2	SHIP HAPPENS	7	65.3	0:11.17	1:12.39 [5]	0:58.20 [5]	0:46.85 [6]	0:35.68 [6]	0:24.05 [6]	0:12.02 [6]	8.63L	0:35.68	+2
		Gabrielle Semmens		800m	800m	(0:14.19)	(0:11.35)	(0:11.17)	(0:11.63)	(0:12.03)	(0:12.02)			
6	1	INSIDE PASSAGE	5	65.6	0:11.04	1:13.18 [6]	0:58.84 [6]	0:47.78 [5]	0:36.74 [5]	0:25.13 [5]	0:12.93 [5]	13.32L	0:36.74	+3
		Kyle Wilson-Taylor		1000m	800m	(0:14.34)	(0:11.06)	(0:11.04)	(0:11.61)	(0:12.20)	(0:12.93)			

Scratched: Insain Lady (#6), Whatta Mission (#4)





SCN Saddle cloth number
DNF Did not finish
DNT Did not track





Horse/Jockey Name	Wollzeile
Final Rank	1
Fastest Section Time (Section)	0:10.92 (1000m)
Top Speed [km/h] (Section)	66.8 (1000m)
Race State	Finished



Ipswich QLD Professional

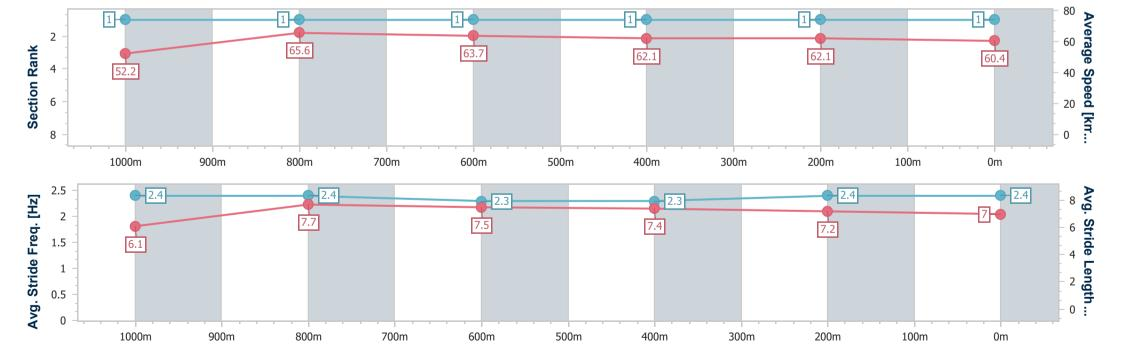
Race 1: RAY WHITE IPSWICH QTIS Two-Years-Old Maiden Plate
- 1200m



07 January 2025 - 13:48

Track Rating: Soft 5, Weather: Fine, Rail Position: +3m Entire

Section	Overall	1000m	800m	600m	400m	200m				
Section Times	1:10.92 [1] (0:13.80)	0:57.12 [1] (0:10.92)	0:46.20 [1] (0:11.24)	0:34.96 [1] (0:11.51)	0:23.45 [1] (0:11.56)	0:11.89 [1] (0:11.89)				
Average Speed [km/h]	52.2	65.6	63.7	62.1	62.1	60.4				
Top Speed [km/h]	66.1	66.8	64.7	63.8	63.0	63.3				
Avg. Dist. to Rail [m]	3.1	1.0	1.5	1.6	1.1	0.5				
Avg. Stride Freq. [Hz]	2.4	2.4	2.3	2.3	2.4	2.4				
Avg. Stride Length [m]	6.1	7.7	7.5	7.4	7.2	7.0				



Report Created: Tue 7 January 2025 14:11 GMT+10

[] Ranking at each section and finish

-:--- No data available at this section

NA No data available



Page 2/7



Horse/Jockey Name Deceitful Miss Final Rank 2 Fastest Section Time (Section) Top Speed [km/h] (Section) Race State Deceitful Miss 2 66.1 (1000m) Finished



Ipswich QLD Professional

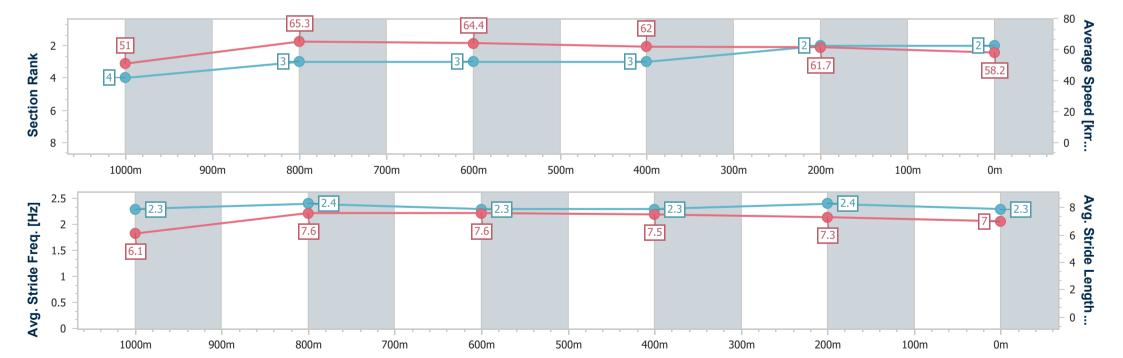
Race 1: RAY WHITE IPSWICH QTIS Two-Years-Old Maiden Plate
- 1200m



07 January 2025 - 13:48

Track Rating: Soft 5, Weather: Fine, Rail Position: +3m Entire

Section	Overall	1000m	800m	600m	400m	200m			
Section Times	1:11.69 [2] (0:14.13)	0:57.56 [4] (0:10.97)	0:46.59 [3] (0:11.11)	0:35.48 [3] (0:11.50)	0:23.98 [3] (0:11.59)	0:12.39 [2] (0:12.39)			
Average Speed [km/h]	51.0	65.3	64.4	62.0	61.7	58.2			
Top Speed [km/h]	64.5	66.1	65.5	63.2	62.4	60.9			
Avg. Dist. to Rail [m]	1.5	0.9	2.2	2.2	1.6	0.6			
Avg. Stride Freq. [Hz]	2.3	2.4	2.3	2.3	2.4	2.3			
Avg. Stride Length [m]	6.1	7.6	7.6	7.5	7.3	7.0			



Report Created: Tue 7 January 2025 14:11 GMT+10

[] Ranking at each section and finish

-:--- No data available at this section

NA No data available



Page 3/7



Horse/Jockey Name Redmiss Final Rank 3 Fastest Section Time (Section) 0:10.88 (1000m) Top Speed [km/h] (Section) 67.9 (1000m) Race State Finished



Ipswich QLD Professional

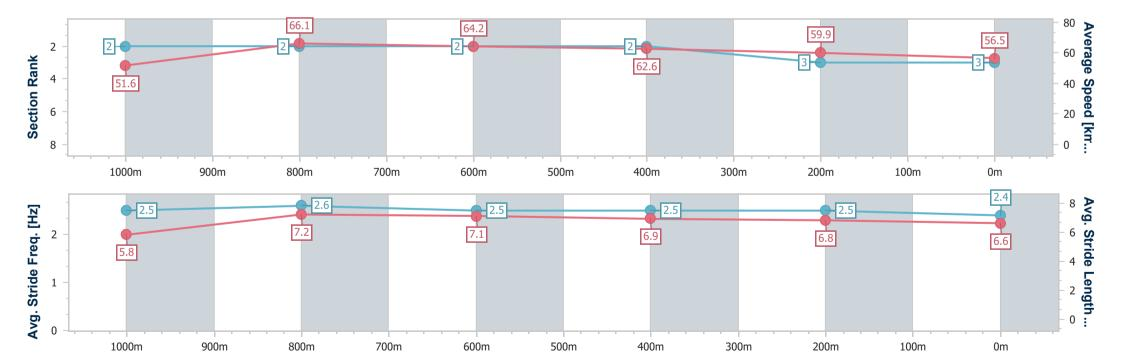
Race 1: RAY WHITE IPSWICH QTIS Two-Years-Old Maiden Plate - 1200m



07 January 2025 - 13:48

Track Rating: Soft 5, Weather: Fine, Rail Position: +3m Entire

Section	Overall	1000m	800m	600m	400m	200m
Section Times	1:12.31 [3] (0:13.96)	0:58.35 [2] (0:10.88)	0:47.47 [2] (0:11.17)	0:36.30 [2] (0:11.52)	0:24.78 [2] (0:12.00)	0:12.78 [3] (0:12.78)
Average Speed [km/h]	51.6	66.1	64.2	62.6	59.9	56.5
Top Speed [km/h]	67.8	67.9	65.8	63.9	62.7	59.3
Avg. Dist. to Rail [m]	4.9	0.6	0.9	0.3	0.6	0.6
Avg. Stride Freq. [Hz]	2.5	2.6	2.5	2.5	2.5	2.4
Avg. Stride Length [m]	5.8	7.2	7.1	6.9	6.8	6.6



Report Created: Tue 7 January 2025 14:11 GMT+10

[] Ranking at each section and finish

-:--- No data available at this section

NA No data available





Horse/Jockey Name Final Rank Fastest Section Time (Section) Top Speed [km/h] (Section) Race State Torque So Rare 4 0:11.03 (1000m) 65.7 (1000m) Finished



Ipswich QLD Professional

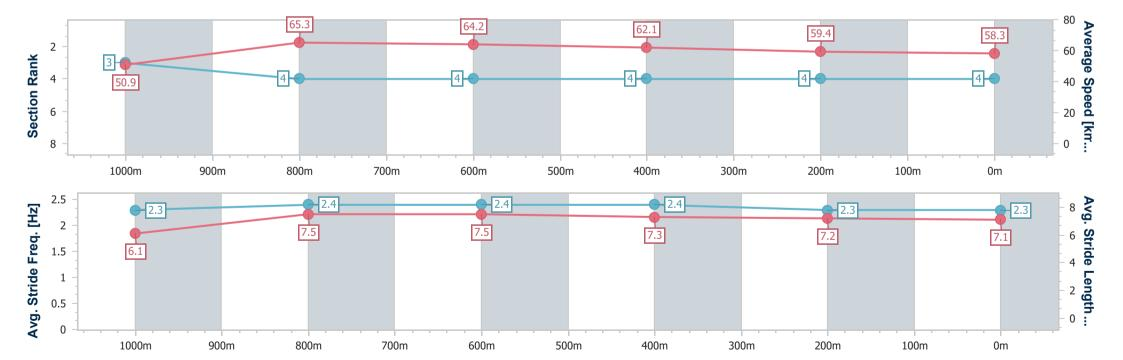
Race 1: RAY WHITE IPSWICH QTIS Two-Years-Old Maiden Plate
- 1200m



07 January 2025 - 13:48

Track Rating: Soft 5, Weather: Fine, Rail Position: +3m Entire

	Section	Overall	1000m	800m	600m	400m	200m
Sec	ction Times	1:12.35 [4] (0:14.11)	0:58.24 [3] (0:11.03)	0:47.21 [4] (0:11.21)	0:36.00 [4] (0:11.52)	0:24.48 [4] (0:12.13)	0:12.35 [4] (0:12.35)
Averag	je Speed [km/h]	50.9	65.3	64.2	62.1	59.4	58.3
Тор	Speed [km/h]	65.3	65.7	65.0	63.1	61.7	59.0
Avg. D	Dist. to Rail [m]	2.7	0.5	0.9	1.0	0.6	1.4
Avg. S	tride Freq. [Hz]	2.3	2.4	2.4	2.4	2.3	2.3
Avg. St	ride Length [m]	6.1	7.5	7.5	7.3	7.2	7.1



Report Created: Tue 7 January 2025 14:11 GMT+10

[] Ranking at each section and finish

-:--- No data available at this section

NA No data available





Horse/Jockey Name	Ship Happens
Final Rank	5
Fastest Section Time (Section)	0:11.17 (800m)
Top Speed [km/h] (Section)	65.3 (800m)
Race State	Finished



Ipswich QLD Professional

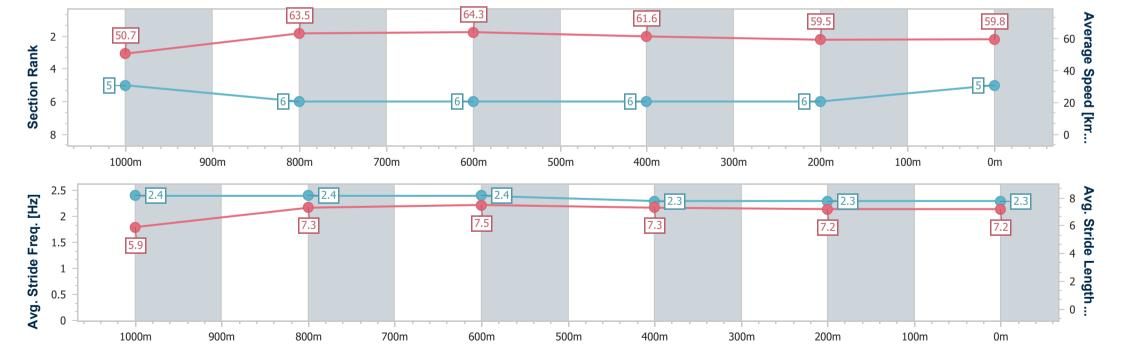
Race 1: RAY WHITE IPSWICH QTIS Two-Years-Old Maiden Plate - 1200m



07 January 2025 - 13:48

Track Rating: Soft 5, Weather: Fine, Rail Position: +3m Entire

Section	Overall	1000m	800m	600m	400m	200m			
Section Times	1:12.39 [5] (0:14.19)	0:58.20 [5] (0:11.35)	0:46.85 [6] (0:11.17)	0:35.68 [6] (0:11.63)	0:24.05 [6] (0:12.03)	0:12.02 [6] (0:12.02)			
Average Speed [km/h]	50.7	63.5	64.3	61.6	59.5	59.8			
Top Speed [km/h]	64.4	65.2	65.3	62.9	61.1	60.9			
Avg. Dist. to Rail [m]	6.5	1.3	1.0	1.5	0.9	3.0			
Avg. Stride Freq. [Hz]	2.4	2.4	2.4	2.3	2.3	2.3			
Avg. Stride Length [m]	5.9	7.3	7.5	7.3	7.2	7.2			



Report Created: Tue 7 January 2025 14:11 GMT+10

[] Ranking at each section and finish

-:--- No data available at this section

NA No data available



Page 6/7



Horse/Jockey Name Inside Passage Final Rank 6 Fastest Section Time (Section) 0:11.04 (800m) Top Speed [km/h] (Section) 65.6 (1000m) Race State Finished



Ipswich QLD Professional

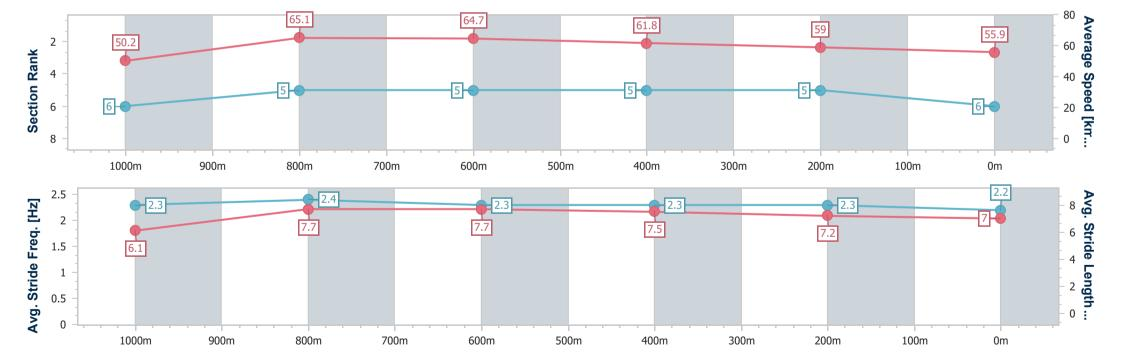
Race 1: RAY WHITE IPSWICH QTIS Two-Years-Old Maiden Plate - 1200m



07 January 2025 - 13:48

Track Rating: Soft 5, Weather: Fine, Rail Position: +3m Entire

Section	Overall	1000m	800m	600m	400m	200m			
Section Times	1:13.18 [6] (0:14.34)	0:58.84 [6] (0:11.06)	0:47.78 [5] (0:11.04)	0:36.74 [5] (0:11.61)	0:25.13 [5] (0:12.20)	0:12.93 [5] (0:12.93)			
Average Speed [km/h]	50.2	65.1	64.7	61.8	59.0	55.9			
Top Speed [km/h]	65.0	65.6	65.2	63.5	60.6	58.7			
Avg. Dist. to Rail [m]	4.5	1.0	1.7	0.6	0.3	0.7			
Avg. Stride Freq. [Hz]	2.3	2.4	2.3	2.3	2.3	2.2			
Avg. Stride Length [m]	6.1	7.7	7.7	7.5	7.2	7.0			



Report Created: Tue 7 January 2025 14:11 GMT+10

[] Ranking at each section and finish

-:--- No data available at this section

NA No data available



Page 7/7