

### Race 7: LADBROKES BLACKBOOK BENCHMARK 68 Handicap - 1400m

08 January 2025 - 17:46



#### Track Rating: Good 4, Weather: Fine, Rail Position: +9m Entire

Sectio Field		S				Overall 1:26.64 (0:17.18)	1200m 1:09.46 (0:11.11)	1000m 0:58.35 (0:11.53)	800m 0:46.82 (0:11.72)	600m 0:35.10 (0:11.69)	400m 0:23.41 (0:11.38)	Last 600m 0:35.10	
Rank	TAI	3 Horse/Jockey	Barrier	Top Speed [km/h]	Fastest Section								Distance Travelled [m]
1	1	TREPORTI	5	65.9	0:11.23	1:26.64 [1]	1:09.44 [2]	0:58.21 [4]	0:46.48 [4]	0:34.73 [4]	0:23.15 [3]	0:34.73	
		Emily Lang		1200m	1200m	(0:17.20)	(0:11.23)	(0:11.73)	(0:11.75)	(0:11.58)	(0:11.26)		
2	2	RUNWITHTHETIDE	7	66.9	0:11.06	1:26.69 [2]	1:09.46 [3]	0:58.40 [1]	0:46.87 [1]	0:35.15 [1]	0:23.46 [1]	0:35.15	-9
		Bailey Wheeler		1200m	1200m	(0:17.23)	(0:11.06)	(0:11.53)	(0:11.72)	(0:11.69)	(0:11.38)		
3	3	BANDASHA	1	65.8	0:11.11	1:26.77 [3]	1:09.42 [4]	0:58.31 [5]	0:46.58 [5]	0:34.76 [5]	0:23.09 [6]	0:34.76	-4
		Martin Harley		1200m	1200m	(0:17.35)	(0:11.11)	(0:11.73)	(0:11.82)	(0:11.67)	(0:11.39)		
4	8	DEMITASSE	4	65.3	0:11.21	1:26.83 [4]	1:09.37 [6]	0:58.16 [6]	0:46.51 [7]	0:34.68 [7]	0:23.13 [7]	0:34.68	-2
		Brandon Lerena		1200m	1200m	(0:17.46)	(0:11.21)	(0:11.65)	(0:11.83)	(0:11.55)	(0:11.33)		
5	6	OCEAN ZAR	10	67.3	0:10.88	1:26.94 [5]	1:08.96 [11]	0:57.32 [14]	0:45.63 [14]	0:33.93 [14]	0:22.63 [14]	0:33.93	-7
		Jasper Franklin		400m	400m	(0:17.98)	(0:11.64)	(0:11.69)	(0:11.70)	(0:11.30)	(0:10.88)		
6	18	GOOGAZ	14	66.9	0:10.97	1:26.96 [6]	1:08.97 [13]	0:57.35 [13]	0:45.94 [13]	0:34.18 [13]	0:22.81 [12]	0:34.18	+2
		Michael Rodd		400m	400m	(0:17.99)	(0:11.62)	(0:11.41)	(0:11.76)	(0:11.37)	(0:10.97)		
7	14	GRAND METEOR	3	65.9	0:11.12	1:27.02 [7]	1:09.84 [1]	0:58.72 [2]	0:47.00 [2]	0:35.25 [2]	0:23.54 [2]	0:35.25	-7
		Angela Jones		1200m	1200m	(0:17.18)	(0:11.12)	(0:11.72)	(0:11.75)	(0:11.71)	(0:11.56)		
8	13	KAREEM	12	65.3	0:11.28	1:27.18 [8]	1:09.38 [10]	0:58.10 [10]	0:46.43 [11]	0:34.60 [11]	0:23.19 [10]	0:34.60	+1
		Madeleine Wishart		400m	1200m	(0:17.80)	(0:11.28)	(0:11.67)	(0:11.83)	(0:11.41)	(0:11.28)		
9	19	TRAPEDO	2	66.7	0:11.08	1:27.19 [9]	1:09.50 [8]	0:58.42 [8]	0:46.73 [8]	0:34.92 [8]	0:23.28 [8]	0:34.92	-2
		Cejay Graham		1200m	1200m	(0:17.69)	(0:11.08)	(0:11.69)	(0:11.81)	(0:11.64)	(0:11.39)		
10	12	JOVITA	13	65.1	0:11.14	1:27.26 [10]	1:09.25 [14]	0:57.90 [12]	0:46.31 [12]	0:34.51 [12]	0:22.95 [13]	0:34.51	-3
		Taylor Marshall		400m	400m	(0:18.01)	(0:11.35)	(0:11.59)	(0:11.80)	(0:11.56)	(0:11.14)		

Scratched: Executive Stress (#9), Moonan Me (#5), Can't Recall One (#7), Poutchek (#15), Russian Mystic (#17), Godzilla (#20), Hussy Empress (#21)

Report Created: Wed 8 January 2025 18:04 GMT+1 (Note: Timing is based on position data)

- [] Ranking at each section and finish
- No data available at this section -0-----
- No data available NA

- SCN Saddle cloth number DNF Did not finish
- DNT
  - Did not track



Page 1/18



## Race 7: LADBROKES BLACKBOOK BENCHMARK 68 Handicap - 1400m

08 January 2025 - 17:46



#### Track Rating: Good 4, Weather: Fine, Rail Position: +9m Entire

Sectio Field 1						Overall 1:26.64 (0:17.18)	1200m 1:09.46 (0:11.11)	1000m 0:58.35 (0:11.53)	800m 0:46.82 (0:11.72)	600m 0:35.10 (0:11.69)	400m 0:23.41 (0:11.38)	Last 600m 0:35.10	
Rank	TAB	Horse/Jockey	Barrier	Top Speed [km/h]	Fastest Section								Distance Travelled [m]
11	11	REBEL'S EDGE	9	65.6	0:11.16	1:27.30 [11]	1:09.76 [7]	0:58.60 [7]	0:46.99 [6]	0:35.19 [6]	0:23.71 [4]	0:35.19	+3
		Boris Thornton		1200m	1200m	(0:17.54)	(0:11.16)	(0:11.61)	(0:11.80)	(0:11.48)	(0:11.33)		
12	4	COUNTER	11	66.6	0:11.12	1:27.34 [12]	1:09.62 [9]	0:58.50 [9]	0:46.79 [9]	0:34.96 [9]	0:23.36 [9]	0:34.96	+1
		James Orman		1200m	1200m	(0:17.72)	(0:11.12)	(0:11.71)	(0:11.83)	(0:11.60)	(0:11.24)		
13	10	NEW LEVEL	6	66.5	0:10.93	1:27.48 [13]	1:10.05 [5]	0:59.12 [3]	0:47.44 [3]	0:35.58 [3]	0:23.88 [5]	0:35.58	-3
		Justin Huxtable		1200m	1200m	(0:17.43)	(0:10.93)	(0:11.68)	(0:11.86)	(0:11.70)	(0:11.45)		
14	16	SKYWRITER	8	65.5	0:11.14	1:27.50 [14]	1:09.51 [12]	0:58.37 [11]	0:46.83 [10]	0:34.99 [10]	0:23.44 [11]	0:34.99	-3
		Damien Thornton		1200m	1200m	(0:17.99)	(0:11.14)	(0:11.54)	(0:11.84)	(0:11.55)	(0:11.22)		

Scratched: Executive Stress (#9), Moonan Me (#5), Can't Recall One (#7), Poutchek (#15), Russian Mystic (#17), Godzilla (#20), Hussy Empress (#21)

Report Created: Wed 8 January 2025 18:04 GMT+1 (Note: Timing is based on position data)

- [] Ranking at each section and finish
- -:--- No data available at this section

NA No data available

SCN Saddle cloth number DNF Did not finish

DNT Did not track



Page 2/18



## Race 7: LADBROKES BLACKBOOK BENCHMARK 68 Handicap - 1400m

08 January 2025 - 17:46



### Track Rating: Good 4, Weather: Fine, Rail Position: +9m Entire

Section Field		S				200m 0:12.03 (0:12.03)			Last 600m 0:35.10	
Rank	TAE	3 Horse/Jockey	Barrier	Top Speed [km/h]	Fastest Section		Margin			Distance Travelled [m]
1	1	TREPORTI	5	65.9	0:11.23	0:11.89 [2]	1:26.64		0:34.73	
		Emily Lang		1200m	1200m	(0:11.89)				
2	2	RUNWITHTHETIDE	7	66.9	0:11.06	0:12.08 [1]	0.3L		0:35.15	-9
		Bailey Wheeler		1200m	1200m	(0:12.08)				
3	3	BANDASHA	1	65.8	0:11.11	0:11.70 [7]	0.74L		0:34.76	-4
		Martin Harley		1200m	1200m	(0:11.70)				
4	8	DEMITASSE	4	65.3	0:11.21	0:11.80 [4]	1.1L		0:34.68	-2
		Brandon Lerena		1200m	1200m	(0:11.80)				
5	6	OCEAN ZAR	10	67.3	0:10.88	0:11.75 [9]	1.72L		0:33.93	-7
		Jasper Franklin		400m	400m	(0:11.75)				
6	18	GOOGAZ	14	66.9	0:10.97	0:11.84 [8]	1.83L		0:34.18	+2
		Michael Rodd		400m	400m	(0:11.84)				
7	14	GRAND METEOR	3	65.9	0:11.12	0:11.98 [5]	2.2L		0:35.25	-7
		Angela Jones		1200m	1200m	(0:11.98)				
8	13	KAREEM	12	65.3	0:11.28	0:11.91 [11]	3.13L		0:34.60	+1
		Madeleine Wishart		400m	1200m	(0:11.91)				
9	19	TRAPEDO	2	66.7	0:11.08	0:11.89 [13]	3.23L		0:34.92	-2
		Cejay Graham		1200m	1200m	(0:11.89)				
10	12	JOVITA	13	65.1	0:11.14	0:11.81 [14]	3.64L		0:34.51	-3
		Taylor Marshall		400m	400m	(0:11.81)				

Scratched: Executive Stress (#9), Moonan Me (#5), Can't Recall One (#7), Poutchek (#15), Russian Mystic (#17), Godzilla (#20), Hussy Empress (#21)

SCN

Report Created: Wed 8 January 2025 18:04 GMT+1 (Note: Timing is based on position data)

- [] Ranking at each section and finish
- No data available at this section -0-----
- No data available NA

- Saddle cloth number DNF Did not finish
- DNT Did not track





## Race 7: LADBROKES BLACKBOOK BENCHMARK 68 Handicap - 1400m

08 January 2025 - 17:46



### Track Rating: Good 4, Weather: Fine, Rail Position: +9m Entire

Sectio Field 1						200m 0:12.03 (0:12.03)			Last 600m 0:35.10	
Rank	ТАВ	Horse/Jockey	Barrier	Top Speed [km/h]	Fastest Section		Margin			Distance Travelled [m]
11	11	REBEL'S EDGE	9	65.6	0:11.16	0:12.38 [3]	3.84L		0:35.19	+3
		Boris Thornton		1200m	1200m	(0:12.38)				
12	4	COUNTER	11	66.6	0:11.12	0:12.12 [10]	4.09L		0:34.96	+1
		James Orman		1200m	1200m	(0:12.12)				
13	10	NEW LEVEL	6	66.5	0:10.93	0:12.43 [6]	4.92L		0:35.58	-3
		Justin Huxtable		1200m	1200m	(0:12.43)				
14	16	SKYWRITER	8	65.5	0:11.14	0:12.22 [12]	5.05L		0:34.99	-3
		Damien Thornton		1200m	1200m	(0:12.22)				

Scratched: Executive Stress (#9), Moonan Me (#5), Can't Recall One (#7), Poutchek (#15), Russian Mystic (#17), Godzilla (#20), Hussy Empress (#21)

Report Created: Wed 8 January 2025 18:04 GMT+1 (Note: Timing is based on position data)

- [] Ranking at each section and finish
- -:--- No data available at this section

NA No data available

SCN Saddle cloth number DNF Did not finish

**DNT** Did not track



Page 4/18

Horse/Jockey Name	Treporti
Final Rank	1
Fastest Section Time (Section)	0:11.23 (1200m)
Top Speed [km/h] (Section)	65.9 (1200m)
Race State	Finished



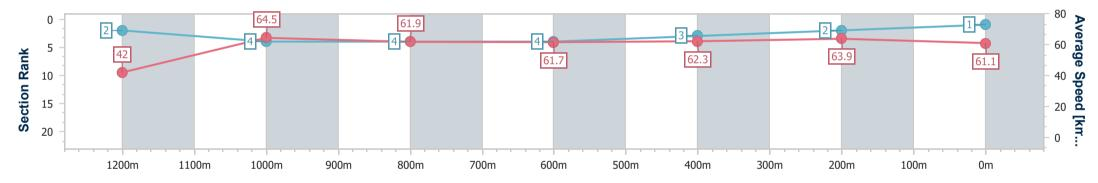
Eagle Farm QLD Professional Race 7: LADBROKES BLACKBOOK BENCHMARK 68 Handicap

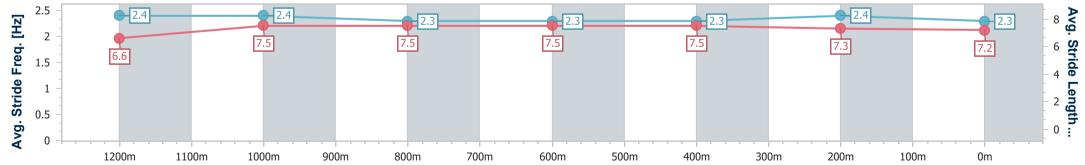
- 1400m



08 January 2025 - 17:46 Track Rating: Good 4, Weather: Fine, Rail Position: +9m Entire

Section	Overall	1200m	1000m	800m	600m	400m	200m
Section Times	1:26.64 [1] (0:17.20)	1:09.44 [2] (0:11.23)	0:58.21 [4] (0:11.73)	0:46.48 [4] (0:11.75)	0:34.73 [4] (0:11.58)	0:23.15 [3] (0:11.26)	0:11.89 [2] (0:11.89)
Average Speed [km/h]	42.0	64.5	61.9	61.7	62.3	63.9	61.1
Top Speed [km/h]	64.1	65.9	63.2	62.3	64.8	65.4	62.2
Avg. Dist. to Rail [m]	4.3	3.4	2.3	0.6	0.9	2.5	1.5
Avg. Stride Freq. [Hz]	2.4	2.4	2.3	2.3	2.3	2.4	2.3
Avg. Stride Length [m]	6.6	7.5	7.5	7.5	7.5	7.3	7.2





Report Created: Wed 8 January 2025 18:04 GMT+10

[] Ranking at each section and finish

No data available at this section  $\{a_i^*\}_{i=1,\dots,n-1}$ 

NA No data available



Page 5/18

<u>\</u>	

Horse/Jockey Name	Runwiththetide
Final Rank	2
Fastest Section Time (Section)	0:11.06 (1200m)
Top Speed [km/h] (Section)	66.9 (1200m)
Race State	Finished

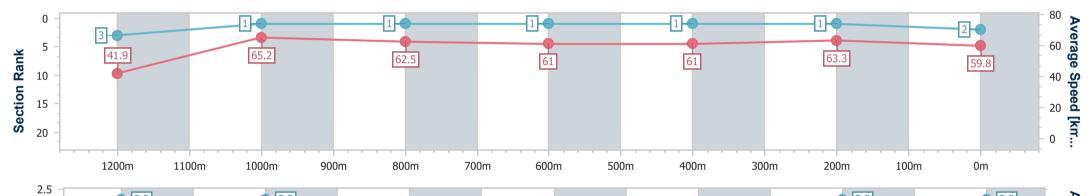


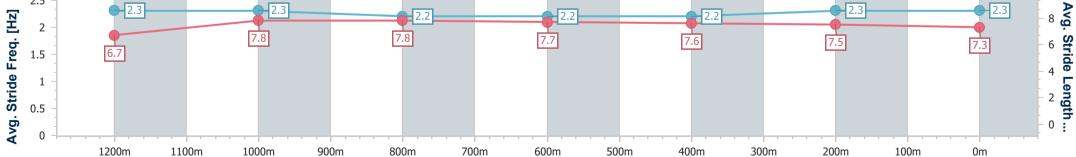
- 1400m



08 January 2025 - 17:46 Track Rating: Good 4, Weather: Fine, Rail Position: +9m Entire

Section	Overall	1200m	1000m	800m	600m	400m	200m			
Section Times	1:26.69 [2] (0:17.23)	1:09.46 [3] (0:11.06)	0:58.40 [1] (0:11.53)	0:46.87 [1] (0:11.72)	0:35.15 [1] (0:11.69)	0:23.46 [1] (0:11.38)	0:12.08 [1] (0:12.08)			
Average Speed [km/h]	41.9	65.2	62.5	61.0	61.0	63.3	59.8			
Top Speed [km/h]	64.0	66.9	64.1	61.4	63.1	64.1	62.0			
Avg. Dist. to Rail [m]	4.6	2.7	0.6	1.7	1.5	0.6	0.7			
Avg. Stride Freq. [Hz]	2.3	2.3	2.2	2.2	2.2	2.3	2.3			
Avg. Stride Length [m]	6.7	7.8	7.8	7.7	7.6	7.5	7.3			





Report Created: Wed 8 January 2025 18:04 GMT+10

[] Ranking at each section and finish

-:--- No data available at this section

NA No data available



Page 6/18

Horse/Jockey Name	Bandasha
Final Rank	3
Fastest Section Time (Section)	0:11.11 (1200m)
Top Speed [km/h] (Section)	65.8 (1200m)
Race State	Finished

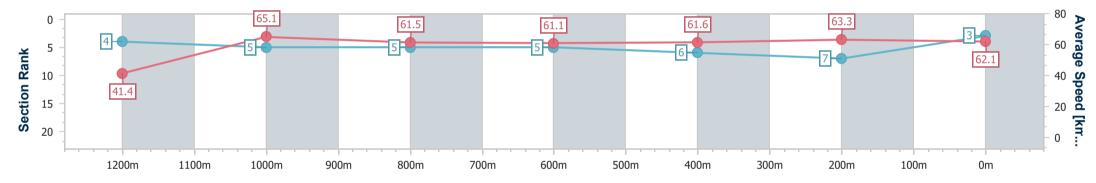


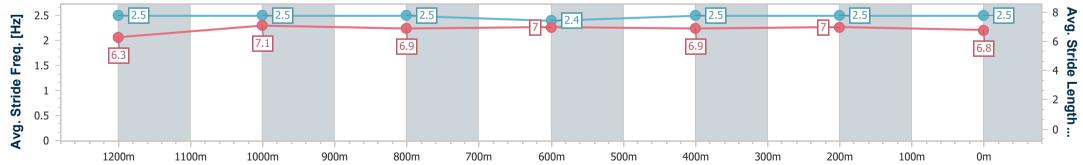
- 1400m



08 January 2025 - 17:46 Track Rating: Good 4, Weather: Fine, Rail Position: +9m Entire

Section	Overall	1200m	1000m	800m	600m	400m	200m			
Section Times	1:26.77 [3] (0:17.35)	1:09.42 [4] (0:11.11)	0:58.31 [5] (0:11.73)	0:46.58 [5] (0:11.82)	0:34.76 [5] (0:11.67)	0:23.09 [6] (0:11.39)	0:11.70 [7] (0:11.70)			
Average Speed [km/h]	41.4	65.1	61.5	61.1	61.6	63.3	62.1			
Top Speed [km/h]	65.1	65.8	62.4	61.9	62.5	63.5	62.9			
Avg. Dist. to Rail [m]	2.4	1.7	1.0	0.3	0.5	0.9	1.6			
Avg. Stride Freq. [Hz]	2.5	2.5	2.5	2.4	2.5	2.5	2.5			
Avg. Stride Length [m]	6.3	7.1	6.9	7.0	6.9	7.0	6.8			





Report Created: Wed 8 January 2025 18:04 GMT+10

[] Ranking at each section and finish

-:--- No data available at this section

NA No data available



Page 7/18

Horse/Jockey Name	Demitasse
Final Rank	4
Fastest Section Time (Section)	0:11.21 (1200m)
Top Speed [km/h] (Section)	65.3 (1200m)
Race State	Finished



- 1400m



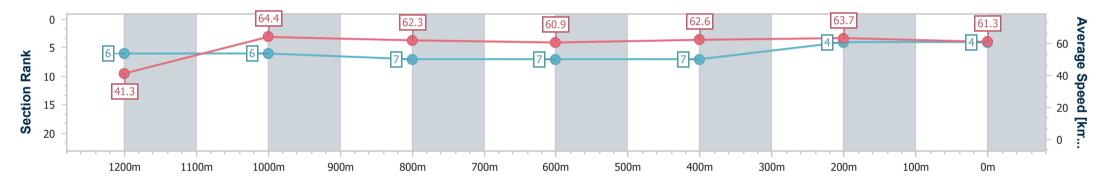
Page 8/18

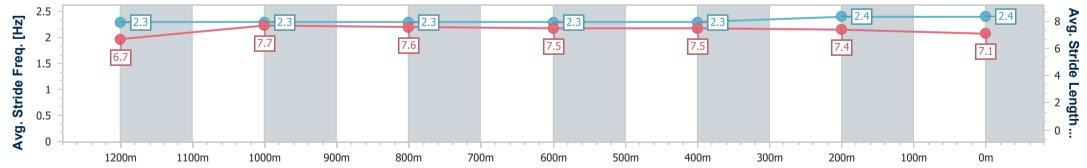
TRIPLESDATA

08 January 2025 - 17:46 Track Rating: Good 4, Weather: Fine, Rail Position: +9m Entire

data processed by

Section	Overall	1200m	1000m	800m	600m	400m	200m			
Section Times	1:26.83 [4] (0:17.46)	1:09.37 [6] (0:11.21)	0:58.16 [6] (0:11.65)	0:46.51 [7] (0:11.83)	0:34.68 [7] (0:11.55)	0:23.13 [7] (0:11.33)	0:11.80 [4] (0:11.80)			
Average Speed [km/h]	41.3	64.4	62.3	60.9	62.6	63.7	61.3			
Top Speed [km/h]	64.8	65.3	63.4	61.8	63.7	64.0	63.2			
Avg. Dist. to Rail [m]	3.9	2.7	1.3	0.6	0.5	3.0	3.8			
Avg. Stride Freq. [Hz]	2.3	2.3	2.3	2.3	2.3	2.4	2.4			
Avg. Stride Length [m]	6.7	7.7	7.6	7.5	7.5	7.4	7.1			





Report Created: Wed 8 January 2025 18:04 GMT+10

[] Ranking at each section and finish

-:--- No data available at this section

NA No data available

	Horse/Jockey Name	Ocean Zar
	Final Rank	5
7	Fastest Section Time (Section)	0:10.88 (400m)
	Top Speed [km/h] (Section)	67.3 (400m)
	Race State	Finished

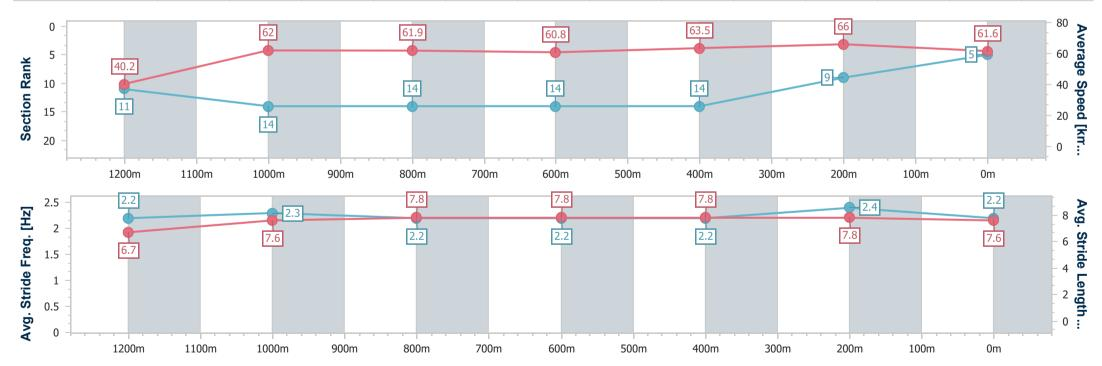


Race 7: LADBROKES BLACKBOOK BENCHMARK 68 Handicap - 1400m



08 January 2025 - 17:46 Track Rating: Good 4, Weather: Fine, Rail Position: +9m Entire

Section	Overall	1200m	1000m	800m	600m	400m	200m			
Section Times	1:26.94 [5] (0:17.98)	1:08.96 [11] (0:11.64)	0:57.32 [14] (0:11.69)	0:45.63 [14] (0:11.70)	0:33.93 [14] (0:11.30)	0:22.63 [14] (0:10.88)	0:11.75 [9] (0:11.75)			
Average Speed [km/h]	40.2	62.0	61.9	60.8	63.5	66.0	61.6			
Top Speed [km/h]	61.2	64.4	63.1	62.5	66.5	67.3	64.4			
Avg. Dist. to Rail [m]	7.9	3.5	1.0	2.5	1.6	4.8	5.9			
Avg. Stride Freq. [Hz]	2.2	2.3	2.2	2.2	2.2	2.4	2.2			
Avg. Stride Length [m]	6.7	7.6	7.8	7.8	7.8	7.8	7.6			



Report Created: Wed 8 January 2025 18:04 GMT+10

[] Ranking at each section and finish

-:--- No data available at this section

**NA** No data available



Page 9/18

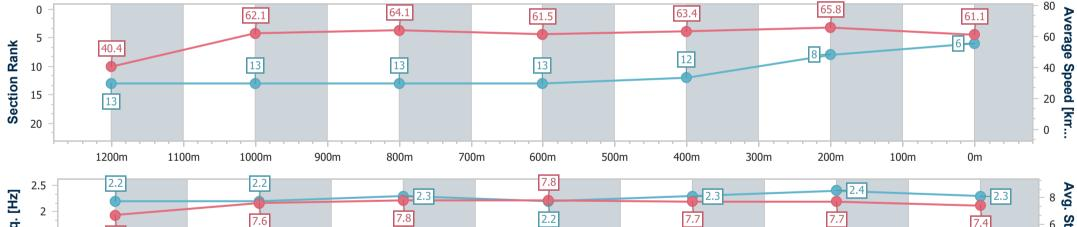
Horse/Jockey Name	Googaz
Final Rank	6
Fastest Section Time (Section)	0:10.97 (400m)
Top Speed [km/h] (Section)	66.9 (400m)
Race State	Finished

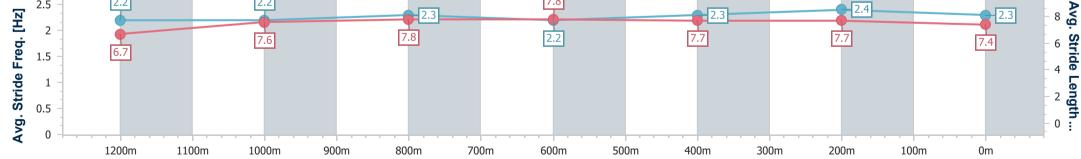




08 January 2025 - 17:46 Track Rating: Good 4, Weather: Fine, Rail Position: +9m Entire

Section	Overall	1200m	1000m	800m	600m	400m	200m			
Section Times	1:26.96 [6] (0:17.99)	1:08.97 [13] (0:11.62)	0:57.35 [13] (0:11.41)	0:45.94 [13] (0:11.76)	0:34.18 [13] (0:11.37)	0:22.81 [12] (0:10.97)	0:11.84 [8] (0:11.84)			
Average Speed [km/h]	40.4	62.1	64.1	61.5	63.4	65.8	61.1			
Top Speed [km/h]	60.5	63.9	66.5	62.5	65.9	66.9	64.6			
Avg. Dist. to Rail [m]	11.0	4.2	2.8	1.2	0.8	5.1	5.9			
Avg. Stride Freq. [Hz]	2.2	2.2	2.3	2.2	2.3	2.4	2.3			
Avg. Stride Length [m]	6.7	7.6	7.8	7.8	7.7	7.7	7.4			





Report Created: Wed 8 January 2025 18:04 GMT+10

[] Ranking at each section and finish

No data available at this section  $\{a_i^*\}_{i=1,\dots,n-1}$ 

No data available NA



Page 10/18

A	
- 11	

Horse/Jockey Name	Grand Meteor
Final Rank	7
Fastest Section Time (Section)	0:11.12 (1200m)
Top Speed [km/h] (Section)	65.9 (1200m)
Race State	Finished

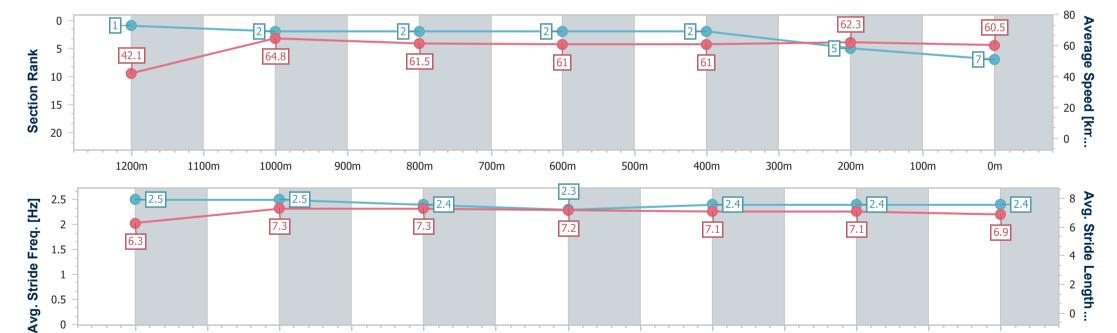


- 1400m



08 January 2025 - 17:46 Track Rating: Good 4, Weather: Fine, Rail Position: +9m Entire

	Section	Overall	1200m	1000m	800m	600m	400m	200m			
	Section Times	1:27.02 [7] (0:17.18)	1:09.84 [1] (0:11.12)	0:58.72 [2] (0:11.72)	0:47.00 [2] (0:11.75)	0:35.25 [2] (0:11.71)	0:23.54 [2] (0:11.56)	0:11.98 [5] (0:11.98)			
A	verage Speed [km/h]	42.1	64.8	61.5	61.0	61.0	62.3	60.5			
	Top Speed [km/h]	65.9	65.9	62.9	61.6	62.8	63.5	61.6			
	Avg. Dist. to Rail [m]	3.4	1.7	0.6	1.1	1.4	1.4	1.7			
	vg. Stride Freq. [Hz]	2.5	2.5	2.4	2.3	2.4	2.4	2.4			
A	vg. Stride Length [m]	6.3	7.3	7.3	7.2	7.1	7.1	6.9			



600m

500m

400m

300m

200m

data processed by

100m

0m

Page 11/18

Report Created: Wed 8 January 2025 18:04 GMT+10

1100m

1000m

800m

900m

700m

[] Ranking at each section and finish

No data available at this section  $\{a_i^*\}_{i=1,\dots,n-1}$ 

1200m

NA No data available

0.5 0

	Horse/Jockey Name	Kareem
5	Final Rank	8
	Fastest Section Time (Section)	0:11.28 (1200m)
	Top Speed [km/h] (Section)	65.3 (400m)
	Race State	Finished

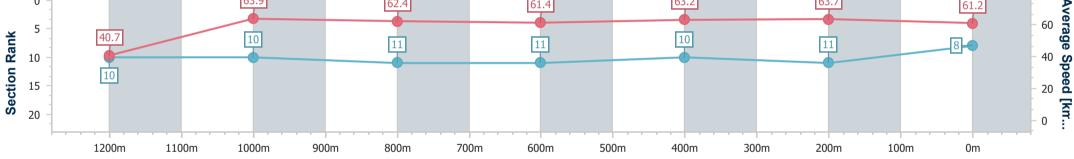


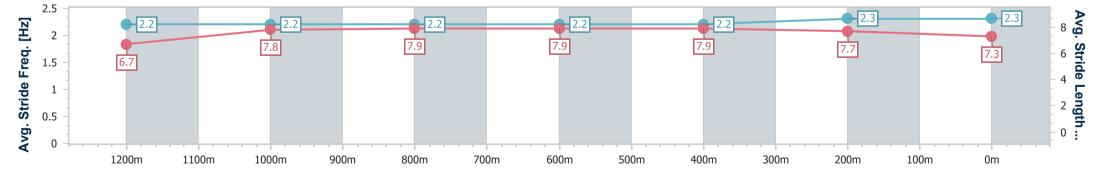
Race 7: LADBROKES BLACKBOOK BENCHMARK 68 Handicap - 1400m



08 January 2025 - 17:46 Track Rating: Good 4, Weather: Fine, Rail Position: +9m Entire

Section	Overall	1200m	1000m	800m	600m	400m	200m				
Section Times	1:27.18 [8] (0:17.80)	1:09.38 [10] (0:11.28)	0:58.10 [10] (0:11.67)	0:46.43 [11] (0:11.83)	0:34.60 [11] (0:11.41)	0:23.19 [10] (0:11.28)	0:11.91 [11] (0:11.91)				
Average Speed [km/h]	40.7	63.9	62.4	61.4	63.2	63.7	61.2				
Top Speed [km/h]	62.8	65.2	63.5	62.0	64.8	65.3	61.7				
Avg. Dist. to Rail [m]	8.7	3.1	2.8	1.5	0.4	2.7	3.0				
Avg. Stride Freq. [Hz]	2.2	2.2	2.2	2.2	2.2	2.3	2.3				
Avg. Stride Length [m]	6.7	7.8	7.9	7.9	7.9	7.7	7.3				
0		63.9		62.4		61.4		63.2	63.7	61.2	A





Report Created: Wed 8 January 2025 18:04 GMT+10

[] Ranking at each section and finish

-:--- No data available at this section

NA No data available



Page 12/18

Horse/Jockey Name	Trapedo
Final Rank	9
Fastest Section Time (Section)	0:11.08 (1200m)
Top Speed [km/h] (Section)	66.7 (1200m)
Race State	Finished

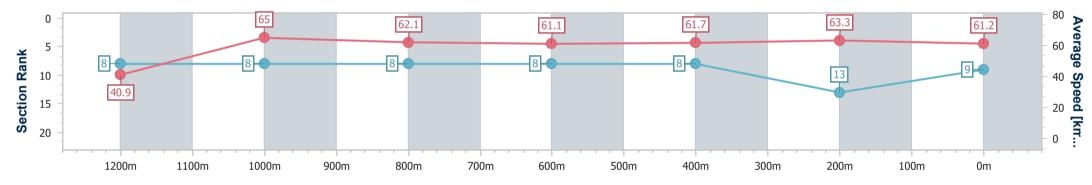


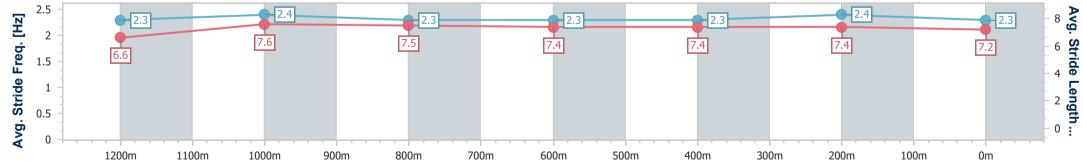
- 1400m



08 January 2025 - 17:46 Track Rating: Good 4, Weather: Fine, Rail Position: +9m Entire

Section	Overall	1200m	1000m	800m	600m	400m	200m			
Section Times	1:27.19 [9] (0:17.69)	1:09.50 [8] (0:11.08)	0:58.42 [8] (0:11.69)	0:46.73 [8] (0:11.81)	0:34.92 [8] (0:11.64)	0:23.28 [8] (0:11.39)	0:11.89 [13] (0:11.89)			
Average Speed [km/h]	40.9	65.0	62.1	61.1	61.7	63.3	61.2			
Top Speed [km/h]	64.7	66.7	63.9	61.7	63.5	64.4	61.6			
Avg. Dist. to Rail [m]	2.8	1.9	1.3	0.6	0.3	2.0	2.7			
Avg. Stride Freq. [Hz]	2.3	2.4	2.3	2.3	2.3	2.4	2.3			
Avg. Stride Length [m]	6.6	7.6	7.5	7.4	7.4	7.4	7.2			





Report Created: Wed 8 January 2025 18:04 GMT+10

[] Ranking at each section and finish

-:--- No data available at this section

NA No data available



Page 13/18

		Horse/Jockey Name	Jovita
	Final Rank	10	
	Fastest Section Time (Section)	0:11.14 (400m)	
	Top Speed [km/h] (Section)	65.1 (400m)	
		Race State	Finished

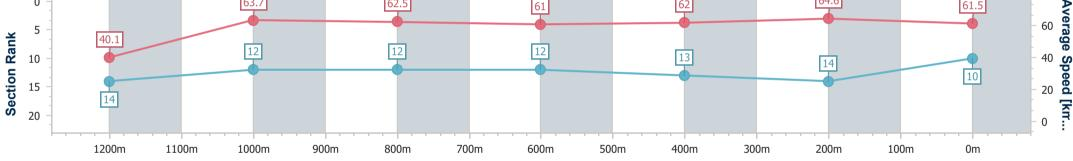


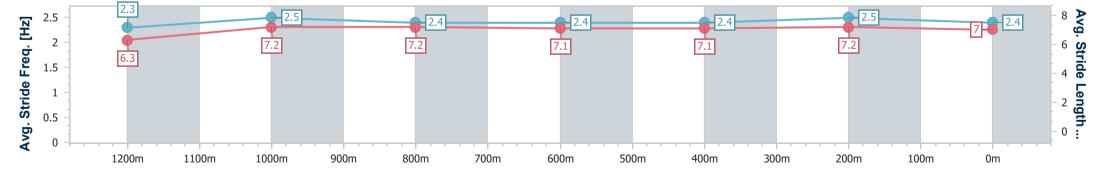




08 January 2025 - 17:46 Track Rating: Good 4, Weather: Fine, Rail Position: +9m Entire

Section	Overall	1200m	1000m	800m	600m	400m	200m				
Section Times	1:27.26 [10] (0:18.01)	1:09.25 [14] (0:11.35)	0:57.90 [12] (0:11.59)	0:46.31 [12] (0:11.80)	0:34.51 [12] (0:11.56)	0:22.95 [13] (0:11.14)	0:11.81 [14] (0:11.81)				
Average Speed [km/h]	40.1	63.7	62.5	61.0	62.0	64.6	61.5				
Top Speed [km/h]	64.1	63.9	63.5	62.4	64.8	65.1	63.1				
Avg. Dist. to Rail [m]	8.5	2.5	1.2	0.4	0.9	2.1	6.4				
Avg. Stride Freq. [Hz]	2.3	2.5	2.4	2.4	2.4	2.5	2.4				
Avg. Stride Length [m]	6.3	7.2	7.2	7.1	7.1	7.2	7.0				
0 -		63.7		62.5		61		62	64.6	61.5	





Report Created: Wed 8 January 2025 18:04 GMT+10

Ranking at each section and finish []

No data available at this section -0----

No data available NA



Page 14/18

Horse/Jockey Name	Rebel's Edge
Final Rank	11
Fastest Section Time (Section)	0:11.16 (1200m)
Top Speed [km/h] (Section)	65.6 (1200m)
Race State	Finished



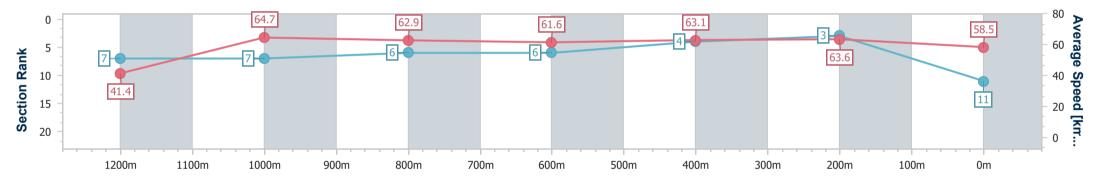
Eagle Farm QLD Professional Race 7: LADBROKES BLACKBOOK BENCHMARK 68 Handicap

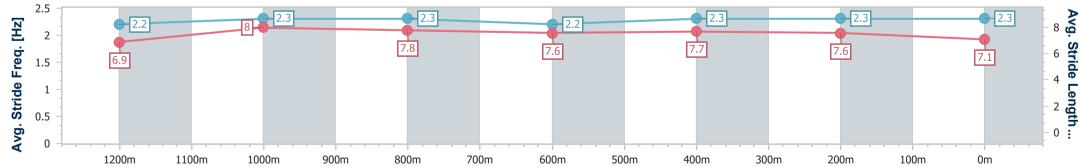
- 1400m



08 January 2025 - 17:46 Track Rating: Good 4, Weather: Fine, Rail Position: +9m Entire

Section	Overall	1200m	1000m	800m	600m	400m	200m			
Section Times	1:27.30 [11] (0:17.54)	1:09.76 [7] (0:11.16)	0:58.60 [7] (0:11.61)	0:46.99 [6] (0:11.80)	0:35.19 [6] (0:11.48)	0:23.71 [4] (0:11.33)	0:12.38 [3] (0:12.38)			
Average Speed [km/h]	41.4	64.7	62.9	61.6	63.1	63.6	58.5			
Top Speed [km/h]	63.8	65.6	64.0	62.9	64.3	64.9	61.4			
Avg. Dist. to Rail [m]	7.6	3.8	3.2	2.1	1.6	4.0	4.3			
Avg. Stride Freq. [Hz]	2.2	2.3	2.3	2.2	2.3	2.3	2.3			
Avg. Stride Length [m]	6.9	8.0	7.8	7.6	7.7	7.6	7.1			





Report Created: Wed 8 January 2025 18:04 GMT+10

[] Ranking at each section and finish

No data available at this section  $\{a_i^*\}_{i=1,\dots,n-1}$ 

NA No data available



Page 15/18

Horse/Jockey Name	Counter
Final Rank	12
Fastest Section Time (Section)	0:11.12 (1200m)
Top Speed [km/h] (Section)	66.6 (1200m)
Race State	Finished

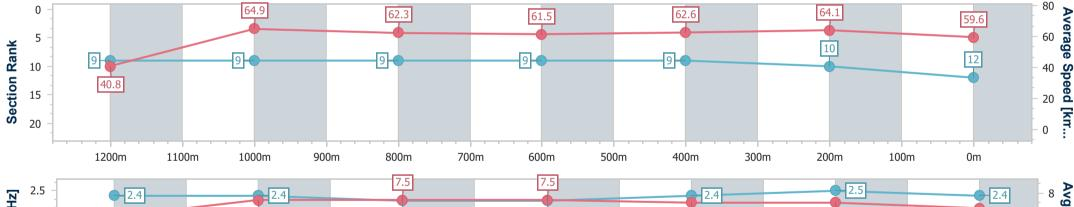


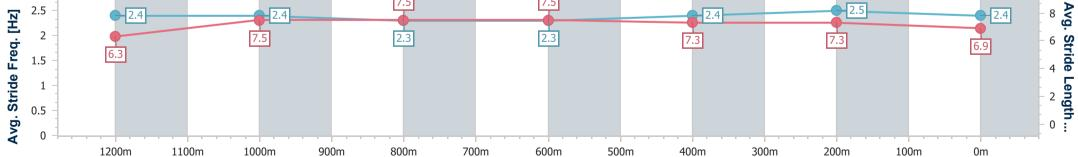
- 1400m



08 January 2025 - 17:46 Track Rating: Good 4, Weather: Fine, Rail Position: +9m Entire

Section	Overall	1200m	1000m	800m	600m	400m	200m			
Section Times	1:27.34 [12] (0:17.72)	1:09.62 [9] (0:11.12)	0:58.50 [9] (0:11.71)	0:46.79 [9] (0:11.83)	0:34.96 [9] (0:11.60)	0:23.36 [9] (0:11.24)	0:12.12 [10] (0:12.12)			
Average Speed [km/h]	40.8	64.9	62.3	61.5	62.6	64.1	59.6			
Top Speed [km/h]	65.8	66.6	63.8	62.8	64.9	65.9	62.1			
Avg. Dist. to Rail [m]	6.7	2.7	2.2	2.4	2.2	4.3	6.1			
Avg. Stride Freq. [Hz]	2.4	2.4	2.3	2.3	2.4	2.5	2.4			
Avg. Stride Length [m]	6.3	7.5	7.5	7.5	7.3	7.3	6.9			





Report Created: Wed 8 January 2025 18:04 GMT+10

[] Ranking at each section and finish

-:--- No data available at this section

NA No data available



Page 16/18

Horse/Jockey Name	New Level
Final Rank	13
Fastest Section Time (Section)	0:10.93 (1200m)
Top Speed [km/h] (Section)	66.5 (1200m)
Race State	Finished



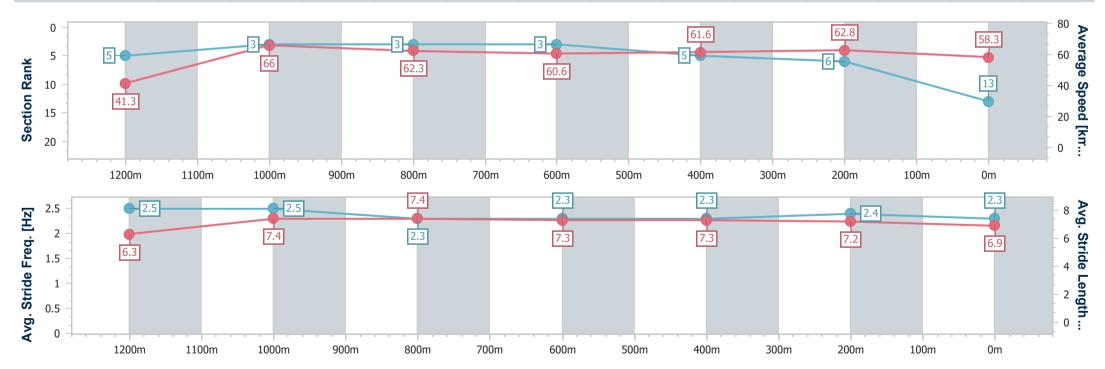
Eagle Farm QLD Professional Race 7: LADBROKES BLACKBOOK BENCHMARK 68 Handicap





08 January 2025 - 17:46 Track Rating: Good 4, Weather: Fine, Rail Position: +9m Entire

Section	Overall	1200m	1000m	800m	600m	400m	200m	
Section Times	1:27.48 [13] (0:17.43)	1:10.05 [5] (0:10.93)	0:59.12 [3] (0:11.68)	0:47.44 [3] (0:11.86)	0:35.58 [3] (0:11.70)	0:23.88 [5] (0:11.45)	0:12.43 [6] (0:12.43)	
Average Speed [km/h]	41.3	66.0	62.3	60.6	61.6	62.8	58.3	
Top Speed [km/h]	65.8	66.5	65.9	62.3	62.7	64.4	60.7	
Avg. Dist. to Rail [m]	4.4	3.1	1.6	0.9	0.5	0.4	0.2	
Avg. Stride Freq. [Hz]	2.5	2.5	2.3	2.3	2.3	2.4	2.3	
Avg. Stride Length [m]	6.3	7.4	7.4	7.3	7.3	7.2	6.9	



Report Created: Wed 8 January 2025 18:04 GMT+10

[] Ranking at each section and finish

No data available at this section  $\{a_i^*\}_{i=1,\dots,n-1}$ 

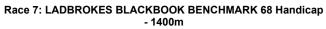
NA No data available



Page 17/18

	Horse/Jockey Name	Skywriter					
	Final Rank	14					
	Fastest Section Time (Section)	0:11.14 (1200m)					
	Top Speed [km/h] (Section)	65.5 (1200m)					
	Race State	Finished					

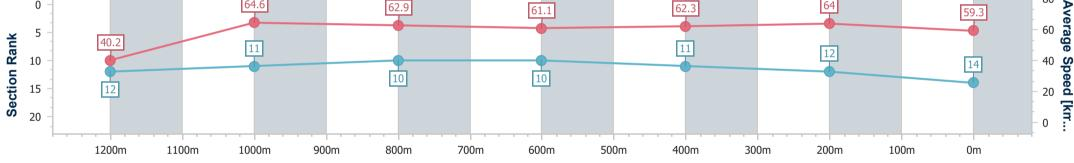


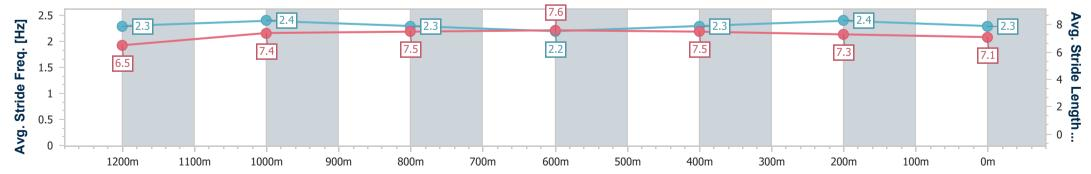




08 January 2025 - 17:46 Track Rating: Good 4, Weather: Fine, Rail Position: +9m Entire

Section	Overall	1200m	1000m	800m	600m	400m	200m			
Section Times	1:27.50 [14] (0:17.99)	1:09.51 [12] (0:11.14)	0:58.37 [11] (0:11.54)	0:46.83 [10] (0:11.84)	0:34.99 [10] (0:11.55)	0:23.44 [11] (0:11.22)	0:12.22 [12] (0:12.22)			
Average Speed [km/h]	40.2	64.6	62.9	61.1	62.3	64.0	59.3			
Top Speed [km/h]	63.2	65.5	64.5	61.6	64.7	65.4	61.9			
Avg. Dist. to Rail [m]	4.9	1.8	1.3	0.7	0.3	0.2	0.4			
Avg. Stride Freq. [Hz]	2.3	2.4	2.3	2.2	2.3	2.4	2.3			
Avg. Stride Length [m]	6.5	7.4	7.5	7.6	7.5	7.3	7.1			





Report Created: Wed 8 January 2025 18:04 GMT+10

[] Ranking at each section and finish

-:--- No data available at this section

NA No data available



Page 18/18