

Ipswich QLD Professional

Race 3: SCHWEPPES Maiden Handicap - 1200m

15 January 2025 - 14:14



Track Rating: Good 4, Weather: Fine, Rail Position: +6m Entire

Section Field		5				Overall 1:09.86 (0:13.32)	1000m 0:56.54 (0:10.65)	800m 0:45.89 (0:11.21)	600m 0:34.68 (0:11.63)	400m 0:23.05 (0:11.47)	200m 0:11.58 (0:11.58)		Last 600m 0:34.68	
Rank	TAB	Horse/Jockey	Barrier	Top Speed [km/h]	Fastest Section							Margin		Distance Travelled [m]
1	4	KEEP SAFE	2	69.4	0:10.54	1:09.86 [1]	0:56.38 [3]	0:45.84 [2]	0:34.67 [2]	0:23.05 [1]	0:11.58 [1]	1:09.86	0:34.67	
		Jasper Franklin		1000m	1000m	(0:13.48)	(0:10.54)	(0:11.17)	(0:11.62)	(0:11.47)	(0:11.58)			
2	9	ACAPULCO GIRL	6	69.1	0:10.77	1:10.25 [2]	0:56.85 [2]	0:46.08 [3]	0:34.92 [3]	0:23.28 [3]	0:11.67 [3]	2.31L	0:34.92	+4
		Ron Stewart		1000m	1000m	(0:13.40)	(0:10.77)	(0:11.16)	(0:11.64)	(0:11.61)	(0:11.67)			
3	14	SUGAR ISLAND	4	68.2	0:10.68	1:10.32 [3]	0:56.70 [7]	0:46.02 [5]	0:34.93 [4]	0:23.31 [4]	0:11.70 [4]	2.7L	0:34.93	+6
		Robbie Dolan		1000m	1000m	(0:13.62)	(0:10.68)	(0:11.09)	(0:11.62)	(0:11.61)	(0:11.70)			
4	3	CRACKENTHORPE	8	69.4	0:10.60	1:10.34 [4]	0:56.20 [11]	0:45.60 [11]	0:34.49 [11]	0:22.94 [11]	0:11.59 [6]	2.81L	0:34.49	-1
		Dan McGillivray		1000m	1000m	(0:14.14)	(0:10.60)	(0:11.11)	(0:11.55)	(0:11.35)	(0:11.59)			
5	7	IN NO DOUBT	9	68.7	0:10.95	1:10.53 [5]	0:57.02 [4]	0:46.07 [6]	0:34.94 [6]	0:23.41 [6]	0:11.89 [5]	3.97L	0:34.94	+7
		Damien Thornton		Overall	1000m	(0:13.51)	(0:10.95)	(0:11.13)	(0:11.53)	(0:11.52)	(0:11.89)			
6	12	DEUTERIUM	10	66.8	0:11.02	1:10.81 [6]	0:57.28 [5]	0:46.26 [8]	0:35.09 [10]	0:23.45 [10]	0:11.93 [9]	5.59L	0:35.09	+5
		Andrew Mallyon		Overall	1000m	(0:13.53)	(0:11.02)	(0:11.17)	(0:11.64)	(0:11.52)	(0:11.93)			
7	6	VESPER LYND	3	69.1	0:10.65	1:10.83 [7]	0:57.51 [1]	0:46.86 [1]	0:35.65 [1]	0:24.01 [2]	0:12.31 [2]	5.74L	0:35.65	+3
		Michael Rodd		1000m	1000m	(0:13.32)	(0:10.65)	(0:11.21)	(0:11.64)	(0:11.70)	(0:12.31)			
8	5	DAISY'S PRIDE	11	67.6	0:11.01	1:10.86 [8]	0:57.29 [6]	0:46.28 [9]	0:35.24 [7]	0:23.56 [8]	0:12.11 [7]	5.87L	0:35.24	+9
		Siobhan Rutledge		1000m	1000m	(0:13.57)	(0:11.01)	(0:11.04)	(0:11.68)	(0:11.45)	(0:12.11)			
9	11	BETA BETTER	7	69.2	0:10.67	1:10.91 [9]	0:57.10 [9]	0:46.43 [7]	0:35.29 [8]	0:23.65 [7]	0:11.95 [10]	6.17L	0:35.29	+2
		Nozi Tomizawa		1000m	1000m	(0:13.81)	(0:10.67)	(0:11.14)	(0:11.64)	(0:11.70)	(0:11.95)			
10	8	NEO VICI	1	69.0	0:10.58	1:11.15 [10]	0:57.15 [10]	0:46.57 [10]	0:35.45 [9]	0:23.80 [9]	0:12.02 [11]	7.58L	0:35.45	+0
		Georgina Cartwright		1000m	1000m	(0:14.00)	(0:10.58)	(0:11.12)	(0:11.65)	(0:11.78)	(0:12.02)			

Scratched: Petite Palace (#10), Turn Up The Music (#1), Colinton (#2), Shake'n'bake (#13)

Report Created: Wed 15 January 2025 14:38 GMT+ (Note: Timing is based on position data)

[] Ranking at each section and finish No data available at this section

No data available NA

SCN Saddle cloth number DNF Did not finish Did not track

DNT



Ipswich QLD Professional

Race 3: SCHWEPPES Maiden Handicap - 1200m

15 January 2025 - 14:14



Track Rating: Good 4, Weather: Fine, Rail Position: +6m Entire

Section Field		3				Overall 1:09.86 (0:13.32)	1000m 0:56.54 (0:10.65)	800m 0:45.89 (0:11.21)	600m 0:34.68 (0:11.63)	400m 0:23.05 (0:11.47)	200m 0:11.58 (0:11.58)		Last 600m 0:34.68	
Rank	TAE	Horse/Jockey	Barrier	Top Speed [km/h]	Fastest Section							Margin		Distance Travelled [m]
11	15	SLIM CHANCE	5	68.8	0:10.59	1:12.35 [11]	0:58.64 [8]	0:48.05 [4]	0:36.92 [5]	0:25.33 [5]	0:13.50 [8]	14.68L	0:36.92	-1
		Mark Du Plessis		1000m	1000m	(0:13.71)	(0:10.59)	(0:11.13)	(0:11.59)	(0:11.83)	(0:13.50)			

Scratched: Petite Palace (#10), Turn Up The Music (#1), Colinton (#2), Shake'n'bake (#13)



Page 2/13



Horse/Jockey Name Keep Safe Final Rank 1 Fastest Section Time (Section) Top Speed [km/h] (Section) Race State Keep Safe 0:10.54 (1000m) Finished



Ipswich QLD Professional

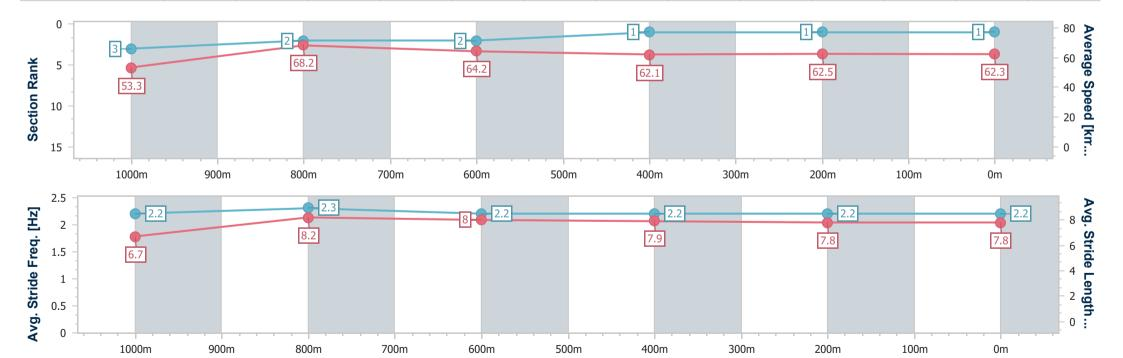
Race 3: SCHWEPPES Maiden Handicap - 1200m



15 January 2025 - 14:14

Track Rating: Good 4, Weather: Fine, Rail Position: +6m Entire

Section	Overall	1000m	800m	600m	400m	200m
Section Times	1:09.86 [1] (0:13.48)	0:56.38 [3] (0:10.54)	0:45.84 [2] (0:11.17)	0:34.67 [2] (0:11.62)	0:23.05 [1] (0:11.47)	0:11.58 [1] (0:11.58)
Average Speed [km/h]	53.3	68.2	64.2	62.1	62.5	62.3
Top Speed [km/h]	69.1	69.4	66.6	62.5	63.7	63.5
Avg. Dist. to Rail [m]	1.4	1.4	0.4	0.3	0.9	0.3
Avg. Stride Freq. [Hz]	2.2	2.3	2.2	2.2	2.2	2.2
Avg. Stride Length [m]	6.7	8.2	8.0	7.9	7.8	7.8



Report Created: Wed 15 January 2025 14:38 GMT+10

[] Ranking at each section and finish

-:--- No data available at this section

NA No data available



Page 3/13



Horse/Jockey Name Acapulco Girl Final Rank 2 Fastest Section Time (Section) 0:10.77 (1000m) Top Speed [km/h] (Section) 69.1 (1000m) Race State Finished



Ipswich QLD Professional

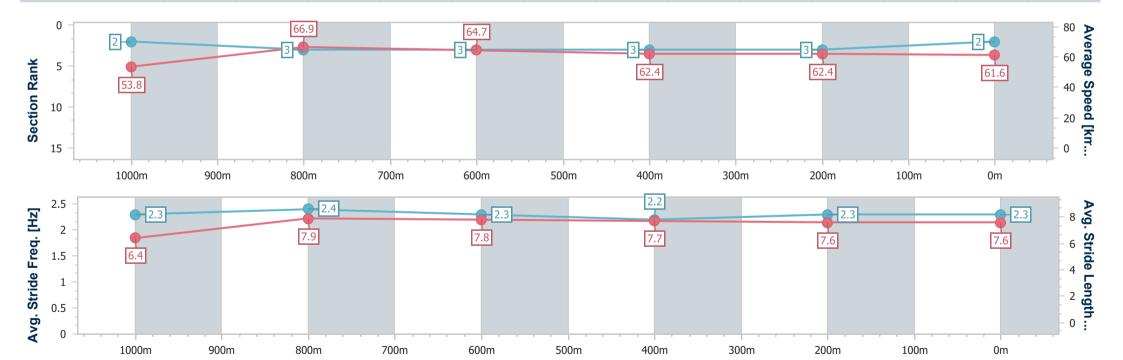
Race 3: SCHWEPPES Maiden Handicap - 1200m



15 January 2025 - 14:14

Track Rating: Good 4, Weather: Fine, Rail Position: +6m Entire

Section	Overall	1000m	800m	600m	400m	200m			
Section Times	1:10.25 [2] (0:13.40)	0:56.85 [2] (0:10.77)	0:46.08 [3] (0:11.16)	0:34.92 [3] (0:11.64)	0:23.28 [3] (0:11.61)	0:11.67 [3] (0:11.67)			
Average Speed [km/h]	53.8	66.9	64.7	62.4	62.4	61.6			
Top Speed [km/h]	69.0	69.1	66.1	63.0	63.3	63.3			
Avg. Dist. to Rail [m]	4.7	1.0	1.2	2.3	2.3	4.8			
Avg. Stride Freq. [Hz]	2.3	2.4	2.3	2.2	2.3	2.3			
Avg. Stride Length [m]	6.4	7.9	7.8	7.7	7.6	7.6			



Report Created: Wed 15 January 2025 14:38 GMT+10

[] Ranking at each section and finish

-:--- No data available at this section





Horse/Jockey Name Sugar Island Final Rank 3 Fastest Section Time (Section) Top Speed [km/h] (Section) Race State Sugar Island 68.2 (1000m) Finished



Ipswich QLD Professional

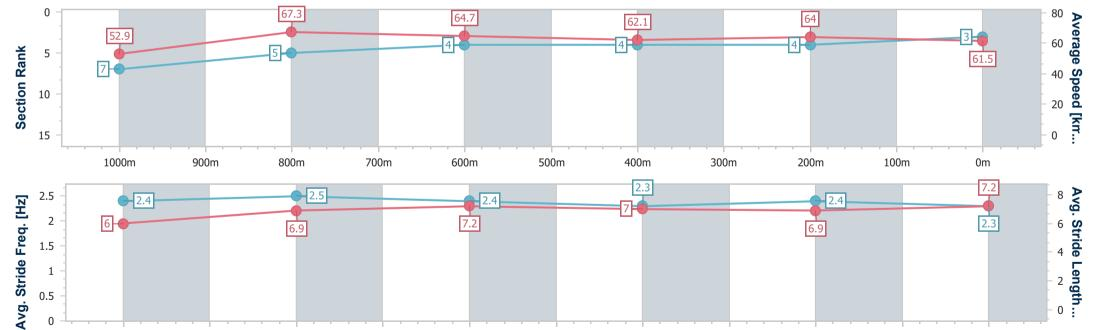
Race 3: SCHWEPPES Maiden Handicap - 1200m



15 January 2025 - 14:14

Track Rating: Good 4, Weather: Fine, Rail Position: +6m Entire

Section	Overall	1000m	800m	600m	400m	200m
Section Times	1:10.32 [3] (0:13.62)	0:56.70 [7] (0:10.68)	0:46.02 [5] (0:11.09)	0:34.93 [4] (0:11.62)	0:23.31 [4] (0:11.61)	0:11.70 [4] (0:11.70)
Average Speed [km/h]	52.9	67.3	64.7	62.1	64.0	61.5
Top Speed [km/h]	66.6	68.2	66.2	63.0	67.0	63.2
Avg. Dist. to Rail [m]	3.1	1.3	0.8	0.5	1.3	1.3
Avg. Stride Freq. [Hz]	2.4	2.5	2.4	2.3	2.4	2.3
Avg. Stride Length [m]	6.0	6.9	7.2	7.0	6.9	7.2



500m

400m

300m

200m

Report Created: Wed 15 January 2025 14:38 GMT+10

900m

800m

700m

600m

[] Ranking at each section and finish

-:--- No data available at this section

1000m

NA No data available



0m

100m



Horse/Jockey Name Crackenthorpe Final Rank 4 Fastest Section Time (Section) 0:10.60 (1000m) Top Speed [km/h] (Section) 69.4 (1000m) Race State Finished



Ipswich QLD Professional

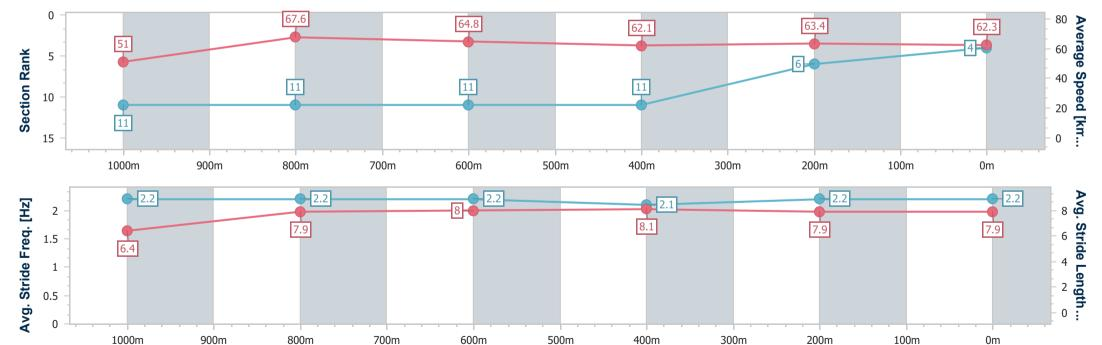
Race 3: SCHWEPPES Maiden Handicap - 1200m



15 January 2025 - 14:14

Track Rating: Good 4, Weather: Fine, Rail Position: +6m Entire

Section	Overall	1000m	800m	600m	400m	200m
Section Times	1:10.34 [4] (0:14.14)	0:56.20 [11] (0:10.60)	0:45.60 [11] (0:11.11)	0:34.49 [11] (0:11.55)	0:22.94 [11] (0:11.35)	0:11.59 [6] (0:11.59)
Average Speed [km/h]	51.0	67.6	64.8	62.1	63.4	62.3
Top Speed [km/h]	68.2	69.4	65.8	62.8	64.2	63.3
Avg. Dist. to Rail [m]	3.3	1.4	0.7	0.2	0.5	1.3
Avg. Stride Freq. [Hz]	2.2	2.2	2.2	2.1	2.2	2.2
Avg. Stride Length [m]	6.4	7.9	8.0	8.1	7.9	7.9



Report Created: Wed 15 January 2025 14:38 GMT+10

[] Ranking at each section and finish

-:--- No data available at this section





Horse/Jockey Name In No Doubt Final Rank 5 Fastest Section Time (Section) 0:10.95 (1000m) Top Speed [km/h] (Section) 68.7 (Overall) Race State Finished



Ipswich QLD Professional

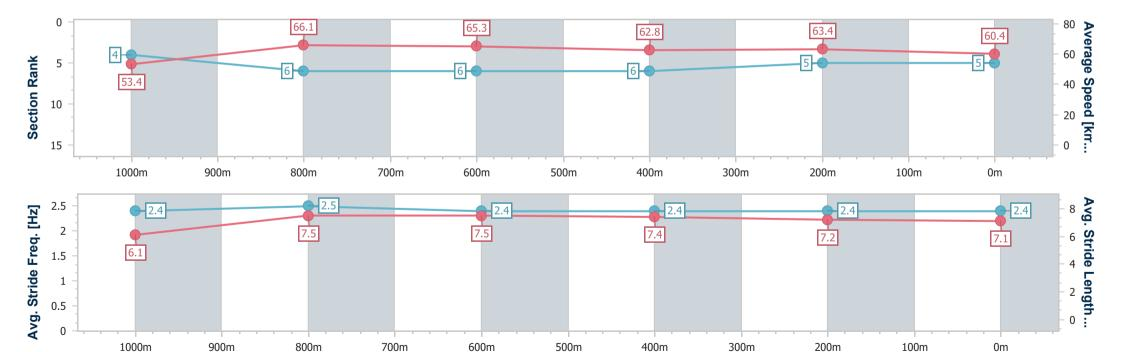
Race 3: SCHWEPPES Maiden Handicap - 1200m



15 January 2025 - 14:14

Track Rating: Good 4, Weather: Fine, Rail Position: +6m Entire

Section	Overall	1000m	800m	600m	400m	200m
Section Times	1:10.53 [5] (0:13.51)	0:57.02 [4] (0:10.95)	0:46.07 [6] (0:11.13)	0:34.94 [6] (0:11.53)	0:23.41 [6] (0:11.52)	0:11.89 [5] (0:11.89)
Average Speed [km/h]	53.4	66.1	65.3	62.8	63.4	60.4
Top Speed [km/h]	68.7	67.7	66.3	65.2	65.2	62.5
Avg. Dist. to Rail [m]	7.3	3.0	1.7	2.3	4.4	7.2
Avg. Stride Freq. [Hz]	2.4	2.5	2.4	2.4	2.4	2.4
Avg. Stride Length [m]	6.1	7.5	7.5	7.4	7.2	7.1



Report Created: Wed 15 January 2025 14:38 GMT+10

[] Ranking at each section and finish

-:--- No data available at this section





Horse/Jockey Name Deuterium **Final Rank** 6 **Fastest Section Time (Section)** 0:11.02 (1000m) Top Speed [km/h] (Section) 66.8 (Overall) Race State Finished



Ipswich QLD Professional

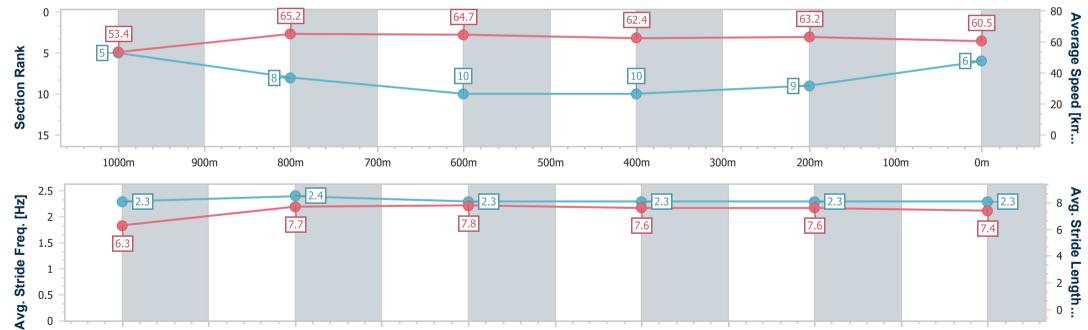
Race 3: SCHWEPPES Maiden Handicap - 1200m



15 January 2025 - 14:14

Track Rating: Good 4, Weather: Fine, Rail Position: +6m Entire

Section	Overall	1000m	800m	600m	400m	200m					
Section Times	1:10.81 [6] (0:13.53)	0:57.28 [5] (0:11.02)	0:46.26 [8] (0:11.17)	0:35.09 [10] (0:11.64)	0:23.45 [10] (0:11.52)	0:11.93 [9] (0:11.93)					
Average Speed [km/h]	53.4	65.2	64.7	62.4	63.2	60.5					
Top Speed [km/h]	66.8	66.6	66.3	63.1	64.3	62.5					
Avg. Dist. to Rail [m]	8.1	1.6	0.9	2.3	3.7	5.6					
Avg. Stride Freq. [Hz]	2.3	2.4	2.3	2.3	2.3	2.3					
Avg. Stride Length [m]	6.3	7.7	7.8	7.6	7.6	7.4					
0		65.	.2		64.7		62.4		63.2	60.5	- 80



500m

400m

300m

200m

Report Created: Wed 15 January 2025 14:38 GMT+10

900m

800m

700m

600m

[] Ranking at each section and finish

No data available at this section -:----

1000m

No data available NA

0



0m

100m



Horse/Jockey Name Final Rank 7 Fastest Section Time (Section) Top Speed [km/h] (Section) Race State Vesper Lynd 7 61.1000m Finished



Ipswich QLD Professional

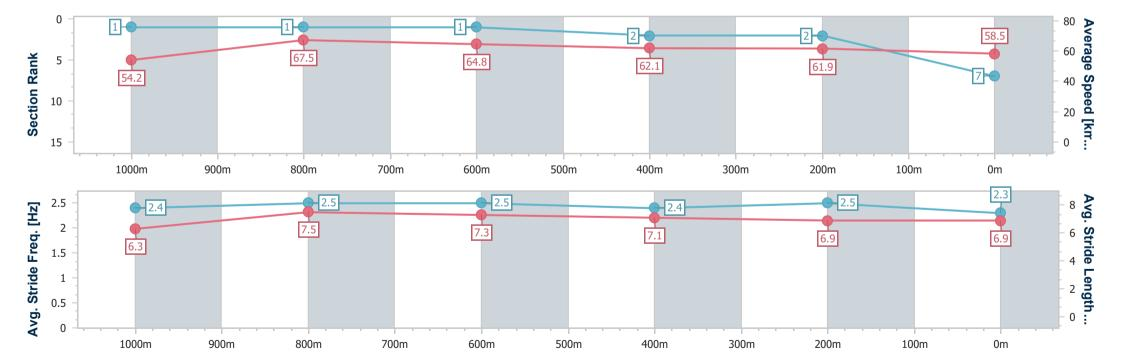
Race 3: SCHWEPPES Maiden Handicap - 1200m



15 January 2025 - 14:14

Track Rating: Good 4, Weather: Fine, Rail Position: +6m Entire

Section	Overall	1000m	800m	600m	400m	200m
Section Times	1:10.83 [7] (0:13.32)	0:57.51 [1] (0:10.65)	0:46.86 [1] (0:11.21)	0:35.65 [1] (0:11.64)	0:24.01 [2] (0:11.70)	0:12.31 [2] (0:12.31)
Average Speed [km/h]	54.2	67.5	64.8	62.1	61.9	58.5
Top Speed [km/h]	68.1	69.1	65.7	63.3	62.4	61.9
Avg. Dist. to Rail [m]	1.7	0.6	1.8	1.4	1.9	3.5
Avg. Stride Freq. [Hz]	2.4	2.5	2.5	2.4	2.5	2.3
Avg. Stride Length [m]	6.3	7.5	7.3	7.1	6.9	6.9



Report Created: Wed 15 January 2025 14:38 GMT+10

[] Ranking at each section and finish

-:--- No data available at this section





Horse/Jockey Name Final Rank Fastest Section Time (Section) Top Speed [km/h] (Section) Race State Daisy's Pride 8 0:11.01 (1000m) 67.6 (1000m) Finished



Ipswich QLD Professional

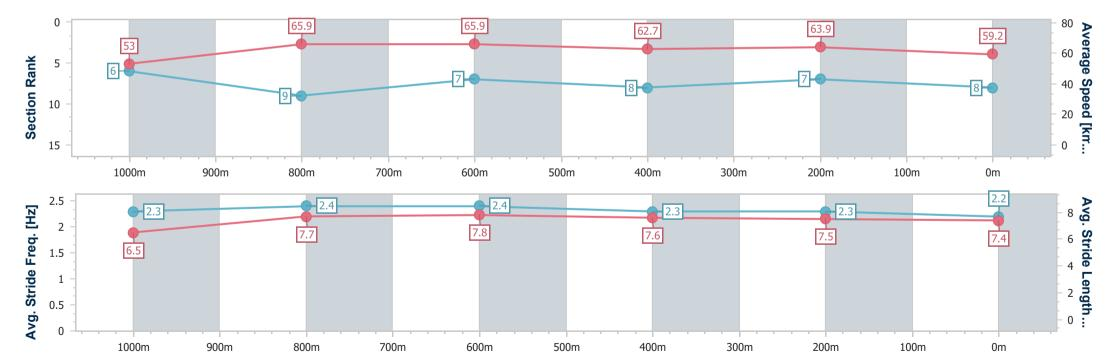
Race 3: SCHWEPPES Maiden Handicap - 1200m



15 January 2025 - 14:14

Track Rating: Good 4, Weather: Fine, Rail Position: +6m Entire

Section	Overall	1000m	800m	600m	400m	200m				
Section Times	1:10.86 [8] (0:13.57)	0:57.29 [6] (0:11.01)	0:46.28 [9] (0:11.04)	0:35.24 [7] (0:11.68)	0:23.56 [8] (0:11.45)	0:12.11 [7] (0:12.11)				
Average Speed [km/h]	53.0	65.9	65.9	62.7	63.9	59.2				
Top Speed [km/h]	66.8	67.6	67.0	64.1	64.5	62.7				
Avg. Dist. to Rail [m]	9.2	3.1	2.6	4.1	4.7	7.2				
Avg. Stride Freq. [Hz]	2.3	2.4	2.4	2.3	2.3	2.2				
Avg. Stride Length [m]	6.5	7.7	7.8	7.6	7.5	7.4				



Report Created: Wed 15 January 2025 14:38 GMT+10

[] Ranking at each section and finish

-:--- No data available at this section





Horse/Jockey Name Final Rank 9 Fastest Section Time (Section) Top Speed [km/h] (Section) Race State Beta Better 9 0:10.67 (1000m) 69.2 (1000m) Finished



Ipswich QLD Professional

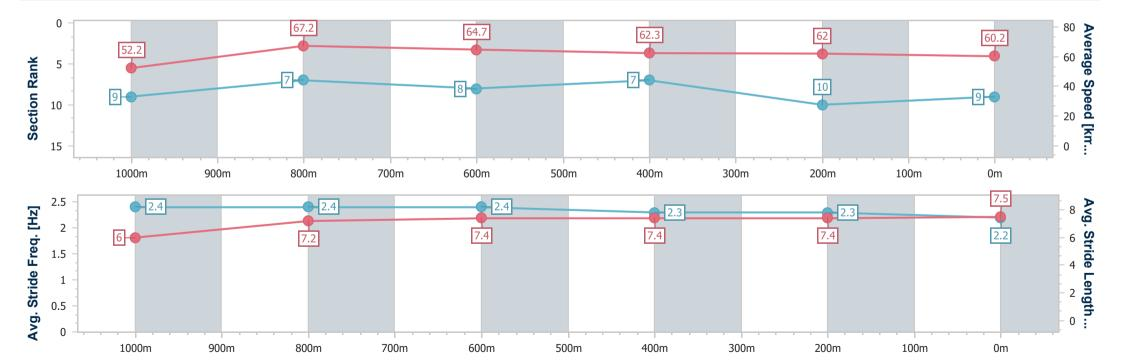
Race 3: SCHWEPPES Maiden Handicap - 1200m



15 January 2025 - 14:14

Track Rating: Good 4, Weather: Fine, Rail Position: +6m Entire

Section	Overall	1000m	800m	600m	400m	200m
Section Times	1:10.91 [9] (0:13.81)	0:57.10 [9] (0:10.67)	0:46.43 [7] (0:11.14)	0:35.29 [8] (0:11.64)	0:23.65 [7] (0:11.70)	0:11.95 [10] (0:11.95)
Average Speed [km/h]	52.2	67.2	64.7	62.3	62.0	60.2
Top Speed [km/h]	69.1	69.2	65.6	63.1	62.8	62.7
Avg. Dist. to Rail [m]	3.5	0.8	0.4	1.3	2.5	4.1
Avg. Stride Freq. [Hz]	2.4	2.4	2.4	2.3	2.3	2.2
Avg. Stride Length [m]	6.0	7.2	7.4	7.4	7.4	7.5



Report Created: Wed 15 January 2025 14:38 GMT+10

[] Ranking at each section and finish

-:--- No data available at this section





Horse/Jockey Name Neo Vici Final Rank 10 Fastest Section Time (Section) Top Speed [km/h] (Section) Race State Neo Vici 60.0 (1000m) Finished



Ipswich QLD Professional

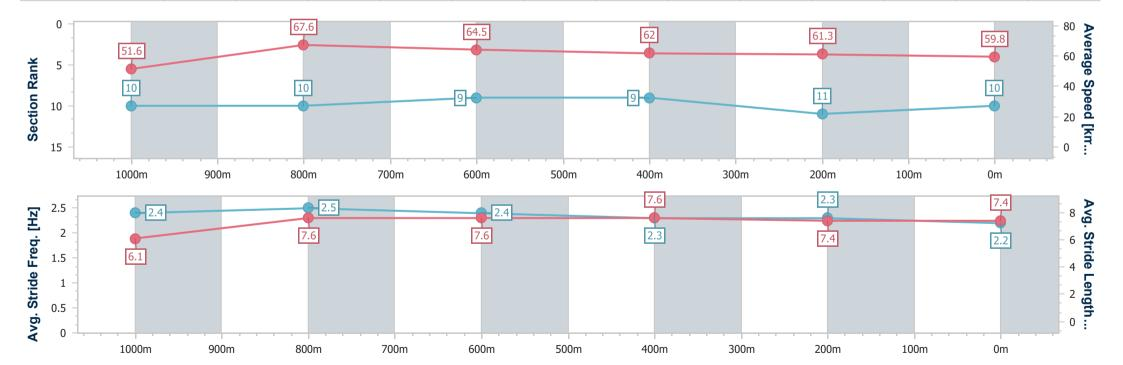
Race 3: SCHWEPPES Maiden Handicap - 1200m



15 January 2025 - 14:14

Track Rating: Good 4, Weather: Fine, Rail Position: +6m Entire

Section	Overall	1000m	800m	600m	400m	200m
Section Times	1:11.15 [10] (0:14.00)	0:57.15 [10] (0:10.58)	0:46.57 [10] (0:11.12)	0:35.45 [9] (0:11.65)	0:23.80 [9] (0:11.78)	0:12.02 [11] (0:12.02)
verage Speed [km/h]	51.6	67.6	64.5	62.0	61.3	59.8
Top Speed [km/h]	68.0	69.0	65.5	63.0	61.9	60.9
Avg. Dist. to Rail [m]	0.7	1.3	0.6	0.8	0.4	1.6
Avg. Stride Freq. [Hz]	2.4	2.5	2.4	2.3	2.3	2.2
Avg. Stride Length [m]	6.1	7.6	7.6	7.6	7.4	7.4



Report Created: Wed 15 January 2025 14:38 GMT+10

[] Ranking at each section and finish

-:--- No data available at this section





Horse/Jockey Name Final Rank 11 Fastest Section Time (Section) Top Speed [km/h] (Section) Race State Slim Chance 0:10.59 (1000m) 68.8 (1000m) Finished



Ipswich QLD Professional

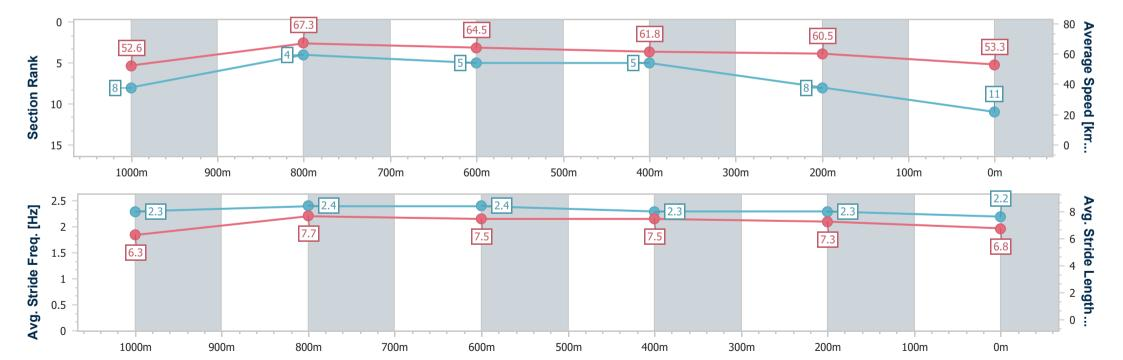
Race 3: SCHWEPPES Maiden Handicap - 1200m



15 January 2025 - 14:14

Track Rating: Good 4, Weather: Fine, Rail Position: +6m Entire

Section	Overall	1000m	800m	600m	400m	200m
Section Times	1:12.35 [11] (0:13.71)	0:58.64 [8] (0:10.59)	0:48.05 [4] (0:11.13)	0:36.92 [5] (0:11.59)	0:25.33 [5] (0:11.83)	0:13.50 [8] (0:13.50)
Average Speed [km/h]	52.6	67.3	64.5	61.8	60.5	53.3
Top Speed [km/h]	68.4	68.8	66.2	63.2	62.3	58.9
Avg. Dist. to Rail [m]	2.5	0.8	1.0	1.1	1.1	0.9
Avg. Stride Freq. [Hz]	2.3	2.4	2.4	2.3	2.3	2.2
Avg. Stride Length [m]	6.3	7.7	7.5	7.5	7.3	6.8



Report Created: Wed 15 January 2025 14:38 GMT+10

[] Ranking at each section and finish

-:--- No data available at this section

