

Race 6: WILD HORSE TURF Maiden Handicap - 1400m

17 January 2025 - 15:47



Track Rating: Good 4, Weather: Fine, Rail Position: +9m Entire

Section Field		i				Overall 1:24.39 (0:13.41)	1200m 1:10.98 (0:11.43)	1000m 0:59.55 (0:12.13)	800m 0:47.42 (0:12.09)	600m 0:35.33 (0:11.79)	400m 0:23.54 (0:11.47)	Last 600m 0:35.33	
Rank	TAE	Horse/Jockey	Barrier	Top Speed [km/h]	Fastest Section								Distance Travelled [m]
1	3	KILNA	7	64.5	0:11.29	1:24.39 [1]	1:10.63 [5]	0:59.09 [5]	0:46.81 [5]	0:34.71 [6]	0:23.03 [5]	0:34.71	
		Jasper Franklin		400m	400m	(0:13.76)	(0:11.54)	(0:12.28)	(0:12.10)	(0:11.68)	(0:11.29)		
2	13	GAGNANTE ENCHERE	2	66.4	0:11.39	1:24.53 [2]	1:10.92 [3]	0:59.45 [4]	0:47.32 [3]	0:35.28 [3]	0:23.60 [2]	0:35.28	+2
		Jim Byrne		Overall	400m	(0:13.61)	(0:11.47)	(0:12.13)	(0:12.04)	(0:11.68)	(0:11.39)		
3	19	MY MISCHKA	4	66.8	0:11.43	1:24.63 [3]	1:11.22 [1]	0:59.79 [1]	0:47.66 [1]	0:35.57 [1]	0:23.78 [1]	0:35.57	+2
		Emily Lang		Overall	1200m	(0:13.41)	(0:11.43)	(0:12.13)	(0:12.09)	(0:11.79)	(0:11.53)		
4	1	CHILLAXING	3	63.6	0:11.54	1:25.42 [4]	1:10.71 [10]	0:59.08 [11]	0:47.14 [10]	0:35.07 [10]	0:23.42 [10]	0:35.07	+1
		Jag Guthmann-Chester		600m	400m	(0:14.71)	(0:11.63)	(0:11.94)	(0:12.07)	(0:11.65)	(0:11.54)		
5	6	MALOTRU	8	65.3	0:11.49	1:25.49 [5]	1:12.02 [2]	1:00.53 [2]	0:48.37 [2]	0:36.26 [2]	0:24.43 [3]	0:36.26	+4
		Jake Bayliss		1200m	1200m	(0:13.47)	(0:11.49)	(0:12.16)	(0:12.11)	(0:11.83)	(0:11.89)		
6	14	SEABEE	10	66.4	0:11.30	1:25.51 [6]	1:11.41 [7]	1:00.11 [6]	0:47.87 [6]	0:35.87 [5]	0:23.97 [6]	0:35.87	+3
		Samantha Collett		1200m	1200m	(0:14.10)	(0:11.30)	(0:12.24)	(0:12.00)	(0:11.90)	(0:11.65)		
7	9	BOROGORU	6	65.3	0:11.46	1:25.51 [7]	1:11.52 [6]	1:00.06 [7]	0:47.79 [7]	0:35.71 [7]	0:23.90 [7]	0:35.71	+3
		Jace McMurray		1200m	1200m	(0:13.99)	(0:11.46)	(0:12.27)	(0:12.08)	(0:11.81)	(0:11.59)		
8	7	BRAND NEW MOON	12	64.5	0:11.41	1:25.74 [8]	1:11.29 [9]	0:59.88 [9]	0:47.79 [9]	0:35.80 [8]	0:23.90 [9]	0:35.80	+3
		Mark Du Plessis		Overall	1200m	(0:14.45)	(0:11.41)	(0:12.09)	(0:11.99)	(0:11.90)	(0:11.71)		
9	8	STILL UNWANTED	11	64.2	0:11.52	1:25.79 [9]	1:11.67 [8]	1:00.15 [8]	0:47.94 [8]	0:35.84 [9]	0:24.03 [8]	0:35.84	+6
		Georgina Cartwright		400m	1200m	(0:14.12)	(0:11.52)	(0:12.21)	(0:12.10)	(0:11.81)	(0:11.58)		
10	18	GRAPE EXPECTATIONS	1	63.9	0:11.46	1:25.90 [10]	1:11.03 [12]	0:59.17 [13]	0:47.27 [13]	0:35.23 [13]	0:23.57 [12]	0:35.23	+1
		Dan McGillivray		400m	400m	(0:14.87)	(0:11.86)	(0:11.90)	(0:12.04)	(0:11.66)	(0:11.46)		

Scratched: Private Showtime (#17), Smart Bint (#16), Dukedom (#10), Begorra (#21), Flying Astern (#4), Del Tito (#2), Murmurs (#11), Wirewalker (#20)

Report Created: Fri 17 January 2025 16:14 GMT+1 (Note: Timing is based on position data)

- [] Ranking at each section and finish
- -:--.- No data available at this section
- NA No data available

- SCN Saddle cloth number DNF Did not finish
- **DNT** Did not track



Page 1/17



Race 6: WILD HORSE TURF Maiden Handicap - 1400m

17 January 2025 - 15:47



Track Rating: Good 4, Weather: Fine, Rail Position: +9m Entire

Sectio Field		5				Overall 1:24.39 (0:13.41)	1200m 1:10.98 (0:11.43)	1000m 0:59.55 (0:12.13)	800m 0:47.42 (0:12.09)	600m 0:35.33 (0:11.79)	400m 0:23.54 (0:11.47)	Last 600m 0:35.33	
Rank	TAB	Horse/Jockey	Barrier	Top Speed [km/h]	Fastest Section								Distance Travelled [m]
11	15	O'EXPLOSIVE	5	64.0	0:11.54	1:26.30 [11]	1:11.54 [11]	0:59.96 [10]	0:47.88 [11]	0:35.86 [11]	0:24.17 [11]	0:35.86	+6
		Todd Banks		400m	400m	(0:14.76)	(0:11.58)	(0:12.08)	(0:12.02)	(0:11.69)	(0:11.54)		
12	5	BEFORE THE THUNDER	13	65.6	0:11.39	1:26.58 [12]	1:12.89 [4]	1:01.50 [3]	0:49.37 [4]	0:37.25 [4]	0:25.29 [4]	0:37.25	+8
		Micheal Hellyer		1200m	1200m	(0:13.69)	(0:11.39)	(0:12.13)	(0:12.12)	(0:11.96)	(0:12.07)		
13	12	PUJITA	9	63.1	0:11.73	1:27.25 [13]	1:12.35 [13]	1:00.60 [12]	0:48.67 [12]	0:36.62 [12]	0:24.87 [13]	0:36.62	+5
		Cody Collis		600m	400m	(0:14.90)	(0:11.75)	(0:11.93)	(0:12.05)	(0:11.75)	(0:11.73)		

Scratched: Private Showtime (#17), Smart Bint (#16), Dukedom (#10), Begorra (#21), Flying Astern (#4), Del Tito (#2), Murmurs (#11), Wirewalker (#20)

Report Created: Fri 17 January 2025 16:14 GMT+1 (Note: Timing is based on position data)

[] Ranking at each section and finish

-:--- No data available at this section

NA No data available

SCNSaddle cloth numberDNFDid not finish

DNT Did not track



Page 2/17



Race 6: WILD HORSE TURF Maiden Handicap - 1400m

17 January 2025 - 15:47



Track Rating: Good 4, Weather: Fine, Rail Position: +9m Entire

Section Field		5				200m 0:12.07 (0:12.07)			Last 600m 0:35.33	
Rank	TAE	B Horse/Jockey	Barrier	Top Speed [km/h]	Fastest Section		Margin			Distance Travelled [m]
1	3	KILNA	7	64.5	0:11.29	0:11.74 [3]	1:24.39		0:34.71	
		Jasper Franklin		400m	400m	(0:11.74)				
2	13	GAGNANTE ENCHERE	2	66.4	0:11.39	0:12.21 [1]	0.8L		0:35.28	+2
		Jim Byrne		Overall	400m	(0:12.21)				
3	19	MY MISCHKA	4	66.8	0:11.43	0:12.25 [2]	1.3L		0:35.57	+2
		Emily Lang		Overall	1200m	(0:12.25)				
4	1	CHILLAXING	3	63.6	0:11.54	0:11.88 [9]	5.8L		0:35.07	+1
		Jag Guthmann-Chester		600m	400m	(0:11.88)				
5	6	MALOTRU	8	65.3	0:11.49	0:12.54 [4]	6.1L		0:36.26	+4
		Jake Bayliss		1200m	1200m	(0:12.54)				
6	14	SEABEE	10	66.4	0:11.30	0:12.32 [5]	6.2L		0:35.87	+3
		Samantha Collett		1200m	1200m	(0:12.32)				
7	9	BOROGORU	6	65.3	0:11.46	0:12.31 [6]	6.3L		0:35.71	+3
		Jace McMurray		1200m	1200m	(0:12.31)				
8	7	BRAND NEW MOON	12	64.5	0:11.41	0:12.19 [10]	7.6L		0:35.80	+3
		Mark Du Plessis		Overall	1200m	(0:12.19)				
9	8	STILL UNWANTED	11	64.2	0:11.52	0:12.45 [7]	7.8L		0:35.84	+6
		Georgina Cartwright		400m	1200m	(0:12.45)				
10	18	GRAPE EXPECTATIONS	1	63.9	0:11.46	0:12.11 [12]	8.3L		0:35.23	+1
		Dan McGillivray		400m	400m	(0:12.11)				

Scratched: Private Showtime (#17), Smart Bint (#16), Dukedom (#10), Begorra (#21), Flying Astern (#4), Del Tito (#2), Murmurs (#11), Wirewalker (#20)

Report Created: Fri 17 January 2025 16:14 GMT+1 (Note: Timing is based on position data)

[] Ranking at each section and finish

No data available at this section -0-----

NA No data available SCN Saddle cloth number DNF Did not finish

DNT

Did not track



Page 3/17



Race 6: WILD HORSE TURF Maiden Handicap - 1400m

17 January 2025 - 15:47



Track Rating: Good 4, Weather: Fine, Rail Position: +9m Entire

Section Field						200m 0:12.07 (0:12.07)			Last 600m 0:35.33	
Rank	TAB	Horse/Jockey	Barrier	Top Speed [km/h]	Fastest Section		Margin			Distance Travelled [m]
11	15	O'EXPLOSIVE	5	64.0	0:11.54	0:12.63 [11]	10.6L		0:35.86	+6
		Todd Banks		400m	400m	(0:12.63)				
12	5	BEFORE THE THUNDER	13	65.6	0:11.39	0:13.22 [8]	12.1L		0:37.25	+8
		Micheal Hellyer		1200m	1200m	(0:13.22)				
13	12	PUJITA	9	63.1	0:11.73	0:13.14 [13]	15.9L		0:36.62	+5
		Cody Collis		600m	400m	(0:13.14)				

Scratched: Private Showtime (#17), Smart Bint (#16), Dukedom (#10), Begorra (#21), Flying Astern (#4), Del Tito (#2), Murmurs (#11), Wirewalker (#20)

Report Created: Fri 17 January 2025 16:14 GMT+1 (Note: Timing is based on position data)

[] Ranking at each section and finish

-:--.- No data available at this section

NA No data available

SCN Saddle cloth number DNF Did not finish

DNT Did not track



Page 4/17

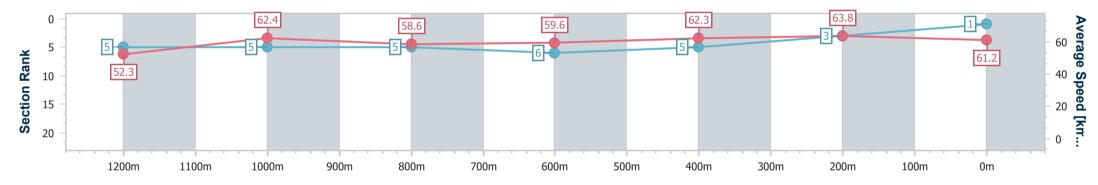
Horse/Jockey Name	Kilna
Final Rank	1
Fastest Section Time (Section)	0:11.29 (400m)
Top Speed [km/h] (Section)	64.5 (400m)
Race State	Finished

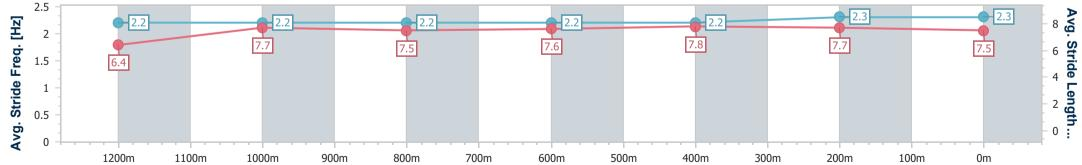
Race 6: WILD HORSE TURF Maiden Handicap - 1400m



17 January 2025 - 15:47 Track Rating: Good 4, Weather: Fine, Rail Position: +9m Entire

Section	Overall	1200m	1000m	800m	600m	400m	200m		
Section Times	1:24.39 [1] (0:13.76)	1:10.63 [5] (0:11.54)	0:59.09 [5] (0:12.28)	0:46.81 [5] (0:12.10)	0:34.71 [6] (0:11.68)	0:23.03 [5] (0:11.29)	0:11.74 [3] (0:11.74)		
Average Speed [km/h]	52.3	62.4	58.6	59.6	62.3	63.8	61.2		
Top Speed [km/h]	64.3	64.5	60.1	60.6	63.0	64.5	62.9		
Avg. Dist. to Rail [m]	5.6	1.0	0.4	0.6	1.4	6.6	7.9		
Avg. Stride Freq. [Hz]	2.2	2.2	2.2	2.2	2.2	2.3	2.3		
Avg. Stride Length [m]	6.4	7.7	7.5	7.6	7.8	7.7	7.5		





Report Created: Fri 17 January 2025 16:14 GMT+10

[] Ranking at each section and finish

-:--- No data available at this section

NA No data available



Page 5/17

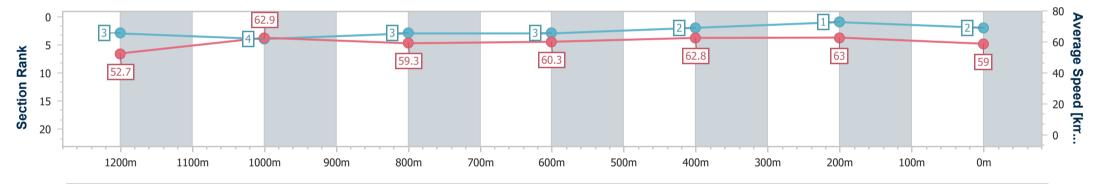
Horse/Jockey Name	Gagnante Enchere
Final Rank	2
Fastest Section Time (Section)	0:11.39 (400m)
Top Speed [km/h] (Section)	66.4 (Overall)
Race State	Finished

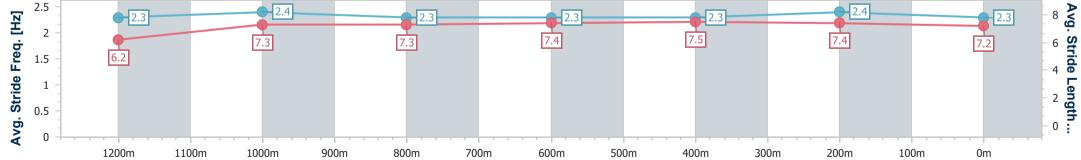
Race 6: WILD HORSE TURF Maiden Handicap - 1400m



17 January 2025 - 15:47 Track Rating: Good 4, Weather: Fine, Rail Position: +9m Entire

Section	Overall	1200m	1000m	800m	600m	400m	200m			
Section Times	1:24.53 [2] (0:13.61)	1:10.92 [3] (0:11.47)	0:59.45 [4] (0:12.13)	0:47.32 [3] (0:12.04)	0:35.28 [3] (0:11.68)	0:23.60 [2] (0:11.39)	0:12.21 [1] (0:12.21)			
Average Speed [km/h]	52.7	62.9	59.3	60.3	62.8	63.0	59.0			
Top Speed [km/h]	66.4	66.1	60.1	61.0	63.8	64.6	61.8			
Avg. Dist. to Rail [m]	0.8	1.2	1.0	1.4	3.2	4.4	3.7			
Avg. Stride Freq. [Hz]	2.3	2.4	2.3	2.3	2.3	2.4	2.3			
Avg. Stride Length [m]	6.2	7.3	7.3	7.4	7.5	7.4	7.2			





Report Created: Fri 17 January 2025 16:14 GMT+10

[] Ranking at each section and finish

-:--- No data available at this section

NA No data available



Page 6/17

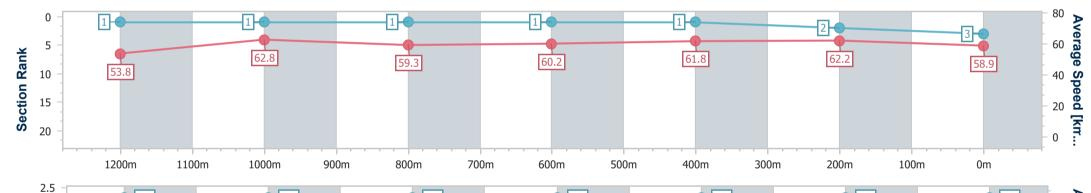
Horse/Jockey Name	My Mischka
Final Rank	3
Fastest Section Time (Section)	0:11.43 (1200m)
Top Speed [km/h] (Section)	66.8 (Overall)
Race State	Finished

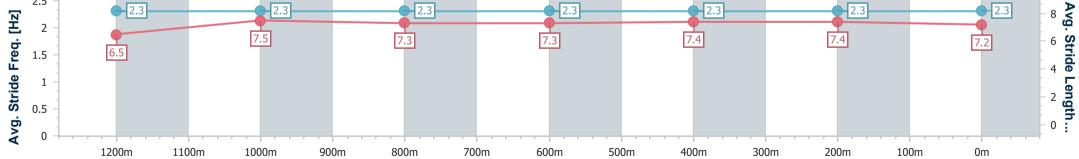
Race 6: WILD HORSE TURF Maiden Handicap - 1400m



17 January 2025 - 15:47 Track Rating: Good 4, Weather: Fine, Rail Position: +9m Entire

Section	Overall	1200m	1000m	800m	600m	400m	200m		
Section Times	1:24.63 [3] (0:13.41)	1:11.22 [1] (0:11.43)	0:59.79 [1] (0:12.13)	0:47.66 [1] (0:12.09)	0:35.57 [1] (0:11.79)	0:23.78 [1] (0:11.53)	0:12.25 [2] (0:12.25)		
Average Speed [km/h]	53.8	62.8	59.3	60.2	61.8	62.2	58.9		
Top Speed [km/h]	66.8	66.3	60.9	60.9	63.1	63.8	61.0		
Avg. Dist. to Rail [m]	3.2	0.3	0.3	1.4	1.9	2.3	2.1		
Avg. Stride Freq. [Hz]	2.3	2.3	2.3	2.3	2.3	2.3	2.3		
Avg. Stride Length [m]	6.5	7.5	7.3	7.3	7.4	7.4	7.2		





Report Created: Fri 17 January 2025 16:14 GMT+10

[] Ranking at each section and finish

-:--- No data available at this section

NA No data available



Page 7/17

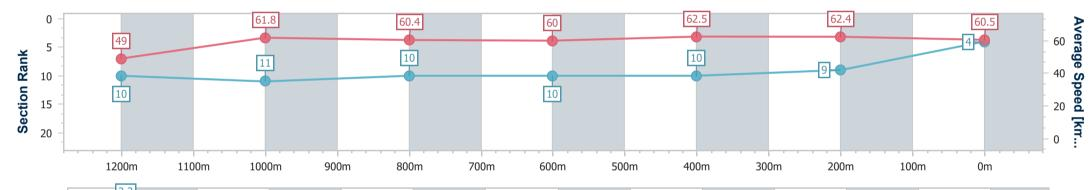
Horse/Jockey Name	Chillaxing
Final Rank	4
Fastest Section Time (Section)	0:11.54 (400m)
Top Speed [km/h] (Section)	63.6 (600m)
Race State	Finished

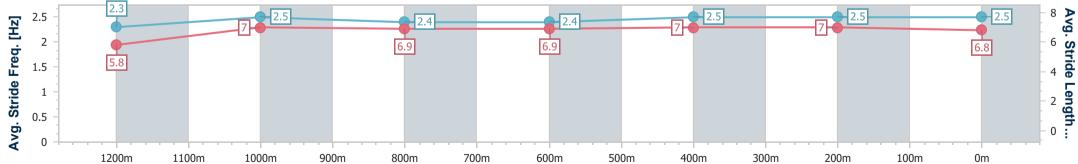
Race 6: WILD HORSE TURF Maiden Handicap - 1400m



17 January 2025 - 15:47 Track Rating: Good 4, Weather: Fine, Rail Position: +9m Entire

Section	Overall	1200m	1000m	800m	600m	400m	200m			
Section Times	1:25.42 [4] (0:14.71)	1:10.71 [10] (0:11.63)	0:59.08 [11] (0:11.94)	0:47.14 [10] (0:12.07)	0:35.07 [10] (0:11.65)	0:23.42 [10] (0:11.54)	0:11.88 [9] (0:11.88)			
Average Speed [km/h]	49.0	61.8	60.4	60.0	62.5	62.4	60.5			
Top Speed [km/h]	61.9	62.4	61.3	62.3	63.6	62.9	62.6			
Avg. Dist. to Rail [m]	1.7	1.2	0.4	1.1	1.7	2.7	2.9			
Avg. Stride Freq. [Hz]	2.3	2.5	2.4	2.4	2.5	2.5	2.5			
Avg. Stride Length [m]	5.8	7.0	6.9	6.9	7.0	7.0	6.8			





Report Created: Fri 17 January 2025 16:14 GMT+10

[] Ranking at each section and finish

-:--- No data available at this section

NA No data available



Page 8/17

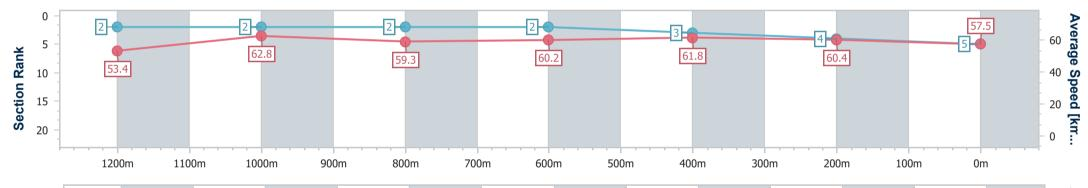
Horse/Jockey Name	Malotru
Final Rank	5
Fastest Section Time (Section)	0:11.49 (1200m)
Top Speed [km/h] (Section)	65.3 (1200m)
Race State	Finished

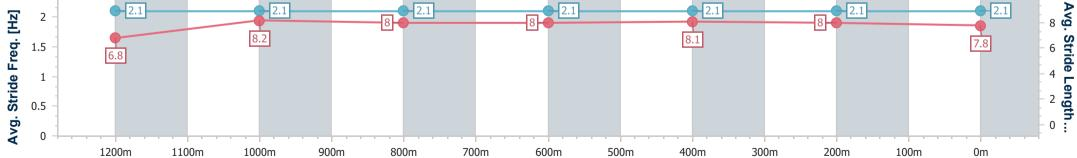
Race 6: WILD HORSE TURF Maiden Handicap - 1400m



17 January 2025 - 15:47 Track Rating: Good 4, Weather: Fine, Rail Position: +9m Entire

Section	Overall	1200m	1000m	800m	600m	400m	200m			
Section Times	1:25.49 [5] (0:13.47)	1:12.02 [2] (0:11.49)	1:00.53 [2] (0:12.16)	0:48.37 [2] (0:12.11)	0:36.26 [2] (0:11.83)	0:24.43 [3] (0:11.89)	0:12.54 [4] (0:12.54)			
Average Speed [km/h]	53.4	62.8	59.3	60.2	61.8	60.4	57.5			
Top Speed [km/h]	65.3	65.3	60.4	61.6	62.3	61.9	59.3			
Avg. Dist. to Rail [m]	7.2	1.9	1.2	1.9	2.4	4.3	4.7			
Avg. Stride Freq. [Hz]	2.1	2.1	2.1	2.1	2.1	2.1	2.1			
Avg. Stride Length [m]	6.8	8.2	8.0	8.0	8.1	8.0	7.8			





Report Created: Fri 17 January 2025 16:14 GMT+10

[] Ranking at each section and finish

-:--- No data available at this section

NA No data available



Page 9/17

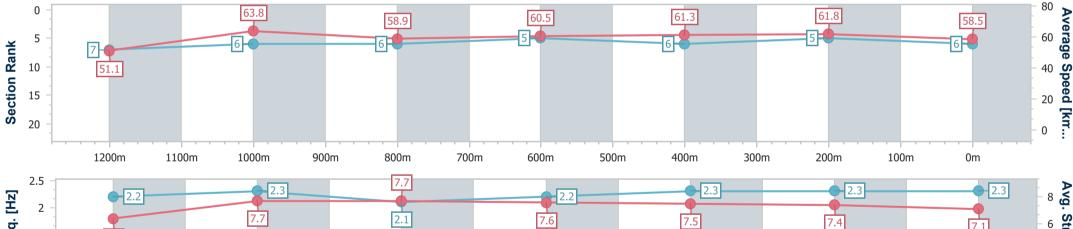
Horse/Jockey Name	Seabee
Final Rank	6
Fastest Section Time (Section)	0:11.30 (1200m)
Top Speed [km/h] (Section)	66.4 (1200m)
Race State	Finished

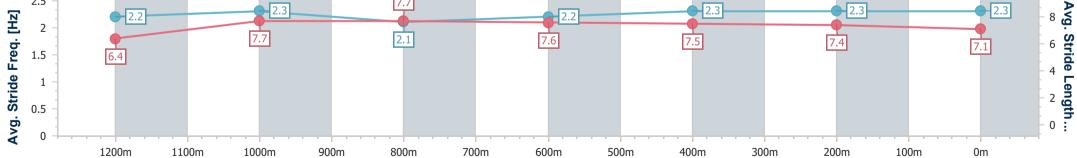
Race 6: WILD HORSE TURF Maiden Handicap - 1400m



17 January 2025 - 15:47 Track Rating: Good 4, Weather: Fine, Rail Position: +9m Entire

Section	Overall	1200m	1000m	800m	600m	400m	200m			
Section Times	1:25.51 [6] (0:14.10)	1:11.41 [7] (0:11.30)	1:00.11 [6] (0:12.24)	0:47.87 [6] (0:12.00)	0:35.87 [5] (0:11.90)	0:23.97 [6] (0:11.65)	0:12.32 [5] (0:12.32)			
Average Speed [km/h]	51.1	63.8	58.9	60.5	61.3	61.8	58.5			
Top Speed [km/h]	66.2	66.4	59.7	61.7	62.1	62.8	60.6			
Avg. Dist. to Rail [m]	5.8	0.5	0.5	1.4	2.4	2.6	3.6			
Avg. Stride Freq. [Hz]	2.2	2.3	2.1	2.2	2.3	2.3	2.3			
Avg. Stride Length [m]	6.4	7.7	7.7	7.6	7.5	7.4	7.1			





Report Created: Fri 17 January 2025 16:14 GMT+10

[] Ranking at each section and finish

-:--- No data available at this section

NA No data available



Page 10/17

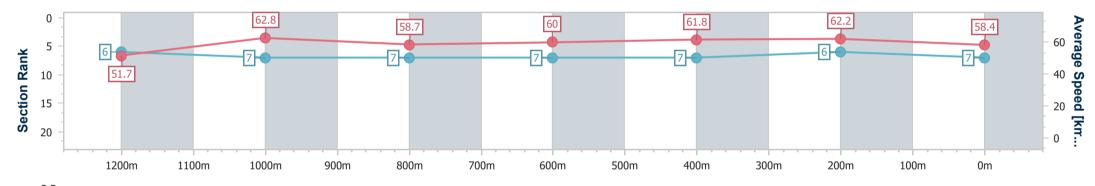
Horse/Jockey Name	Borogoru
Final Rank	7
Fastest Section Time (Section)	0:11.46 (1200m)
Top Speed [km/h] (Section)	65.3 (1200m)
Race State	Finished

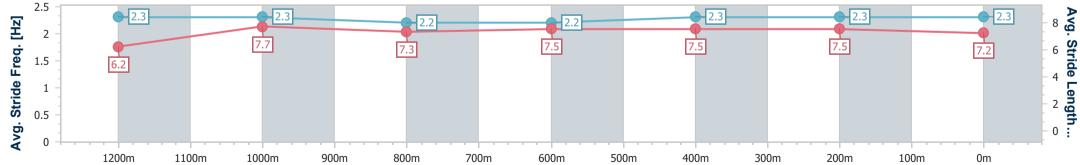
Race 6: WILD HORSE TURF Maiden Handicap - 1400m



17 January 2025 - 15:47 Track Rating: Good 4, Weather: Fine, Rail Position: +9m Entire

Section	Overall	1200m	1000m	800m	600m	400m	200m			
Section Times	1:25.51 [7] (0:13.99)	1:11.52 [6] (0:11.46)	1:00.06 [7] (0:12.27)	0:47.79 [7] (0:12.08)	0:35.71 [7] (0:11.81)	0:23.90 [7] (0:11.59)	0:12.31 [6] (0:12.31)			
Average Speed [km/h]	51.7	62.8	58.7	60.0	61.8	62.2	58.4			
Top Speed [km/h]	65.2	65.3	59.8	61.3	64.0	65.0	59.5			
Avg. Dist. to Rail [m]	4.2	1.2	0.9	1.0	2.2	5.8	7.1			
Avg. Stride Freq. [Hz]	2.3	2.3	2.2	2.2	2.3	2.3	2.3			
Avg. Stride Length [m]	6.2	7.7	7.3	7.5	7.5	7.5	7.2			





Report Created: Fri 17 January 2025 16:14 GMT+10

[] Ranking at each section and finish

-:--- No data available at this section

NA No data available



Page 11/17

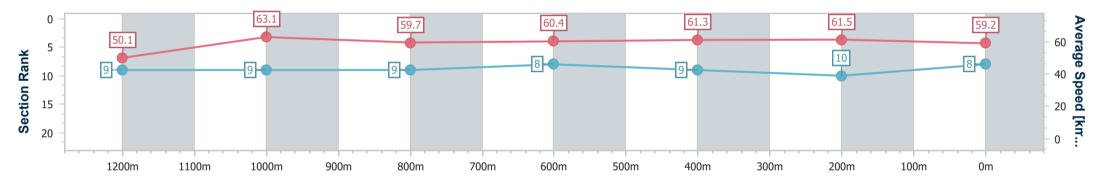
Horse/Jockey Name	Brand New Moon
Final Rank	8
Fastest Section Time (Section)	0:11.41 (1200m)
Top Speed [km/h] (Section)	64.5 (Overall)
Race State	Finished

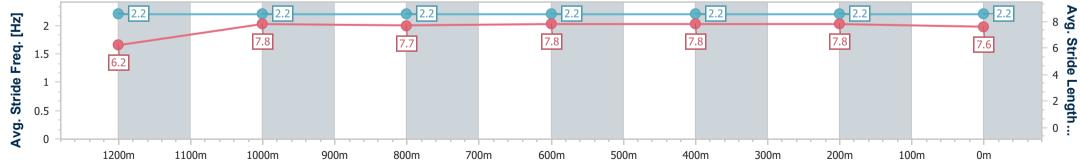
Race 6: WILD HORSE TURF Maiden Handicap - 1400m



17 January 2025 - 15:47 Track Rating: Good 4, Weather: Fine, Rail Position: +9m Entire

Section	Overall	1200m	1000m	800m	600m	400m	200m			
Section Times	1:25.74 [8] (0:14.45)	1:11.29 [9] (0:11.41)	0:59.88 [9] (0:12.09)	0:47.79 [9] (0:11.99)	0:35.80 [8] (0:11.90)	0:23.90 [9] (0:11.71)	0:12.19 [10] (0:12.19)			
Average Speed [km/h]	50.1	63.1	59.7	60.4	61.3	61.5	59.2			
Top Speed [km/h]	64.5	64.4	61.7	61.9	62.1	62.3	60.9			
Avg. Dist. to Rail [m]	7.8	1.1	0.6	1.6	2.2	2.9	4.3			
Avg. Stride Freq. [Hz]	2.2	2.2	2.2	2.2	2.2	2.2	2.2			
Avg. Stride Length [m]	6.2	7.8	7.7	7.8	7.8	7.8	7.6			





Report Created: Fri 17 January 2025 16:14 GMT+10

[] Ranking at each section and finish

-:--- No data available at this section

NA No data available



Page 12/17

Horse/Jockey Name	Still Unwanted
Final Rank	9
Fastest Section Time (Section)	0:11.52 (1200m)
Top Speed [km/h] (Section)	64.2 (400m)
Race State	Finished

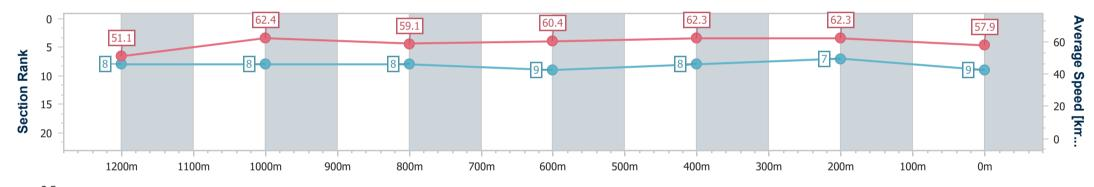
Sunshine Coast QLD Professional

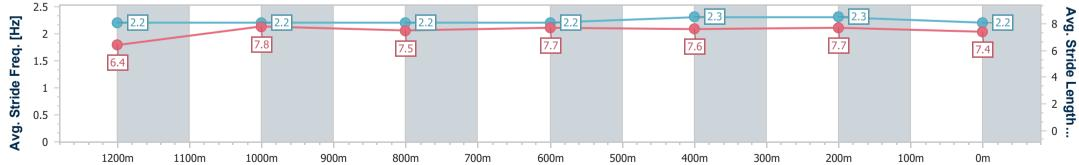
Race 6: WILD HORSE TURF Maiden Handicap - 1400m



17 January 2025 - 15:47 Track Rating: Good 4, Weather: Fine, Rail Position: +9m Entire

Section	Overall	1200m	1000m	800m	600m	400m	200m
Section Times	1:25.79 [9] (0:14.12)	1:11.67 [8] (0:11.52)	1:00.15 [8] (0:12.21)	0:47.94 [8] (0:12.10)	0:35.84 [9] (0:11.81)	0:24.03 [8] (0:11.58)	0:12.45 [7] (0:12.45)
Average Speed [km/h]	51.1	62.4	59.1	60.4	62.3	62.3	57.9
Top Speed [km/h]	63.4	64.1	60.3	62.4	63.4	64.2	59.9
Avg. Dist. to Rail [m]	7.2	1.1	1.0	2.4	4.0	6.6	6.0
Avg. Stride Freq. [Hz]	2.2	2.2	2.2	2.2	2.3	2.3	2.2
Avg. Stride Length [m]	6.4	7.8	7.5	7.7	7.6	7.7	7.4





Report Created: Fri 17 January 2025 16:14 GMT+10

Ranking at each section and finish []

No data available at this section -0----

No data available NA



Page 13/17

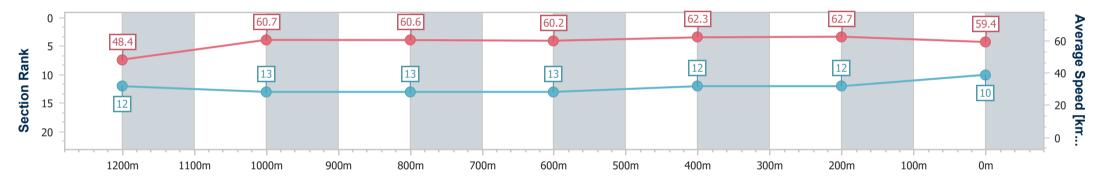
Horse/Jockey Name	Grape Expectations	
Final Rank	10	0
Fastest Section Time (Section)	0:11.46 (400m)	
Top Speed [km/h] (Section)	63.9 (400m)	QUEENSLAND
Race State	Finished	

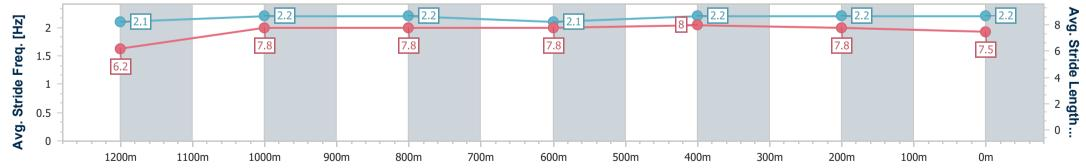
Race 6: WILD HORSE TURF Maiden Handicap - 1400m



17 January 2025 - 15:47 Track Rating: Good 4, Weather: Fine, Rail Position: +9m Entire

Section	Overall	1200m	1000m	800m	600m	400m	200m			
Section Times	1:25.90 [10] (0:14.87)	1:11.03 [12] (0:11.86)	0:59.17 [13] (0:11.90)	0:47.27 [13] (0:12.04)	0:35.23 [13] (0:11.66)	0:23.57 [12] (0:11.46)	0:12.11 [12] (0:12.11)			
Average Speed [km/h]	48.4	60.7	60.6	60.2	62.3	62.7	59.4			
Top Speed [km/h]	62.1	61.9	62.0	62.3	63.1	63.9	60.7			
Avg. Dist. to Rail [m]	0.6	0.2	0.2	0.8	1.6	1.3	2.2			
Avg. Stride Freq. [Hz]	2.1	2.2	2.2	2.1	2.2	2.2	2.2			
Avg. Stride Length [m]	6.2	7.8	7.8	7.8	8.0	7.8	7.5			





Report Created: Fri 17 January 2025 16:14 GMT+10

[] Ranking at each section and finish

-:--- No data available at this section

NA No data available



Page 14/17

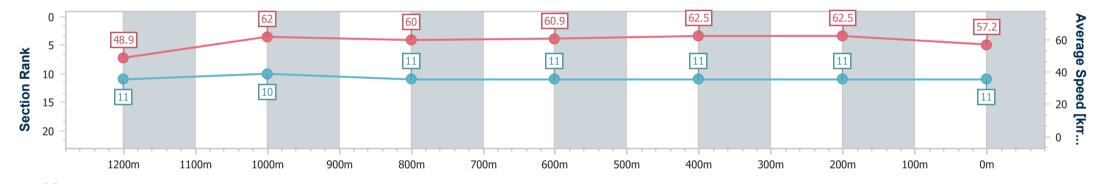
Horse/Jockey Name	O'explosive
Final Rank	11
Fastest Section Time (Section)	0:11.54 (400m)
Top Speed [km/h] (Section)	64.0 (400m)
Race State	Finished

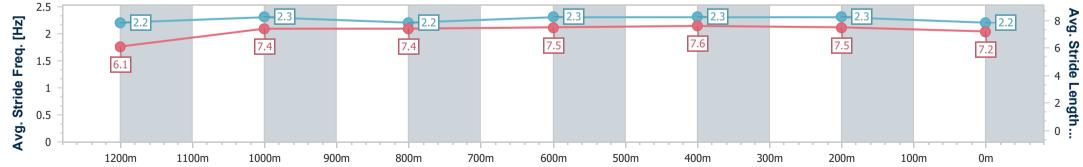
Race 6: WILD HORSE TURF Maiden Handicap - 1400m



17 January 2025 - 15:47 Track Rating: Good 4, Weather: Fine, Rail Position: +9m Entire

Section	Overall	1200m	1000m	800m	600m	400m	200m			
Section Times	1:26.30 [11] (0:14.76)	1:11.54 [11] (0:11.58)	0:59.96 [10] (0:12.08)	0:47.88 [11] (0:12.02)	0:35.86 [11] (0:11.69)	0:24.17 [11] (0:11.54)	0:12.63 [11] (0:12.63)			
Average Speed [km/h]	48.9	62.0	60.0	60.9	62.5	62.5	57.2			
Top Speed [km/h]	62.5	63.2	61.2	62.9	63.7	64.0	60.1			
Avg. Dist. to Rail [m]	3.9	1.9	2.2	2.6	3.2	5.3	5.6			
Avg. Stride Freq. [Hz]	2.2	2.3	2.2	2.3	2.3	2.3	2.2			
Avg. Stride Length [m]	6.1	7.4	7.4	7.5	7.6	7.5	7.2			





Report Created: Fri 17 January 2025 16:14 GMT+10

[] Ranking at each section and finish

-:--- No data available at this section

NA No data available



Page 15/17

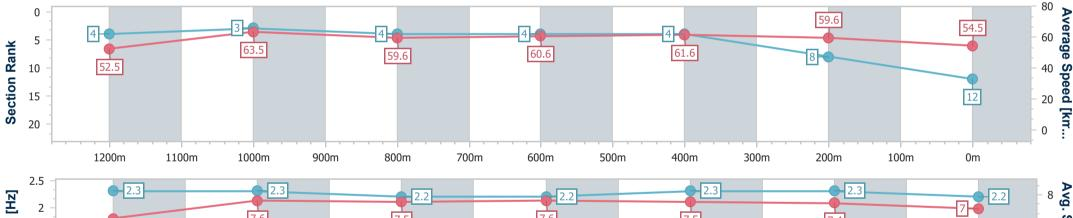
		Horse/Jockey Name	Before The Thunder
		Final Rank	12
		Fastest Section Time (Section)	0:11.39 (1200m)
- 1		Top Speed [km/h] (Section)	65.6 (1200m)
		Race State	Finished

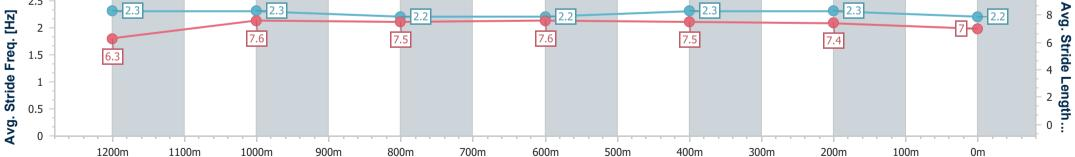
Race 6: WILD HORSE TURF Maiden Handicap - 1400m



17 January 2025 - 15:47 Track Rating: Good 4, Weather: Fine, Rail Position: +9m Entire

Section	Overall	1200m	1000m	800m	600m	400m	200m			
Section Times	1:26.58 [12] (0:13.69)	1:12.89 [4] (0:11.39)	1:01.50 [3] (0:12.13)	0:49.37 [4] (0:12.12)	0:37.25 [4] (0:11.96)	0:25.29 [4] (0:12.07)	0:13.22 [8] (0:13.22)			
Average Speed [km/h]	52.5	63.5	59.6	60.6	61.6	59.6	54.5			
Top Speed [km/h]	65.1	65.6	60.8	61.7	62.2	61.5	57.3			
Avg. Dist. to Rail [m]	9.6	2.7	2.0	3.1	4.1	7.3	7.2			
Avg. Stride Freq. [Hz]	2.3	2.3	2.2	2.2	2.3	2.3	2.2			
Avg. Stride Length [m]	6.3	7.6	7.5	7.6	7.5	7.4	7.0			





Report Created: Fri 17 January 2025 16:14 GMT+10

[] Ranking at each section and finish

-:--- No data available at this section

NA No data available



Page 16/17

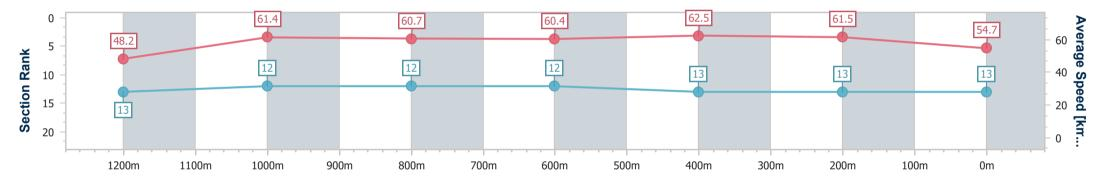
Horse/Jockey Name	Pujita
Final Rank	13
Fastest Section Time (Section)	0:11.73 (400m)
Top Speed [km/h] (Section)	63.1 (600m)
Race State	Finished

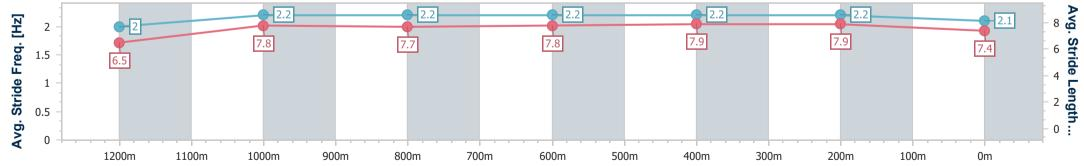
Race 6: WILD HORSE TURF Maiden Handicap - 1400m



17 January 2025 - 15:47 Track Rating: Good 4, Weather: Fine, Rail Position: +9m Entire

Section	Overall	1200m	1000m	800m	600m	400m	200m			
Section Times	1:27.25 [13] (0:14.90)	1:12.35 [13] (0:11.75)	1:00.60 [12] (0:11.93)	0:48.67 [12] (0:12.05)	0:36.62 [12] (0:11.75)	0:24.87 [13] (0:11.73)	0:13.14 [13] (0:13.14)			
Average Speed [km/h]	48.2	61.4	60.7	60.4	62.5	61.5	54.7			
Top Speed [km/h]	61.2	61.7	61.4	63.1	63.1	62.9	59.9			
Avg. Dist. to Rail [m]	5.1	1.4	1.1	2.1	3.4	4.6	5.1			
Avg. Stride Freq. [Hz]	2.0	2.2	2.2	2.2	2.2	2.2	2.1			
Avg. Stride Length [m]	6.5	7.8	7.7	7.8	7.9	7.9	7.4			





Report Created: Fri 17 January 2025 16:14 GMT+10

[] Ranking at each section and finish

-:--- No data available at this section

NA No data available



Page 17/17