

Eagle Farm QLD Professional

Race 6: LADBROKES RACING CLUB Class 2 Plate - 1200m

18 January 2025 - 15:08



Track Rating: Good 4, Weather: Overcast, Rail Position: +1m Entire

Section Field		S				Overall 1:09.93 (0:13.13)	1000m 0:56.80 (0:11.06)	800m 0:45.74 (0:11.21)	600m 0:34.53 (0:11.27)	400m 0:23.26 (0:11.50)	200m 0:11.76 (0:11.76)		Last 600m 0:34.53	
Rank	TA	B Horse/Jockey	Barrier	Top Speed [km/h]	Fastest Section							Margin		Distance Travelled [m]
1	1	ABOUT TO EXPLODE	7	67.5	0:10.87	1:09.93 [1]	0:56.17 [7]	0:44.99 [8]	0:33.76 [9]	0:22.54 [9]	0:11.67 [3]	1:09.93	0:33.76	
		Angela Jones		400m	400m	(0:13.76)	(0:11.18)	(0:11.23)	(0:11.22)	(0:10.87)	(0:11.67)			
2	16	RED DEFCON	4	67.6	0:11.01	1:10.06 [2]	0:56.27 [8]	0:45.26 [7]	0:34.05 [7]	0:22.86 [5]	0:11.78 [4]	0.81L	0:34.05	-4
		Madeleine Wishart		1000m	1000m	(0:13.79)	(0:11.01)	(0:11.21)	(0:11.19)	(0:11.08)	(0:11.78)			
3	4	FUKUBANA	11	67.4	0:10.90	1:10.19 [3]	0:55.95 [10]	0:45.05 [11]	0:33.95 [10]	0:22.78 [10]	0:11.64 [8]	1.58L	0:33.95	-7
		Andrew Mallyon		1000m	1000m	(0:14.24)	(0:10.90)	(0:11.10)	(0:11.17)	(0:11.14)	(0:11.64)			
4	5	IMPENDOR	5	67.8	0:11.07	1:10.27 [4]	0:56.69 [5]	0:45.62 [6]	0:34.34 [6]	0:23.06 [6]	0:11.85 [7]	2.05L	0:34.34	-1
		Martin Harley		1000m	1000m	(0:13.58)	(0:11.07)	(0:11.28)	(0:11.28)	(0:11.21)	(0:11.85)			
5	22	SUSPECT	6	67.9	0:10.89	1:10.48 [5]	0:57.08 [2]	0:46.19 [2]	0:34.98 [2]	0:23.81 [1]	0:12.28 [2]	3.24L	0:34.98	-9
		Justin Huxtable		1000m	1000m	(0:13.40)	(0:10.89)	(0:11.21)	(0:11.17)	(0:11.53)	(0:12.28)			
6	24	BURNETT	2	67.2	0:11.06	1:10.62 [6]	0:57.07 [3]	0:46.01 [5]	0:34.86 [4]	0:23.58 [3]	0:12.26 [5]	4.08L	0:34.86	-4
		Emily Lang		1000m	1000m	(0:13.55)	(0:11.06)	(0:11.15)	(0:11.28)	(0:11.32)	(0:12.26)			
7	13	SALT LAKE BETTY	3	67.5	0:11.06	1:10.70 [7]	0:57.57 [1]	0:46.51 [1]	0:35.30 [1]	0:23.97 [2]	0:12.53 [1]	4.53L	0:35.30	-8
		Samantha Collett		1000m	1000m	(0:13.13)	(0:11.06)	(0:11.21)	(0:11.33)	(0:11.44)	(0:12.53)			
8	8	RED MILE	1	67.0	0:10.92	1:10.84 [8]	0:57.25 [6]	0:46.33 [4]	0:35.15 [3]	0:23.77 [4]	0:12.44 [6]	5.39L	0:35.15	-9
		Michael Rodd		Overall	1000m	(0:13.59)	(0:10.92)	(0:11.18)	(0:11.38)	(0:11.33)	(0:12.44)			
9	21	ZARAFA	12	67.9	0:10.93	1:10.93 [9]	0:56.46 [12]	0:45.53 [12]	0:34.52 [11]	0:23.20 [12]	0:12.01 [12]	5.88L	0:34.52	-6
		Ron Stewart		1000m	1000m	(0:14.47)	(0:10.93)	(0:11.01)	(0:11.32)	(0:11.19)	(0:12.01)			
10	18	POUTCHEK	10	69.1	0:10.84	1:10.93 [10]	0:56.66 [11]	0:45.82 [9]	0:34.92 [8]	0:23.68 [8]	0:12.37 [9]	5.92L	0:34.92	-11
		Nikita Beriman		1000m	1000m	(0:14.27)	(0:10.84)	(0:10.90)	(0:11.24)	(0:11.31)	(0:12.37)			

Scratched: Singular (#10), No Name Frank (#6), Jungle Law (#17), Action King (#2), Grand Crusader (#23), Boom Shot (#3), Rimbaud (#9), Pro Forma (#14), Pickabae (#15), Streak Of Winning (#11), Express P

Report Created: Sat 18 January 2025 15:35 GMT+1 (Note: Timing is based on position data)

- [] Ranking at each section and finish
- -:--- No data available at this section
- NA No data available

- SCN Saddle cloth number DNF Did not finish
- **DNT** Did not track





Eagle Farm QLD Professional

Race 6: LADBROKES RACING CLUB Class 2 Plate - 1200m

18 January 2025 - 15:08



Track Rating: Good 4, Weather: Overcast, Rail Position: +1m Entire

Section Field		3				Overall 1:09.93 (0:13.13)	1000m 0:56.80 (0:11.06)	800m 0:45.74 (0:11.21)	600m 0:34.53 (0:11.27)	400m 0:23.26 (0:11.50)	200m 0:11.76 (0:11.76)		Last 600m 0:34.53	
Rank	TAE	B Horse/Jockey	Barrier	Top Speed [km/h]	Fastest Section							Margin		Distance Travelled [m]
11	12	RIVER RIBBLE	8	67.8	0:11.10	1:11.06 [11]	0:57.18 [9]	0:45.94 [10]	0:34.62 [12]	0:23.52 [11]	0:12.33 [10]	6.68L	0:34.62	-5
		Jake Bayliss		Overall	600m	(0:13.88)	(0:11.24)	(0:11.32)	(0:11.10)	(0:11.19)	(0:12.33)			
12	7	RAVENCLAW	9	68.6	0:10.92	1:12.19 [12]	0:58.61 [4]	0:47.69 [3]	0:36.42 [5]	0:24.96 [7]	0:13.43 [11]	13.32L	0:36.42	+5
		James Orman		1000m	1000m	(0:13.58)	(0:10.92)	(0:11.27)	(0:11.46)	(0:11.53)	(0:13.43)			

Scratched: Singular (#10), No Name Frank (#6), Jungle Law (#17), Action King (#2), Grand Crusader (#23), Boom Shot (#3), Rimbaud (#9), Pro Forma (#14), Pickabae (#15), Streak Of Winning (#11), Express P

Report Created: Sat 18 January 2025 15:35 GMT+1 (Note: Timing is based on position data)

- [] Ranking at each section and finish
- -:--- No data available at this section

NA No data available

SCN Saddle cloth number DNF Did not finish

DNT Did not track



Page 2/14

Horse/Jockey Name	About To Explode
Final Rank	1
Fastest Section Time (Section)	0:10.87 (400m)
Top Speed [km/h] (Section)	67.5 (400m)
Race State	Finished



data processed by

Race 6: LADBROKES RACING CLUB Class 2 Plate - 1200m 18 January 2025 - 15:08



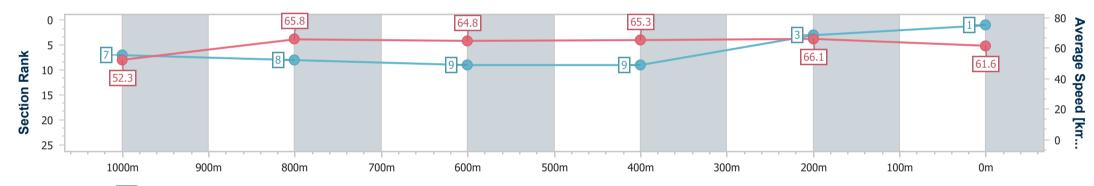
Page 3/14

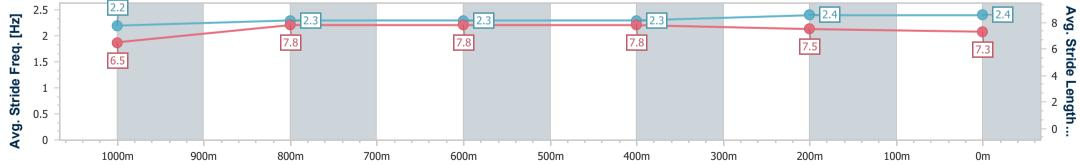
TRIPLESDATA

Track Rating: Good 4, Weather: Overcast, Rail Position: +1m Entire

Section	Overall	1000m	800m	600m	400m	200m				
Section Times	1:09.93 [1] (0:13.76)	0:56.17 [7] (0:11.18)	0:44.99 [8] (0:11.23)	0:33.76 [9] (0:11.22)	0:22.54 [9] (0:10.87)	0:11.67 [3] (0:11.67)				
Average Speed [km/h]	52.3	65.8	64.8	65.3	66.1	61.6				
Top Speed [km/h]	65.6	66.9	66.0	67.1	67.5	65.1				
Avg. Dist. to Rail [m]	4.3	3.9	2.8	3.4	9.9	10.6				
Avg. Stride Freq. [Hz]	2.2	2.3	2.3	2.3	2.4	2.4				
Avg. Stride Length [m]	6.5	7.8	7.8	7.8	7.5	7.3				

TAB





Report Created: Sat 18 January 2025 15:35 GMT+10

[] Ranking at each section and finish

-:--- No data available at this section

NA No data available

Horse/Jockey Name	Red Defcon
Final Rank	2
Fastest Section Time (Section)	0:11.01 (1000m)
Top Speed [km/h] (Section)	67.6 (1000m)
Race State	Finished

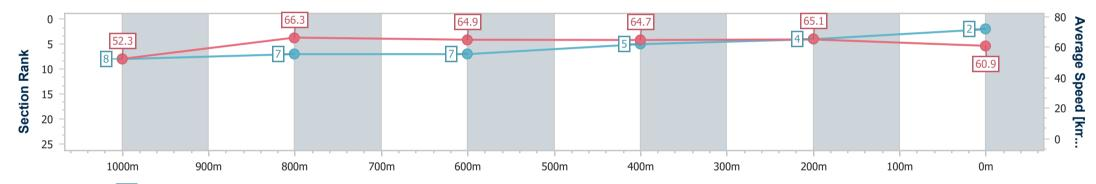


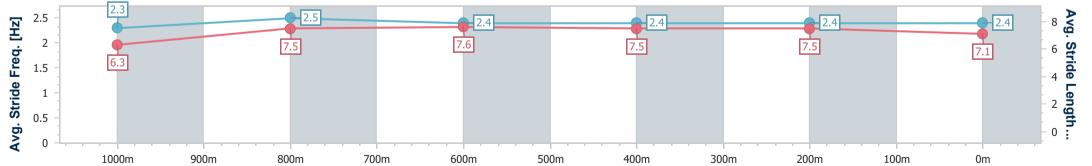


Track Rating: Good 4, Weather: Overcast, Rail Position: +1m Entire

Section	Overall	1000m	800m	600m	400m	200m				
Section Times	1:10.06 [2] (0:13.79)	0:56.27 [8] (0:11.01)	0:45.26 [7] (0:11.21)	0:34.05 [7] (0:11.19)	0:22.86 [5] (0:11.08)	0:11.78 [4] (0:11.78)				
Average Speed [km/h]	52.3	66.3	64.9	64.7	65.1	60.9				
Top Speed [km/h]	66.3	67.6	66.0	66.8	67.0	63.2	,			
Avg. Dist. to Rail [m]	2.3	2.3	2.0	1.7	3.8	4.6				
Avg. Stride Freq. [Hz]	2.3	2.5	2.4	2.4	2.4	2.4				
Avg. Stride Length [m]	6.3	7.5	7.6	7.5	7.5	7.1				

TAB





Report Created: Sat 18 January 2025 15:35 GMT+10

[] Ranking at each section and finish

-:--- No data available at this section

NA No data available



Page 4/14

'	

Fukubana
3
0:10.90 (1000m)
67.4 (1000m)
Finished





Page 5/14

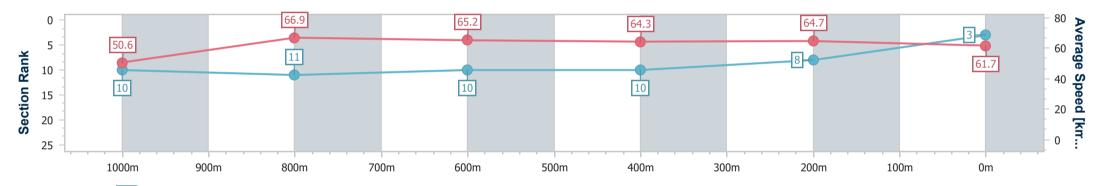
TRIPLESDATA

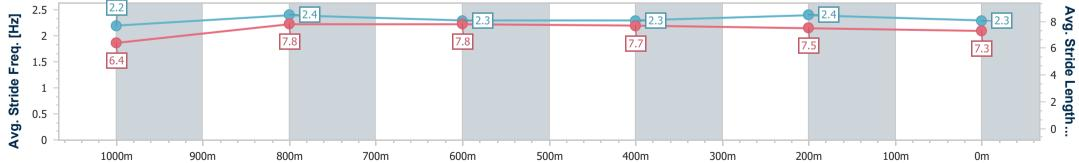
Track Rating: Good 4, Weather: Overcast, Rail Position: +1m Entire

data processed by

Section	Overall	1000m	800m	600m	400m	200m			
Section Times	1:10.19 [3] (0:14.24)	0:55.95 [10] (0:10.90)	0:45.05 [11] (0:11.10)	0:33.95 [10] (0:11.17)	0:22.78 [10] (0:11.14)	0:11.64 [8] (0:11.64)			
Average Speed [km/h]	50.6	66.9	65.2	64.3	64.7	61.7			
Top Speed [km/h]	66.5	67.4	66.9	65.2	65.2	63.5			
Avg. Dist. to Rail [m]	6.8	2.1	0.8	0.2	1.3	2.1			
Avg. Stride Freq. [Hz]	2.2	2.4	2.3	2.3	2.4	2.3			
Avg. Stride Length [m]	6.4	7.8	7.8	7.7	7.5	7.3			

TAB





Report Created: Sat 18 January 2025 15:35 GMT+10

[] Ranking at each section and finish

-:--- No data available at this section

NA No data available

'	

Horse/Jockey Name	Impendor
Final Rank	4
Fastest Section Time (Section)	0:11.07 (1000m)
Top Speed [km/h] (Section)	67.8 (1000m)
Race State	Finished

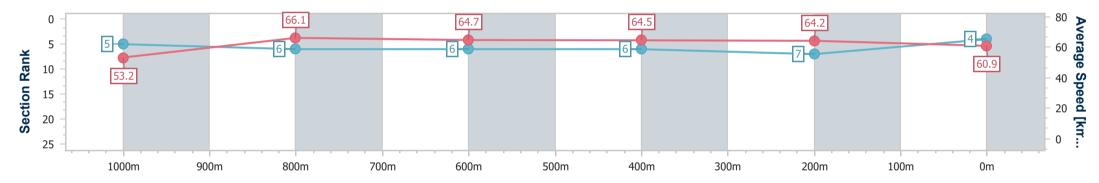


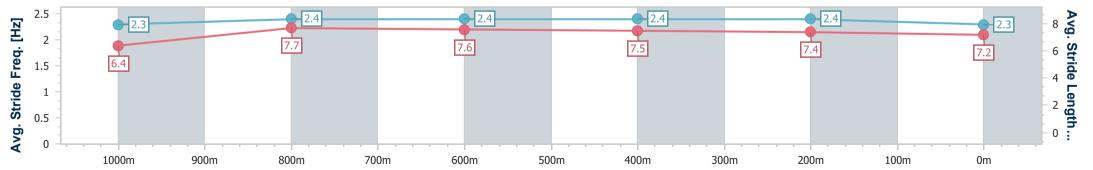


Track Rating: Good 4, Weather: Overcast, Rail Position: +1m Entire

Section	Overall	1000m	800m	600m	400m	200m				
Section Times	1:10.27 [4] (0:13.58)	0:56.69 [5] (0:11.07)	0:45.62 [6] (0:11.28)	0:34.34 [6] (0:11.28)	0:23.06 [6] (0:11.21)	0:11.85 [7] (0:11.85)				
Average Speed [km/h]	53.2	66.1	64.7	64.5	64.2	60.9				
Top Speed [km/h]	67.7	67.8	65.8	66.9	66.9	63.7				
Avg. Dist. to Rail [m]	3.0	3.1	3.0	2.4	7.0	9.4				
Avg. Stride Freq. [Hz]	2.3	2.4	2.4	2.4	2.4	2.3				
Avg. Stride Length [m]	6.4	7.7	7.6	7.5	7.4	7.2				

TAB





Report Created: Sat 18 January 2025 15:35 GMT+10

[] Ranking at each section and finish

-:--- No data available at this section

NA No data available



Page 6/14

Horse/Jockey Name	Suspect
Final Rank	5
Fastest Section Time (Section)	0:10.89 (1000m)
Top Speed [km/h] (Section)	67.9 (1000m)
Race State	Finished





Page 7/14

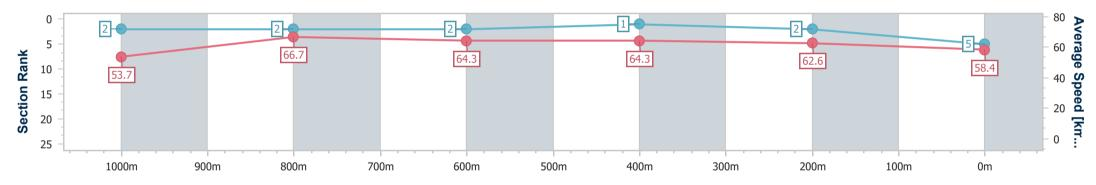
TRIPLESDATA

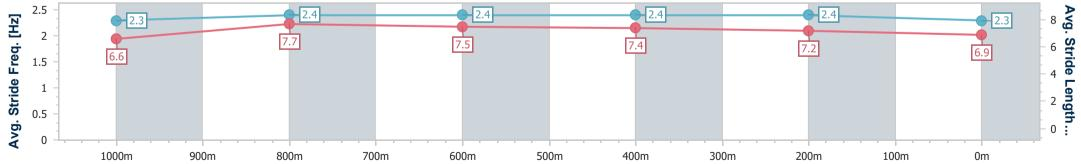
data processed by

Track Rating: Good 4, Weather: Overcast, Rail Position: +1m Entire

Section	Overall	1000m	800m	600m	400m	200m	
Section Times	1:10.48 [5] (0:13.40)	0:57.08 [2] (0:10.89)	0:46.19 [2] (0:11.21)	0:34.98 [2] (0:11.17)	0:23.81 [1] (0:11.53)	0:12.28 [2] (0:12.28)	
Average Speed [km/h]	53.7	66.7	64.3	64.3	62.6	58.4	
Top Speed [km/h]	67.8	67.9	65.8	65.1	65.1	61.4	
Avg. Dist. to Rail [m]	3.0	1.6	0.6	0.6	4.5	5.4	
Avg. Stride Freq. [Hz]	2.3	2.4	2.4	2.4	2.4	2.3	
Avg. Stride Length [m]	6.6	7.7	7.5	7.4	7.2	6.9	

TAB





Report Created: Sat 18 January 2025 15:35 GMT+10

[] Ranking at each section and finish

-:--- No data available at this section

NA No data available

'	

Horse/Jockey Name	Burnett
Final Rank	6
Fastest Section Time (Section)	0:11.06 (1000m)
Top Speed [km/h] (Section)	67.2 (1000m)
Race State	Finished

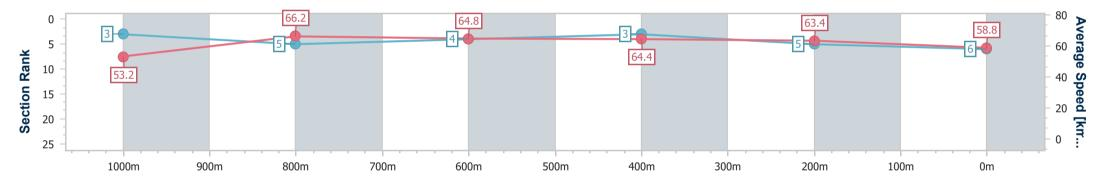


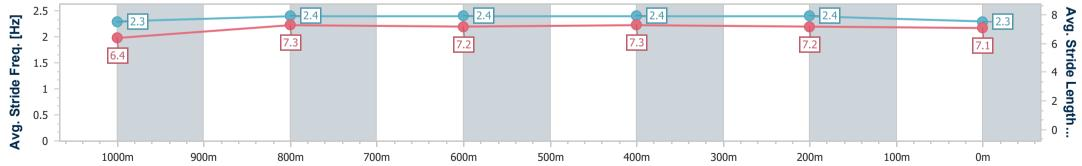


18 January 2025 - 15:08B R I S B A N ETrack Rating: Good 4, Weather: Overcast, Rail Position: +1m EntireR A C I N G C L U B

Section	Overall	1000m	800m	600m	400m	200m				
Section Times	1:10.62 [6] (0:13.55)	0:57.07 [3] (0:11.06)	0:46.01 [5] (0:11.15)	0:34.86 [4] (0:11.28)	0:23.58 [3] (0:11.32)	0:12.26 [5] (0:12.26)				
Average Speed [km/h]	53.2	66.2	64.8	64.4	63.4	58.8				
Top Speed [km/h]	66.2	67.2	66.1	64.9	64.6	62.1				
Avg. Dist. to Rail [m]	3.1	2.7	1.4	1.6	6.5	9.0				
Avg. Stride Freq. [Hz]	2.3	2.4	2.4	2.4	2.4	2.3				
Avg. Stride Length [m]	6.4	7.3	7.2	7.3	7.2	7.1				

TAB





Report Created: Sat 18 January 2025 15:35 GMT+10

[] Ranking at each section and finish

-:--- No data available at this section

NA No data available



Page 8/14

Horse/Jockey Name	Salt Lake Betty
Final Rank	7
Fastest Section Time (Section)	0:11.06 (1000m)
Top Speed [km/h] (Section)	67.5 (1000m)
Race State	Finished

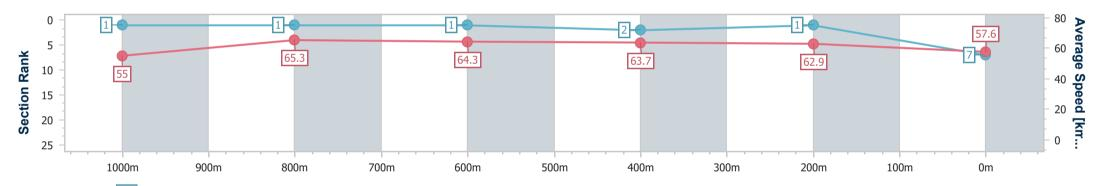


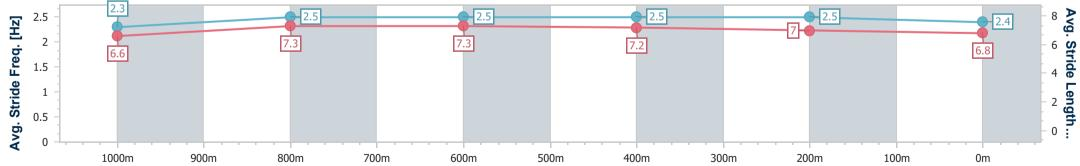


Track Rating: Good 4, Weather: Overcast, Rail Position: +1m Entire

Section	Overall	1000m	800m	600m	400m	200m			
Section Times	1:10.70 [7] (0:13.13)	0:57.57 [1] (0:11.06)	0:46.51 [1] (0:11.21)	0:35.30 [1] (0:11.33)	0:23.97 [2] (0:11.44)	0:12.53 [1] (0:12.53)			
Average Speed [km/h]	55.0	65.3	64.3	63.7	62.9	57.6			
Top Speed [km/h]	66.9	67.5	65.7	64.4	64.7	61.8			
Avg. Dist. to Rail [m]	1.6	0.6	0.4	0.8	3.5	5.1			
Avg. Stride Freq. [Hz]	2.3	2.5	2.5	2.5	2.5	2.4			
Avg. Stride Length [m]	6.6	7.3	7.3	7.2	7.0	6.8			

TAB





Report Created: Sat 18 January 2025 15:35 GMT+10

[] Ranking at each section and finish

-:--- No data available at this section

NA No data available



Page 9/14

Horse/Jockey Name	Red Mile
Final Rank	8
Fastest Section Time (Section)	0:10.92 (1000m)
Top Speed [km/h] (Section)	67.0 (Overall)
Race State	Finished

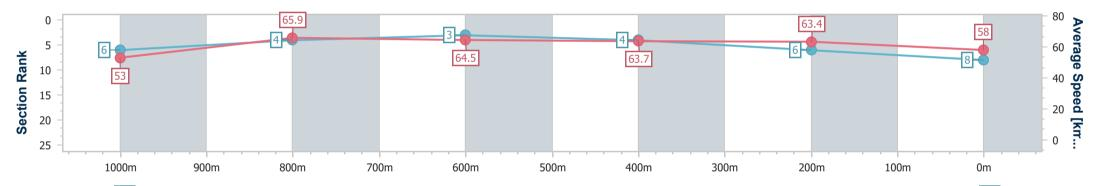


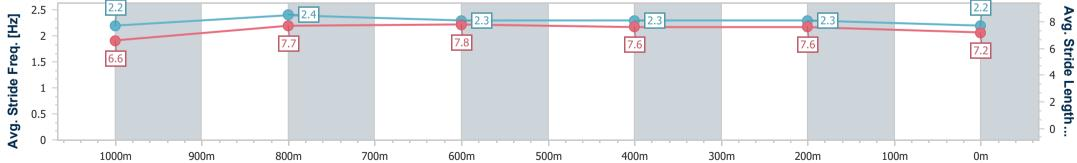


18 January 2025 - 15:08B R I S B A N ETrack Rating: Good 4, Weather: Overcast, Rail Position: +1m EntireR A C I N G C L U B

Section	Overall	1000m	800m	600m	400m	200m
Section Times	1:10.84 [8] (0:13.59)	0:57.25 [6] (0:10.92)	0:46.33 [4] (0:11.18)	0:35.15 [3] (0:11.38)	0:23.77 [4] (0:11.33)	0:12.44 [6] (0:12.44)
Average Speed [km/h]	53.0	65.9	64.5	63.7	63.4	58.0
Top Speed [km/h]	67.0	66.7	65.3	64.7	64.9	61.1
Avg. Dist. to Rail [m]	1.0	0.2	0.5	0.6	2.7	4.2
Avg. Stride Freq. [Hz]	2.2	2.4	2.3	2.3	2.3	2.2
Avg. Stride Length [m]	6.6	7.7	7.8	7.6	7.6	7.2

TAB





Report Created: Sat 18 January 2025 15:35 GMT+10

[] Ranking at each section and finish

-:--- No data available at this section

NA No data available



Page 10/14

Horse/Jockey Name	Zarafa
Final Rank	9
Fastest Section Time (Section)	0:10.93 (1000m)
Top Speed [km/h] (Section)	67.9 (1000m)
Race State	Finished

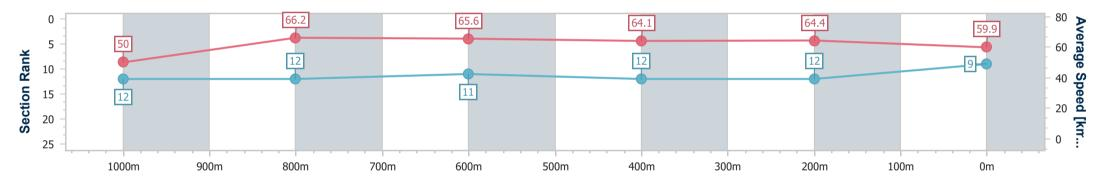


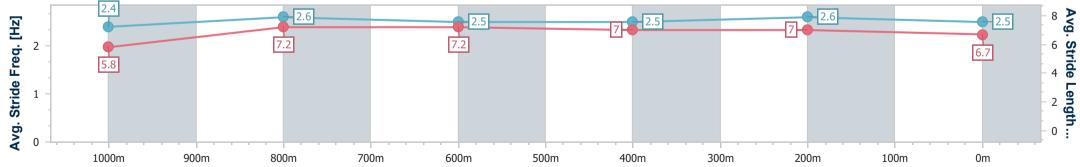


Track Rating: Good 4, Weather: Overcast, Rail Position: +1m Entire

Section	Overall	1000m	800m	600m	400m	200m				
Section Times	1:10.93 [9] (0:14.47)	0:56.46 [12] (0:10.93)	0:45.53 [12] (0:11.01)	0:34.52 [11] (0:11.32)	0:23.20 [12] (0:11.19)	0:12.01 [12] (0:12.01)				
Average Speed [km/h]	50.0	66.2	65.6	64.1	64.4	59.9				
Top Speed [km/h]	65.8	67.9	66.8	66.3	66.3	63.1				
Avg. Dist. to Rail [m]	7.9	1.7	0.6	1.7	4.9	4.0				
Avg. Stride Freq. [Hz]	2.4	2.6	2.5	2.5	2.6	2.5				
Avg. Stride Length [m]	5.8	7.2	7.2	7.0	7.0	6.7				

TAB





Report Created: Sat 18 January 2025 15:35 GMT+10

[] Ranking at each section and finish

-:--- No data available at this section

NA No data available



Page 11/14

Horse/Jockey Name	Poutchek
Final Rank	10
Fastest Section Time (Section)	0:10.84 (1000m)
Top Speed [km/h] (Section)	69.1 (1000m)
Race State	Finished



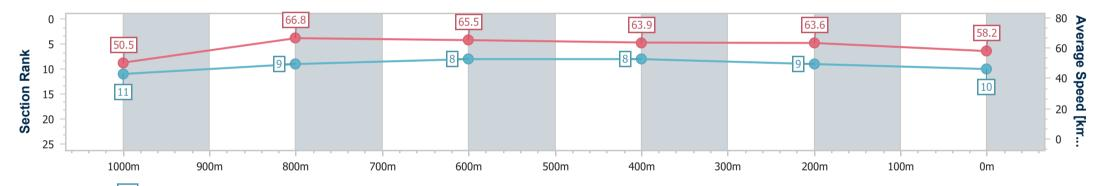


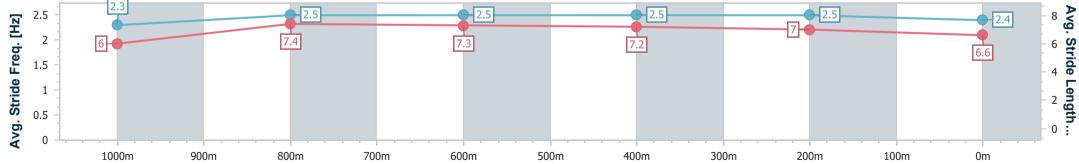
 18 January 2025 - 15:08
 B R I S B A N E

Track Rating: Good 4, Weather: Overcast, Rail Position: +1m Entire RACING CLUB

Section	Overall	1000m	800m	600m	400m	200m			
Section Times	1:10.93 [10] (0:14.27)	0:56.66 [11] (0:10.84)	0:45.82 [9] (0:10.90)	0:34.92 [8] (0:11.24)	0:23.68 [8] (0:11.31)	0:12.37 [9] (0:12.37)			
Average Speed [km/h]	50.5	66.8	65.5	63.9	63.6	58.2			
Top Speed [km/h]	67.5	69.1	69.1	65.0	64.6	62.0			
Avg. Dist. to Rail [m]	4.7	0.6	1.3	1.1	3.1	5.3			
Avg. Stride Freq. [Hz]	2.3	2.5	2.5	2.5	2.5	2.4			
Avg. Stride Length [m]	6.0	7.4	7.3	7.2	7.0	6.6			

TAB





Report Created: Sat 18 January 2025 15:35 GMT+10

[] Ranking at each section and finish

-:--- No data available at this section

NA No data available



Page 12/14

Horse/Jockey Name	River Ribble
Final Rank	11
Fastest Section Time (Section)	0:11.10 (600m)
Fop Speed [km/h] (Section)	67.8 (Overall)
Race State	Finished

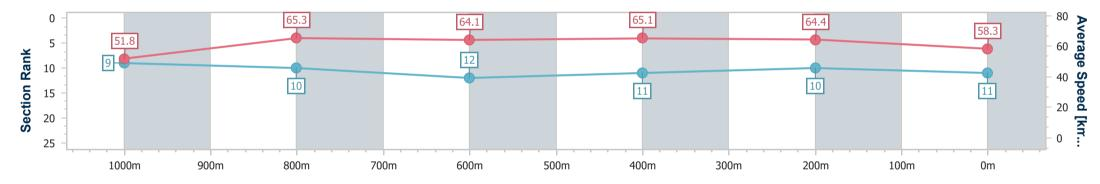


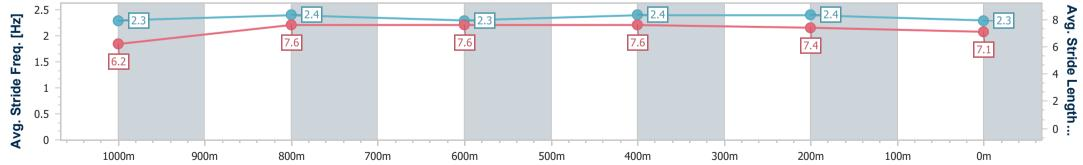


Track Rating: Good 4, Weather: Overcast, Rail Position: +1m Entire

Section	Overall	1000m	800m	600m	400m	200m			
Section Times	1:11.06 [11] (0:13.88)	0:57.18 [9] (0:11.24)	0:45.94 [10] (0:11.32)	0:34.62 [12] (0:11.10)	0:23.52 [11] (0:11.19)	0:12.33 [10] (0:12.33)			
Average Speed [km/h]	51.8	65.3	64.1	65.1	64.4	58.3			
Top Speed [km/h]	67.8	67.6	66.3	66.6	66.5	61.6			
Avg. Dist. to Rail [m]	4.5	3.1	1.8	1.0	5.2	7.9			
Avg. Stride Freq. [Hz]	2.3	2.4	2.3	2.4	2.4	2.3			
Avg. Stride Length [m]	6.2	7.6	7.6	7.6	7.4	7.1			

TAB





Report Created: Sat 18 January 2025 15:35 GMT+10

[] Ranking at each section and finish

-:--- No data available at this section

NA No data available



Page 13/14

Horse/Jockey Name	Ravenclaw
Final Rank	12
Fastest Section Time (Section)	0:10.92 (1000m)
Top Speed [km/h] (Section)	68.6 (1000m)
Race State	Finished



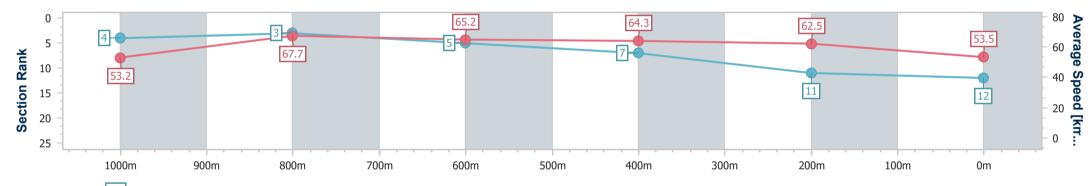


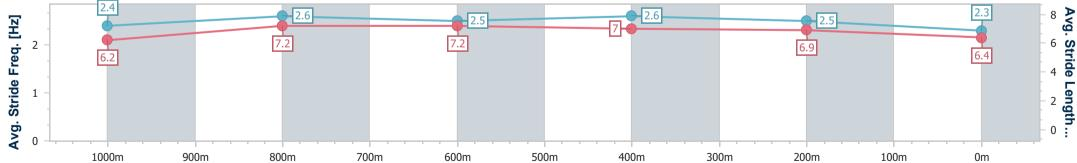
18 January 2025 - 15:08 B R I S B A N E

Track Rating: Good 4, Weather: Overcast, Rail Position: +1m Entire

Section	Overall	1000m	800m	600m	400m	200m			
Section Times	1:12.19 [12] (0:13.58)	0:58.61 [4] (0:10.92)	0:47.69 [3] (0:11.27)	0:36.42 [5] (0:11.46)	0:24.96 [7] (0:11.53)	0:13.43 [11] (0:13.43)			
Average Speed [km/h]	53.2	67.7	65.2	64.3	62.5	53.5			
Top Speed [km/h]	67.7	68.6	66.7	65.9	64.4	58.8			
Avg. Dist. to Rail [m]	6.0	5.1	4.8	4.4	8.1	9.6			
Avg. Stride Freq. [Hz]	2.4	2.6	2.5	2.6	2.5	2.3			
Avg. Stride Length [m]	6.2	7.2	7.2	7.0	6.9	6.4			

TAB





Report Created: Sat 18 January 2025 15:35 GMT+10

[] Ranking at each section and finish

-:--- No data available at this section

NA No data available



Page 14/14