

Ipswich QLD Professional

Race 5: GREAT NORTHERN BENCHMARK 70 Handicap - 800m

29 January 2025 - 16:33



Track Rating: Good 4, Weather: Fine, Rail Position: True

| Section Field | | 5 | | | | Overall 0:45.12 (0:13.14) | 600m 0:31.98 (0:10.11) | 400m 0:21.87 (0:10.71) | 200m 0:11.16 (0:11.16) | | Last 600m 0:31.98 | |
|------------------|-----|---------------------|---------|---------------------|--------------------|---------------------------------|------------------------------|------------------------------|------------------------------|---------|----------------------|---------------------------|
| Rank | TAE | B Horse/Jockey | Barrier | Top Speed [km/h] | Fastest Section | | | | | Margin | | Distance Travelled [m] |
| 1 | 2 | HE'S HEAVEN | 1 | 71.3 | 0:10.11 | 0:45.12 [1] | 0:31.56 [5] | 0:21.45 [3] | 0:11.02 [2] | 0:45.12 | 0:31.56 | |
| | | Samantha Collett | | 600m | 600m | (0:13.56) | (0:10.11) | (0:10.43) | (0:11.02) | | | |
| 2 | 4 | KAT CHINNA | 2 | 72.2 | 0:10.20 | 0:45.14 [2] | 0:31.65 [4] | 0:21.45 [5] | 0:10.84 [5] | 0.16L | 0:31.65 | +1 |
| | | Michael Rodd | | 600m | 600m | (0:13.49) | (0:10.20) | (0:10.61) | (0:10.84) | | | |
| 3 | 1 | WRITTLE | 3 | 72.4 | 0:10.06 | 0:45.29 [3] | 0:31.52 [6] | 0:21.46 [6] | 0:11.01 [4] | 1.01L | 0:31.52 | +0 |
| | | Justin Huxtable | | 600m | 600m | (0:13.77) | (0:10.06) | (0:10.45) | (0:11.01) | | | |
| 4 | 3 | MR GALAZI | 4 | 72.0 | 0:10.06 | 0:45.29 [4] | 0:31.49 [7] | 0:21.43 [7] | 0:10.85 [6] | 1.04L | 0:31.49 | +4 |
| | | Georgina Cartwright | | 600m | 600m | (0:13.80) | (0:10.06) | (0:10.58) | (0:10.85) | | | |
| 5 | 8 | RUSSIAN PINS | 7 | 72.7 | 0:10.11 | 0:45.36 [5] | 0:32.22 [1] | 0:22.11 [1] | 0:11.40 [1] | 1.44L | 0:32.22 | +3 |
| | | Emily Lang | | Overall | 600m | (0:13.14) | (0:10.11) | (0:10.71) | (0:11.40) | | | |
| 6 | 5 | BETTER RUSH | 6 | 72.0 | 0:10.15 | 0:45.77 [6] | 0:32.54 [2] | 0:22.39 [2] | 0:11.60 [3] | 3.84L | 0:32.54 | +0 |
| | | Hannah Richardson | | 600m | 600m | (0:13.23) | (0:10.15) | (0:10.79) | (0:11.60) | | | |
| 7 | 7 | DAWYN'S CHOICE | 5 | 72.2 | 0:10.23 | 0:45.89 [7] | 0:32.43 [3] | 0:22.20 [4] | 0:11.30 [7] | 4.58L | 0:32.43 | +5 |
| | | Brooke Ainsworth | | 600m | 600m | (0:13.46) | (0:10.23) | (0:10.90) | (0:11.30) | | | |

Scratched: Platinum Lies (#9), Because The Night (#6)

Report Created: Wed 29 January 2025 17:24 GMT+ (Note: Timing is based on position data)

- [] Ranking at each section and finish
- -:--- No data available at this section

NA No data available

SCN Saddle cloth number DNF Did not finish

NF Diu not inns

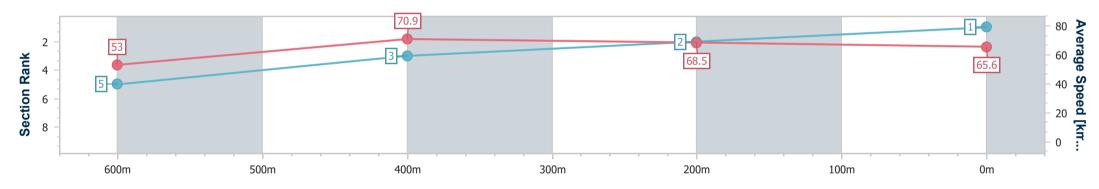
DNT Did not track

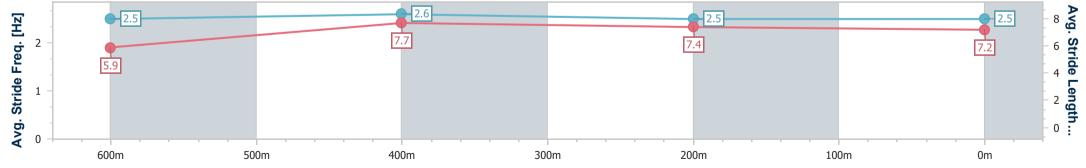


Page 1/8

| Final Rank 1 Ipswich QLD Professional | |
|--|---------------|
| Fastest Section Time (Section) 0:10.11 (600m) | swichturfclub |
| Top Speed [km/h] (Section) 71.3 (600m) 71.3 (600m) 29 January 2025 - 16:33 | swichlunclub |
| Race State Finished Track Rating: Good 4, Weather: Fine, Rail Position: True | |

| Section | Overall | 600m | 400m | 200m | | | | | |
|------------------------|--------------------------|--------------------------|--------------------------|--------------------------|--|--|--|--|--|
| Section Times | 0:45.12 [1] (0:13.56) | 0:31.56 [5] (0:10.11) | 0:21.45 [3] (0:10.43) | 0:11.02 [2] (0:11.02) | | | | | |
| Average Speed [km/h] | 53.0 | 70.9 | 68.5 | 65.6 | | | | | |
| Top Speed [km/h] | 70.8 | 71.3 | 69.7 | 67.3 | | | | | |
| Avg. Dist. to Rail [m] | 2.3 | 1.5 | 1.0 | 0.8 | | | | | |
| Avg. Stride Freq. [Hz] | 2.5 | 2.6 | 2.5 | 2.5 | | | | | |
| Avg. Stride Length [m] | 5.9 | 7.7 | 7.4 | 7.2 | | | | | |





Page 2/8

Report Created: Wed 29 January 2025 17:24 GMT+10

[] Ranking at each section and finish

-:--.- No data available at this section

NA No data available

| Horse/Jockey Name |
|--------------------------------|
| Final Rank |
| Fastest Section Time (Section) |
| Top Speed [km/h] (Section) |
| Race State |

| orse/Jockey Name | Kat Chinna |
|-------------------------------|----------------|
| nal Rank | 2 |
| astest Section Time (Section) | 0:10.20 (600m) |
| op Speed [km/h] (Section) | 72.2 (600m) |
| ace State | Finished |
| | |



RACING QUEENSLAND

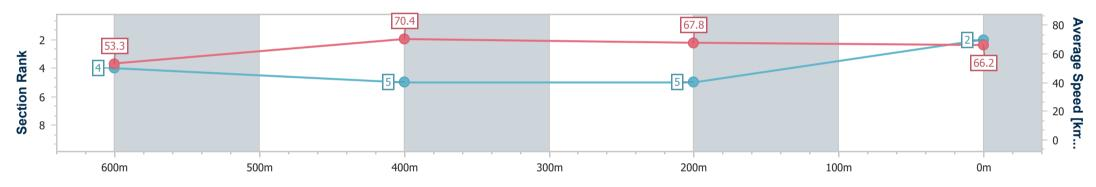
Ipswich QLD Professional

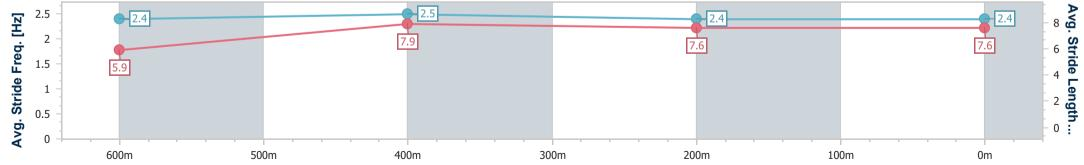
Race 5: GREAT NORTHERN BENCHMARK 70 Handicap - 800m



29 January 2025 - 16:33 Track Rating: Good 4, Weather: Fine, Rail Position: True

| Section | Overall | 600m | 400m | 200m | | | | | |
|------------------------|--------------------------|--------------------------|--------------------------|--------------------------|--|--|--|--|--|
| Section Times | 0:45.14 [2] (0:13.49) | 0:31.65 [4] (0:10.20) | 0:21.45 [5] (0:10.61) | 0:10.84 [5] (0:10.84) | | | | | |
| Average Speed [km/h] | 53.3 | 70.4 | 67.8 | 66.2 | | | | | |
| Top Speed [km/h] | 71.4 | 72.2 | 69.1 | 67.7 | | | | | |
| Avg. Dist. to Rail [m] | 3.2 | 1.2 | 0.9 | 1.9 | | | | | |
| Avg. Stride Freq. [Hz] | 2.4 | 2.5 | 2.4 | 2.4 | | | | | |
| Avg. Stride Length [m] | 5.9 | 7.9 | 7.6 | 7.6 | | | | | |





Report Created: Wed 29 January 2025 17:24 GMT+10

Ranking at each section and finish 11

No data available at this section -0----

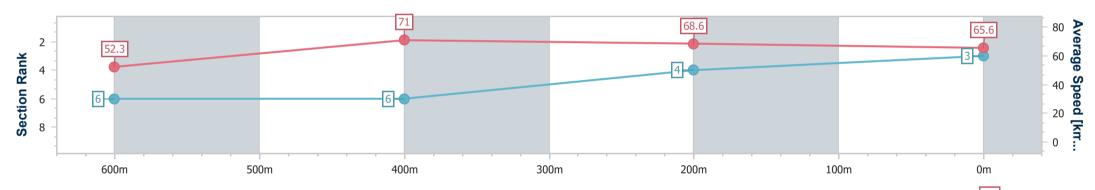
No data available NA

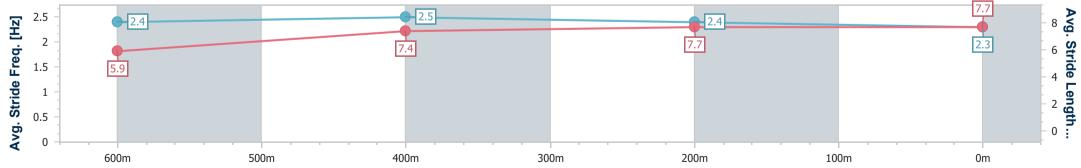


Page 3/8

| Horse/Jockey Name | Writtle | | |
|--------------------------------|----------------|--|----|
| Final Rank | 3 | Ipswich QLD Professional | |
| Fastest Section Time (Section) | 0:10.06 (600m) | Race 5: GREAT NORTHERN BENCHMARK 70 Handicap - 800 |)m |
| Top Speed [km/h] (Section) | 72.4 (600m) | 29 January 2025 - 16:33 | |
| Race State | Finished | Track Rating: Good 4, Weather: Fine, Rail Position: True | |

| Section | Overall | 600m | 400m | 200m | | | | | |
|------------------------|--------------------------|--------------------------|--------------------------|--------------------------|--|--|--|--|--|
| Section Times | 0:45.29 [3] (0:13.77) | 0:31.52 [6] (0:10.06) | 0:21.46 [6] (0:10.45) | 0:11.01 [4] (0:11.01) | | | | | |
| Average Speed [km/h] | 52.3 | 71.0 | 68.6 | 65.6 | | | | | |
| Top Speed [km/h] | 71.4 | 72.4 | 69.6 | 68.0 | | | | | |
| Avg. Dist. to Rail [m] | 4.5 | 2.0 | 1.2 | 1.8 | | | | | |
| Avg. Stride Freq. [Hz] | 2.4 | 2.5 | 2.4 | 2.3 | | | | | |
| Avg. Stride Length [m] | 5.9 | 7.4 | 7.7 | 7.7 | | | | | |





Report Created: Wed 29 January 2025 17:24 GMT+10

[] Ranking at each section and finish

-:--- No data available at this section

NA No data available

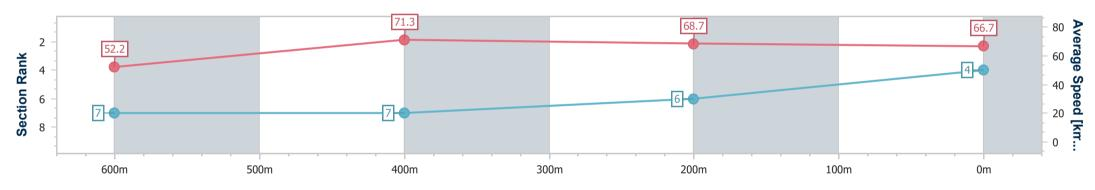


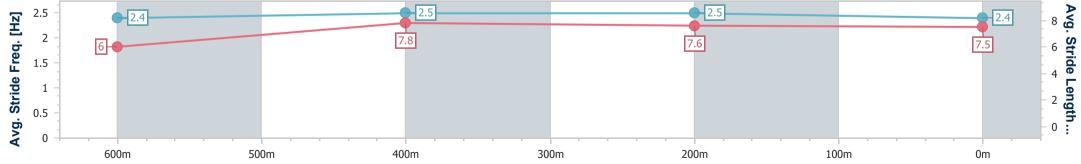
Page 4/8

Ipswichturfclub

| Horse/Jockey Name | Mr Galazi | | | |
|--------------------------------|----------------|--------|--|------------------|
| Final Rank | 4 | 0 | Ipswich QLD Professional | |
| Fastest Section Time (Section) | 0:10.06 (600m) | DACING | Race 5: GREAT NORTHERN BENCHMARK 70 Handicap - 800m | Ipswichturfclub |
| Top Speed [km/h] (Section) | 72.0 (600m) | | 29 January 2025 - 16:33 | ipswici itanciab |
| Race State | Finished | | Track Rating: Good 4, Weather: Fine, Rail Position: True | |

| Section | Overall | 600m | 400m | 200m | | | | | |
|------------------------|--------------------------|--------------------------|--------------------------|--------------------------|--|--|--|--|--|
| Section Times | 0:45.29 [4] (0:13.80) | 0:31.49 [7] (0:10.06) | 0:21.43 [7] (0:10.58) | 0:10.85 [6] (0:10.85) | | | | | |
| Average Speed [km/h] | 52.2 | 71.3 | 68.7 | 66.7 | | | | | |
| Top Speed [km/h] | 69.1 | 72.0 | 70.9 | 67.6 | | | | | |
| Avg. Dist. to Rail [m] | 5.7 | 1.9 | 3.3 | 5.6 | | | | | |
| Avg. Stride Freq. [Hz] | 2.4 | 2.5 | 2.5 | 2.4 | | | | | |
| Avg. Stride Length [m] | 6.0 | 7.8 | 7.6 | 7.5 | | | | | |





[] Ranking at each section and finish

-:--.- No data available at this section

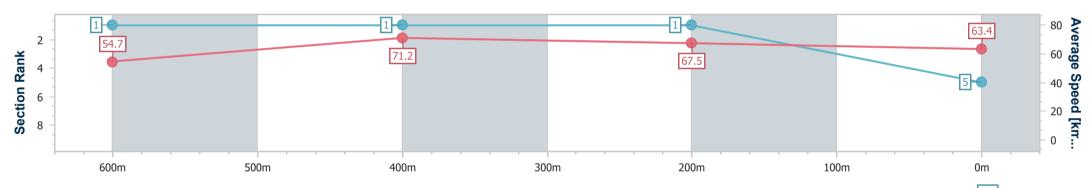
NA No data available

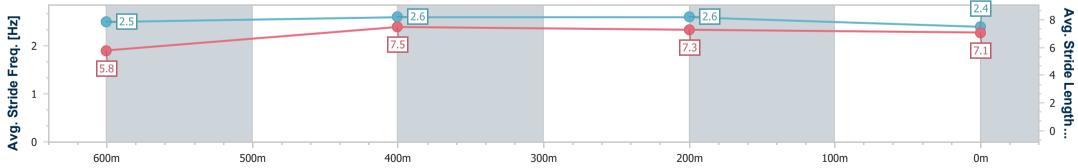


Page 5/8

| | Horse/Jockey Name | Russian Pins | | | |
|--|--------------------------------|----------------|---|--|-----------------|
| | Final Rank | 5 | 0 | Ipswich QLD Professional | |
| | Fastest Section Time (Section) | 0:10.11 (600m) | | Race 5: GREAT NORTHERN BENCHMARK 70 Handicap - 800m | Ipswichturfclub |
| | Top Speed [km/h] (Section) | 72.7 (Overall) | | 29 January 2025 - 16:33 | ipswichtunciub |
| | Race State | Finished | | Track Rating: Good 4, Weather: Fine, Rail Position: True | |
| | | | | | |

| Section | Overall | 600m | 400m | 200m | | | | |
|------------------------|--------------------------|--------------------------|--------------------------|--------------------------|--|--|--|--|
| Section Times | 0:45.36 [5] (0:13.14) | 0:32.22 [1] (0:10.11) | 0:22.11 [1] (0:10.71) | 0:11.40 [1] (0:11.40) | | | | |
| Average Speed [km/h] | 54.7 | 71.2 | 67.5 | 63.4 | | | | |
| Top Speed [km/h] | 72.7 | 72.7 | 69.1 | 66.1 | | | | |
| Avg. Dist. to Rail [m] | 6.0 | 1.7 | 0.8 | 1.4 | | | | |
| Avg. Stride Freq. [Hz] | 2.5 | 2.6 | 2.6 | 2.4 | | | | |
| Avg. Stride Length [m] | 5.8 | 7.5 | 7.3 | 7.1 | | | | |





Report Created: Wed 29 January 2025 17:24 GMT+10

[] Ranking at each section and finish

-:--- No data available at this section

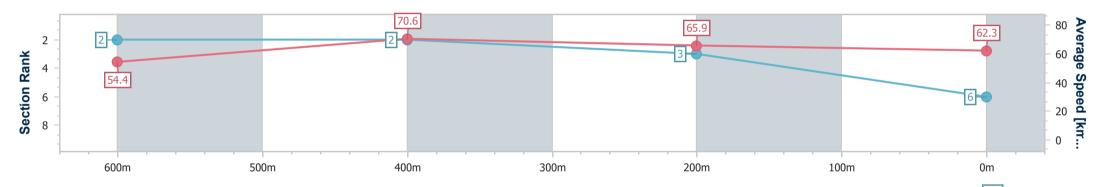
NA No data available

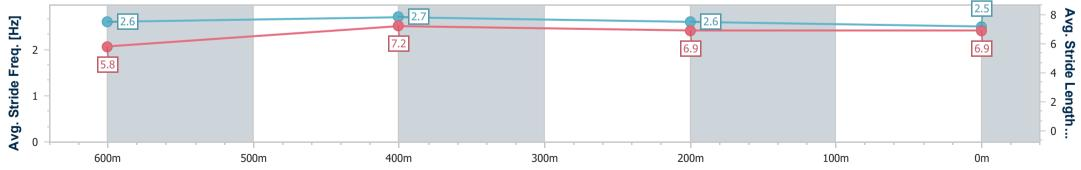


Page 6/8

| Final Rank 6 Ipswich QLD Professional | |
|---|---------|
| | |
| Fastest Section Time (Section) 0:10.15 (600m) Race 5: GREAT NORTHERN BENCHMARK 70 Handicap - 800m | |
| Top Speed [km/h] (Section) 72.0 (600m) 72.0 (600m) 29 January 2025 - 16:33 | nunciub |
| Race State Finished Track Rating: Good 4, Weather: Fine, Rail Position: True | |

| Section | Overall | 600m | 400m | 200m | | | | | |
|------------------------|--------------------------|--------------------------|--------------------------|--------------------------|--|--|--|--|--|
| Section Times | 0:45.77 [6] (0:13.23) | 0:32.54 [2] (0:10.15) | 0:22.39 [2] (0:10.79) | 0:11.60 [3] (0:11.60) | | | | | |
| Average Speed [km/h] | 54.4 | 70.6 | 65.9 | 62.3 | | | | | |
| Top Speed [km/h] | 71.3 | 72.0 | 68.6 | 65.0 | | | | | |
| Avg. Dist. to Rail [m] | 5.2 | 1.3 | 2.0 | 0.7 | | | | | |
| Avg. Stride Freq. [Hz] | 2.6 | 2.7 | 2.6 | 2.5 | | | | | |
| Avg. Stride Length [m] | 5.8 | 7.2 | 6.9 | 6.9 | | | | | |





Report Created: Wed 29 January 2025 17:24 GMT+10

[] Ranking at each section and finish

-:--- No data available at this section

NA No data available



Page 7/8

| | Horse/Jockey Name | Dawyn's Choice | | | | | |
|--|--------------------------------|----------------|--------|-----------|--|--|--|
| | Final Rank | 7 | 0 | | | | |
| | Fastest Section Time (Section) | 0:10.23 (600m) | RACING | Race 5: 0 | | | |
| | Top Speed [km/h] (Section) | 72.2 (600m) | | | | | |
| | Race State | Finished | | Trac | | | |

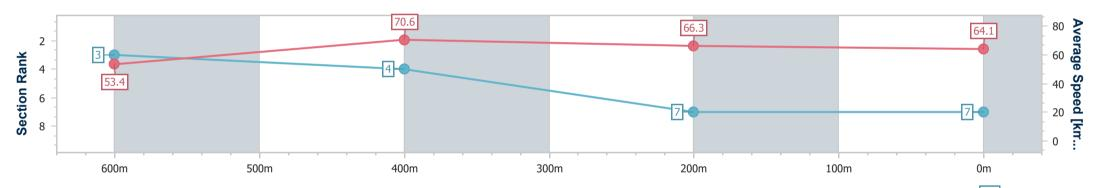
Ipswich QLD Professional

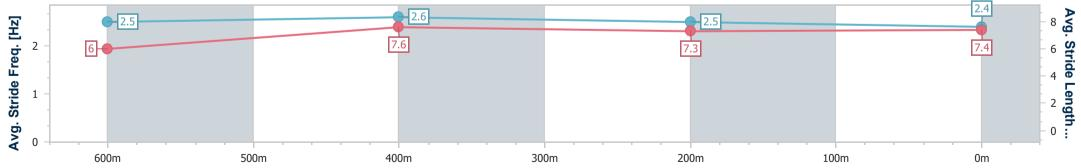
ace 5: GREAT NORTHERN BENCHMARK 70 Handicap - 800m



29 January 2025 - 16:33 Track Rating: Good 4, Weather: Fine, Rail Position: True

| Section | Overall | 600m | 400m | 200m | | | | |
|------------------------|--------------------------|--------------------------|--------------------------|--------------------------|--|--|--|--|
| Section Times | 0:45.89 [7] (0:13.46) | 0:32.43 [3] (0:10.23) | 0:22.20 [4] (0:10.90) | 0:11.30 [7] (0:11.30) | | | | |
| Average Speed [km/h] | 53.4 | 70.6 | 66.3 | 64.1 | | | | |
| Top Speed [km/h] | 71.4 | 72.2 | 68.6 | 66.1 | | | | |
| Avg. Dist. to Rail [m] | 5.5 | 1.9 | 2.3 | 1.7 | | | | |
| Avg. Stride Freq. [Hz] | 2.5 | 2.6 | 2.5 | 2.4 | | | | |
| Avg. Stride Length [m] | 6.0 | 7.6 | 7.3 | 7.4 | | | | |





Report Created: Wed 29 January 2025 17:24 GMT+10

[] Ranking at each section and finish

-:--- No data available at this section

NA No data available



Page 8/8