

Race 7: RAW METAL OPEN Handicap - 1000m

08 February 2025 - 18:03



Track Rating: Soft 5, Weather: Fine, Rail Position: +5m 900m-W/Post; +3m Remainder

Sectio Field		5				Overall 0:56.90 (0:13.21)	800m 0:43.69 (0:10.48)	600m 0:33.21 (0:10.65)	400m 0:22.56 (0:10.81)	200m 0:11.75 (0:11.75)		Last 600m 0:33.21	
Rank	TAE	B Horse/Jockey	Barrier	Top Speed [km/h]	Fastest Section						Margin		Distance Travelled [m]
1	8	FLAMING CONQUEST	7	69.2	0:10.48	0:56.90 [1]	0:43.69 [1]	0:33.21 [1]	0:22.56 [1]	0:11.75 [1]	0:56.90	0:33.21	
		Olivia Kendal		800m	800m	(0:13.21)	(0:10.48)	(0:10.65)	(0:10.81)	(0:11.75)			
2	3	TECTONIC PLATE	12	71.0	0:10.45	0:56.96 [2]	0:43.13 [7]	0:32.68 [7]	0:22.12 [5]	0:11.42 [3]	0.3L	0:32.68	+11
		Samantha Collett		600m	800m	(0:13.83)	(0:10.45)	(0:10.56)	(0:10.70)	(0:11.42)			
3	7	КОТЕ	10	70.9	0:10.42	0:57.05 [3]	0:43.68 [2]	0:33.26 [2]	0:22.61 [2]	0:11.63 [2]	0.8L	0:33.26	+3
		Jace McMurray		800m	800m	(0:13.37)	(0:10.42)	(0:10.65)	(0:10.98)	(0:11.63)			
4	10	LA AMIGO	8	71.1	0:10.40	0:57.11 [4]	0:43.59 [4]	0:33.19 [3]	0:22.39 [4]	0:11.43 [5]	1.1L	0:33.19	+8
		Rob Thorburn		800m	800m	(0:13.52)	(0:10.40)	(0:10.80)	(0:10.96)	(0:11.43)			
5	4	KINGSTON'S HERE	4	70.1	0:10.55	0:57.13 [5]	0:43.44 [6]	0:32.89 [6]	0:22.29 [6]	0:11.41 [6]	1.2L	0:32.89	+6
		Justin Stanley		800m	800m	(0:13.69)	(0:10.55)	(0:10.60)	(0:10.88)	(0:11.41)			
6	1	AT WITZ END	5	69.6	0:10.56	0:57.25 [6]	0:43.24 [9]	0:32.68 [8]	0:22.09 [9]	0:11.29 [9]	1.7L	0:32.68	+1
		Matthew McGuren		800m	800m	(0:14.01)	(0:10.56)	(0:10.59)	(0:10.80)	(0:11.29)			
7	6	OUTWEIGHED	6	71.3	0:10.54	0:57.25 [7]	0:43.82 [3]	0:33.28 [4]	0:22.56 [3]	0:11.62 [4]	1.8L	0:33.28	+8
		Michael Cahill		800m	800m	(0:13.43)	(0:10.54)	(0:10.72)	(0:10.94)	(0:11.62)			
8	9	KING OF NAPLES	13	70.8	0:10.48	0:57.44 [8]	0:43.53 [8]	0:32.86 [9]	0:22.38 [8]	0:11.68 [7]	2.8L	0:32.86	+7
		Sean Cormack		600m	600m	(0:13.91)	(0:10.67)	(0:10.48)	(0:10.70)	(0:11.68)			
9	2	THE BOPPER	2	69.7	0:10.55	0:57.47 [9]	0:43.81 [5]	0:33.26 [5]	0:22.54 [7]	0:11.70 [8]	3L	0:33.26	+4
		Ryan Wiggins		800m	800m	(0:13.66)	(0:10.55)	(0:10.72)	(0:10.84)	(0:11.70)			

Scratched: Heroic Miss (#11), Reliable Ruby (#5), Catwalk Criminal (#12), Lennic (#13)

Report Created: Sat 8 February 2025 18:26 GMT+1 (Note: Timing is based on position data)

[] Ranking at each section and finish

-:--- No data available at this section

NA No data available

SCN Saddle cloth number DNF Did not finish

DNT Did not track



Page 1/10

5	

Horse/Jockey Name	Flaming Conquest
Final Rank	1
Fastest Section Time (Section)	0:10.48 (800m)
Top Speed [km/h] (Section)	69.2 (800m)
Race State	Finished

Race 7: RAW METAL OPEN Handicap - 1000m



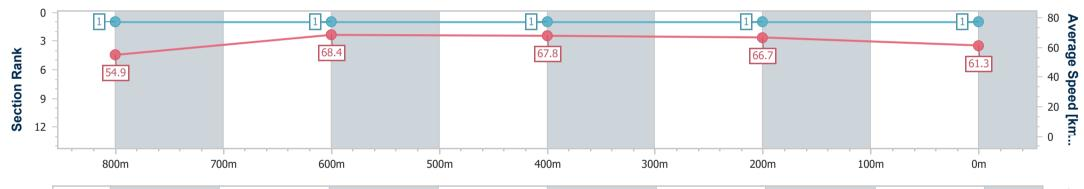
Page 2/10

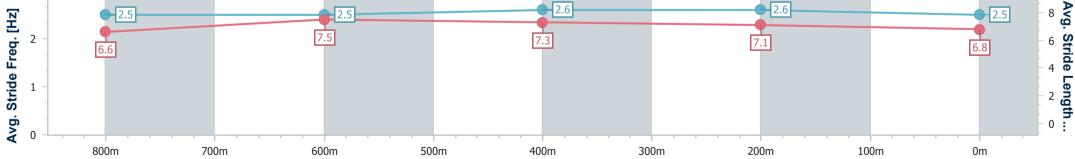
TRIPLESDATA

08 February 2025 - 18:03 Track Rating: Soft 5, Weather: Fine, Rail Position: +5m 900m-W/Post; +3m Remainder

data processed by

Section	Overall	800m	600m	400m	200m
Section Times	0:56.90 [1] (0:13.21)	0:43.69 [1] (0:10.48)	0:33.21 [1] (0:10.65)	0:22.56 [1] (0:10.81)	0:11.75 [1] (0:11.75)
Average Speed [km/h]	54.9	68.4	67.8	66.7	61.3
Top Speed [km/h]	68.1	69.2	68.4	67.8	64.2
Avg. Dist. to Rail [m]	5.4	0.6	1.0	2.7	2.5
Avg. Stride Freq. [Hz]	2.5	2.5	2.6	2.6	2.5
Avg. Stride Length [m]	6.6	7.5	7.3	7.1	6.8





Report Created: Sat 8 February 2025 18:26 GMT+10

[] Ranking at each section and finish

-:--- No data available at this section

NA No data available

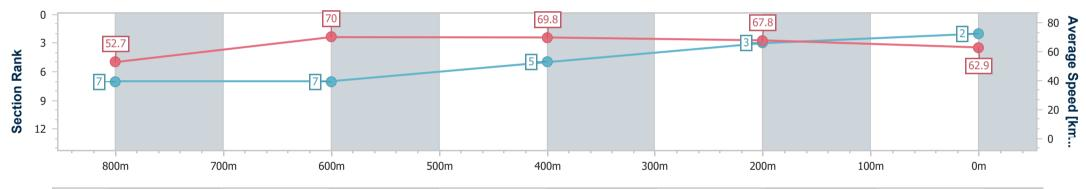
Horse/Jockey Name	Tectonic Plate
Final Rank	2
Fastest Section Time (Section)	0:10.45 (800m)
Top Speed [km/h] (Section)	71.0 (600m)
Race State	Finished

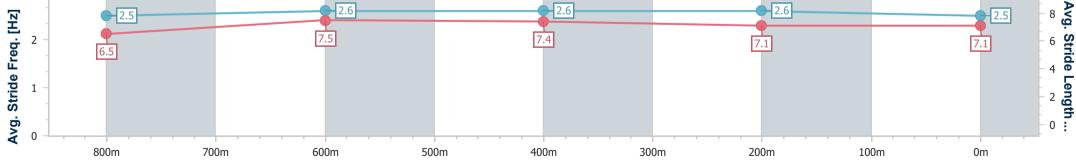
Race 7: RAW METAL OPEN Handicap - 1000m



08 February 2025 - 18:03 Track Rating: Soft 5, Weather: Fine, Rail Position: +5m 900m-W/Post; +3m Remainder

Section	Overall	800m	600m	400m	200m				
Section Times	0:56.96 [2] (0:13.83)	0:43.13 [7] (0:10.45)	0:32.68 [7] (0:10.56)	0:22.12 [5] (0:10.70)	0:11.42 [3] (0:11.42)				
Average Speed [km/h]	52.7	70.0	69.8	67.8	62.9				
Top Speed [km/h]	68.9	70.9	71.0	69.8	65.6				
Avg. Dist. to Rail [m]	7.7	3.8	4.5	6.4	6.3				
Avg. Stride Freq. [Hz]	2.5	2.6	2.6	2.6	2.5				
Avg. Stride Length [m]	6.5	7.5	7.4	7.1	7.1				





Report Created: Sat 8 February 2025 18:26 GMT+10

[] Ranking at each section and finish

-:--- No data available at this section

NA No data available



Page 3/10

Horse/Jockey Name	Kote
Final Rank	3
Fastest Section Time (Section)	0:10.42 (800m)
Top Speed [km/h] (Section)	70.9 (800m)
Race State	Finished

Race 7: RAW METAL OPEN Handicap - 1000m



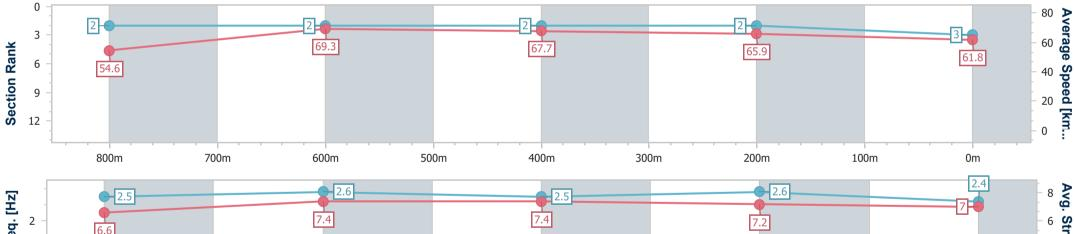
Page 4/10

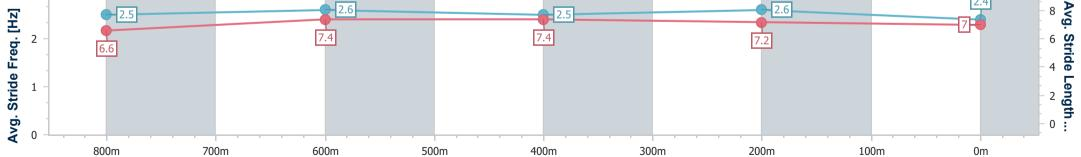
TRIPLESDATA

08 February 2025 - 18:03 Track Rating: Soft 5, Weather: Fine, Rail Position: +5m 900m-W/Post; +3m Remainder

data processed by

Section	Overall	800m	600m	400m	200m				
Section Times	0:57.05 [3] (0:13.37)	0:43.68 [2] (0:10.42)	0:33.26 [2] (0:10.65)	0:22.61 [2] (0:10.98)	0:11.63 [2] (0:11.63)				
Average Speed [km/h]	54.6	69.3	67.7	65.9	61.8				
Top Speed [km/h]	69.5	70.9	69.3	66.9	65.1				
Avg. Dist. to Rail [m]	7.3	0.9	1.2	2.1	2.2				
Avg. Stride Freq. [Hz]	2.5	2.6	2.5	2.6	2.4				
Avg. Stride Length [m]	6.6	7.4	7.4	7.2	7.0				





Report Created: Sat 8 February 2025 18:26 GMT+10

[] Ranking at each section and finish

-:--- No data available at this section

NA No data available

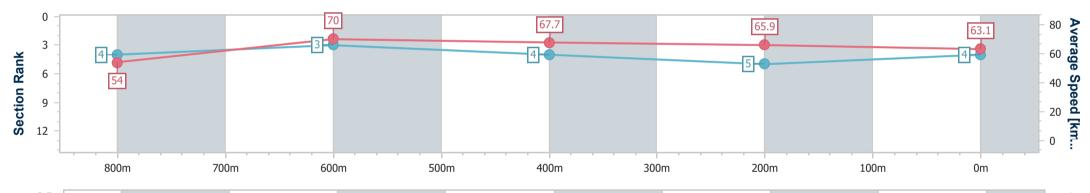
Horse/Jockey Name	La Amigo
Final Rank	4
Fastest Section Time (Section)	0:10.40 (800m)
Top Speed [km/h] (Section)	71.1 (800m)
Race State	Finished

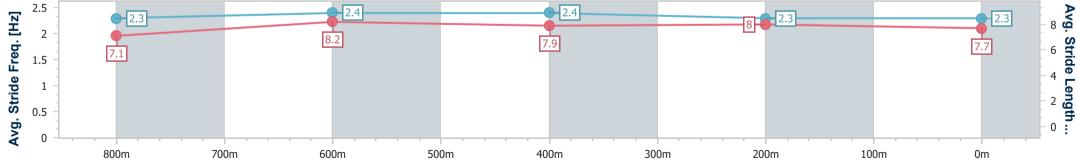
Race 7: RAW METAL OPEN Handicap - 1000m



08 February 2025 - 18:03 Track Rating: Soft 5, Weather: Fine, Rail Position: +5m 900m-W/Post; +3m Remainder

Section	Overall	800m	600m	400m	200m				
Section Times	0:57.11 [4] (0:13.52)	0:43.59 [4] (0:10.40)	0:33.19 [3] (0:10.80)	0:22.39 [4] (0:10.96)	0:11.43 [5] (0:11.43)				
Average Speed [km/h]	54.0	70.0	67.7	65.9	63.1				
Top Speed [km/h]	68.7	71.1	69.2	67.9	64.6				
Avg. Dist. to Rail [m]	7.3	2.8	3.0	3.4	4.3				
Avg. Stride Freq. [Hz]	2.3	2.4	2.4	2.3	2.3				
Avg. Stride Length [m]	7.1	8.2	7.9	8.0	7.7				





Report Created: Sat 8 February 2025 18:26 GMT+10

[] Ranking at each section and finish

-:--- No data available at this section

NA No data available



Page 5/10

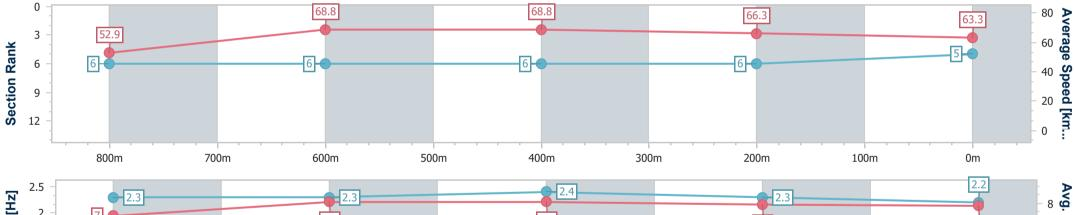
Horse/Jockey Name	Kingston's Here
Final Rank	5
Fastest Section Time (Section)	0:10.55 (800m)
Top Speed [km/h] (Section)	70.1 (800m)
Race State	Finished

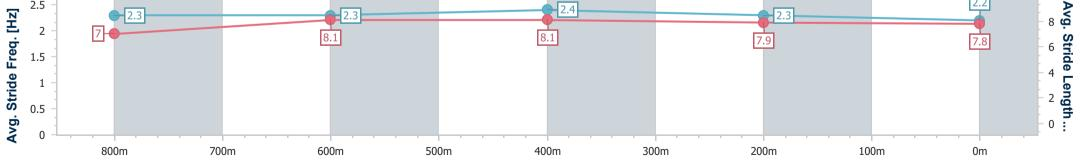
Race 7: RAW METAL OPEN Handicap - 1000m



08 February 2025 - 18:03 Track Rating: Soft 5, Weather: Fine, Rail Position: +5m 900m-W/Post; +3m Remainder

Section	Overall	800m	600m	400m	200m				
Section Times	0:57.13 [5] (0:13.69)	0:43.44 [6] (0:10.55)	0:32.89 [6] (0:10.60)	0:22.29 [6] (0:10.88)	0:11.41 [6] (0:11.41)				
Average Speed [km/h]	52.9	68.8	68.8	66.3	63.3				
Top Speed [km/h]	66.7	70.1	69.9	67.7	65.8				
Avg. Dist. to Rail [m]	4.5	2.2	2.3	4.4	5.1				
Avg. Stride Freq. [Hz]	2.3	2.3	2.4	2.3	2.2				
Avg. Stride Length [m]	7.0	8.1	8.1	7.9	7.8				





Report Created: Sat 8 February 2025 18:26 GMT+10

[] Ranking at each section and finish

-:--- No data available at this section

NA No data available



Page 6/10

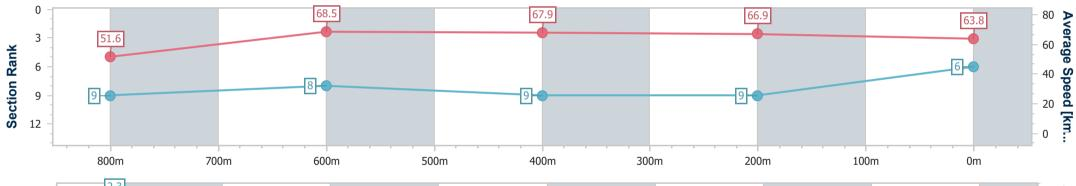
Horse/Jockey Name	At Witz End
Final Rank	6
Fastest Section Time (Section)	0:10.56 (800m)
Top Speed [km/h] (Section)	69.6 (800m)
Race State	Finished

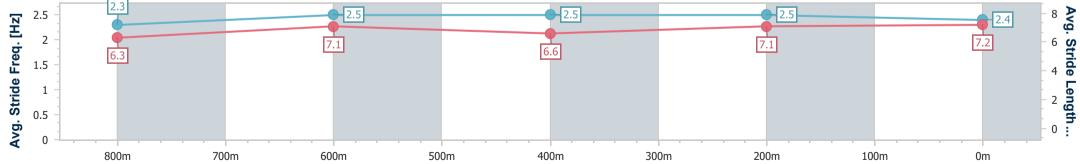
Race 7: RAW METAL OPEN Handicap - 1000m



08 February 2025 - 18:03 Track Rating: Soft 5, Weather: Fine, Rail Position: +5m 900m-W/Post; +3m Remainder

Section	Overall	800m	600m	400m	200m				
Section Times	0:57.25 [6] (0:14.01)	0:43.24 [9] (0:10.56)	0:32.68 [8] (0:10.59)	0:22.09 [9] (0:10.80)	0:11.29 [9] (0:11.29)				
Average Speed [km/h]	51.6	68.5	67.9	66.9	63.8				
Top Speed [km/h]	66.5	69.6	68.9	67.4	65.7				
Avg. Dist. to Rail [m]	5.1	0.3	0.8	5.1	6.9				
Avg. Stride Freq. [Hz]	2.3	2.5	2.5	2.5	2.4				
Avg. Stride Length [m]	6.3	7.1	6.6	7.1	7.2				





Report Created: Sat 8 February 2025 18:26 GMT+10

[] Ranking at each section and finish

-:--- No data available at this section

NA No data available



Page 7/10

Horse/Jockey Name	Outweighed
Final Rank	7
Fastest Section Time (Section)	0:10.54 (800m)
Top Speed [km/h] (Section)	71.3 (800m)
Race State	Finished

Race 7: RAW METAL OPEN Handicap - 1000m



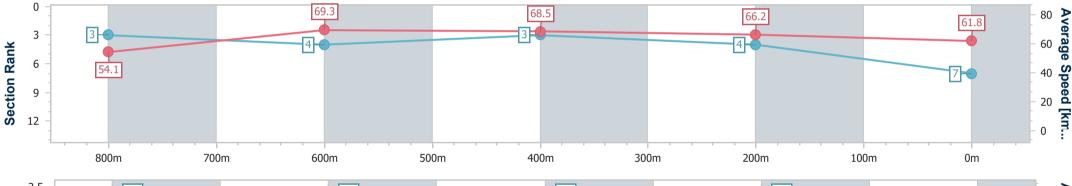
Page 8/10

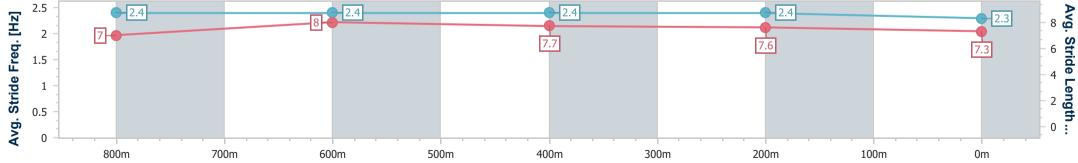
TRIPLESDATA

08 February 2025 - 18:03 Track Rating: Soft 5, Weather: Fine, Rail Position: +5m 900m-W/Post; +3m Remainder

data processed by

Section	Overall	800m	600m	400m	200m				
Section Times	0:57.25 [7] (0:13.43)	0:43.82 [3] (0:10.54)	0:33.28 [4] (0:10.72)	0:22.56 [3] (0:10.94)	0:11.62 [4] (0:11.62)				
Average Speed [km/h]	54.1	69.3	68.5	66.2	61.8				
Top Speed [km/h]	67.9	71.3	70.0	68.2	65.2				
Avg. Dist. to Rail [m]	6.3	3.4	3.9	3.9	3.6				
Avg. Stride Freq. [Hz]	2.4	2.4	2.4	2.4	2.3				
Avg. Stride Length [m]	7.0	8.0	7.7	7.6	7.3				





Report Created: Sat 8 February 2025 18:26 GMT+10

[] Ranking at each section and finish

-:--- No data available at this section

NA No data available

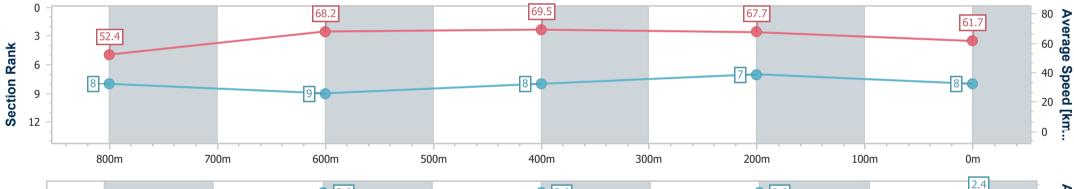
Horse/Jockey Name	King Of Naples
Final Rank	8
Fastest Section Time (Section)	0:10.48 (600m)
Top Speed [km/h] (Section)	70.8 (600m)
Race State	Finished

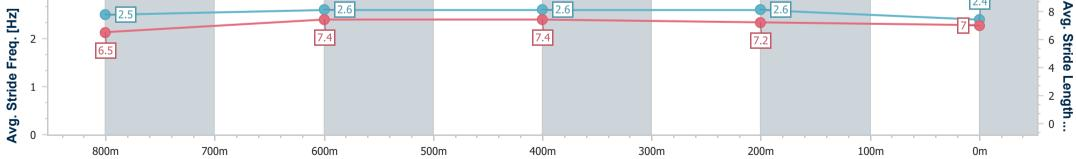
Race 7: RAW METAL OPEN Handicap - 1000m



08 February 2025 - 18:03 Track Rating: Soft 5, Weather: Fine, Rail Position: +5m 900m-W/Post; +3m Remainder

Section	Overall	800m	600m	400m	200m				
Section Times	0:57.44 [8] (0:13.91)	0:43.53 [8] (0:10.67)	0:32.86 [9] (0:10.48)	0:22.38 [8] (0:10.70)	0:11.68 [7] (0:11.68)				
Average Speed [km/h]	52.4	68.2	69.5	67.7	61.7				
Top Speed [km/h]	65.1	69.9	70.8	69.2	65.1				
Avg. Dist. to Rail [m]	7.4	2.5	2.2	5.7	6.7				
Avg. Stride Freq. [Hz]	2.5	2.6	2.6	2.6	2.4				
Avg. Stride Length [m]	6.5	7.4	7.4	7.2	7.0				





Report Created: Sat 8 February 2025 18:26 GMT+10

[] Ranking at each section and finish

-:--- No data available at this section

NA No data available



Page 9/10

Δ.	

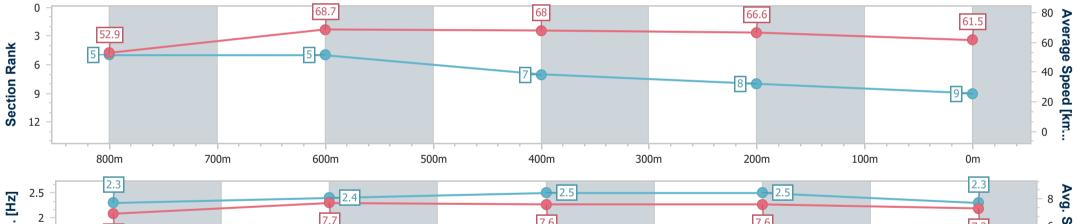
Horse/Jockey Name	The Bopper
Final Rank	9
Fastest Section Time (Section)	0:10.55 (800m)
Top Speed [km/h] (Section)	69.7 (800m)
Race State	Finished

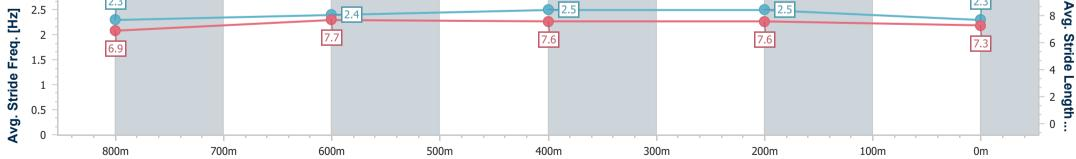
Race 7: RAW METAL OPEN Handicap - 1000m



08 February 2025 - 18:03 Track Rating: Soft 5, Weather: Fine, Rail Position: +5m 900m-W/Post; +3m Remainder

Section	Overall	800m	600m	400m	200m				
Section Times	0:57.47 [9] (0:13.66)	0:43.81 [5] (0:10.55)	0:33.26 [5] (0:10.72)	0:22.54 [7] (0:10.84)	0:11.70 [8] (0:11.70)				
Average Speed [km/h]	52.9	68.7	68.0	66.6	61.5				
Top Speed [km/h]	67.2	69.7	69.0	67.8	65.8				
Avg. Dist. to Rail [m]	3.7	1.4	2.7	2.2	1.0				
Avg. Stride Freq. [Hz]	2.3	2.4	2.5	2.5	2.3				
Avg. Stride Length [m]	6.9	7.7	7.6	7.6	7.3				





Report Created: Sat 8 February 2025 18:26 GMT+10

[] Ranking at each section and finish

-:--- No data available at this section

NA No data available



Page 10/10