

### Aguis Park Gold Coast QLD Professional Race 8: THANK YOU MICHAEL CAHILL BENCHMARK 65 Handicap -1200m



08 February 2025 - 18:40

Track Rating: Soft 5, Weather: Fine, Rail Position: +5m 900m-W/Post; +3m Remainder

Section Field		3				Overall 1:10.16 (0:13.86)	1000m 0:56.30 (0:11.00)	800m 0:45.30 (0:11.10)	600m 0:34.20 (0:11.04)	400m 0:23.16 (0:11.23)	200m 0:11.93 (0:11.93)		Last 600m 0:34.20	
Rank	TAB	B Horse/Jockey	Barrier	Top Speed [km/h]	Fastest Section							Margin		Distance Travelled [m]
1	19	SMART RECOGNITION	5	67.0	0:11.02	1:10.16 [1]	0:56.27 [2]	0:45.25 [2]	0:34.19 [2]	0:23.16 [1]	0:11.93 [1]	1:10.16	0:34.19	
		Anthony Allen		Overall	1000m	(0:13.89)	(0:11.02)	(0:11.06)	(0:11.03)	(0:11.23)	(0:11.93)			
2	5	PUNGO	4	66.2	0:11.04	1:10.37 [2]	0:56.45 [3]	0:45.33 [3]	0:34.23 [3]	0:23.19 [3]	0:12.06 [2]	1L	0:34.23	+0
		Jace McMurray		Overall	600m	(0:13.92)	(0:11.12)	(0:11.10)	(0:11.04)	(0:11.13)	(0:12.06)			
3	18	BORN FEARLESS	1	66.7	0:11.00	1:10.41 [3]	0:56.18 [6]	0:44.84 [8]	0:33.69 [8]	0:22.69 [6]	0:11.66 [5]	1.2L	0:33.69	+5
		Jaden Lloyd		400m	600m	(0:14.23)	(0:11.34)	(0:11.15)	(0:11.00)	(0:11.03)	(0:11.66)			
4	2	ELECTED	7	66.7	0:11.00	1:10.73 [4]	0:56.87 [1]	0:45.87 [1]	0:34.77 [1]	0:23.56 [2]	0:12.22 [3]	3L	0:34.77	+5
		Justin Stanley		1000m	1000m	(0:13.86)	(0:11.00)	(0:11.10)	(0:11.21)	(0:11.34)	(0:12.22)			
5	7	DEMON DELIVERA	9	66.8	0:11.09	1:10.79 [5]	0:56.30 [9]	0:45.15 [10]	0:33.91 [9]	0:22.82 [8]	0:11.62 [8]	3.2L	0:33.91	+4
		Micheal Hellyer		Overall	600m	(0:14.49)	(0:11.15)	(0:11.24)	(0:11.09)	(0:11.20)	(0:11.62)			
6	6	THE WOLF	3	66.8	0:11.15	1:10.82 [6]	0:56.73 [5]	0:45.58 [5]	0:34.41 [5]	0:23.22 [5]	0:11.97 [6]	3.4L	0:34.41	+6
		Michael Cahill		800m	1000m	(0:14.09)	(0:11.15)	(0:11.17)	(0:11.19)	(0:11.25)	(0:11.97)			
7	4	MIO SORRENTO	11	66.6	0:11.13	1:10.88 [7]	0:56.38 [10]	0:45.24 [9]	0:33.96 [10]	0:22.74 [11]	0:11.61 [9]	3.6L	0:33.96	+8
		Heidi Gillie		1000m	400m	(0:14.50)	(0:11.14)	(0:11.28)	(0:11.22)	(0:11.13)	(0:11.61)			
8	15	CAXTON LASS	6	66.9	0:11.01	1:10.91 [8]	0:56.86 [4]	0:45.85 [4]	0:34.71 [4]	0:23.57 [4]	0:12.18 [4]	3.8L	0:34.71	+6
		Jai Williams		1000m	1000m	(0:14.05)	(0:11.01)	(0:11.14)	(0:11.14)	(0:11.39)	(0:12.18)			
9	1	GENETIC FREAK	14	66.1	0:10.98	1:11.00 [9]	0:56.30 [12]	0:45.04 [13]	0:34.06 [11]	0:22.97 [10]	0:11.72 [10]	4.3L	0:34.06	+9
		Corey Sutherland		800m	800m	(0:14.70)	(0:11.26)	(0:10.98)	(0:11.09)	(0:11.25)	(0:11.72)			
10	16	PARIS AFFAIR	2	67.6	0:11.05	1:11.12 [10]	0:56.88 [7]	0:45.83 [6]	0:34.62 [6]	0:23.40 [7]	0:11.96 [7]	4.8L	0:34.62	+10
		Sean Cormack		1000m	1000m	(0:14.24)	(0:11.05)	(0:11.21)	(0:11.22)	(0:11.44)	(0:11.96)			

Scratched: Chilliwack (#9), Spill The Secret (#3), Rose Of Shiraz (#13), Cattrall (#14), The Player (#17), Resurrected (#20), Shore To Happen (#21), Heyoka (#8)

Report Created: Sat 8 February 2025 19:00 GMT+1 (Note: Timing is based on position data)

[] Ranking at each section and finish No data available at this section

NA No data available SCN Saddle cloth number DNF Did not finish Did not track

DNT





## Aquis Park Gold Coast QLD Professional Race 8: THANK YOU MICHAEL CAHILL BENCHMARK 65 Handicap - 1200m



08 February 2025 - 18:40

Track Rating: Soft 5, Weather: Fine, Rail Position: +5m 900m-W/Post; +3m Remainder

Section Field		3				Overall 1:10.16 (0:13.86)	1000m 0:56.30 (0:11.00)	800m 0:45.30 (0:11.10)	600m 0:34.20 (0:11.04)	400m 0:23.16 (0:11.23)	200m 0:11.93 (0:11.93)		Last 600m 0:34.20	
Rank	TAB	Horse/Jockey	Barrier	Top Speed [km/h]	Fastest Section							Margin		Distance Travelled [m]
11	10	PALANTUS	12	66.1	0:11.15	1:11.31 [11]	0:56.79 [11]	0:45.42 [11]	0:34.21 [12]	0:23.06 [12]	0:11.82 [12]	5.8L	0:34.21	+6
		Ryan Wiggins		1000m	600m	(0:14.52)	(0:11.37)	(0:11.21)	(0:11.15)	(0:11.24)	(0:11.82)			
12	12	ARANUI LASS	8	66.6	0:11.15	1:11.80 [12]	0:57.53 [8]	0:46.38 [7]	0:35.20 [7]	0:23.78 [9]	0:12.34 [11]	8.6L	0:35.20	+10
		Dylan Turner		Overall	1000m	(0:14.27)	(0:11.15)	(0:11.18)	(0:11.42)	(0:11.44)	(0:12.34)			
13	11	ROYAL HARD HAT	13	65.8	0:11.17	1:12.31 [13]	0:57.56 [13]	0:46.38 [12]	0:35.21 [13]	0:23.94 [13]	0:12.18 [13]	11.6L	0:35.21	+1
		Danny Peisley		800m	800m	(0:14.75)	(0:11.18)	(0:11.17)	(0:11.27)	(0:11.76)	(0:12.18)			

Scratched: Chilliwack (#9), Spill The Secret (#3), Rose Of Shiraz (#13), Cattrall (#14), The Player (#17), Resurrected (#20), Shore To Happen (#21), Heyoka (#8)







Horse/Jockey Name	Smart Recognition
Final Rank	1
Fastest Section Time (Section)	0:11.02 (1000m)
Top Speed [km/h] (Section)	67.0 (Overall)
Race State	Finished



Race 8: THANK YOU MICHAEL CAHILL BENCHMARK 65 Handicap - 1200m



08 February 2025 - 18:40

Track Rating: Soft 5, Weather: Fine, Rail Position: +5m 900m-W/Post; +3m Remainder

Section	Overall	1000m	800m	600m	400m	200m						
Section Times	1:10.16 [1] (0:13.89)	0:56.27 [2] (0:11.02)	0:45.25 [2] (0:11.06)	0:34.19 [2] (0:11.03)	0:23.16 [1] (0:11.23)	0:11.93 [1] (0:11.93)						
verage Speed [km/h]	51.9	65.3	64.7	65.0	64.0	60.5						
Top Speed [km/h]	67.0	66.8	65.8	66.0	64.9	63.1		·	·			
Avg. Dist. to Rail [m]	2.4	0.9	1.0	1.1	0.3	0.4						
vg. Stride Freq. [Hz]	2.4	2.3	2.3	2.4	2.4	2.3						
vg. Stride Length [m]	6.8	7.8	7.8	7.7	7.4	7.3						
5 - 10 - 15 - 20 -		65.			64.7		65		64		60.5	- 80 0 0 0 0 0 0 0 0 0 0 0 0 0 0 0 0 0 0
1000m	900m	800	m .	700m	600m	500m	400m	300m	200m	100m	0m	
2.5 - 2.4 2 - 1.5 - 6.8 1 - 0.5 - 0		7	.8		7.8		7.7		7.4		7.3	- 6 G

500m

400m

300m

200m

Report Created: Sat 8 February 2025 19:00 GMT+10

900m

800m

700m

600m

[] Ranking at each section and finish

-:--- No data available at this section

1000m

NA No data available



0m



Horse/Jockey Name	Pungo
Final Rank	2
Fastest Section Time (Section)	0:11.04 (600m)
Top Speed [km/h] (Section)	66.2 (Overall)
Race State	Finished



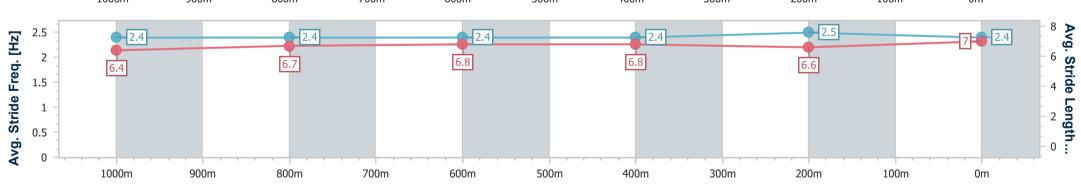
#### Race 8: THANK YOU MICHAEL CAHILL BENCHMARK 65 Handicap - 1200m



08 February 2025 - 18:40

Track Rating: Soft 5, Weather: Fine, Rail Position: +5m 900m-W/Post; +3m Remainder

									<b>VV</b> // OS	ot, •om Reman	iuui		
Section	Overall	1000m	800m	600m	400m	200m							
Section Times	1:10.37 [2] (0:13.92)	0:56.45 [3] (0:11.12)	0:45.33 [3] (0:11.10)	0:34.23 [3] (0:11.04)	0:23.19 [3] (0:11.13)	0:12.06 [2] (0:12.06)							
Average Speed [km/h]	51.6	64.8	64.5	65.0	64.7	59.7							
Top Speed [km/h]	66.2	65.8	65.1	65.8	65.6	63.0							
Avg. Dist. to Rail [m]	2.0	1.0	0.9	1.0	2.0	4.8							
Avg. Stride Freq. [Hz]	2.4	2.4	2.4	2.4	2.5	2.4							
Avg. Stride Length [m]	6.4	6.7	6.8	6.8	6.6	7.0							
0 - 5 - 10 - 15 - 20 -		64.	8		64.5		65		[	64.7		59.7	80 - 60 - 40 - 20
1000m	900m	800	)m	700m	600m	500m	400m	300m	1 2	200m	100m	0m	



Report Created: Sat 8 February 2025 19:00 GMT+10

[] Ranking at each section and finish

-:--- No data available at this section





Horse/Jockey Name	Born Fearless
Final Rank	3
Fastest Section Time (Section)	0:11.00 (600m)
Top Speed [km/h] (Section)	66.7 (400m)
Race State	Finished



Race 8: THANK YOU MICHAEL CAHILL BENCHMARK 65 Handicap - 1200m



08 February 2025 - 18:40

300m

200m

Track Rating: Soft 5, Weather: Fine, Rail Position: +5m 900m-W/Post; +3m Remainder

Section	Overall	1000m	800m	600m	400m	200m						
Section Times	1:10.41 [3] (0:14.23)	0:56.18 [6] (0:11.34)	0:44.84 [8] (0:11.15)	0:33.69 [8] (0:11.00)	0:22.69 [6] (0:11.03)	0:11.66 [5] (0:11.66)						
/erage Speed [km/h]	50.4	63.9	64.6	65.7	65.8	61.7						
Top Speed [km/h]	65.4	65.9	65.5	66.5	66.7	64.2						
vg. Dist. to Rail [m]	0.6	1.4	0.5	1.2	6.1	6.5						
vg. Stride Freq. [Hz]	2.3	2.4	2.4	2.4	2.5	2.4						
g. Stride Length [m]	6.8	7.5	7.6	7.7	7.4	7.2						
0 5 10 15 20		8			8		65.7		5		61.7	- 8 - 6 - 4 - 2
1000m	900m	800	)m	700m	600m	500m	400m	300m	200m	100m	0m	
2.5 2 1.5 1 - 0.5		7	.5		7.6		7.7		7.4		7.2	-

500m

400m

Report Created: Sat 8 February 2025 19:00 GMT+10

900m

800m

700m

600m

[] Ranking at each section and finish

-:--- No data available at this section

1000m

NA No data available



0m



# Horse/Jockey Name Elected Final Rank 4 Fastest Section Time (Section) 0:11.00 (1000m) Top Speed [km/h] (Section) 66.7 (1000m) Race State Finished



#### Aguis Park Gold Coast QLD Professional

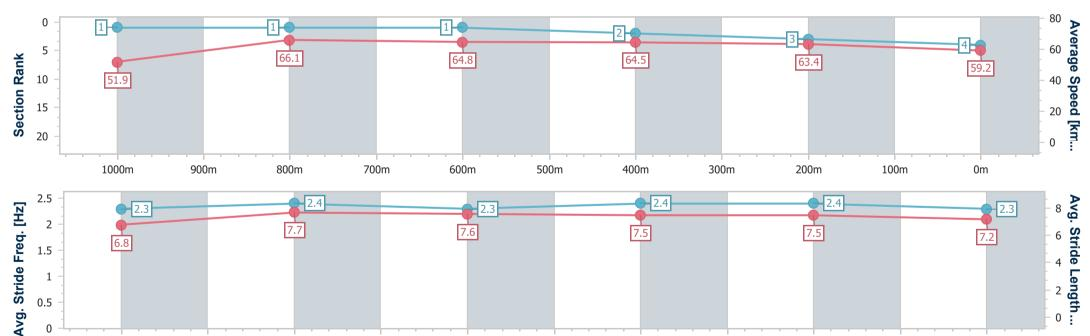
#### Race 8: THANK YOU MICHAEL CAHILL BENCHMARK 65 Handicap - 1200m



08 February 2025 - 18:40

Track Rating: Soft 5, Weather: Fine, Rail Position: +5m 900m-W/Post; +3m Remainder

Section	Overall	1000m	800m	600m	400m	200m
Section Times	1:10.73 [4] (0:13.86)	0:56.87 [1] (0:11.00)	0:45.87 [1] (0:11.10)	0:34.77 [1] (0:11.21)	0:23.56 [2] (0:11.34)	0:12.22 [3] (0:12.22)
Average Speed [km	/h] 51.9	66.1	64.8	64.5	63.4	59.2
Top Speed [km/h]	66.0	66.7	65.7	66.4	64.8	61.1
Avg. Dist. to Rail [r	n] 4.6	1.7	0.6	0.6	1.7	1.7
Avg. Stride Freq. [F	[z] 2.3	2.4	2.3	2.4	2.4	2.3
Avg. Stride Length	[m] 6.8	7.7	7.6	7.5	7.5	7.2



500m

400m

300m

200m

Report Created: Sat 8 February 2025 19:00 GMT+10

900m

800m

700m

600m

[] Ranking at each section and finish

-:--- No data available at this section

1000m

NA No data available



0m

100m

Page 6/15



Horse/Jockey Name	Demon Delivera
Final Rank	5
Fastest Section Time (Section)	0:11.09 (600m)
Top Speed [km/h] (Section)	66.8 (Overall)
Race State	Finished



400m

300m

200m

#### **Aquis Park Gold Coast QLD Professional**

#### Race 8: THANK YOU MICHAEL CAHILL BENCHMARK 65 Handicap - 1200m



08 February 2025 - 18:40

Track Rating: Soft 5, Weather: Fine, Rail Position: +5m 900m-W/Post; +3m Remainder

Section	Overall	1000m	800m	600m	400m	200m						
Section Times	1:10.79 [5] (0:14.49)	0:56.30 [9] (0:11.15)	0:45.15 [10] (0:11.24)	0:33.91 [9] (0:11.09)	0:22.82 [8] (0:11.20)	0:11.62 [8] (0:11.62)						
Average Speed [km/h]	49.6	64.8	64.3	65.2	64.5	61.9						
Top Speed [km/h]	66.8	66.4	65.4	66.2	65.1	63.4		'	'			
Avg. Dist. to Rail [m]	5.2	1.2	0.9	0.6	1.6	0.8						
Avg. Stride Freq. [Hz]	2.2	2.2	2.2	2.3	2.3	2.2						
Avg. Stride Length [m]	6.8	7.7	7.7	7.7	7.8	7.6						
0 5 49.6 9 10 15 20 20 20 20 20 20 20 20 20 20 20 20 20		10			9		8		8		5	80 Average Speed [km
1000m	900m	800	)m :	700m	600m	500m	400m	300m	200m	100m	0m	
2.5 <b>Example 1</b> 2.2 <b>Example 2</b> 2.5 <b>Example 3</b> 2.5 <b>Example 2</b> 2.5 <b>Example 3</b> 2.5 <b>Example 4</b> 2.5 <b>Example 5</b>		7	2.2		7.7		7.7		7.8		7.6	Avg. Stride Length

500m

Report Created: Sat 8 February 2025 19:00 GMT+10

900m

800m

700m

600m

[] Ranking at each section and finish

-:--- No data available at this section

1000m

NA No data available



0m



Horse/Jockey Name	The Wolf
Final Rank	6
Fastest Section Time (Section)	0:11.15 (1000m)
Top Speed [km/h] (Section)	66.8 (800m)
Race State	Finished



#### Race 8: THANK YOU MICHAEL CAHILL BENCHMARK 65 Handicap - 1200m



08 February 2025 - 18:40

300m

200m

Track Rating: Soft 5, Weather: Fine, Rail Position: +5m 900m-W/Post; +3m Remainder

• "		4000			400						
Section	Overall	1000m	800m	600m	400m	200m					
Section Times	1:10.82 [6] (0:14.09)	0:56.73 [5] (0:11.15)	0:45.58 [5] (0:11.17)	0:34.41 [5] (0:11.19)	0:23.22 [5] (0:11.25)	0:11.97 [6] (0:11.97)					
Average Speed [km/h]	51.2	64.7	64.7	65.1	64.3	60.0					
Top Speed [km/h]	65.7	66.5	66.8	66.1	65.9	63.2					
Avg. Dist. to Rail [m]	0.8	1.6	1.3	1.8	5.4	6.4					
Avg. Stride Freq. [Hz]	2.4	2.4	2.3	2.4	2.4	2.3					
Avg. Stride Length [m]	6.6	7.6	7.7	7.7	7.4	7.1					
0 5 10 15 20		5			5		5	6		6	- 40 per 20 - 20 - 20 - 0
1000m	900m	800	2.4	700m	600m	500m	400m	300m 200	2.4	0m	8 8
2.4 2 - 1.5 - 6.6 1 - 0.5 - 0		<u> </u>	.6		7.7		7.7	<u> </u>	7.4	7.1	- 6 G

500m

400m

Report Created: Sat 8 February 2025 19:00 GMT+10

900m

800m

700m

600m

[] Ranking at each section and finish

-:--- No data available at this section

1000m

NA No data available



0m



Horse/Jockey Name	Mio Sorrento
Final Rank	7
Fastest Section Time (Section)	0:11.13 (400m)
Top Speed [km/h] (Section)	66.6 (1000m)
Race State	Finished



Race 8: THANK YOU MICHAEL CAHILL BENCHMARK 65 Handicap - 1200m



08 February 2025 - 18:40

Track Rating: Soft 5, Weather: Fine, Rail Position: +5m 900m-W/Post; +3m Remainder



Report Created: Sat 8 February 2025 19:00 GMT+10

[] Ranking at each section and finish

-:--.- No data available at this section





Horse/Jockey Name	Caxton Lass
Final Rank	8
Fastest Section Time (Section)	0:11.01 (1000m)
Top Speed [km/h] (Section)	66.9 (1000m)
Race State	Finished



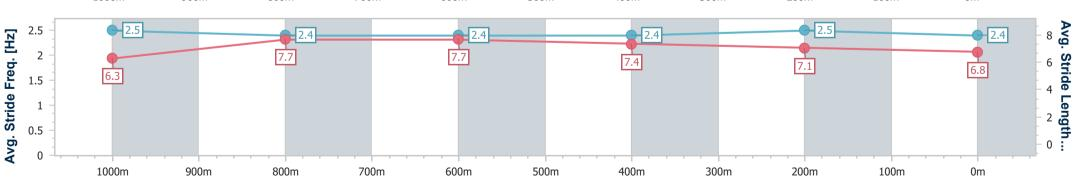
#### Race 8: THANK YOU MICHAEL CAHILL BENCHMARK 65 Handicap - 1200m



08 February 2025 - 18:40

Track Rating: Soft 5, Weather: Fine, Rail Position: +5m 900m-W/Post; +3m Remainder

Section	Overall	1000m	800m	600m	400m	200m						
Section Times	1:10.91 [8] (0:14.05)	0:56.86 [4] (0:11.01)	0:45.85 [4] (0:11.14)	0:34.71 [4] (0:11.14)	0:23.57 [4] (0:11.39)	0:12.18 [4] (0:12.18)						
Average Speed [km/h]	51.5	65.6	64.8	65.0	63.5	58.9						
Top Speed [km/h]	66.2	66.9	65.3	65.8	64.5	61.1			·			
Avg. Dist. to Rail [m]	3.8	1.3	1.0	0.9	3.6	3.9						
Avg. Stride Freq. [Hz]	2.5	2.4	2.4	2.4	2.5	2.4						
Avg. Stride Length [m]	6.3	7.7	7.7	7.4	7.1	6.8						
0 - Section Rank 10 - 51.5 15 - 20 - 51.5		4	6		4		4		63.5		58.9	Average Speed [km
1000m	900m	800	m	700m	600m	500m	400m	300m	200m	100m	0m	



Report Created: Sat 8 February 2025 19:00 GMT+10

[] Ranking at each section and finish

-:--- No data available at this section

NA No data available



Page 10/15



Horse/Jockey Name	Genetic Freak
Final Rank	9
Fastest Section Time (Section)	0:10.98 (800m)
Top Speed [km/h] (Section)	66.1 (800m)
Race State	Finished



Race 8: THANK YOU MICHAEL CAHILL BENCHMARK 65 Handicap - 1200m



08 February 2025 - 18:40

Track Rating: Soft 5, Weather: Fine, Rail Position: +5m 900m-W/Post; +3m Remainder

										ot, -om rteman			
Section	Overall	1000m	800m	600m	400m	200m							
Section Times	1:11.00 [9] (0:14.70)	0:56.30 [12] (0:11.26)	0:45.04 [13] (0:10.98)	0:34.06 [11] (0:11.09)	0:22.97 [10] (0:11.25)	0:11.72 [10] (0:11.72)							
Average Speed [km/h]	48.8	64.7	66.0	65.7	64.5	61.4							
Top Speed [km/h]	63.1	65.4	66.1	65.9	65.5	63.4							
Avg. Dist. to Rail [m]	9.3	2.1	2.2	2.2	9.6	13.9							
Avg. Stride Freq. [Hz]	2.2	2.4	2.4	2.5	2.5	2.4							
vg. Stride Length [m]	6.5	6.6	7.2	7.2	7.3	6.7							
0 - 48.8 10 - 15 - 12 20 - 1000m	900m	13		700m	66 11 600m	500m	65.7 10 400m	300		64.5 10 200m	100m	9	80 - 60 - 40 _ - 20
	900111			700111		300111	400111			2.5	100111	0m	
2.5 2 1.5 1 0.5		6	2.4		7.2		7.2			7.3		6.7	- 8 - 6 - 4 - 2
1000m	900m	n 80	0m	700m	600m	500m	400m	30	0m	200m	100m	0m	-

Report Created: Sat 8 February 2025 19:00 GMT+10

[] Ranking at each section and finish

-:--- No data available at this section





Horse/Jockey Name	Paris Affair
Final Rank	10
Fastest Section Time (Section)	0:11.05 (1000m)
Top Speed [km/h] (Section)	67.6 (1000m)
Race State	Finished



Race 8: THANK YOU MICHAEL CAHILL BENCHMARK 65 Handicap - 1200m



08 February 2025 - 18:40

Track Rating: Soft 5, Weather: Fine, Rail Position: +5m 900m-W/Post; +3m Remainder

Section	Overall	1000m	800m	600m	400m	200m						
Section Times	1:11.12 [10] (0:14.24)	0:56.88 [7] (0:11.05)	0:45.83 [6] (0:11.21)	0:34.62 [6] (0:11.22)	0:23.40 [7] (0:11.44)	0:11.96 [7] (0:11.96)						
Average Speed [km/h]	50.6	66.0	65.0	65.0	63.0	60.2						
Top Speed [km/h]	66.7	67.6	66.2	65.8	64.0	62.2						
Avg. Dist. to Rail [m]	1.9	2.6	3.2	2.0	5.1	4.2						
Avg. Stride Freq. [Hz]	2.3	2.4	2.3	2.3	2.3	2.2						
Avg. Stride Length [m]	6.7	7.7	7.8	7.8	7.7	7.6						
0 - 5 - 7 - 7 - 7 - 7 - 7 - 7 - 7 - 7 - 7		6	5		65		7		7		60.2	80 Average Speed [km
1000m	900m	800	)m	700m	600m	500m	400m	300m	200m	100m	0m	
2.5 - 2.3 - 2.3 - 2.3 - 2.3 - 2.3 - 2.3 - 2.3 - 2.3 - 2.3 - 2.3 - 2.3 - 2.3 - 2.3 - 2.3 - 2.3 - 2.3 - 2.3 - 2.3 - 2.3 - 2.3 - 2.3 - 2.3 - 2.3 - 2.3 - 2.3 - 2.3 - 2.3 - 2.3 - 2.3 - 2.3 - 2.3 - 2.3 - 2.3 - 2.3 - 2.3 - 2.3 - 2.3 - 2.3 - 2.3 - 2.3 - 2.3 - 2.3 - 2.3 - 2.3 - 2.3 - 2.3 - 2.3 - 2.3 - 2.3 - 2.3 - 2.3 - 2.3 - 2.3 - 2.3 - 2.3 - 2.3 - 2.3 - 2.3 - 2.3 - 2.3 - 2.3 - 2.3 - 2.3 - 2.3 - 2.3 - 2.3 - 2.3 - 2.3 - 2.3 - 2.3 - 2.3 - 2.3 - 2.3 - 2.3 - 2.3 - 2.3 - 2.3 - 2.3 - 2.3 - 2.3 - 2.3 - 2.3 - 2.3 - 2.3 - 2.3 - 2.3 - 2.3 - 2.3 - 2.3 - 2.3 - 2.3 - 2.3 - 2.3 - 2.3 - 2.3 - 2.3 - 2.3 - 2.3 - 2.3 - 2.3 - 2.3 - 2.3 - 2.3 - 2.3 - 2.3 - 2.3 - 2.3 - 2.3 - 2.3 - 2.3 - 2.3 - 2.3 - 2.3 - 2.3 - 2.3 - 2.3 - 2.3 - 2.3 - 2.3 - 2.3 - 2.3 - 2.3 - 2.3 - 2.3 - 2.3 - 2.3 - 2.3 - 2.3 - 2.3 - 2.3 - 2.3 - 2.3 - 2.3 - 2.3 - 2.3 - 2.3 - 2.3 - 2.3 - 2.3 - 2.3 - 2.3 - 2.3 - 2.3 - 2.3 - 2.3 - 2.3 - 2.3 - 2.3 - 2.3 - 2.3 - 2.3 - 2.3 - 2.3 - 2.3 - 2.3 - 2.3 - 2.3 - 2.3 - 2.3 - 2.3 - 2.3 - 2.3 - 2.3 - 2.3 - 2.3 - 2.3 - 2.3 - 2.3 - 2.3 - 2.3 - 2.3 - 2.3 - 2.3 - 2.3 - 2.3 - 2.3 - 2.3 - 2.3 - 2.3 - 2.3 - 2.3 - 2.3 - 2.3 - 2.3 - 2.3 - 2.3 - 2.3 - 2.3 - 2.3 - 2.3 - 2.3 - 2.3 - 2.3 - 2.3 - 2.3 - 2.3 - 2.3 - 2.3 - 2.3 - 2.3 - 2.3 - 2.3 - 2.3 - 2.3 - 2.3 - 2.3 - 2.3 - 2.3 - 2.3 - 2.3 - 2.3 - 2.3 - 2.3 - 2.3 - 2.3 - 2.3 - 2.3 - 2.3 - 2.3 - 2.3 - 2.3 - 2.3 - 2.3 - 2.3 - 2.3 - 2.3 - 2.3 - 2.3 - 2.3 - 2.3 - 2.3 - 2.3 - 2.3 - 2.3 - 2.3 - 2.3 - 2.3 - 2.3 - 2.3 - 2.3 - 2.3 - 2.3 - 2.3 - 2.3 - 2.3 - 2.3 - 2.3 - 2.3 - 2.3 - 2.3 - 2.3 - 2.3 - 2.3 - 2.3 - 2.3 - 2.3 - 2.3 - 2.3 - 2.3 - 2.3 - 2.3 - 2.3 - 2.3 - 2.3 - 2.3 - 2.3 - 2.3 - 2.3 - 2.3 - 2.3 - 2.3 - 2.3 - 2.3 - 2.3 - 2.3 - 2.3 - 2.3 - 2.3 - 2.3 - 2.3 - 2.3 - 2.3 - 2.3 - 2.3 - 2.3 - 2.3 - 2.3 - 2.3 - 2.3 - 2.3 - 2.3 - 2.3 - 2.3 - 2.3 - 2.3 - 2.3 - 2.3 - 2.3 - 2.3 - 2.3 - 2.3 - 2.3 - 2.3 - 2.3 - 2.3 - 2.3 - 2.3 - 2.3 - 2.3 - 2.3 - 2.3 - 2.3 - 2.3 - 2.3 - 2.3 - 2.3 - 2.3 - 2.3 - 2.3 - 2.3 - 2.3 - 2.3 - 2.3 - 2.3 - 2.3 - 2.3 - 2.3 - 2.3 - 2.3 - 2.3 - 2.3 - 2.3 - 2.3 - 2.3 - 2.3 - 2.3 - 2.3 - 2.3 - 2.3 - 2.3 -		7	.7		7.8		7.8		7.7		7.6	Avg. Stride Length

500m

400m

300m

200m

Report Created: Sat 8 February 2025 19:00 GMT+10

900m

800m

700m

600m

[] Ranking at each section and finish

-:--- No data available at this section

1000m

NA No data available



0m



Horse/Jockey Name	Palantus
Final Rank	11
Fastest Section Time (Section)	0:11.15 (600m)
Top Speed [km/h] (Section)	66.1 (1000m)
Race State	Finished

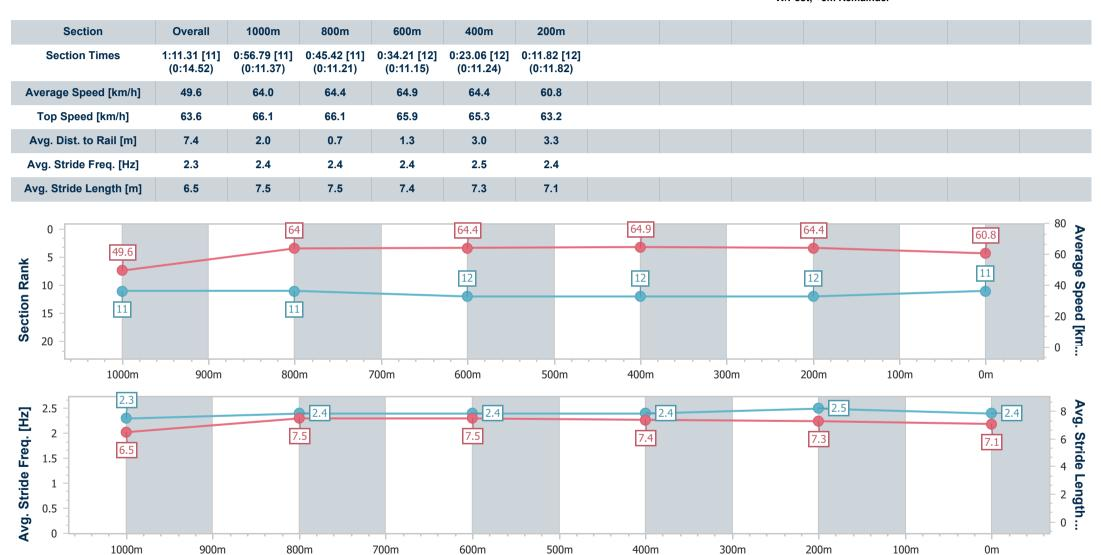


Race 8: THANK YOU MICHAEL CAHILL BENCHMARK 65 Handicap - 1200m



08 February 2025 - 18:40

Track Rating: Soft 5, Weather: Fine, Rail Position: +5m 900m-W/Post; +3m Remainder



Report Created: Sat 8 February 2025 19:00 GMT+10

[] Ranking at each section and finish

-:--- No data available at this section





Horse/Jockey Name	Aranui Lass
Final Rank	12
Fastest Section Time (Section)	0:11.15 (1000m)
Top Speed [km/h] (Section)	66.6 (Overall)
Race State	Finished



Race 8: THANK YOU MICHAEL CAHILL BENCHMARK 65 Handicap - 1200m



08 February 2025 - 18:40

Track Rating: Soft 5, Weather: Fine, Rail Position: +5m 900m-W/Post; +3m Remainder

Section	Overall	1000m	800m	600m	400m	200m						
Section Times	1:11.80 [12] (0:14.27)	0:57.53 [8] (0:11.15)	0:46.38 [7] (0:11.18)	0:35.20 [7] (0:11.42)	0:23.78 [9] (0:11.44)	0:12.34 [11] (0:12.34)						
Average Speed [km/h]	50.6	65.3	64.7	64.4	63.1	58.3						
Top Speed [km/h]	66.6	66.4	65.9	65.6	65.0	61.4						
Avg. Dist. to Rail [m]	3.5	2.2	1.8	3.2	5.4	5.4						
Avg. Stride Freq. [Hz]	2.3	2.4	2.3	2.4	2.3	2.2						
Avg. Stride Length [m]	6.6	7.6	7.7	7.6	7.5	7.3						
0 - 5 - 50.6 8 - 10 - 15 - 20 - 20 - 20 - 20 - 20 - 20 - 20 - 2		7	3		7		9	[6	11		58.3	80 Average Speed [km
2.5 2 1.5 0.5 0	900m	800	0m 2.4	700m	600m	500m	400m  2.4  7.6	300m 2	2.3 7.5	100m	0m 2.2 7.3	Avg. Stride Length

500m

400m

300m

200m

Report Created: Sat 8 February 2025 19:00 GMT+10

900m

800m

700m

600m

[] Ranking at each section and finish

-:--- No data available at this section

1000m

NA No data available



0m



Horse/Jockey Name	Royal Hard Hat
Final Rank	13
Fastest Section Time (Section)	0:11.17 (800m)
Top Speed [km/h] (Section)	65.8 (800m)
Race State	Finished



Race 8: THANK YOU MICHAEL CAHILL BENCHMARK 65 Handicap - 1200m



08 February 2025 - 18:40

Track Rating: Soft 5, Weather: Fine, Rail Position: +5m 900m-W/Post; +3m Remainder

Section Section Times	Overall 1:12.31 [13] (0:14.75)	1000m 0:57.56 [13] (0:11.18)	800m 0:46.38 [12] (0:11.17)	600m 0:35.21 [13] (0:11.27)	400m 0:23.94 [13] (0:11.76)	200m 0:12.18 [13] (0:12.18)						
Average Speed [km	/h] 48.9	64.3	64.3	63.5	61.5	59.0						
Top Speed [km/h	63.9	64.8	65.8	64.9	62.8	60.4	'					
Avg. Dist. to Rail [	n] 7.5	0.9	0.7	0.5	1.2	0.6						
Avg. Stride Freq. [l	iz] 2.3	2.4	2.3	2.4	2.3	2.2						
Avg. Stride Length	[m] 6.5	7.4	7.6	7.5	7.4	7.3						
0 - Cotion Rank 10 - 15 - 13 - 13 - 13 - 13 - 13 - 13 - 13		12	2		13		63.5		13		13	80 Average Speed [km
1000	)m 900m	800	)m	700m	600m	500m	400m	300m	200m	100m	0m	
± 2 -	2.3	7	2.4		7.6		7.5		7.4		7.3	Avg. Stride Length

500m

400m

300m

200m

Report Created: Sat 8 February 2025 19:00 GMT+10

900m

800m

700m

600m

[] Ranking at each section and finish

-:--- No data available at this section

1000m

NA No data available



0m