

Doomben QLD Professional

Race 4: STRADBROKE SEASON BOOK NOW Class 1 Plate - 1200m

08 February 2025 - 14:03



Track Rating: Good 4, Weather: Fine, Rail Position: +2m Entire

Secti Field		s				Overall 1:08.19 (0:13.02)	1000m 0:55.17 (0:10.37)	800m 0:44.80 (0:10.86)	600m 0:33.94 (0:10.89)	400m 0:23.05 (0:11.16)	200m 0:11.89 (0:11.89)		Last 600m 0:33.94	
Rank	ТА	B Horse/Jockey	Barrier	Top Speed [km/h]	Fastest Section							Margin		Distance Travelled [m]
1	15	SURPRISE HONEY	5	70.3	0:10.44	1:08.19 [1]	0:55.01 [3]	0:44.57 [3]	0:33.70 [3]	0:22.85 [3]	0:11.89 [1]	1:08.19	0:33.70	
		Emily Lang		1000m	1000m	(0:13.18)	(0:10.44)	(0:10.87)	(0:10.85)	(0:10.96)	(0:11.89)			
2	8	WINSOME STAR	3	69.7	0:10.52	1:08.56 [2]	0:54.71 [11]	0:44.19 [9]	0:33.44 [7]	0:22.65 [7]	0:11.76 [5]	2.17L	0:33.44	-6
		Samantha Collett		Overall	1000m	(0:13.85)	(0:10.52)	(0:10.75)	(0:10.79)	(0:10.89)	(0:11.76)			
3	13	MIST OF DAWN	9	72.3	0:10.69	1:08.66 [3]	0:55.25 [6]	0:44.56 [6]	0:33.77 [6]	0:22.84 [6]	0:11.85 [6]	2.79L	0:33.77	+2
		Ron Stewart		Overall	1000m	(0:13.41)	(0:10.69)	(0:10.79)	(0:10.93)	(0:10.99)	(0:11.85)			
4	6	SER JOH	7	72.0	0:10.42	1:08.68 [4]	0:55.66 [1]	0:45.24 [2]	0:34.43 [1]	0:23.54 [1]	0:12.35 [2]	2.92L	0:34.43	-1
		James Orman		Overall	1000m	(0:13.02)	(0:10.42)	(0:10.81)	(0:10.89)	(0:11.19)	(0:12.35)			
5	18	EXTREME SPIRIT	8	69.1	0:10.64	1:08.85 [5]	0:54.76 [12]	0:44.12 [12]	0:33.43 [12]	0:22.42 [12]	0:11.54 [10]	3.9L	0:33.43	+0
		Vlad Duric		1000m	1000m	(0:14.09)	(0:10.64)	(0:10.69)	(0:11.01)	(0:10.88)	(0:11.54)			
6	5	PRE EMINENCE	10	69.7	0:10.60	1:09.06 [6]	0:55.82 [4]	0:45.22 [4]	0:34.43 [4]	0:23.52 [4]	0:12.40 [4]	5.11L	0:34.43	+4
		Martin Harley		1000m	1000m	(0:13.24)	(0:10.60)	(0:10.79)	(0:10.91)	(0:11.12)	(0:12.40)			
7	2	MERCIAN	14	69.6	0:10.76	1:09.12 [7]	0:55.46 [9]	0:44.70 [10]	0:33.76 [11]	0:22.76 [11]	0:11.83 [9]	5.5L	0:33.76	+6
		Georgina Cartwright		1000m	1000m	(0:13.66)	(0:10.76)	(0:10.94)	(0:11.00)	(0:10.93)	(0:11.83)			
8	3	MR CALEB	1	70.2	0:10.44	1:09.16 [8]	0:55.67 [7]	0:45.23 [5]	0:34.46 [5]	0:23.46 [5]	0:12.23 [7]	5.74L	0:34.46	+1
		Cody Collis		1000m	1000m	(0:13.49)	(0:10.44)	(0:10.77)	(0:11.00)	(0:11.23)	(0:12.23)			
9	7	VINDICTA	11	71.1	0:10.36	1:09.39 [9]	0:56.36 [2]	0:46.00 [1]	0:35.12 [2]	0:24.11 [2]	0:12.75 [3]	7.06L	0:35.12	+4
		Jake Bayliss		Overall	1000m	(0:13.03)	(0:10.36)	(0:10.88)	(0:11.01)	(0:11.36)	(0:12.75)			
10	9	ECCLESTONE	12	68.1	0:10.85	1:09.41 [10]	0:56.01 [5]	0:45.16 [7]	0:34.28 [8]	0:23.30 [8]	0:12.24 [8]	7.19L	0:34.28	+6
		Ryan Maloney		Overall	1000m	(0:13.40)	(0:10.85)	(0:10.88)	(0:10.98)	(0:11.06)	(0:12.24)			

Scratched: Cattrall (#19), Wanganeen (#11), Indaza (#12), Dibba Dobba (#20), Palantus (#4), Our Drummer (#21), Zheng You (#16), Ready To Ignite (#10), The Player (#17)

Report Created: Sat 8 February 2025 14:31 GMT+1 (Note: Timing is based on position data)

- [] Ranking at each section and finish
- -:---- No data available at this section
- NA No data available

- SCN Saddle cloth number DNF Did not finish
 - NT Did not finis
- **DNT** Did not track





Doomben QLD Professional

Race 4: STRADBROKE SEASON BOOK NOW Class 1 Plate - 1200m

08 February 2025 - 14:03



Track Rating: Good 4, Weather: Fine, Rail Position: +2m Entire

Sectio Field						Overall 1:08.19 (0:13.02)	1000m 0:55.17 (0:10.37)	800m 0:44.80 (0:10.86)	600m 0:33.94 (0:10.89)	400m 0:23.05 (0:11.16)	200m 0:11.89 (0:11.89)		Last 600m 0:33.94	
Rank	TAB	Horse/Jockey	Barrier	Top Speed [km/h]	Fastest Section							Margin		Distance Travelled [m]
11	14	BREEZIN'	21	69.9	0:10.70	1:09.81 [11]	0:56.04 [10]	0:45.34 [11]	0:34.51 [10]	0:23.50 [9]	0:12.29 [11]	9.53L	0:34.51	+6
		Nikita Beriman		1000m	1000m	(0:13.77)	(0:10.70)	(0:10.83)	(0:11.01)	(0:11.21)	(0:12.29)			
12	1	BORRELLI	2	68.9	0:10.75	1:10.73 [12]	0:57.22 [8]	0:46.47 [8]	0:35.48 [9]	0:24.41 [10]	0:13.01 [12]	14.98L	0:35.48	+4
		Michael Rodd		Overall	1000m	(0:13.51)	(0:10.75)	(0:10.99)	(0:11.07)	(0:11.40)	(0:13.01)			

Scratched: Cattrall (#19), Wanganeen (#11), Indaza (#12), Dibba Dobba (#20), Palantus (#4), Our Drummer (#21), Zheng You (#16), Ready To Ignite (#10), The Player (#17)

Report Created: Sat 8 February 2025 14:31 GMT+1 (Note: Timing is based on position data)

- [] Ranking at each section and finish
- -:--- No data available at this section

NA No data available

SCN Saddle cloth number DNF Did not finish

DNT Did not track



Page 2/14

Horse/Jockey Name	Surprise Honey
Final Rank	1
Fastest Section Time (Section)	0:10.44 (1000m)
Top Speed [km/h] (Section)	70.3 (1000m)
Race State	Finished

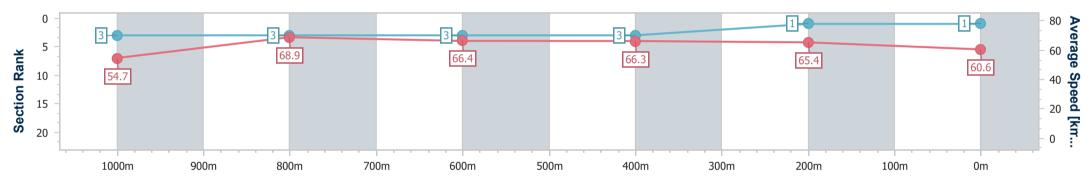


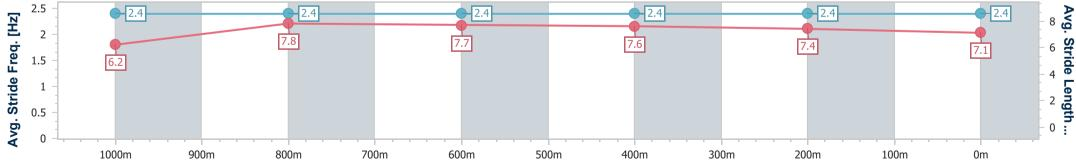


Track Rating: Good 4, Weather: Fine, Rail Position: +2m Entire

08 February 2025 - 14:03

Section	Overall	1000m	800m	600m	400m	200m			
Section Times	1:08.19 [1] (0:13.18)	0:55.01 [3] (0:10.44)	0:44.57 [3] (0:10.87)	0:33.70 [3] (0:10.85)	0:22.85 [3] (0:10.96)	0:11.89 [1] (0:11.89)			
Average Speed [km/h]	54.7	68.9	66.4	66.3	65.4	60.6			
Top Speed [km/h]	69.9	70.3	68.0	67.1	65.9	64.5			
Avg. Dist. to Rail [m]	2.7	0.4	0.3	0.5	1.3	0.7			
Avg. Stride Freq. [Hz]	2.4	2.4	2.4	2.4	2.4	2.4			
Avg. Stride Length [m]	6.2	7.8	7.7	7.6	7.4	7.1			





Report Created: Sat 8 February 2025 14:31 GMT+10

[] Ranking at each section and finish

-:--- No data available at this section

NA No data available



Page 3/14

Т

Horse/Jockey Name	Winsome Star
Final Rank	2
Fastest Section Time (Section)	0:10.52 (1000m)
Fop Speed [km/h] (Section)	69.7 (Overall)
Race State	Finished

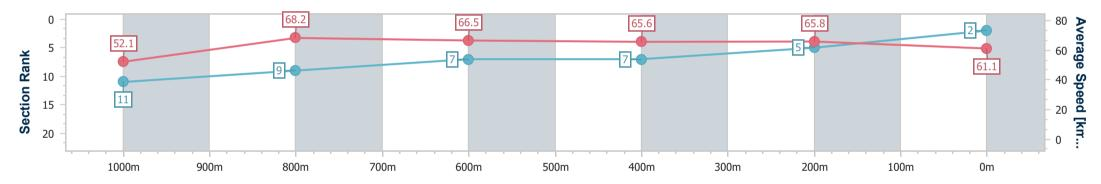


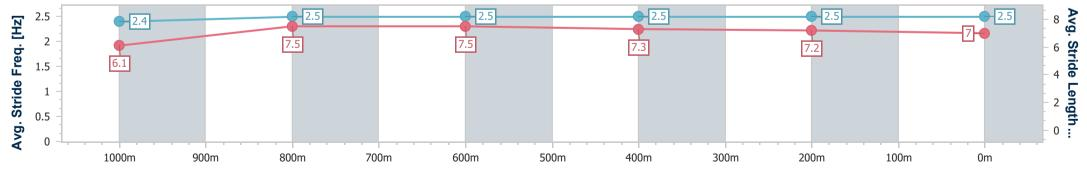


Track Rating: Good 4, Weather: Fine, Rail Position: +2m Entire

1200m

Section	Overall	1000m	800m	600m	400m	200m				
Section Times	1:08.56 [2] (0:13.85)	0:54.71 [11] (0:10.52)	0:44.19 [9] (0:10.75)	0:33.44 [7] (0:10.79)	0:22.65 [7] (0:10.89)	0:11.76 [5] (0:11.76)				
Average Speed [km/h]	52.1	68.2	66.5	65.6	65.8	61.1				
Top Speed [km/h]	69.7	69.5	67.9	66.6	66.5	64.7				
Avg. Dist. to Rail [m]	2.8	0.7	1.2	3.0	1.5	2.3				
Avg. Stride Freq. [Hz]	2.4	2.5	2.5	2.5	2.5	2.5				
Avg. Stride Length [m]	6.1	7.5	7.5	7.3	7.2	7.0				





Report Created: Sat 8 February 2025 14:31 GMT+10

Ranking at each section and finish []

No data available at this section $\{a_i^*\}_{i=1,\dots,n-1}$

No data available NA



Page 4/14

Т

Mist Of Dawn
3
0:10.69 (1000m)
72.3 (Overall)
Finished



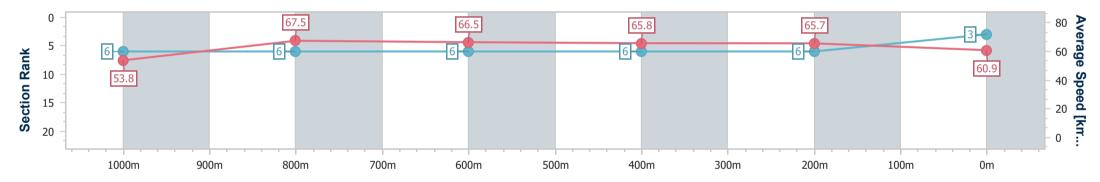


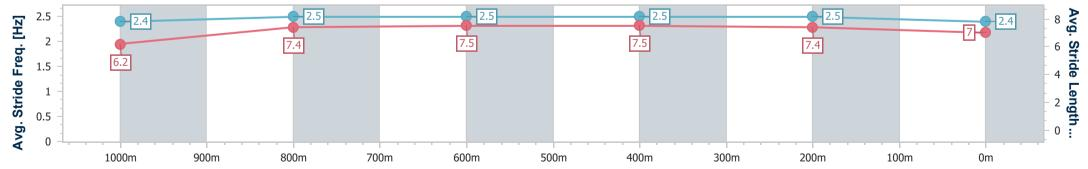
Track Rating: Good 4, Weather: Fine, Rail Position: +2m Entire

08 February 2025 - 14:03

Section	Overall	1000m	800m	600m	400m	200m			
Section Times	1:08.66 [3] (0:13.41)	0:55.25 [6] (0:10.69)	0:44.56 [6] (0:10.79)	0:33.77 [6] (0:10.93)	0:22.84 [6] (0:10.99)	0:11.85 [6] (0:11.85)			
Average Speed [km/h]	53.8	67.5	66.5	65.8	65.7	60.9			
Top Speed [km/h]	72.3	69.7	67.3	66.8	66.6	64.7			
Avg. Dist. to Rail [m]	5.4	1.2	0.2	0.3	2.5	4.8			
Avg. Stride Freq. [Hz]	2.4	2.5	2.5	2.5	2.5	2.4			
Avg. Stride Length [m]	6.2	7.4	7.5	7.5	7.4	7.0			

TAB





Report Created: Sat 8 February 2025 14:31 GMT+10

[] Ranking at each section and finish

-:--- No data available at this section

NA No data available



Page 5/14

Horse/Jockey Name	Ser Joh
Final Rank	4
Fastest Section Time (Section)	0:10.42 (1000m)
Top Speed [km/h] (Section)	72.0 (Overall)
Race State	Finished





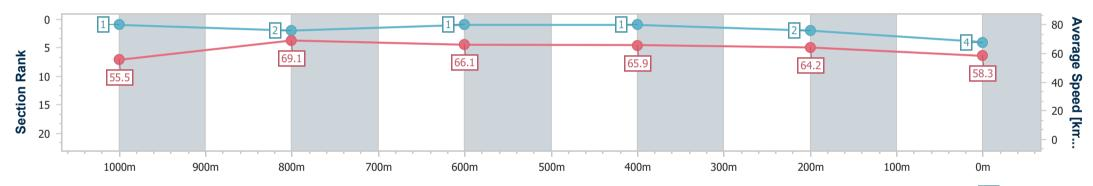
Page 6/14

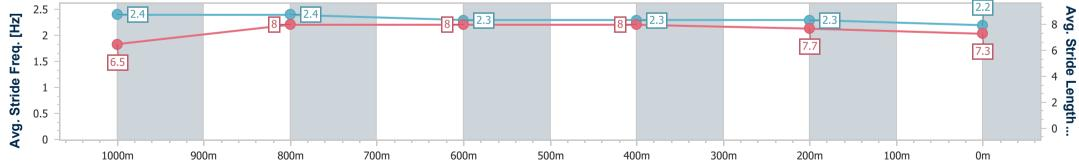
TRIPLESDATA

08 February 2025 - 14:03 Track Rating: Good 4, Weather: Fine, Rail Position: +2m Entire

data processed by

Section	Overall	1000m	800m	600m	400m	200m				
Section Times	1:08.68 [4] (0:13.02)	0:55.66 [1] (0:10.42)	0:45.24 [2] (0:10.81)	0:34.43 [1] (0:10.89)	0:23.54 [1] (0:11.19)	0:12.35 [2] (0:12.35)				
Average Speed [km/h]	55.5	69.1	66.1	65.9	64.2	58.3				
Top Speed [km/h]	72.0	71.9	67.0	66.6	65.4	61.9				
Avg. Dist. to Rail [m]	4.6	0.7	0.6	0.8	1.5	0.9				
Avg. Stride Freq. [Hz]	2.4	2.4	2.3	2.3	2.3	2.2				
Avg. Stride Length [m]	6.5	8.0	8.0	8.0	7.7	7.3				





Report Created: Sat 8 February 2025 14:31 GMT+10

[] Ranking at each section and finish

-:--- No data available at this section

NA No data available

Horse/Jockey Name	Extreme Spirit
Final Rank	5
Fastest Section Time (Section)	0:10.64 (1000m)
Top Speed [km/h] (Section)	69.1 (1000m)
Race State	Finished



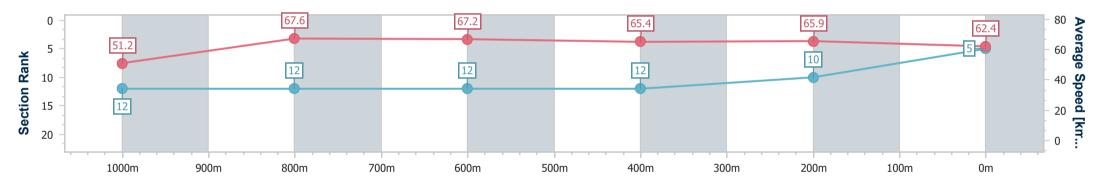


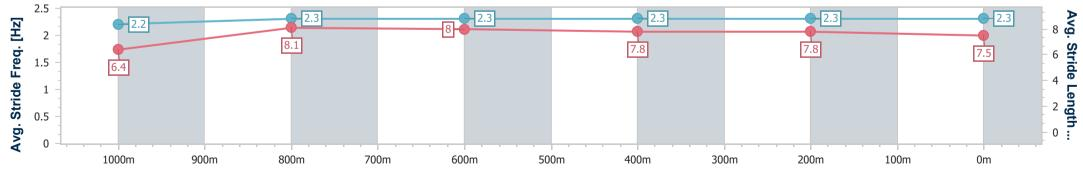
Track Rating: Good 4, Weather: Fine, Rail Position: +2m Entire

08 February 2025 - 14:03

Section	Overall	1000m	800m	600m	400m	200m			
Section Times	1:08.85 [5] (0:14.09)	0:54.76 [12] (0:10.64)	0:44.12 [12] (0:10.69)	0:33.43 [12] (0:11.01)	0:22.42 [12] (0:10.88)	0:11.54 [10] (0:11.54)			
Average Speed [km/h]	51.2	67.6	67.2	65.4	65.9	62.4			
Top Speed [km/h]	68.8	69.1	68.1	66.8	67.9	66.2			
Avg. Dist. to Rail [m]	3.9	0.4	0.7	0.3	0.7	0.7			
Avg. Stride Freq. [Hz]	2.2	2.3	2.3	2.3	2.3	2.3			
Avg. Stride Length [m]	6.4	8.1	8.0	7.8	7.8	7.5			

TAB





Report Created: Sat 8 February 2025 14:31 GMT+10

Ranking at each section and finish []

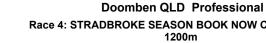
No data available at this section -0----

No data available NA



Page 7/14

Horse/Jockey Name	Pre Eminence
Final Rank	6
Fastest Section Time (Section)	0:10.60 (1000m)
Top Speed [km/h] (Section)	69.7 (1000m)
Race State	Finished





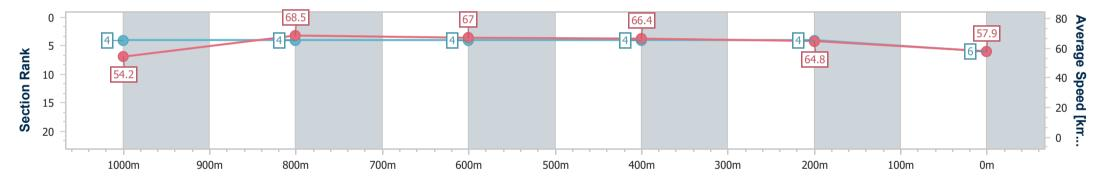


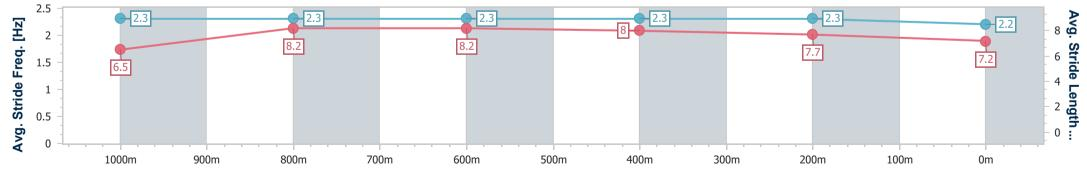
Track Rating: Good 4, Weather: Fine, Rail Position: +2m Entire

08 February 2025 - 14:03

Section	Overall	1000m	800m	600m	400m	200m			
Section Times	1:09.06 [6] (0:13.24)	0:55.82 [4] (0:10.60)	0:45.22 [4] (0:10.79)	0:34.43 [4] (0:10.91)	0:23.52 [4] (0:11.12)	0:12.40 [4] (0:12.40)			
Average Speed [km/h]	54.2	68.5	67.0	66.4	64.8	57.9			
Top Speed [km/h]	68.3	69.7	68.2	67.3	66.5	63.1			
Avg. Dist. to Rail [m]	6.5	2.3	1.1	0.9	1.3	1.1			
Avg. Stride Freq. [Hz]	2.3	2.3	2.3	2.3	2.3	2.2			
Avg. Stride Length [m]	6.5	8.2	8.2	8.0	7.7	7.2			

TAB





Report Created: Sat 8 February 2025 14:31 GMT+10

Ranking at each section and finish []

No data available at this section -0----

No data available NA



Page 8/14

Т

Mercian
7
0:10.76 (1000m)
69.6 (1000m)
Finished



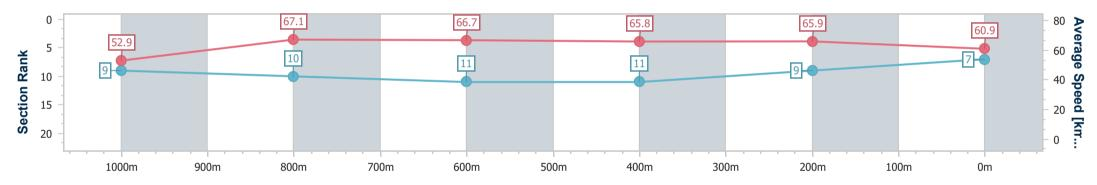
Doomben QLD Professional Race 4: STRADBROKE SEASON BOOK NOW Class 1 Plate -1200m

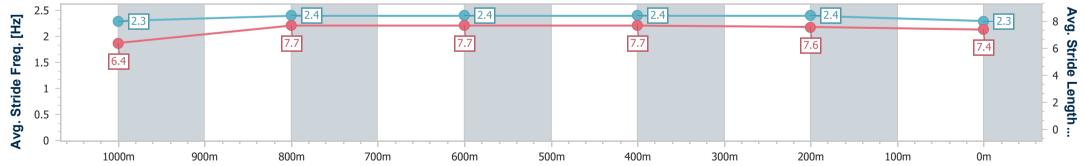


Track Rating: Good 4, Weather: Fine, Rail Position: +2m Entire

08 February 2025 - 14:03

Section	Overall	1000m	800m	600m	400m	200m				
Section Times	1:09.12 [7] (0:13.66)	0:55.46 [9] (0:10.76)	0:44.70 [10] (0:10.94)	0:33.76 [11] (0:11.00)	0:22.76 [11] (0:10.93)	0:11.83 [9] (0:11.83)				
Average Speed [km/h]	52.9	67.1	66.7	65.8	65.9	60.9				
Top Speed [km/h]	68.7	69.6	67.7	67.1	66.6	64.4				
Avg. Dist. to Rail [m]	7.0	1.4	2.6	1.5	0.9	3.4				
Avg. Stride Freq. [Hz]	2.3	2.4	2.4	2.4	2.4	2.3				
Avg. Stride Length [m]	6.4	7.7	7.7	7.7	7.6	7.4				





Report Created: Sat 8 February 2025 14:31 GMT+10

[] Ranking at each section and finish

-:--- No data available at this section

NA No data available



Page 9/14

Horse/Jockey Name	Mr Caleb
Final Rank	8
Fastest Section Time (Section)	0:10.44 (1000m)
Top Speed [km/h] (Section)	70.2 (1000m)
Race State	Finished

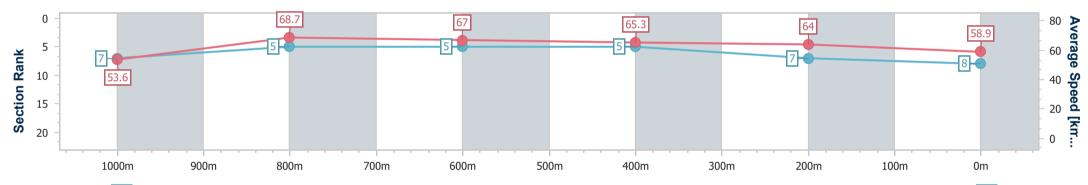


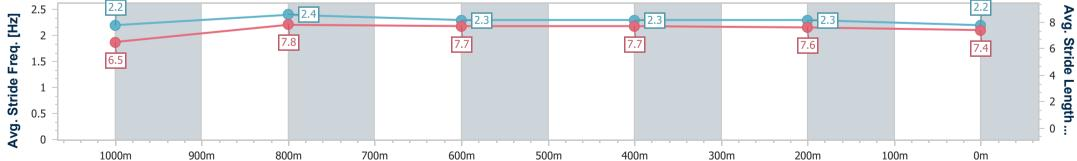


Track Rating: Good 4, Weather: Fine, Rail Position: +2m Entire

08 February 2025 - 14:03

Section	Overall	1000m	800m	600m	400m	200m				
Section Times	1:09.16 [8] (0:13.49)	0:55.67 [7] (0:10.44)	0:45.23 [5] (0:10.77)	0:34.46 [5] (0:11.00)	0:23.46 [5] (0:11.23)	0:12.23 [7] (0:12.23)				
Average Speed [km/h]	53.6	68.7	67.0	65.3	64.0	58.9				
Top Speed [km/h]	69.1	70.2	67.6	66.1	64.8	62.1				
Avg. Dist. to Rail [m]	1.3	0.2	0.1	0.6	0.6	1.2				
Avg. Stride Freq. [Hz]	2.2	2.4	2.3	2.3	2.3	2.2				
Avg. Stride Length [m]	6.5	7.8	7.7	7.7	7.6	7.4				





Report Created: Sat 8 February 2025 14:31 GMT+10

[] Ranking at each section and finish

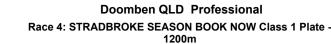
-:--- No data available at this section

NA No data available



Page 10/14

Horse/Jockey Name	Vindicta
Final Rank	9
Fastest Section Time (Section)	0:10.36 (1000m)
Top Speed [km/h] (Section)	71.1 (Overall)
Race State	Finished



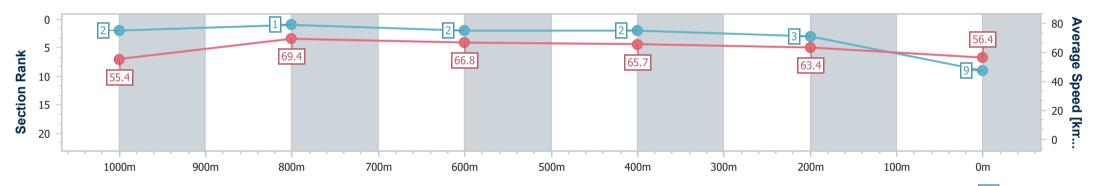


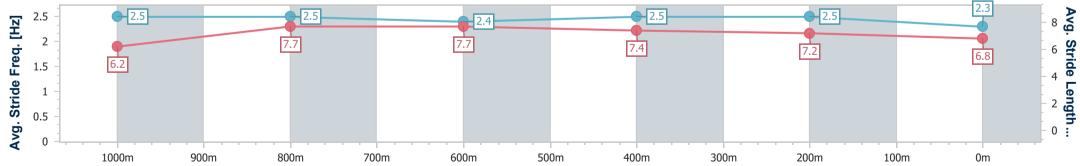
Track Rating: Good 4, Weather: Fine, Rail Position: +2m Entire

08 February 2025 - 14:03

Section	Overall	1000m	800m	600m	400m	200m			
Section Times	1:09.39 [9] (0:13.03)	0:56.36 [2] (0:10.36)	0:46.00 [1] (0:10.88)	0:35.12 [2] (0:11.01)	0:24.11 [2] (0:11.36)	0:12.75 [3] (0:12.75)			
Average Speed [km/h]	55.4	69.4	66.8	65.7	63.4	56.4			
Top Speed [km/h]	71.1	70.8	67.2	67.1	64.8	61.4			
Avg. Dist. to Rail [m]	7.6	1.2	1.6	1.1	1.4	2.3			
Avg. Stride Freq. [Hz]	2.5	2.5	2.4	2.5	2.5	2.3			
Avg. Stride Length [m]	6.2	7.7	7.7	7.4	7.2	6.8			

TAB





Report Created: Sat 8 February 2025 14:31 GMT+10

[] Ranking at each section and finish

-:--- No data available at this section

NA No data available



Page 11/14

Т

Horse/Jockey Name	Ecclestone
Final Rank	10
Fastest Section Time (Section)	0:10.85 (1000m)
Гор Speed [km/h] (Section)	68.1 (Overall)
Race State	Finished



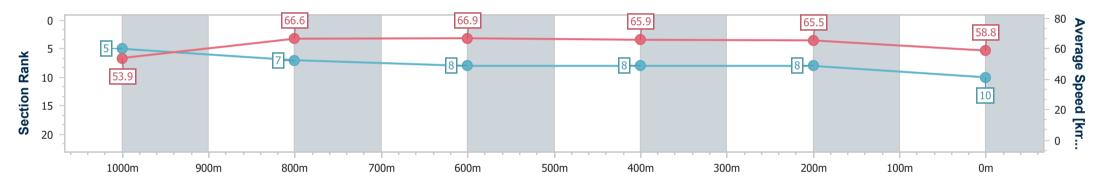
Doomben QLD Professional Race 4: STRADBROKE SEASON BOOK NOW Class 1 Plate -1200m

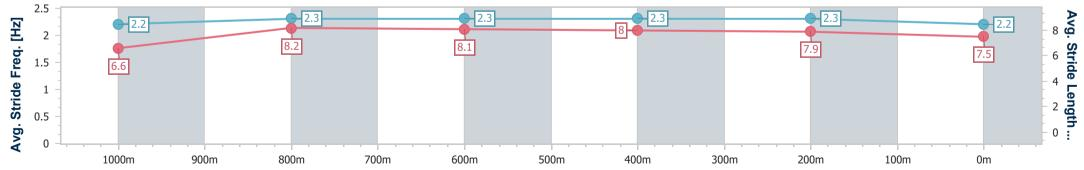
08 February 2025 - 14:03



Track Rating: Good 4, Weather: Fine, Rail Position: +2m Entire

Section	Overall	1000m	800m	600m	400m	200m				
Section Times	1:09.41 [10] (0:13.40)	0:56.01 [5] (0:10.85)	0:45.16 [7] (0:10.88)	0:34.28 [8] (0:10.98)	0:23.30 [8] (0:11.06)	0:12.24 [8] (0:12.24)				
Average Speed [km/h]	53.9	66.6	66.9	65.9	65.5	58.8				
Top Speed [km/h]	68.1	68.0	67.6	66.9	66.6	62.1				
Avg. Dist. to Rail [m]	8.4	2.2	1.6	1.5	3.3	4.6				
Avg. Stride Freq. [Hz]	2.2	2.3	2.3	2.3	2.3	2.2				
Avg. Stride Length [m]	6.6	8.2	8.1	8.0	7.9	7.5				





Report Created: Sat 8 February 2025 14:31 GMT+10

[] Ranking at each section and finish

-:--- No data available at this section

NA No data available



Page 12/14

Horse/Jockey Name	Breezin'
Final Rank	11
Fastest Section Time (Section)	0:10.70 (1000m)
Top Speed [km/h] (Section)	69.9 (1000m)
Race State	Finished

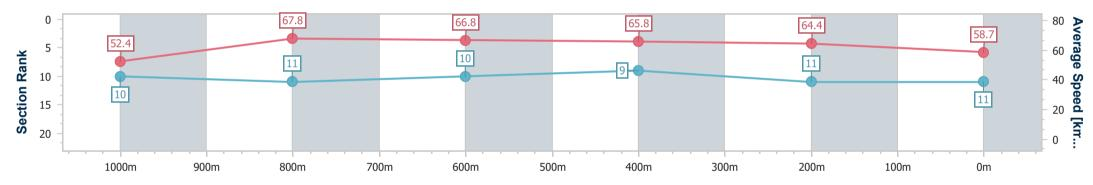


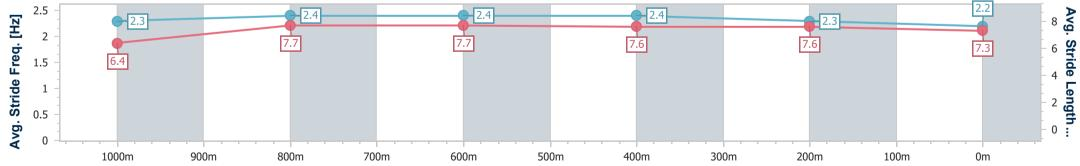
08 February 2025 - 14:03



Track Rating: Good 4, Weather: Fine, Rail Position: +2m Entire

Section	Overall	1000m	800m	600m	400m	200m				
Section Times	1:09.81 [11] (0:13.77)	0:56.04 [10] (0:10.70)	0:45.34 [11] (0:10.83)	0:34.51 [10] (0:11.01)	0:23.50 [9] (0:11.21)	0:12.29 [11] (0:12.29)				
Average Speed [km/h]	52.4	67.8	66.8	65.8	64.4	58.7				
Top Speed [km/h]	69.2	69.9	68.0	67.9	65.9	62.2				
Avg. Dist. to Rail [m]	9.5	3.1	1.2	1.2	2.8	4.2				
Avg. Stride Freq. [Hz]	2.3	2.4	2.4	2.4	2.3	2.2				
Avg. Stride Length [m]	6.4	7.7	7.7	7.6	7.6	7.3				





Report Created: Sat 8 February 2025 14:31 GMT+10

[] Ranking at each section and finish

-:--- No data available at this section

NA No data available



Page 13/14

Horse/Jockey Name	Borrelli
Final Rank	12
Fastest Section Time (Section)	0:10.75 (1000m)
Top Speed [km/h] (Section)	68.9 (Overall)
Race State	Finished

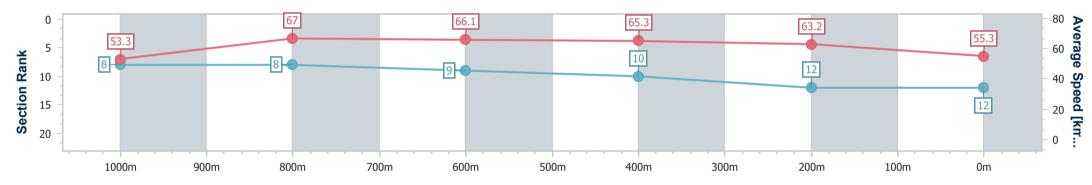


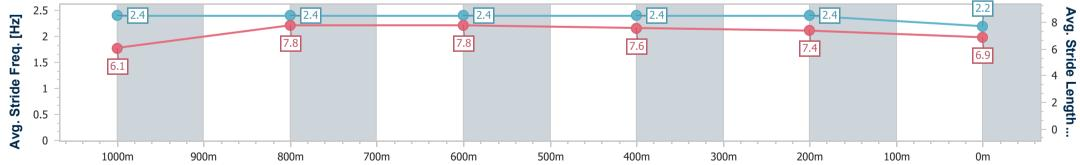




Track Rating: Good 4, Weather: Fine, Rail Position: +2m Entire

Section	Overall	1000m	800m	600m	400m	200m				
Section Times	1:10.73 [12] (0:13.51)	0:57.22 [8] (0:10.75)	0:46.47 [8] (0:10.99)	0:35.48 [9] (0:11.07)	0:24.41 [10] (0:11.40)	0:13.01 [12] (0:13.01)				
Average Speed [km/h]	53.3	67.0	66.1	65.3	63.2	55.3				
Top Speed [km/h]	68.9	68.0	67.3	66.6	65.2	60.3				
Avg. Dist. to Rail [m]	2.4	1.4	1.3	0.9	2.2	1.9				
Avg. Stride Freq. [Hz]	2.4	2.4	2.4	2.4	2.4	2.2				
Avg. Stride Length [m]	6.1	7.8	7.8	7.6	7.4	6.9				





Report Created: Sat 8 February 2025 14:31 GMT+10

[] Ranking at each section and finish

-:--- No data available at this section

NA No data available



Page 14/14