

Townsville QLD Professional

Race 1: LADBROKES BLACKBOOK QTIS Two-Year-Old Handicap - 1200m

PARK Name of the state of the s

13 February 2025 - 13:27

Track Rating: Soft 6, Weather: Fine, Rail Position: +2m 1000m-W/Post; True Remainder

Section Field		3				Overall 1:11.39 (0:14.10)	1000m 0:57.29 (0:10.81)	800m 0:46.48 (0:10.84)	600m 0:35.64 (0:11.16)	400m 0:24.48 (0:11.90)	200m 0:12.58 (0:12.58)		Last 600m 0:35.64	
Rank	TAB	B Horse/Jockey	Barrier	Top Speed [km/h]	Fastest Section							Margin		Distance Travelled [m]
1	2	NOSEY NEO	2	67.5	0:10.81	1:11.39 [1]	0:57.29 [1]	0:46.48 [1]	0:35.64 [1]	0:24.48 [1]	0:12.58 [1]	1:11.39	0:35.64	
		Tahlia Fenlon		Overall	1000m	(0:14.10)	(0:10.81)	(0:10.84)	(0:11.16)	(0:11.90)	(0:12.58)			
2	4	CASCIA	1	67.8	0:10.66	1:12.09 [2]	0:57.81 [2]	0:47.15 [2]	0:36.21 [2]	0:24.64 [2]	0:12.64 [2]	4.12L	0:36.21	+4
		Nathan Thomas		1000m	1000m	(0:14.28)	(0:10.66)	(0:10.94)	(0:11.57)	(0:12.00)	(0:12.64)			
3	6	ROYAL PROPHECY	4	68.1	0:10.64	1:12.17 [3]	0:57.47 [3]	0:46.83 [3]	0:35.97 [3]	0:24.56 [3]	0:12.51 [3]	4.54L	0:35.97	-1
		Adam Sewell		1000m	1000m	(0:14.70)	(0:10.64)	(0:10.86)	(0:11.41)	(0:12.05)	(0:12.51)			
4	5	EASY GOING GIRL	3	68.8	0:10.71	1:14.80 [4]	0:59.36 [4]	0:48.40 [4]	0:37.69 [4]	0:26.33 [4]	0:13.87 [4]	20.02L	0:37.69	+1
		Brooke Johnson		800m	800m	(0:15.44)	(0:10.96)	(0:10.71)	(0:11.36)	(0:12.46)	(0:13.87)			

Scratched: Satisfied Mugs (#1), Mr Oreo (#3)





SCN Saddle cloth number
DNF Did not finish
DNT Did not track





Horse/Jockey Name Nosey Neo Final Rank 1 Fastest Section Time (Section) Top Speed [km/h] (Section) Race State Nosey Neo 0:10.81 (1000m) Finished



Townsville QLD Professional

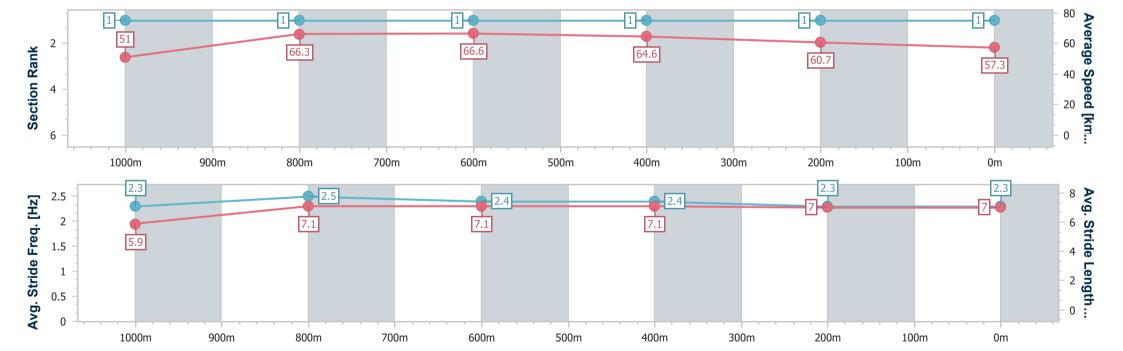
Race 1: LADBROKES BLACKBOOK QTIS Two-Year-Old Handicap - 1200m



13 February 2025 - 13:27

Track Rating: Soft 6, Weather: Fine, Rail Position: +2m 1000m-W/Post; True Remainder

Section	Overall	1000m	800m	600m	400m	200m
Section Times	1:11.39 [1] (0:14.10)	0:57.29 [1] (0:10.81)	0:46.48 [1] (0:10.84)	0:35.64 [1] (0:11.16)	0:24.48 [1] (0:11.90)	0:12.58 [1] (0:12.58)
Average Speed [km/h]	51.0	66.3	66.6	64.6	60.7	57.3
Top Speed [km/h]	67.5	66.8	66.9	66.4	62.8	59.0
Avg. Dist. to Rail [m]	3.5	1.0	0.2	0.9	1.9	0.9
Avg. Stride Freq. [Hz]	2.3	2.5	2.4	2.4	2.3	2.3
Avg. Stride Length [m]	5.9	7.1	7.1	7.1	7.0	7.0



Report Created: Thu 13 February 2025 15:46 GMT+10

[] Ranking at each section and finish

-:--- No data available at this section

NA No data available





Horse/Jockey Name Cascia **Final Rank** 2 **Fastest Section Time (Section)** 0:10.66 (1000m) Top Speed [km/h] (Section) 67.8 (1000m) Race State Finished



Townsville QLD Professional

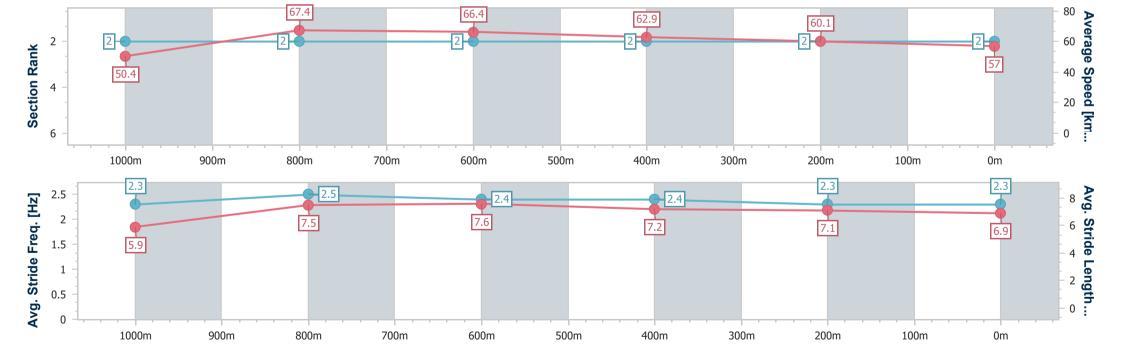
Race 1: LADBROKES BLACKBOOK QTIS Two-Year-Old 13 February 2025 - 13:27

Handicap - 1200m

Track Rating: Soft 6, Weather: Fine, Rail Position: +2m 1000m-W/Post; True Remainder



Section	Overall	1000m	800m	600m	400m	200m				
Section Times	1:12.09 [2] (0:14.28)	0:57.81 [2] (0:10.66)	0:47.15 [2] (0:10.94)	0:36.21 [2] (0:11.57)	0:24.64 [2] (0:12.00)	0:12.64 [2] (0:12.64)				
Average Speed [km/h]	50.4	67.4	66.4	62.9	60.1	57.0				
Top Speed [km/h]	66.9	67.8	66.8	64.8	61.4	58.8				
Avg. Dist. to Rail [m]	2.1	1.2	1.8	2.2	1.6	2.1				
Avg. Stride Freq. [Hz]	2.3	2.5	2.4	2.4	2.3	2.3				
Avg. Stride Length [m]	5.9	7.5	7.6	7.2	7.1	6.9				1



Report Created: Thu 13 February 2025 15:46 GMT+10

[] Ranking at each section and finish

No data available at this section -0----

NA No data available



Page 3/5



Horse/Jockey Name Royal Prophecy Final Rank 3 Fastest Section Time (Section) 0:10.64 (1000m) Top Speed [km/h] (Section) 68.1 (1000m) Race State Finished



Townsville QLD Professional

Race 1: LADBROKES BLACKBOOK QTIS Two-Year-Old Handicap - 1200m



13 February 2025 - 13:27

Track Rating: Soft 6, Weather: Fine, Rail Position: +2m 1000m-W/Post; True Remainder

Section	Overall	1000m	800m	600m	400m	200m						
Section Times	1:12.17 [3] (0:14.70)	0:57.47 [3] (0:10.64)	0:46.83 [3] (0:10.86)	0:35.97 [3] (0:11.41)	0:24.56 [3] (0:12.05)	0:12.51 [3] (0:12.51)						
Average Speed [km/h]	48.9	67.0	66.2	63.4	60.0	57.6						
Top Speed [km/h]	67.1	68.1	67.4	65.6	61.4	58.8						
Avg. Dist. to Rail [m]	3.8	1.8	0.4	0.9	3.8	5.2						
Avg. Stride Freq. [Hz]	2.3	2.4	2.4	2.3	2.3	2.3						
Avg. Stride Length [m]	6.0	7.7	7.8	7.5	7.2	6.9						
Section Rank 4 - 1000m	900m	3		700m	66.2 600m	500m	63.4 3 400m	300m	3 3 200m	100m	57.6 3	80 Average Speed [km
2.5 2 2 2 2 2 2 2 2 2	3	7	2.4		7.8		7.5		7.2		6.9	Avg. Stride Length

500m

400m

300m

200m

Report Created: Thu 13 February 2025 15:46 GMT+10

900m

800m

700m

600m

[] Ranking at each section and finish

-:--- No data available at this section

1000m

NA No data available



0m

100m



Horse/Jockey Name	Easy Going Girl
Final Rank	4
Fastest Section Time (Section)	0:10.71 (800m)
Top Speed [km/h] (Section)	68.8 (800m)
Race State	Finished



Townsville QLD Professional

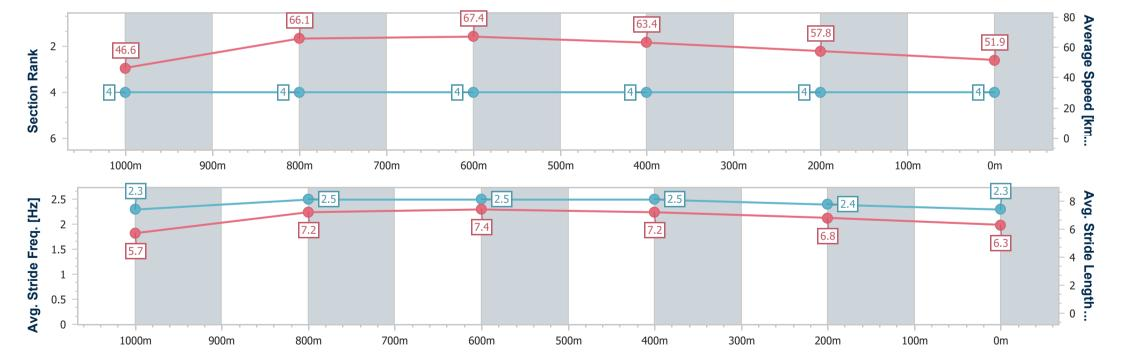
Race 1: LADBROKES BLACKBOOK QTIS Two-Year-Old Handicap - 1200m



13 February 2025 - 13:27

Track Rating: Soft 6, Weather: Fine, Rail Position: +2m 1000m-W/Post: True Remainder

	Section	Overall	1000m	800m	600m	400m	200m
S	Section Times	1:14.80 [4] (0:15.44)	0:59.36 [4] (0:10.96)	0:48.40 [4] (0:10.71)	0:37.69 [4] (0:11.36)	0:26.33 [4] (0:12.46)	0:13.87 [4] (0:13.87)
Aver	rage Speed [km/h]	46.6	66.1	67.4	63.4	57.8	51.9
То	op Speed [km/h]	65.3	68.0	68.8	65.8	61.8	54.6
Avg	g. Dist. to Rail [m]	3.1	2.0	0.7	0.2	1.4	0.5
Avg.	. Stride Freq. [Hz]	2.3	2.5	2.5	2.5	2.4	2.3
Avg.	Stride Length [m]	5.7	7.2	7.4	7.2	6.8	6.3



Report Created: Thu 13 February 2025 15:46 GMT+10

[] Ranking at each section and finish

-:--- No data available at this section

NA No data available

