

Townsville QLD Professional

Race 2: LADBROKES BLACKBOOK Maiden Plate - 1200m



20 February 2025 - 14:23

Track Rating: Good 4, Weather: Fine, Rail Position: +4m 1000m-WP, True Remainder

Section Field		S				Overall 1:10.41 (0:13.92)	1000m 0:56.49 (0:10.86)	800m 0:45.63 (0:10.85)	600m 0:34.78 (0:11.14)	400m 0:23.64 (0:11.59)	200m 0:12.05 (0:12.05)		Last 600m 0:34.78	
Rank	TAE	3 Horse/Jockey	Barrier	Top Speed [km/h]	Fastest Section							Margin		Distance Travelled [m]
1	4	CHIROGRAPHY	3	67.4	0:10.88	1:10.41 [1]	0:56.21 [3]	0:45.33 [2]	0:34.32 [2]	0:23.28 [2]	0:11.86 [3]	1:10.41	0:34.32	
		Nathan Thomas		600m	1000m	(0:14.20)	(0:10.88)	(0:11.01)	(0:11.04)	(0:11.42)	(0:11.86)			
2	1	BINGHAMTON	4	67.2	0:10.91	1:10.45 [2]	0:56.07 [4]	0:45.07 [4]	0:34.16 [3]	0:23.10 [3]	0:11.94 [2]	0.23L	0:34.16	-2
		Wanderson D'Avila		800m	800m	(0:14.38)	(0:11.00)	(0:10.91)	(0:11.06)	(0:11.16)	(0:11.94)			
3	3	THE KAMIKAZE	2	66.8	0:10.85	1:10.84 [3]	0:56.92 [1]	0:46.06 [1]	0:35.21 [1]	0:24.07 [1]	0:12.48 [1]	2.51L	0:35.21	-6
		Micheal McDonald		Overall	800m	(0:13.92)	(0:10.86)	(0:10.85)	(0:11.14)	(0:11.59)	(0:12.48)			
4	6	OUR FOLLY	7	68.3	0:10.72	1:10.98 [4]	0:56.01 [7]	0:44.96 [7]	0:34.24 [7]	0:23.22 [6]	0:11.74 [6]	3.32L	0:34.24	+0
		Jason Taylor		800m	800m	(0:14.97)	(0:11.05)	(0:10.72)	(0:11.02)	(0:11.48)	(0:11.74)			
5	5	FIRE SPHERE	1	66.7	0:11.06	1:11.16 [5]	0:56.99 [2]	0:45.93 [3]	0:34.77 [4]	0:23.66 [4]	0:12.18 [5]	4.38L	0:34.77	-4
		Justin Stanley		600m	1000m	(0:14.17)	(0:11.06)	(0:11.16)	(0:11.11)	(0:11.48)	(0:12.18)			
6	7	SNEAKY TAY	6	67.3	0:10.92	1:11.21 [6]	0:56.56 [5]	0:45.60 [5]	0:34.68 [5]	0:23.67 [5]	0:12.27 [4]	4.67L	0:34.68	-2
		Adam Sewell		600m	800m	(0:14.65)	(0:10.96)	(0:10.92)	(0:11.01)	(0:11.40)	(0:12.27)			
7	2	ONE PERCENT	5	66.2	0:11.00	1:13.91 [7]	0:59.23 [6]	0:48.17 [6]	0:37.17 [6]	0:25.70 [7]	0:13.59 [7]	20.58L	0:37.17	-5
		Ryan Wiggins		800m	800m	(0:14.68)	(0:11.06)	(0:11.00)	(0:11.47)	(0:12.11)	(0:13.59)			

Report Created: Thu 20 February 2025 15:16 GMT (Note: Timing is based on position data)

[] Ranking at each section and finish No data available at this section

SCN Saddle cloth number DNF Did not finish DNT Did not track



Page 1/8

NA



Horse/Jockey Name Chirography Final Rank 1 Fastest Section Time (Section) Top Speed [km/h] (Section) Race State Chirography 67.4 (600m) Finished



Townsville QLD Professional

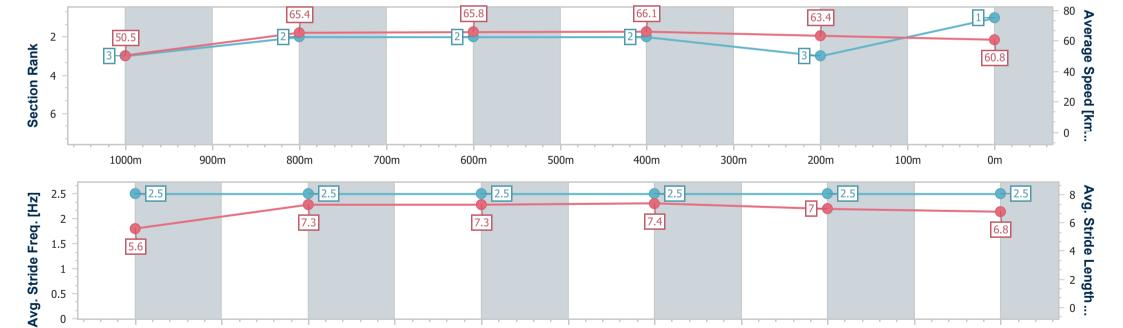
Race 2: LADBROKES BLACKBOOK Maiden Plate - 1200m



20 February 2025 - 14:23

Track Rating: Good 4, Weather: Fine, Rail Position: +4m 1000m-WP,
True Remainder

Section	Overall	1000m	800m	600m	400m	200m
Section Times	1:10.41 [1] (0:14.20)	0:56.21 [3] (0:10.88)	0:45.33 [2] (0:11.01)	0:34.32 [2] (0:11.04)	0:23.28 [2] (0:11.42)	0:11.86 [3] (0:11.86)
Average Speed [km/h]	50.5	65.4	65.8	66.1	63.4	60.8
Top Speed [km/h]	67.1	66.3	66.6	67.4	64.6	62.7
Avg. Dist. to Rail [m]	3.8	2.3	1.4	2.7	3.1	1.2
Avg. Stride Freq. [Hz]	2.5	2.5	2.5	2.5	2.5	2.5
Avg. Stride Length [m]	5.6	7.3	7.3	7.4	7.0	6.8



500m

400m

300m

200m

Report Created: Thu 20 February 2025 15:16 GMT+10

900m

800m

700m

600m

[] Ranking at each section and finish

-:--- No data available at this section

1000m

NA No data available



0m

100m



Horse/Jockey Name Final Rank 2 Fastest Section Time (Section) Top Speed [km/h] (Section) Race State Binghamton 2 67.2 (800m) Finished



Townsville QLD Professional

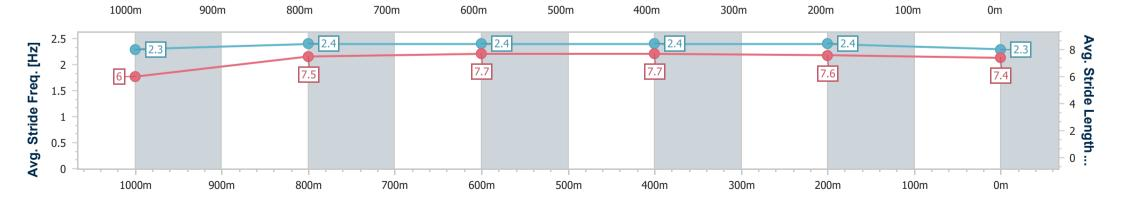
Race 2: LADBROKES BLACKBOOK Maiden Plate - 1200m



20 February 2025 - 14:23

Track Rating: Good 4, Weather: Fine, Rail Position: +4m 1000m-WP,

									True Remainder	r		
Section	Overall	1000m	800m	600m	400m	200m						
Section Times	1:10.45 [2] (0:14.38)	0:56.07 [4] (0:11.00)	0:45.07 [4] (0:10.91)	0:34.16 [3] (0:11.06)	0:23.10 [3] (0:11.16)	0:11.94 [2] (0:11.94)						
verage Speed [km/h]	49.9	64.8	65.9	65.6	65.0	60.3						
Top Speed [km/h]	64.7	66.1	67.2	66.8	66.4	63.6						
Avg. Dist. to Rail [m]	4.4	2.1	0.3	1.4	3.3	1.3						
vg. Stride Freq. [Hz]	2.3	2.4	2.4	2.4	2.4	2.3						
vg. Stride Length [m]	6.0	7.5	7.7	7.7	7.6	7.4						
2 - 49.9		64.3	8		65.9		65.6		65		60.3	



Report Created: Thu 20 February 2025 15:16 GMT+10

[] Ranking at each section and finish

-:--- No data available at this section

NA No data available





Horse/Jockey Name The Kamikaze Final Rank 3 Fastest Section Time (Section) Top Speed [km/h] (Section) Race State The Kamikaze 6.8 (800m) Finished



Townsville QLD Professional

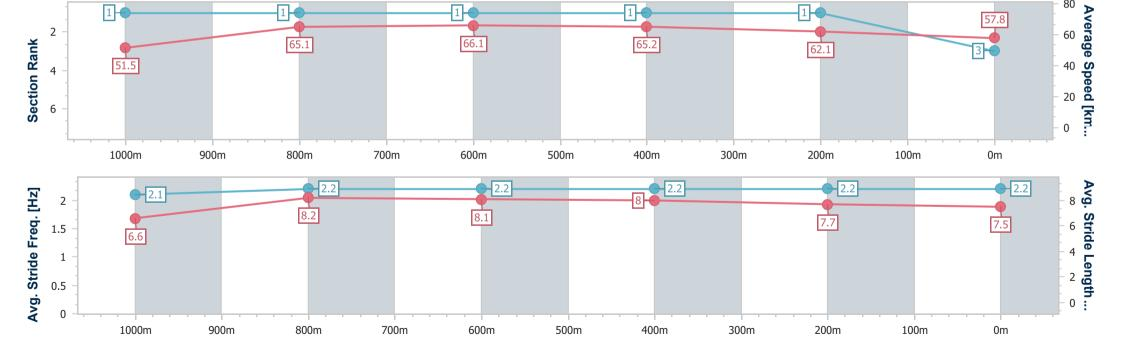
Race 2: LADBROKES BLACKBOOK Maiden Plate - 1200m



20 February 2025 - 14:23

Track Rating: Good 4, Weather: Fine, Rail Position: +4m 1000m-WP,
True Remainder

Section	Overall	1000m	800m	600m	400m	200m			
Section Times	1:10.84 [3] (0:13.92)	0:56.92 [1] (0:10.86)	0:46.06 [1] (0:10.85)	0:35.21 [1] (0:11.14)	0:24.07 [1] (0:11.59)	0:12.48 [1] (0:12.48)			
Average Speed [km/h]	51.5	65.1	66.1	65.2	62.1	57.8			
Top Speed [km/h]	66.8	65.7	66.6	65.8	63.7	60.5			
Avg. Dist. to Rail [m]	5.1	3.7	1.0	1.4	0.7	2.5			
Avg. Stride Freq. [Hz]	2.1	2.2	2.2	2.2	2.2	2.2			
Avg. Stride Length [m]	6.6	8.2	8.1	8.0	7.7	7.5			



Report Created: Thu 20 February 2025 15:16 GMT+10

[] Ranking at each section and finish

-:--- No data available at this section

NA No data available





Horse/Jockey Name Our Folly Final Rank 4 Fastest Section Time (Section) Top Speed [km/h] (Section) Race State Our Folly 68.3 (800m) Finished



Townsville QLD Professional

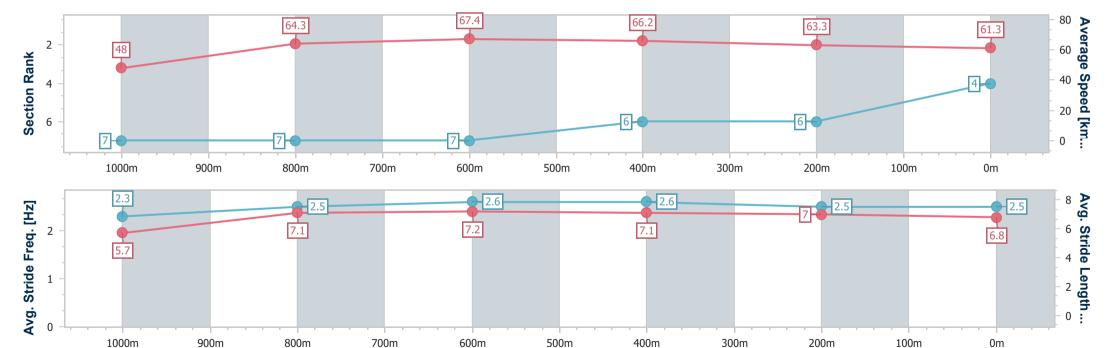
Race 2: LADBROKES BLACKBOOK Maiden Plate - 1200m



20 February 2025 - 14:23

Track Rating: Good 4, Weather: Fine, Rail Position: +4m 1000m-WP,
True Remainder

Section	Overall	1000m	800m	600m	400m	200m
Section Times	1:10.98 [4] (0:14.97)	0:56.01 [7] (0:11.05)	0:44.96 [7] (0:10.72)	0:34.24 [7] (0:11.02)	0:23.22 [6] (0:11.48)	0:11.74 [6] (0:11.74)
Average Speed [km/h]	48.0	64.3	67.4	66.2	63.3	61.3
Top Speed [km/h]	60.5	67.3	68.3	68.2	65.5	62.9
Avg. Dist. to Rail [m]	5.5	2.9	0.9	3.1	4.1	3.9
Avg. Stride Freq. [Hz]	2.3	2.5	2.6	2.6	2.5	2.5
Avg. Stride Length [m]	5.7	7.1	7.2	7.1	7.0	6.8



Report Created: Thu 20 February 2025 15:16 GMT+10

[] Ranking at each section and finish

-:--- No data available at this section

NA No data available



Page 5/8



Horse/Jockey Name Fire Sphere Final Rank 5 Fastest Section Time (Section) 0:11.06 (1000m) Top Speed [km/h] (Section) 66.7 (600m) Race State Finished



Townsville QLD Professional

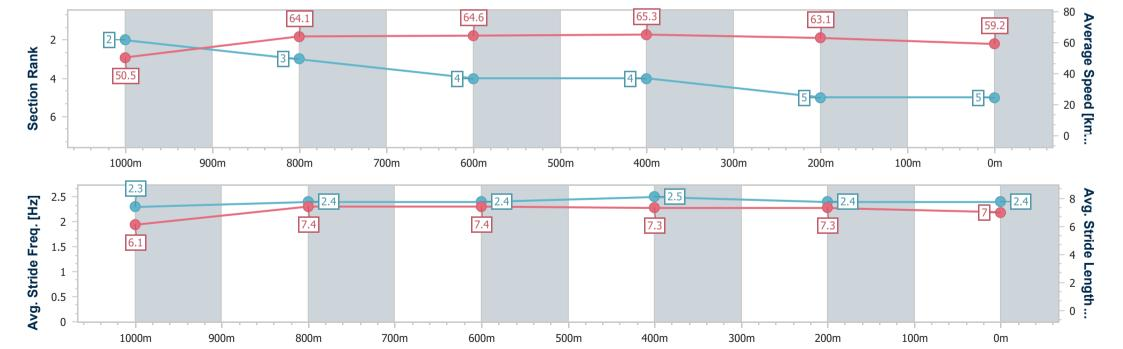
Race 2: LADBROKES BLACKBOOK Maiden Plate - 1200m



20 February 2025 - 14:23

Track Rating: Good 4, Weather: Fine, Rail Position: +4m 1000m-WP,
True Remainder

Section	Overall	1000m	800m	600m	400m	200m			
Section Times	1:11.16 [5] (0:14.17)	0:56.99 [2] (0:11.06)	0:45.93 [3] (0:11.16)	0:34.77 [4] (0:11.11)	0:23.66 [4] (0:11.48)	0:12.18 [5] (0:12.18)			
Average Speed [km/h]	50.5	64.1	64.6	65.3	63.1	59.2			
Top Speed [km/h]	64.1	66.3	66.5	66.7	64.1	61.7			
Avg. Dist. to Rail [m]	3.9	3.1	0.7	1.6	1.6	0.3			
Avg. Stride Freq. [Hz]	2.3	2.4	2.4	2.5	2.4	2.4			
Avg. Stride Length [m]	6.1	7.4	7.4	7.3	7.3	7.0			



Report Created: Thu 20 February 2025 15:16 GMT+10

[] Ranking at each section and finish

-:--- No data available at this section

NA No data available



Page 6/8



Horse/Jockey Name Final Rank Fastest Section Time (Section) Top Speed [km/h] (Section) Race State Sneaky Tay 6 0:10.92 (800m) 67.3 (600m) Finished



Townsville QLD Professional

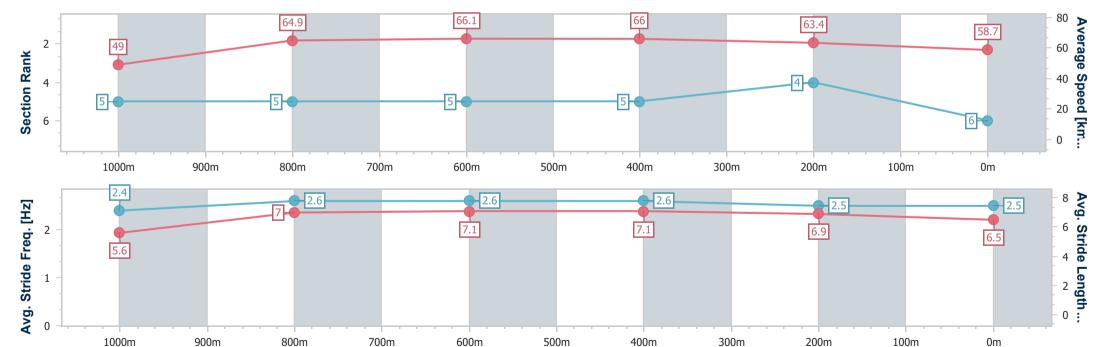
Race 2: LADBROKES BLACKBOOK Maiden Plate - 1200m



20 February 2025 - 14:23

Track Rating: Good 4, Weather: Fine, Rail Position: +4m 1000m-WP,
True Remainder

Section	Overall	1000m	800m	600m	400m	200m
Section Times	1:11.21 [6] (0:14.65)	0:56.56 [5] (0:10.96)	0:45.60 [5] (0:10.92)	0:34.68 [5] (0:11.01)	0:23.67 [5] (0:11.40)	0:12.27 [4] (0:12.27)
Average Speed [km/h]	49.0	64.9	66.1	66.0	63.4	58.7
Top Speed [km/h]	63.1	66.0	67.3	67.3	65.6	61.1
Avg. Dist. to Rail [m]	5.2	2.5	0.7	1.7	2.9	2.0
Avg. Stride Freq. [Hz]	2.4	2.6	2.6	2.6	2.5	2.5
Avg. Stride Length [m]	5.6	7.0	7.1	7.1	6.9	6.5



Report Created: Thu 20 February 2025 15:16 GMT+10

[] Ranking at each section and finish

-:--- No data available at this section

NA No data available



Page 7/8



Horse/Jockey Name One Percent Final Rank 7 Fastest Section Time (Section) Top Speed [km/h] (Section) Race State One Percent 66.2 (800m) Finished



Townsville QLD Professional

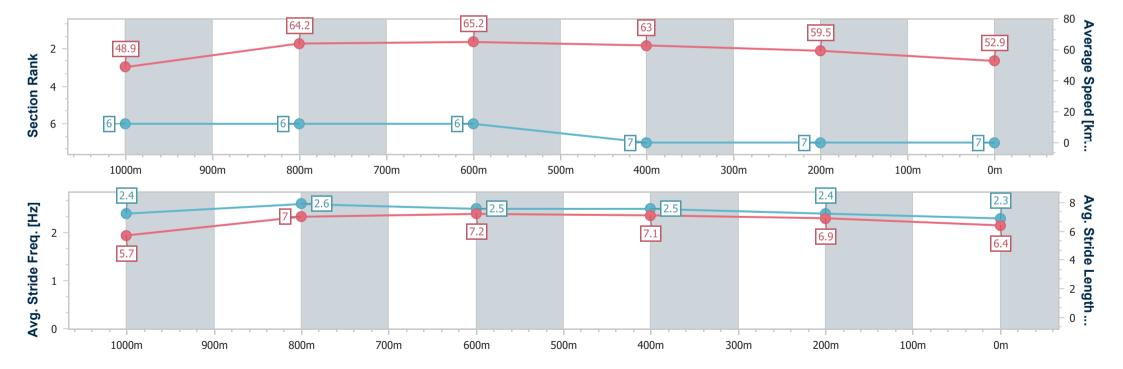
Race 2: LADBROKES BLACKBOOK Maiden Plate - 1200m



20 February 2025 - 14:23

Track Rating: Good 4, Weather: Fine, Rail Position: +4m 1000m-WP,
True Remainder

	_					
Section	Overall	1000m	800m	600m	400m	200m
Section Times	1:13.91 [7] (0:14.68)	0:59.23 [6] (0:11.06)	0:48.17 [6] (0:11.00)	0:37.17 [6] (0:11.47)	0:25.70 [7] (0:12.11)	0:13.59 [7] (0:13.59)
Average Speed [km/h]	48.9	64.2	65.2	63.0	59.5	52.9
Top Speed [km/h]	62.9	65.7	66.2	65.1	62.5	58.2
Avg. Dist. to Rail [m]	5.0	2.8	0.8	1.1	0.5	0.5
Avg. Stride Freq. [Hz]	2.4	2.6	2.5	2.5	2.4	2.3
Avg. Stride Length [m]	5.7	7.0	7.2	7.1	6.9	6.4



Report Created: Thu 20 February 2025 15:16 GMT+10

[] Ranking at each section and finish

-:--- No data available at this section

NA No data available



Page 8/8